METROCONNECTS

DEVELOPMENT PROGRAM (MCDP)

Regional Transit Committee Workshop October 25, 2017

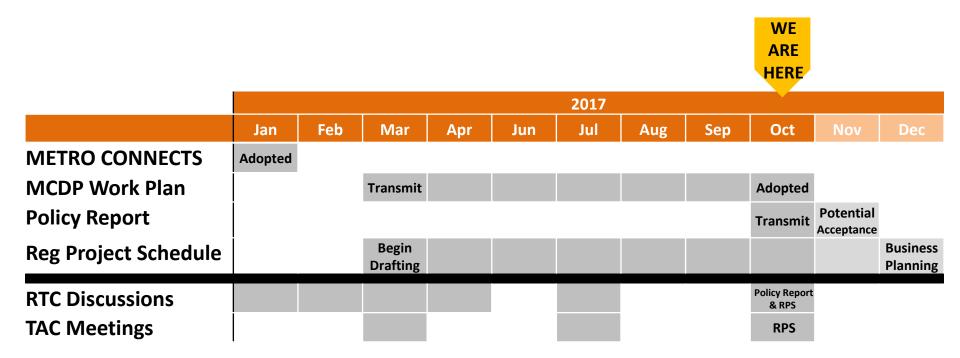


Objectives

Develop a shared understanding of:

- 1. Where we came from & are heading
- 2. Policy report (review & needs)
- 3. Regional Project Schedule (approach & results)
- 4. Next steps

MCDP Activity through 2017



Proposed Schedule for 2017-2020


Objectives and Timing	2017	017 2018			2019			2020					
Objectives and Timing		Q1	Q2	Q3	Q4	Q1	Q2	Q3	Q4	Q1	Q2	Q3	Q4
Discuss how Metro can work better with cities with MCDP TAC													
Review & discuss MCDP Policy Report with Council, RTC													
Discuss partnerships and collaboration with Metro with Council, RTC to inform discussion in 2019													
King County budget development													
Discuss service allocation principles with Council, RTC													
Develop changes to Strategic Plan and Service Guidelines													
Transmit recommended changes to Council, RTC								7	7				
RTC recommendation on Service Guidelines update (anticipated)									Ž	7			
King County Council adoption of Service Guidelines update (anticipated)										Z	7		
King County 2021-2022 budget development													

MCDP Work Plan Deliverables

Deliverable	Description
2017 Policy Report	 Describe how policy guidance influences timing and schedule Analysis to identify policy needs Recommendations for timing to address needs
Biannual Status Reports	 Update on our policy guidance review Explain policy guidance influencing the regional project schedule
Regional Project Schedule	 Align the scopes and schedules of regional projects, city, and transit agency projects Identify system and cost efficiencies Developed through Technical Advisory Committee process with input from RTC and others

Policy Report: Existing Policy Guidance

- King County Fund Management Policies for the Public Transportation Fund (2016)
- King County Metro Strategic Plan for Public Transportation, 2011-2021 (2015 Update)
- King County Equity and Social Justice Strategic Plan 2016-2022 (2016)
- King County Metro Service Guidelines (2015 Update)
- METRO CONNECTS long-range plan (adopted 2017)



Identified Policy Needs

Partnerships (discuss next meeting):

- Partnerships (esp. capital) are key to successful regional implementation of METRO CONNECTS
- Need clarification on definition, expectations, and ways cities and Metro can leverage resources (inc. non-financial)

Service Investment Priorities (discuss today):

- METRO CONNECTS envisions expanded future network, but Service Guidelines use today's network to identify investment needs
- Need Service Guidelines update to include clear guidance prioritizing investments in future network

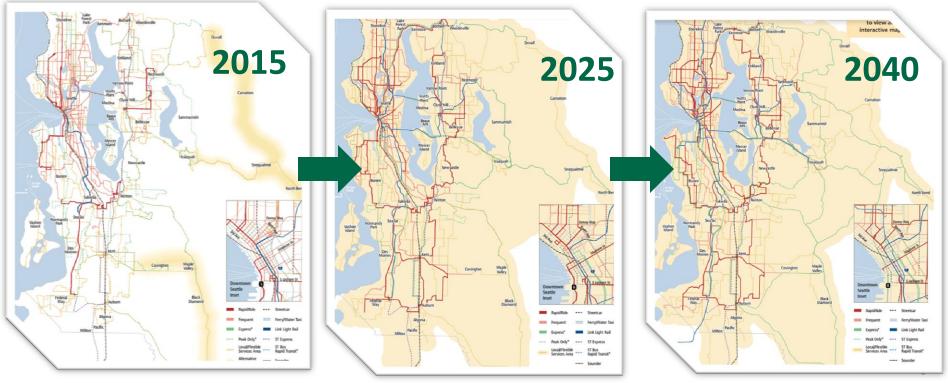
Shifting Our Investment Strategy

Corridor-based vs area-based

- Continued investment in current corridors using existing policy guidance for service will not get us all the way to METRO CONNECTS
- Propose to update the Service Guidelines to reconcile with METRO CONNECTS, changing how we prioritize investments in our future network

Service Investment Strategy

METRO CONNECTS envisions a <u>different</u> network



Service Investment Strategy

METRO CONNECTS Regional Project Schedule

19 Project Areas

2017-18 Budget Service Guidelines

<u>Past</u> Service Investment:

- Operational Needs
- Overcrowding (Priority 1)
- Reliability (Priority 2)
- Service Growth (Priority 3)

2019-2020 Budget Service Guidelines + METRO CONNECTS

<u>Current</u> Service Investment:

- 1. Work within Metro's organizational capacity and manage constraints
- 2. Manage system performance
- 3. Integrate service with Sound Transit projects
- 4. Support partnerships and partner priorities
- 5. Invest in service that supports productivity, social equity and geographic value

2021-2023 Budget <u>Updated</u> Service Guidelines + <u>METRO CONNECTS</u>

<u>Revised</u> Service Investment

Questions & Discussion

What we covered:

- Policy Report
- Service Investment Strategy
- Proposed Bridge Prioritization Process

Up next: Regional Project Schedule

Regional Project Schedule (handout)

METRO CONNECTS DEVELOPMENT PROGRAM

PROJECT

10/24/17

METRO CONNECTS defines a new transit network to provide more frequent and reliable transit service. improving connections to current and future high-capacity transit options (Link light rail, RapidRide bus rapid transit, I-405 BRT).

The METRO CONNECTS Development Program (MCDP) created the Regional Project Schedule. This schedule shows where, how much, and when Metro will invest in the service growth and capital improvements that METRO CONNECTS envisions. The schedule is dynamic-it will change depending on Metro's financial outlook, organizational capacity to deliver. and partnerships with jurisdictions and others. It will be updated continually as our ability to deliver services and projects becomes clearer.

The Regional Project Schedule identifies 19 project areas throughout King County. These are oriented around proposed Metro RapidRide lines and Sound Transit Link and BRT services in METRO CONNECTS

To develop the Regional Project Schedule, Metro took these steps:
STEP A
We compared today's service network with the METRO CONNECTS vision for 2025, and identified new service needs and routes to consider changing when areas of the transit system are restructured (consistent with Metro's Service Guidelines).

STEP B We defined 19 project areas in parts of King County where the 2025 METRO CONNECTS Service Network will be developed. Includes 13 new RapidRide lines. STEP C We sequenced 19 project areas using the following service principles: 1. Work within Metro's organizational capacity and

manage constraints. Consider Metro's ability to implement the elements of the Regional Project Schedule and adjust. 2. Manage system performance. Investments in operational needs and funded commitments, such as construction mitigation and comfort station access, and then investments to improve overcrowding and service reliability (Service Guidelines Priorities 1 and 2) were scheduled for each biennium. These are the highest priority service investments.

- . Deliver the METRO CONNECTS service network by integrating service with Sound Transit projects, Delivery schedules for Sound Transit Link and BRT expansion projects were assumed to be fixed dates. These delivery dates anchored six service network

restructures associated with Link expansion, and two associated with BRT.

FINAL RESULT: THE REGIONAL PROJECT SCHEDULE

4. Deliver the METRO CONNECTS 2025 Service Network by supporting partnerships and partner priorities. New RapidRide lines are in the City of Seattle's RapidRide

Expansion Plan and are supported by funding from the Move Seattle levy. Other partnerships to support the Regional Project Schedule will need to be developed. 5. Deliver the remaining METRO CONNECTS 2025

Attachment

service network by investing in service that supports productivity, social equity and geographic value throughout King County, Implement the remaining parts of the METRO CONNECTS 2025 network. prioritizing RapidRide expansion.

Make additional restructures and service investments to deliver the METRO CONNECTS 2025 network (Including Service Guidelines Priority 3).

10/24/17

Major systemwide capital facilities projects

2019-2020* 2021-2022* Hours are based on annual need Hours are based on annual need Hours are based on annual need e crowding 1% of system size annually (estimate) 1% of system size annually (estimate) 1% of system size annually (estimate) ove reliability structures Restructure and Investments: Restructure and Investments: Restructure and investments: Northeast King County RapidRide – Renton – Overlake Link integration & RapidRide – (Kirkland to Redmond) Bellevue – Overlake** Link Integration – Northgate** Auburn to Renton Link integration & RapidRide – RapidRide – Rainier** South Link/ Kent - Des Moines** RapidRide – Madison** RapidRide - Roosevelt/Eastlake** Link Integration – Lynnwood RapidRide - Delridge/Ambaum** RapidRide – Auburn to Renton RapidRide – Downtown to Northgate via RapidRide – Ballard – U District** Fremont** RapidRide – SR 522 – U District Link Integration – Redmond Link Integration & RapidRide --Federal Way to Green River CC I-405 BRT – Renton** RapidRide – 23rd Avenue** Central Seattle – Queen Anne – Magnolia w service on Route based service investments 2 RapidRide corridors 5 RapidRide corridors 6 RapidRide corridors 1 Frequent corridor 8 Frequent corridors 17 Frequent corridors

Atlantic/Central Base expansion planning
Atlantic/Central Base expansion design Eighth base planning South Base expansion planning and construction South Base expansion construction * Planning efforts are currently underway for 2019–2020 and are in preliminary planning for 2021–2022 and 2023–2026. Continued program planning will provide more surety on future implementation timelines

** Denotes that the restructure or investment is associated with Link or a major existing partnership

1 Express corridors

12 Expanded hubs

Eighth base design

Access to transit investments

Bold projects assume a major restructure that changes multiple routes along a corridor or within a large area.

Program Planning

provements to

FCTS

study

METRO tion planning Atlantic/Central Base capacity

King County

enhancements

2 Express corridors

Access to transit investments

Eighth base planning and design

1 Expanded hub

2022 2026

5 Express corridors

28 Expanded hubs

Access to transit investments

Eighth base construction

1

* Planning efforts are currently underway for 2019-2020 and are in preliminary planning for 2021-2022 and 2023-2026. Continued program planning will provide more surety on future implementation timelines.



SYSTEM INVESTMENTS	2017–2018 (Funded)	2019–2020*	2021–2022*	2023–2026*
Operational needs and funded commitments	 100,000 hours 	Hours are based on annual need	 Hours are based on annual need 	 Hours are based on annual need
Service quality investments to reduce crowding (Service Guidelines Priority 1) and improve reliability (Service Guidelines Priority 2).	 27,600 hours to reduce crowding 26,200 hours to improve reliability 	1% of system size annually (estimate)	1% of system size annually (estimate)	1% of system size annually (estimate)

1

2

* Planning efforts are currently underway for 2019–2020 and are in preliminary planning for 2021–2022 and 2023–2026. Continued program planning will provide more surety on future implementation timelines.



SYSTEM INVESTMENTS	2017–2018 (Funded)	2019–2020*	2021–2022*	2023–2026*
Operational needs and funded commitments	100,000 hours	 Hours are based on annual need 	 Hours are based on annual need 	 Hours are based on annual need
Service quality investments to reduce crowding (Service Guidelines Priority 1) and improve reliability (Service Guidelines Priority 2).	 27,600 hours to reduce crowding 26,200 hours to improve reliability 	1% of system size annually (estimate)	1% of system size annually (estimate)	 1% of system size annually (estimate)
System restructure to deliver METRO CONNECTS network	 Planning for future restructures and investments 	Restructure and investments:	Restructure and Investments: Link Integration – Northgate**	Restructure and investments: Link Integration & RapidRide – Bellevue – Overlake** Link Integration & RapidRide – South Link/ Kent – Des Moines** Link Integration – Lynnwood RapidRide – SR 522 – U District Link Integration – Redmond Link Integration & RapidRide – Federal Way to Green River CC I-405 BRT – Renton**

** Denotes that the restructure or investment is associated with Link or a major existing partnership



1 2	SYSTEM INVESTMENTS Operational needs and funded commitments Service quality investments to reduce crowding (Service Guidelines Priority 1) and improve reliability (Service Guidelines Priority 2).	2017–2018 (Funded) 100,000 hours 27,600 hours to reduce crowding 26,200 hours to improve reliability 	2019–2020* Hours are based on annual need No of system size annually (estimate)	 2021–2022* Hours are based on annual need 1% of system size annually (estimate) 	2023–2026* Hours are based on annual need 1% of system size annually (estimate)
3 4	System restructure to deliver METRO CONNECTS network	 Planning for future restructures and investments 	Restructure and investments: Northeast King County (Kirkland to Redmond) Auburn to Renton RapidRide – Madison** RapidRide – Delridge/Ambaum**	Restructure and investments: RapidRide – Renton – Overlake Link Integration – Northgate** RapidRide – Rainier** RapidRide – Rainier** RapidRide – Roosevelt/Eastlake** RapidRide – Auburn to Renton RapidRide – Ballard – U District**	Restructure and investments: Link Integration & RapidRide – Bellevue – Overlake** Link Integration & RapidRide – South Link/ Kent – Des Moines** Link Integration – Lynnwood RapidRide – Downtown to Northgate via Fremont** RapidRide – SR 522 – U District Link Integration – Redmond Link Integration & RapidRide – Federal Way to Green River CC I-405 BRT – Renton** RapidRide – 23rd Avenue** Central Seattle – Queen Anne – Magnolia
3	Service growth investments (Service Guidelines Priority 3)	 108,400 hours to grow service on specific routes 	Route based service investments		

PERATING SUPPOR

** Denotes that the restructure or investment is associated with Link or a major existing partnership




Bold projects assume a major restructure that changes multiple routes along a corridor or within a large area.

Next Steps

19 Project Areas

Project details on service and capital

Includes County, city, and agency projects



Questions and Discussion

What we covered:

Regional Project Schedule

Next Steps:

Continue discussion of MCDP Policy Report

BACKPOCKET SLIDE

Upcoming Process Steps

- TAC Review of the DRAFT Regional Project Schedule
- Executive & Council Budget Development January November 2018
- Discuss partnerships and service network policy needs with Council & RTC

January 2018 – June 2019

Develop changes to Strategic Plan and Service Guidelines

June 2018 – Sept 2019