COMMUNITY CONNECTIONS

Innovation in action

Quarterly Update: Q2 2017

Regional Transit Committee September 27, 2017

Presented by Cathy Snow, Program Manager cathleen.snow@kingcounty.gov



Community Connections Quarterly Updates

Ordinance 18301, Section 3 (Alternative Services Updates) established a quarterly update schedule for Q3 2016 through Q4 2017.

Each quarterly update provides information on

- Status of community engagement efforts
- Project implementation highlights
- Performance indicators
- Prioritization criteria evaluation



Community Engagement – Q2 and Q3, 2017



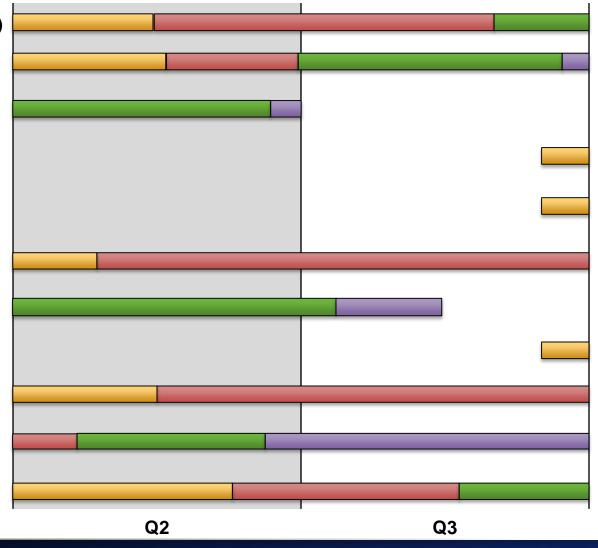
Project Planning

Needs Assessment

Concept Preference Analysis

Report Back

Bellevue (Eastgate-Factoria) Des Moines I-90 Trailhead Access Issaquah Kent Kirkland (LWTech) **Lake Forest Park-Shoreline Newcastle Normandy Park** Sammamish Seattle (SODO)





Project Implementation Highlights – Q2 and Q3, 2017

Trailhead Direct

2017 trial launched (8/5)

Community Van

- Hired CTC (8/15) and delivered vehicles for Bothell-Woodinville (8/28)
- Implemented new Community Transportation Coordinator (CTC) model in Duvall: Hopelink fills role rather than Duvall city staff (9/1)
- Interviewing CTC candidates for Vashon (9/25)

TripPool

 Driver recruitment in Auburn/Lea Hill via direct mail to households (9/6)

SchoolPool

Launched pilot at Arrowhead Elementary in Kenmore (8/28)

Education/Awareness Campaigns

- "Try a new way to go... More choices for Bothell-Woodinville" direct mail to Bothell-Woodinville households (8/2)
- "One Card...Eight smart ways to go" ORCA card promotion to SEKC households (9/9)



Performance Measurement – Q2, 2017



Projects in performance measurement *

- Snoqualmie Community Shuttle (Route 628)
- Snoqualmie Valley Shuttle (Route 629)
- Mercer Island Community Shuttle (Route 630)
- Burien Community Shuttle (Route 631)
- Redmond LOOP
- Mercer Island TripPool



^{*} See appendix for performance data through June 2017. Note also that evaluation of these services is included in Metro's System Evaluation report (transmitted on October 31).

Prioritization Criteria Evaluation

Approach: assess 2017 Pilot Participation application process to recommend changes.

Adjust the application process first to attract smaller jurisdictions and unincorporated areas:

- Interview eligible entities to get their feedback on the process
- Adjust the process for 2018
- Evaluate prioritization criteria based on results of 2018 Pilot Participation process



Application Process Interviews - Objectives

Interview Objectives

Better understand regional experiences with METRO and Community Connections.



Figure 1. Word cloud depicting responses from all interviewees with key words or phrases that describe Community Connections.

- Understand user experience and accessibility of application materials.
- Gain insight into the decision-making process around whether to apply.
- Gain insight into which aspects of the application and process where most challenging and easiest to approach.



Application Process Interviews – Participants

- Interview all15 applicants for 2017 Pilot Participation
- Interview a sample of eligible applicants who chose not to participate in the 2017 application process; over-sample small cities and unincorporated area councils

	Contacted/ Not Yet Scheduled (6)			
Bellevue	Mercer Island	Kenmore	Four Creeks UAC	Upper Bear Creek CC
Kent	Redmond	Des Moines	Snoqualmie/North Bend	White Center CDA
Kirkland	Renton	Enumclaw	SeaTac	Muckleshoot Tribe
Newcastle	Burien	Issaquah	Application selected for 2017	Snoqualmie Tribe
Normandy Park	Covington	Algona		Carnation
Seattle	Skyway Solutions	Black Diamond		Duvall
Federal Way	Tukwila	Maple Valley		



Application Process Interviews – Preliminary Findings

[Preliminary findings & recommendations report due to Metro on Monday, September 25; highlights from this report will be included on September 27 for discussion]



Next Steps

KC Council and RTC member interviews

Share final recommendations

Initiate Fall/Winter application process



Questions?

Cathy Snow
Community Connections Program Manager
206-477-5760
cathleen.snow@kingcounty.gov

Program website: https://kingcounty.gov/metro/communityconnections



Appendix: Performance Charts Projects in Performance Measurement Phase

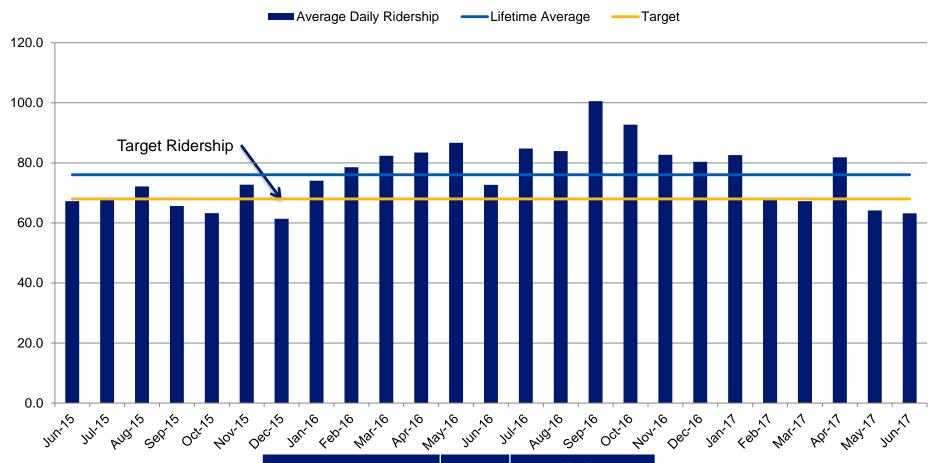


Performance Measurement – When does it start?

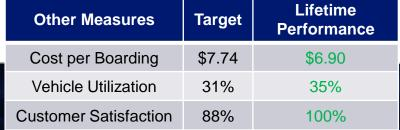
- Shuttles/LOOP
 - After first fare is collected
- New products
 - After a period of baseline data collection following collection of the first fare, e.g., Black Diamond Community Ride launched 3/20 but will enter performance measurement in Q2



Performance – Burien Community Shuttle/Route 631

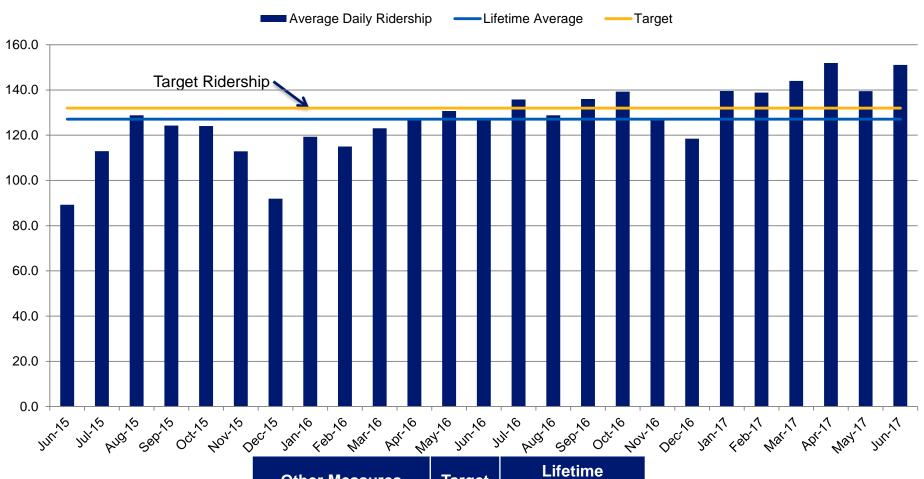




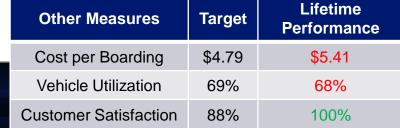




Performance – Mercer Island Community Shuttle/Route 630

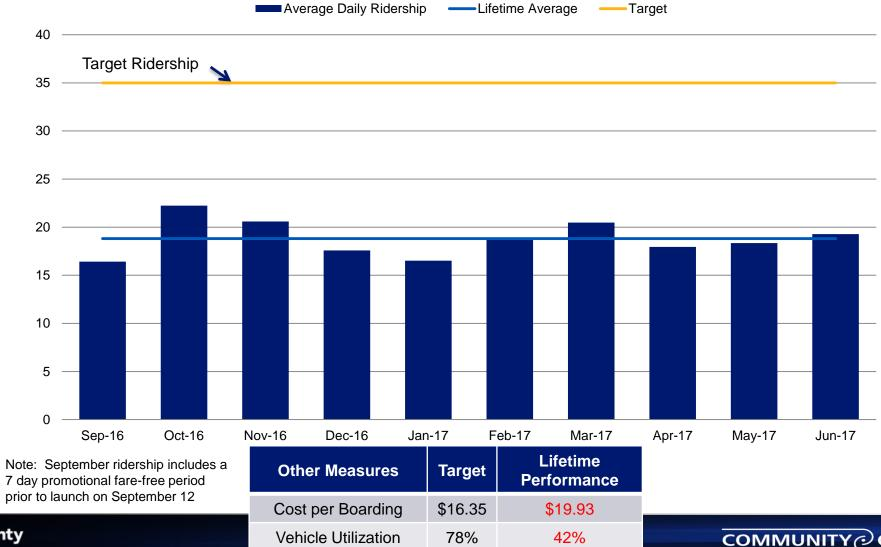








Performance – Redmond LOOP



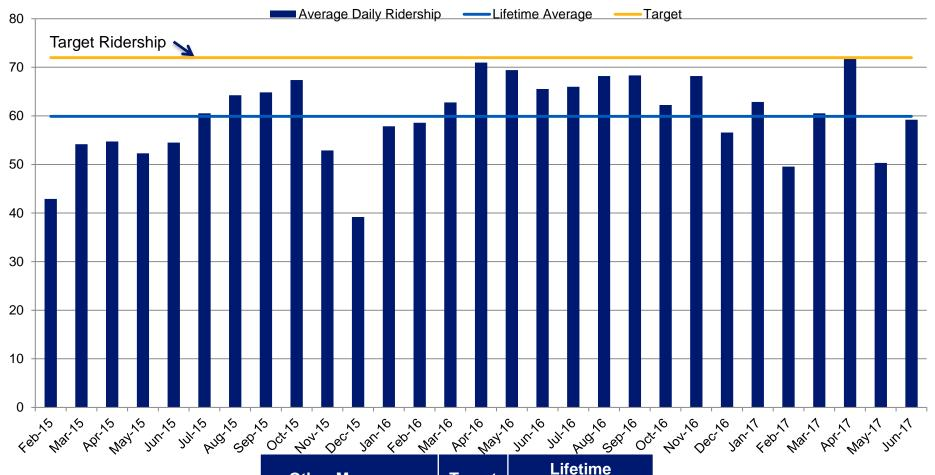
88%

95%

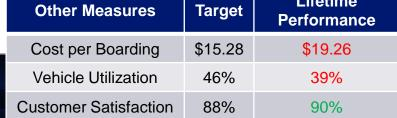
Customer Satisfaction



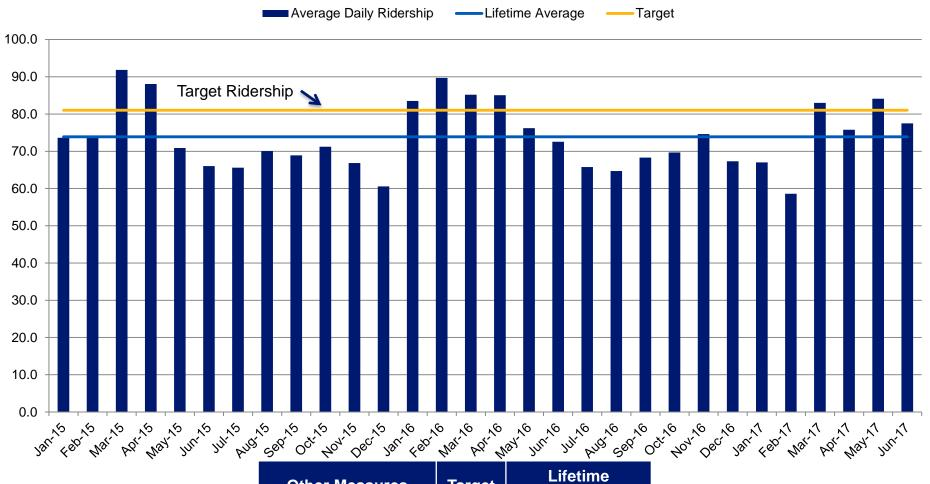
Performance – Snoqualmie Community Shuttle/Route 628







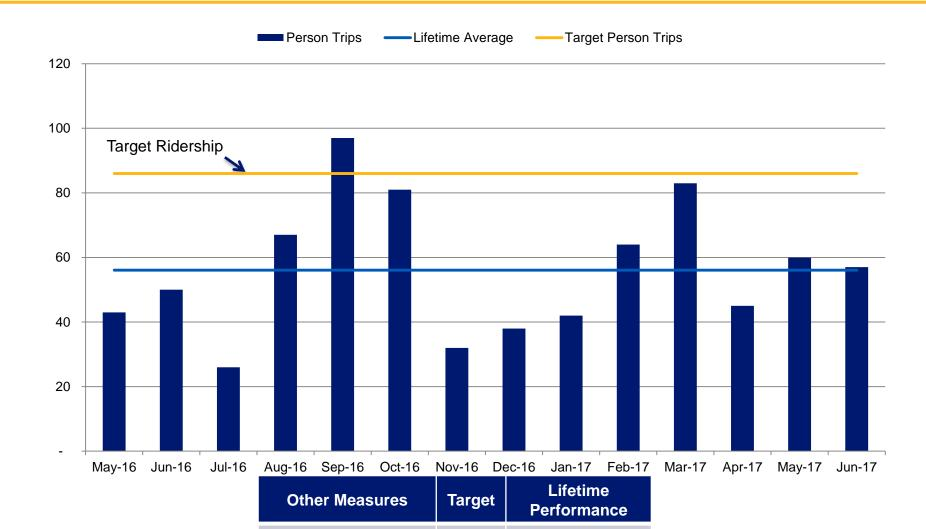
Performance – Snoqualmie Valley Shuttle/Route 629





Other Measures	Target	Performance
Cost per Boarding	\$12.81	\$15.81
Vehicle Utilization	69%	63%
Customer Satisfaction	88%	100%

Performance – Mercer Island TripPool



\$2.00

33%

88%

\$2.72

23%

100%

Cost per Boarding

Vehicle Utilization

Customer Satisfaction



