Attachment A 2014-098

Safe Harbors

Alternative Options for the Management of Safe Harbors

January 28, 2014



MTG Management Consultants, LLC 401 Second Avenue South, Suite 240 Seattle, Washington 98104-3858 206.442.5010 206.442.5011 fax www.mtgmc.com



Document Control Page

Document Status: Final Draft Document Date: 1/28/2014

Document Purpose

This document presents the management options for Safe Harbors to the Temporary Advisory Group (TAG) subcommittee for review and discussion. Once accepted by the subcommittee, this document will be presented to the King County Council.

Version	Date	Description/Changes			
0.9	10/22/13	Initial draft of the management options.			
1.0	11/25/13	Initial draft of the pros and cons of the management options.			
1.1	12/24/13	Initial draft of the Management Options report.			
1.2	12/27/13	Revised draft of the Management Options report.			
2.0	1/6/14	Updated with comments from the TAG subcommittee.			
2.1	1/13/14	Final version for TAG review.			
2.2	1/23/14	Final version incorporating comments from the TAG.			
2.3	1/28/14	Updated with additional comments from 1/28 TAG meeting.			

This report was a community effort in that it was paid for with funds from King County Department of Community and Human Services, United Way of King County, and City of Seattle Human Services Department.



TABLE OF CONTENTS

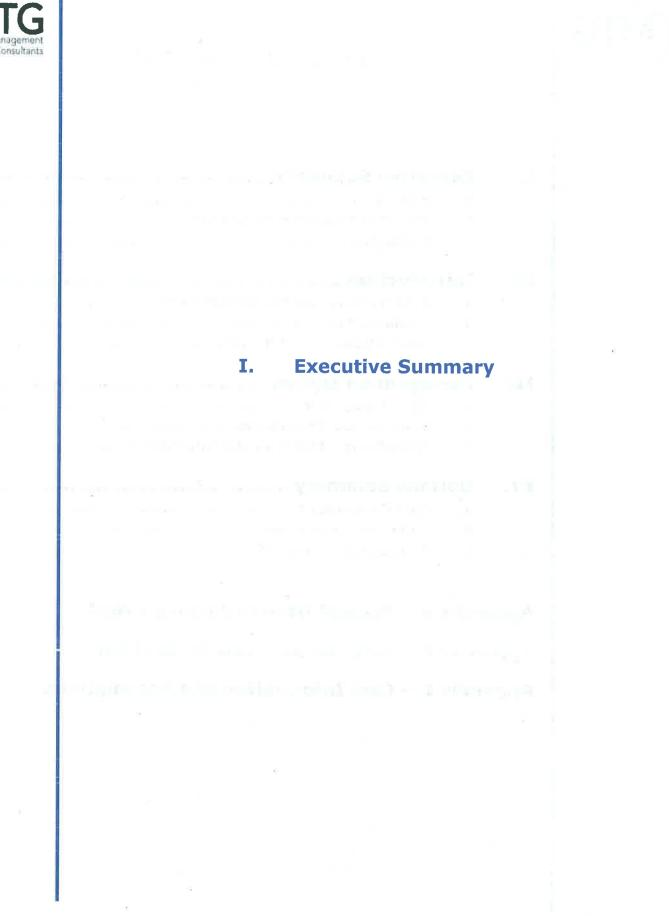
Ι.	Execι	itive Summary	
		listory	
	в. Р	otential Management Options	
		lighlights	
п.	Intro	duction	8
		afe Harbors and the Council Proviso	
	B. F	acilitated Process	9
		AG Subcommittee Results	
III.	Mana	gement Options	
		lew Association	
	В. G	overnment Organization	
	С. Т	hird Party HMIS User Organization	
IV.	Optio	ons Summary	51
		ost Comparison	
		imeline Comparison	
		dvantage Comparison	
	-		

Appendix A – Excerpt from Ordinance 17619

Appendix B – Safe Harbors TAG Action Plan

Appendix C – Cost Information and Assumptions







Executive Summary

This report focuses on questions raised by both routine City of Seattle internal review practices and a King County budget proviso enacted by Ordinance 17619 around Safe Harbors (SH) management options. This report presents nine options that satisfy the requirements of the proviso and is the work of the Temporary Advisory Group (TAG)¹ and its subcommittee, charged with defining management options for SH and producing a report to the King County Council.

A. History

Ι.

SH was originally implemented in 1999 in response to a U.S. Department of Housing and Urban Development (HUD) directive to begin collecting data on homeless persons through a Homeless Management Information System (HMIS). SH is funded by King County, the City of Seattle, and United Way of King County (UWKC), and is managed by the City of Seattle's Human Services Department (HSD). SH's earliest implementations were limited in scope, but transitioned to a new, off-the-shelf system approved by sponsoring partners² in 2007. In 2008, the State of Washington Department of Commerce (DoC), with the support of SH and the sponsoring partners, switched to Adsystech, a provider of software, database, and service solutions for governments and human services agencies. The Adsystech software is provided through a contract with the State of Washington DoC, which furnishes HMIS for the entire state. In Seattle and King County, SH provides the services for the HMIS project management, help desk, user support, training, and data analysis and reporting.

Between summer 2012 and May 2013, a technical assistance team, composed of outside consultants, assessed SH's HMIS services for the Continuum of Care (CoC) and SH funders.³ The assessment was funded by a HUD grant. The purpose of the assessment was to identify the root causes of perceived and/or real problems across a variety of HMIS functional areas and to make recommendations for corrective action. In addition, the Seattle HSD Director dedicated departmental funding to increase the scope of the technical assistance grant to identify what was working well and what could be improved within Safe Harbors.

The findings and recommendations in the technical assistance report, as well as continued community feedback about SH issues, created an elevated level of concern from the King

¹ The SH HMIS TAG was created to support the development and implementation of an action plan in response to the "Safe Harbors HMIS Assessment Final Report: Findings and Recommendations," as well as the budget proviso issued by the King County Council on July 8, 2013. A subcommittee of the TAG has been formed to identify alternative options for the management of SH.

² The sponsoring partners are the City of Seattle Human Services Department (HSD), King County, and United Way of King County.

³ The Cloudburst Group, Tony Gardner Consulting, Seattle/King County Safe Harbors HMIS Assessment Final Report: Findings and Recommendations, May 24, 2013. Prepared for: Seattle/King County Safe Harbors HMIS Funders Group



County Council, which, under the signature of Councilmember Lambert, issued a letter in June 2013 asking for measureable progress in the following areas:

- Improvement in vendor management of Adsystech.
- Enhancement of IT and system administration skills.
- Improvement in responsiveness to the needs of provider agencies.
- Improvement in Data Quality.

Each of these items is addressed in the TAG Action Plan, included as Appendix B. In addition to the letter, the King County Council included a proviso in Ordinance 17619 (included as Appendix A) calling for a review of SH management options, which has led to this report.

B. Potential Management Options

The members of the TAG examined nine management options, which are discussed in this report. These options are derived from three major categories of organizations, with each category having three different and specific types of organizations.

Category A: New Association

This category includes three potential structures for a new organization that would run SH. In this model, the staff⁴ would be employees of the new organization run by a board of directors comprised from stakeholder organizations.

Organization 1 - A.1 - Not-for-profit. Organization 2 - A.2 - Consortium of providers. Organization 3 - A.3 - Interlocal agreement (ILA).⁵

Category B: Government Organization

This category would rely on a government organization to house and operate SH to the satisfaction of the key stakeholders. Under this option, SH would be managed through a committee structure with administrative support (e.g., human resources, financial, purchasing) from the government provider.

Organization 4 - B.1 - City of Seattle. Organization 5 - B.2 - King County. Organization 6 - B.3 - Washington Department of Commerce.

⁴ The subcommittee made no attempt to define whether new staff would be hired outside of existing staff, existing staff would transfer to other organizations, or some other hiring or screening process would be employed.
5 The laterland Agroement (II A) entire exercise a concrete formal examples in the laterland.

The Interlocal Agreement (ILA) option creates a separate, formal organization with an executive director reporting to a defined Board of Directors. This differs from the other new associations in that it is a government organization established under Washington law.



Category C: Third Party HMIS User Organization

This category would contract with an existing HMIS user organization to perform SH functions with the goal of providing alignment between the business providers and SH objectives, in that an organization doing the work would be housing and operating SH.

Organization 7 – C.1 – SH run by HMIS user organization. Organization 8 – C.2 – SH integrated into HMIS user organization. Organization 9 – C.3 – United Way of King County (UWKC).

Each option was examined in detail, and implementation timelines and cost estimates were developed.

C. Highlights

The subcommittee meetings generated some keen insight on the strengths and weaknesses of the management options. The highlights are:

- Options that are in the same locality as the majority service area are best.
- Within the new organizations, only Option A.3 the ILA provides more benefits and strengths than weaknesses and will be responsive to the SH mission.
- Option A.3 the ILA provides a blend of a new organization and a government organization.
- The SH operation for Seattle Option B.1 is the least costly option, and is predominantly positive.
- Moving SH to King County Option B.2 is a positive option that also provides the depth of skills and support that would benefit the organization.
- Representatives from both DoC and UWKC Options B.3 and C.3, respectively express serious concerns about the viability of these organizations housing SH, due primarily to existing limitations internal to those organizations.
- The options that help restore confidence in SH within the community should be given primary consideration.
- The new organization options A.1, A.2, and A.3 provide the opportunity to build a SH organization that is solely focused on its mission.
- The ability of the organization to manage Adsystech is a key factor in the decision on any management option.

1. Option Suitability

The subcommittee developed a summary table indicating its overall assessment of the suitability of each option. The subcommittee's outlook on each option is listed below.



Option	Opinion
A.1 – Not-for-Profit	Neutral
A.2 – Association	Neutral
A.3 – ILA	Positive
B.1 – Seattle	Positive
B.2 – King County	Positive
B.3 – DoC	Unlikely
C.1 – SH with HMIS	Neutral
C.2 – SH <i>in</i> an HMIS	Neutral
C.3 – UWKC	Unlikely

The subcommittee was not asked to present a formal recommendation to the Council. As a result, the subcommittee focused its analysis on the three options identified as "positive."

2. Cost Ranges

The following costs ranges were determined based on the lowest-cost option and the highestcost option.

	Lowest Cost	Highest Cost
Implementation Cost	\$68,800	\$649,200
Annual Operating Cost	\$1,028,561	\$1,254,875

3. Implementation Time

The following implementation time frames were determined based on the fastest option and slowest option.

	Shortest Estimate	Longest Estimate
Duration to Implement	13 Weeks	34 Weeks

4. Other Key Notes

It is important to note that SH is dependent on the information coming from the HMIS user organizations and the existing Adsystech solution that is under contract through the State of Washington DoC until March 2016. Some agencies are entering data in both their own internal systems and in the SH Adsystech system due to the challenges of the SH data integration capabilities. These factors are the critical elements that must be addressed to improve information on homelessness in Seattle and King County.



Finally, there is a clear legislative issue in Washington State, because HMIS user organizations are required to obtain consent from clients to enter data regarding their service utilization into the HMIS system. The large number of individuals who refuse to provide consent result in an average of a 30 percent loss in data collected. Until this fundamental issue is solved, the SH program will be limited by this information gap.



II. Introduction



Introduction

II.

In response to a letter dated June 20, 2013, from the King County Council, the three sponsoring partners of Safe Harbors (SH) – the City of Seattle, United Way of King County (UWKC), and King County – formed a Temporary Advisory Group (TAG) to ensure implementation of recommendations in the May 2013 HUD Technical Assistance Report and to respond to questions raised in the County Council's proviso to Ordinance 17619. As part of the TAG, King County Information Technology (KCIT) requested assistance facilitating the work of a TAG subcommittee charged with defining management options for SH and producing a report for the Council. This document is the outcome of the subcommittee's efforts.

A. Safe Harbors and the Council Proviso

SH was originally implemented in 1999 in response to a HUD directive to begin collecting data on homeless persons through a Homeless Management Information System (HMIS). SHs' earliest implementations were limited in scope, and as a result, system data quality was poor and unable to meet data collection requirements. A transition plan to move to a new off-theshelf system was approved by the sponsoring partners in 2007. In 2008, the State of Washington Department of Commerce (DoC), with the support of SH and the sponsoring partners, switched to Adsystech, a provider of software, database, and service solutions for governments and human services agencies. In Seattle and King County, SH provides the services for the HMIS project management, help desk, user support, training, and data analysis and reporting. The Adsystech software is provided through a contract with the DoC, which furnishes HMIS for the entire state.

As a result of the switch to the Adsystech software, there was an increase in provider participation, bringing coverage from 170 programs in late 2008 to 340 programs in 2010. The Seattle-King County Continuum of Care (CoC) obtained a \$1 million bonus award from HUD for homeless projects in 2010 in part as a result of improved data quality.

Between summer 2012 and May 2013, a technical assistance team, composed of outside consultants, carried out a detailed assessment of the efficiency and effectiveness of SH, which furnishes HMIS services for the CoC. The purpose of the assessment was to identify the root causes of perceived and/or real problems across a variety of HMIS functional areas, and to make recommendations for corrective action. The assessment was a part of the technical assistance being provided to the Seattle/King County CoC by HUD under the HUD Priority Communities Initiative. The HUD Priority Communities Initiative is a joint effort of HUD and the U.S. Interagency Council on Homelessness (USICH), providing comprehensive technical assistance to nine selected priority communities across the country (including Seattle/King County) in an attempt to "move the needle" on homelessness in the selected communities, which together account for a significant part of the American homeless population.

In addition, former City of Seattle Human Services Department (HSD) Director Ms. Dannette Smith dedicated departmental funding to go above and beyond the scope of the HUD



technical assistance grant. She invested departmental funds to identify what was working well and what could be improved within SH. The technical assistance consultants interviewed SH users and committees, and reviewed the bugs and fixes needed for the Adsystech system. Based on the information collected, they provided a report entitled "Safe Harbors HMIS Assessment Final Report: Findings and Recommendations." The report identified a number of problems with the Adsystech system, continuity in management, and many other ongoing concerns which the TAG is currently addressing.

One of the issues discussed in the report was the continuity of SH management. There have been six managers in eight years. (Since the assessment was conducted, a new Safe Harbors Technical Program Manager was hired and has led the team for nearly a year. The new structure, with the new Program Manager in place, has resulted in a significant decrease in complaints about the system and an increase in issue resolution.)

The technical assistance report created an elevated level of concern from the King County Council, which under the signature of Councilmember Lambert, issued a letter in June 2013 asking for measureable progress in the following areas:

- Improvement in vendor management of Adsystech.
- Enhancement of IT and system administration skills.
- Improvement in responsiveness to the needs of provider agencies.
- Improvement in Data Quality.

In addition to the letter, the King County Council included a proviso in Ordinance 17619⁶ calling for a review of SH management options, which has led to this report. An excerpt from the Ordinance is included as Appendix A. In addition to this report, the TAG has drafted an action plan and is actively working through the plan with several actions aimed to improve SH operations. While it is a work in progress, the current version of the action plan is included as Appendix B.

B. Facilitated Process

MTG Management Consultants, LLC (MTG) was selected as the successful bidder to provide facilitation services for the TAG subcommittee. The subcommittee consists of the following members:

- Ms. Patrice Frank, City of Seattle, MPA, SH Program Manager
- Ms. Diep Nguyen, King County, Department of Community and Human Services (DCHS), IT Service Delivery Manager
- Mr. Bill Kehoe, King County, Chief Information Officer

⁶ In Section 42, beginning at line 750 of Ordinance 17619, \$250,000 would be allocated to SH upon a motion accepting this report.



- Mr. Greg Ferland, King County, Community Services Division (CSD) Director
- Ms. Hedda McLendon, MPH, YouthCare Director of Programs
- Dr. Tracy Hilliard, Ph.D., MPH, City of Seattle Human Services Department
- Ms. Mary Schwartz, Washington DoC

MTG worked with the subcommittee over a 10-week period to facilitate discussion and agreement on management options, criteria for evaluation options, strengths and weaknesses, implementation timelines, and costs for each option. The information presented in this report is the end product of the 10 weeks of work completed by the TAG subcommittee.

C. TAG Subcommittee Results

This report is the result of the efforts of the TAG subcommittee. It is organized in the following sections:

- *Executive Summary*. Provides a brief summary of needs, process, and options.
- *Introduction*. Provides the background of concerns leading to this report, a summary of the process, and an explanation of the SH organization.
- *Management Options.* Outlines each of the management options evaluated, the pros and cons of each option, a timeline for implementing the options, and cost estimates.

The proviso did not request a defined recommendation for a particular option. Thus, while the TAG subcommittee did weigh the merits of each option, they did not provide a specific recommendation, but rather focused around three that were identified as "positive." The remaining section discusses the nine management options.



III. Management Options

Final Draft 1/28/2014



III. Management Options

SH is examining the following management options for the operations and control of the program. There are three categories of organizations presented below, each in their own subsections. Within each subsection there are three different organizations, representing different types of organizations. This creates nine organizations that were reviewed:

Organization 1 – A.1 – New Association – Not-for-profit.
Organization 2 – A.2 – New Association – Consortium of providers.
Organization 3 – A.3 – New Association – ILA.
Organization 4 – B.1 – Government Organization – City of Seattle.
Organization 5 – B.2 – Government Organization – King County.
Organization 6 – B.3 – Government Organization – Washington DoC.
Organization 7 – C.1 – Third Party HMIS User Organization – SH run by HMIS user organization.
Organization 8 – C.2 – Third Party HMIS User Organization – SH integrated into HMIS user organization.
Organization 9 – C.3 – Third Party HMIS User Organization – UWKC.

Each category and type of organization may have assumptions with the option or type of organization. Structural or unique cost assumptions will be included in the introduction of the option. All cost assumptions that apply to all of the options are described in Appendix A. The pros and cons for each organization are listed below.

A. New Association

This category of three options contemplates forming a new organization to run SH. In the options evaluated in this category, SH staff would be employees of a new organization, run by a board of directors composed of stakeholder organizations. The following assumptions apply to all three types of new associations:

- This organization would hold the contracts and process funds associated with SH.
- Staff costs would be 10 percent higher in two of three organizations to compete with private organization salaries.

A potential risk with a new organization would be the organization's management of cash flow. The subcommittee evaluated three organization types within this category:

1. [A.1] Not-For-Profit

This option contemplates forming a separate 501c(3) not-for-profit organization to focus only on the SH mission. It would be formed by filing bylaws and/or articles of incorporation in the State. Incorporating would create a legal entity enabling the organization to be treated as a corporation by law and to enter into business dealings, form contracts, and own property as any other individual or for-profit corporation may do. It would be run by a board structured in



the bylaws, and would have regular meetings and power to amend the bylaws. The board would provide direction to SH, and would hire an executive director to lead SH. The following assumptions apply to this specific option:

- Staff would be employees of the 501c(3).⁷
- The 501c(3) board would be established by the stakeholders from any qualified individuals.

This option would require changes to reporting, committee structures, and, potentially, objectives.

Pro:

- This organization would be governed by HUD and would most likely participate in its financial systems i.e., aligned with HUD funding structure and understanding HUD guidelines.
- It would operate within Continuum of Care (CoC) user organizations.
- The existence of a peer entity running HMIS could make provider agencies more likely to report.
- A new organization could target hiring for specific skills to increase technical excellence.
- A sole-focus organization could be more nimble and responsive to customer needs, and focused on customer communication and satisfaction.
- All organization personnel would focus on the skills necessary for SH success.
- Leadership would be focused on only the SH agenda.
- Sponsors would focus on SH mission.
- The organization could hire specific staff to handle the requirements effort.
- The organization could focus on the HMIS solution vendor and the associated management tasks necessary for that vendor.
- A single organization would be directly accountable for the SH program and could provide a strong governance model for SH.
- A single organization would potentially be the most nimble and responsive to SH program concerns.
- The organization would have the potential to hold the contracts for HMIS user organizations⁸, and could hold the organizations accountable for services.

As noted in the executive summary, the subcommittee made no attempt to define whether new staff would be hired outside of existing staff, or existing staff would transfer to other organizations, or some other hiring or screening process would be employed.

⁸ As a legal organization, funders could contract with the 501c(3), which would in turn contract with HMIS user organizations. This might simplify programs with multiple funders. While not a current function of SH, this is a potential benefit that could result from this type of organization.



Con:

- The organization would be somewhat removed from the immediate funding stream for CoC services.
- Due to its size and limited focus on SH, the organization may not have leverage on its vendor.
- Not all elements would be able to be managed under one roof, e.g., the 501c(3) is not a funding agency that specifies where funds will be directed.
- With its limited size and staffing, the organization might not be able to leverage size to bring other expertise to bear on issues and needs.
- Having focused resources, the organization might not have the ability to leverage alternative resources.
- The solitary focus of this organization (i.e., lack of diversification) could place its sustainability at risk.
- The organization could be vulnerable to outside influences that could affect viability e.g., federal program changes, changes in political direction related to homelessness.
- The organization is not the current Adsystech contract holder.
- The organization would need additional resources to complete RFP processes.
- The organization does not have staff and resources to deal with liability concerns, or would have to build the capacity to do so.⁹
- There may be a cost to each HMIS user organization related to the transition. (See Appendix C, cost assumptions.)

Implementation:

The tasks presented in the table below represent significant implementation steps.

	Task	Start Date	Duration
1	Draft Charter/Bylaws	Notice to Proceed (NTP)	3 weeks
2	Organize Board of Directors	NTP + 3 weeks (Task 1 Complete)	6 weeks
3	Form Organization	NTP + 3 weeks (Task 1 Complete)	5 weeks
4	Locate Office Space	NTP + 3 weeks (Task 1 Complete)	3 weeks
5	Complete Lease	NTP + 9 weeks (Tasks 2 and 4 Complete)	2 weeks
6	Purchase Furnishing and Fixtures	NTP + 11 weeks (Task 5 Complete)	8 weeks

⁹ The organization is not big enough to have legal staff, but will likely have a few liability concerns and legal issues that will require legal advice. Other options have organizations with that capability, so this point is raised to show the need to potentially resolve the issue if this option were selected.



	Task	Start Date	Duration
7	Establish Office	NTP + 19 weeks (Tasks 5-6 Complete)	2 weeks
8	Implement IT Infrastructure	NTP + 11 weeks (Task 5 Complete)	8 weeks
9	Hire Executive Director (ED)	NTP + 3 weeks (Task 2 Started)	10 weeks
10	Contract Project Manager (PM)	NTP + 3 weeks (Task 1 Complete)	6 weeks
11	Search for Staff	NTP + 9 weeks (Task 2 Complete)	6 weeks
12	Hire Staff	NTP + 15 weeks (Tasks 9 and 11 Complete)	6 weeks
13	Contract Temporary Staff	NTP + 13 weeks (Task 9 Complete)	6 weeks
14	Establish Benefits	NTP + 9 weeks (Complete 2 weeks after Task 9)	6 weeks
15	Establish Policies and Procedures	NTP + 9 weeks (Complete 2 weeks after Task 9)	6 weeks
16	Establish Accounting	NTP + 11 weeks (Complete 2 weeks after Task 9)	4 weeks
17	Implement Communications	NTP + 11 weeks (Task 5 Complete)	3 weeks
18	Begin Operations	NTP + 21 weeks (Tasks 1-17 Complete)	Milestone
19	Train Staff	NTP + 21 weeks (Task 18 Complete)	3 weeks
20	Transfer SH Equipment	NTP + 21 weeks (Task 18 Complete)	1 week
21	Transfer Data	NTP + 22 weeks (Tasks 8 and 20 Complete)	1 week
22	Adjust Data Feeds	NTP + 23 weeks (Tasks 18 and 21 Complete)	1 week
23	Verify Information Flows	NTP + 24 weeks (Task 22 Complete)	1 week
24	Confirm All Operations	NTP + 25 weeks (Task 23 Complete)	1 week

The overall timeline is 26 weeks (6 months), and is planned for implementation at a moderate pace. A project Gantt view is shown in EXHIBIT I.

Cost:

The cost of implementation is estimated to be \$638,200. The cost is based on the following elements:



Implementation Cost Information	Cost
Assistance creating the charter and bylaws of the 501C.	\$15,000
Costs associated with forming the organization, such as filing files,	
business license, recording fees, etc.	\$2,000
Complete the lease, consisting of broker fees and initial deposit.	\$12,000
Furnishings, office equipment, and supplies.	\$45,000
Tenant improvements associated with the lease.	\$30,000
IT infrastructure for the office and staff.	\$100,000
Assistance and costs in searching for and hiring the ED.	\$8,000
Contract with a PM to manage and coordinate the transition to the new	
organization. ¹⁰	\$180,000
Assistance and costs in searching for SH staff.	\$4,000
Contract with temporary staff to augment staffing during the transition	
to the new organization. ¹¹	\$115,200
Assistance with establishing the benefits programs for the organization	\$5,000
Assistance with establishing the policies and procedures for the	
organization.	\$10,000
Assistance establishing the accounting programs for the organization.	\$8,000
Costs associated with implementing phones and Internet for the	
organization.	\$3,000
Training new staff on systems and technologies used by SH.	\$21,000
Contract services to assist with transferring the data and costs	
associated with the transfer.	\$40,000
Contract services to assist with transferring SH equipment and costs	
associated with the transfer.	\$40,000

The ongoing annual costs, including salaries, are estimated to be \$1,254,875. The cost is based on the following elements:

Annual Cost Information	Cost
Office lease.	\$72,000
Furnishing and office equipment programmed replacement.	\$4,500
Supplies.	\$2,000
IT infrastructure licensing and programmed replacement.	\$40,000
ED salary.	\$177,775
Staff salaries.	\$891,000
Annual audits.	\$8,000
Phone service and Internet connection.	\$6,600
Normal operating costs, estimated from 5 percent of the annual budget.	\$60,000

¹⁰

¹⁶⁰ hours per month at \$125/hour for 9 months. 3 people at 160 hours per month at \$60/hour for 4 months. See Appendix C, Cost Assumptions. 11

					gement Manag	ife Harbors Alternatives I Jement Optic Implementati	ons	n		•				EXHIBIT
ID	Task Name	2/16	1arch 3/9	April	4/20	lay	June 6/1		July	7/13	August	Septembe	r 9/14	October
1	Draft Charter/Bylaws	3 wks		Draft Charter/E		21.54			122	1/15	9/2	0/24	9/14	1 10/5
2	Organize Board of Directors		6 wks		201 - 10 - 10 - 10 - 10 - 10 - 10 - 10 -	Organize Boa	rd of Dire	ectors						
3	Form Organization		5 wks		For	n Organizatio	n							
4	Locate Office Space		3 wks	Loc	ate Offic	e Space								
5	Complete Lease				2 wks	Com	plete Leas	e						
6	Purchase Furnishing and Fixtures					8 wks			Pu	irchase	Furnishing and	Fixtures		
7	Establish Office								2 wks 🔤	Es Es	stablish Office			
8	Implement IT Infrastructure					8 wks	17. C		lm	plemen	nt IT Infrastruct	ure		
9	Hire ED .		10 wks	-	- Inter		Hire El	D						
10	Contract PM		6 wks 👔		ceal the re	Contract PM								
11	Search for Staff			14	6 wks			Search fo	or Staff					
12	Hire Staff						6 wks	(Consultances	10.00	Hi	ire Staff			
13	Contract Temp Staff					6 wl	ks		Co	ontract 1	Temp Staff			
14	Establish Benefits	-			6 wks		THE T	Establish	Benefits					
15	Establish Policies and Procedures				6 wks	-		Establish	Policies a	nd Proc	edures			
16	Establish Accounting					4 wks		Establish	Accounti	ng				
17	Implement Communications					3 wks	Im	plement C	Communica	ations				
18	Begin Operations									4 7	/25			
19	Train Staff								3	wks	Train	Staff		
20	Transfer SH Equipment								:	1 wk 🔤	Transfer SH I	quipment		
21	Transfer Data									1 w	k 🚃 Transfer	Data		
22	Adjust Data Feeds										1 wk 🚃 Adju	st Data Feeds	s	
23	Verify Information Flows										1 wk 🚃 ۱	erify Inform	ation F	ows
24	Confirm All Operations										1 wk 👔	Confirm A	All Oper	ations



5054.024/303335

Page 1



The 501c(3) organization would present an annual budget and be audited annually.

2. [A.2] Consortium of Providers

The consortium option would represent a "membership organization" and would most likely be formed in the same manner as a 501c(3) not-for-profit. The difference would be that the board would be elected by the providers. The board would provide direction to SH, and would hire an executive director to lead SH. This option would require changes to reporting, committee structures, and, potentially, objectives. The following assumptions apply to this specific option:

- HMIS user organizations would join the consortium and become "members".
- Board membership would most likely be drawn from the consortium's members.
- Staff would be employees of the consortium.

It is also important to note there are other mechanisms to form the new consortium, as explored in the "existing providers" section below. However, this is believed to be the most neutral.

Pro:

- The new consortium would be comprised of member CoC user organizations.
- The existence of a peer entity running HMIS could make provider agencies more likely to report.
- The new consortium could be nimble and responsive to customer needs and focused on customer communication and satisfaction.
- It would have the full support of the HMIS user organizations.
- It would have resources available to set standards for measures and ensure consistent service quality.
- The member HMIS user organizations may provide a pool of resources available to draw upon, e.g., specific expertise, knowledge, or staff skills not available in the SH team.
- Leadership would be focused on only the SH agenda.
- The new consortium could hire specific staff to handle the requirements effort.
- This option is potentially the most nimble and responsive to SH program concerns.

Con:

- The new consortium might not be able to manage all elements under one roof.
- With its limited size and staffing, the consortium might not be able to leverage size to bring other expertise to bear on issues and needs.



- Having focused resources, the organization might not have the ability to leverage alternative resources.
- The consortium could be vulnerable to outside influences that could affect viability e.g., federal program changes, changes in political direction related to homelessness.
- Not all skills, including technical skills, may be available, and may not be focused on SH.
- The consortium might have divided interests other than SH.
- The organizations that would form the consortium are not current Adsystech contract holders.
- The consortium would need additional resources to complete RFP processes.
- Participating HMIS user organizations may have competing efforts underway that would conflict with the anticipated requirements effort.
- The consortium does not currently have staff and resources to deal with liability concerns, or would have to build the capacity to do so.¹²
- There may be a cost to each HMIS user organizations related to the transition. (See Appendix C, cost assumptions.)

Implementation:

The tasks presented in the table below represent significant implementation steps.

	Task	Start Date	Duration	
1	Draft Charter/Bylaws	NTP	4 weeks	
2	Organize Board of Directors	NTP + 4 weeks (Task 1 Complete)	6 weeks	
3	Seek Interested Parties	Notice to Proceed (NTP)	4 weeks	
4	Form Organization	NTP + 4 weeks (Tasks 1 and 3 5 v Complete)		
5	Locate Office Space	NTP + 4 weeks (Task 1 Complete)	3 weeks	
6	Complete Lease	NTP + 10 weeks (Tasks 2 and 5 Complete)	2 weeks	
7	Purchase Furnishing and Fixtures	NTP + 12 weeks (Task 6 Complete)	8 weeks	
8	Establish Office	NTP + 20 weeks (Tasks 6-7 Complete)	2 weeks	
9	Implement IT Infrastructure	NTP + 12 weeks (Task 6 Complete)	8 weeks	

¹² The organization is not big enough to have legal staff but will likely have a few liability concerns and legal issues that will require legal advice. Other options have organizations with that capability, so this point is raised to show the need to potentially resolve the issue if this option were selected.



	Task	Start Date	Duration
10	Hire ED	NTP + 4 weeks (Task 2 Started)	10 weeks
11	Contract PM	NTP + 4 weeks (Task 1 Complete)	6 weeks
12	Search for Staff	NTP + 10 weeks (Task 2 Complete)	6 weeks
13	Hire Staff	NTP + 16 weeks (Tasks 10 and 12	6 weeks
		Complete)	
14	Contract Temporary	NTP + 14 weeks (Task 10 Complete)	6 weeks
	Staff		
15	Establish Benefits	NTP + 10 weeks (Complete 2 weeks	6 weeks
		after Task 10)	
16	Establish Policies and	NTP + 10 weeks (Complete 2 weeks	6 weeks
	Procedures	after Task 10)	
17	Establish Accounting	NTP + 12 weeks (Complete 2 weeks	4 weeks
		after Task 10)	
18	Implement	NTP + 12 weeks (Task 6 Complete)	3 weeks
	Communications		
19	Begin Operations	NTP + 22 weeks (Tasks 1-18	Milestone
	26	Complete)	
20	Train Staff	NTP + 22 weeks (Task 18 Complete)	3 weeks
21	Transfer SH Equipment	NTP + 22 weeks (Task 19 Complete)	1 week
22	Transfer Data	NTP + 23 weeks (Tasks 9 and 21	1 week
		Complete)	
23	Adjust Data Feeds	NTP + 24 weeks (Tasks 19 and 22	1 week
		Complete)	
24	Verify Information Flows	NTP + 25 weeks (Task 23 Complete)	1 week
25	Confirm All Operations	NTP + 26 weeks (Tasks 20 and 24	1 week
		Complete)	

The overall timeline is 27 weeks (just over 6 months), and is planned for implementation at a moderate pace. A project Gantt view is shown in EXHIBIT II.

Cost:

Similar to A.1, above, the cost of implementation is estimated to be \$638,200. The cost is based on the following elements:

Implementation Cost Information	Cost
Assistance creating the charter and bylaws of the 501C	\$15,000
Costs associated with forming the organization, such as filing files,	
business license, recording fees, etc.	\$2,000
Complete the lease, consisting of broker fees and initial deposit	\$12,000
Furnishings, office equipment, and supplies.	\$45,000
Tenant improvements associated with the lease.	\$30,000

					nagement /	ement Opt	ons							EXHIBIT
ID	Task Name	February 1/26	Ma 2/16	rch 3/9	April 3/30	May 4/20	5/11	June 6/1	July	7/13	August	Septe	ember	October
1	Draft Charter/Bylaws		4 wks 📄	ide of the	Draft Char	ter/Bylaws								
2	Organize Board of Directors			6 wks	(setabled)		Organize	e Board of I	Directors					
3	Seek Interested Parties		4 wks 📄		Seek Intere	ested Parties								
4	Form Organization			5 wks		Form	n Organi	ization						
5	Locate Office Space			3 wks		Locate Offic	e Space							
6	Complete Lease					2 wks	C	Complete Le	ase					
7	Purchase Furnishing and Fixtures						8 wks 📄	-	in the second second	Purc	hase Furnish	ing and Fix	tures	
8	Establish Office								2 w	rks	Establish (Office		
9	Implement IT Infrastructure						8 wks 📄		-	lmp	lement IT Infr	astructure	2	
10	Hire ED			10 wks	No. of Concession, Name	401 B		Hire	ED					
11	Contract PM			6 wks		STI-SKII	Contract	PM						
12	Search for Staff					6 wks		21751012	Search for	Staff				
13	Hire Staff							6 wk	(S		Hire Staff			
14	Contract Temp Staff						6	i wks	and the second second	Con	tract Temp St	aff		
15	Establish Benefits					6 wks		-	Establish B	enefits				
16	Establish Policies and Procedures					6 wks			Establish P	olicies a	nd Procedure	s		
17	Establish Accounting					1	4 wks	1.12	Establish A	ccountir	ng			
18	Implement Communications						3 wks 📄	t)	mplement Cor	nmunica	ations			
19	Begin Operations										♦ 8/1			
20	Train Staff									3 w	ks	Train Stat	ff	
21	Transfer SH Equipment									1 w	/k 🛑 Transf	er SH Equi	pment	
22	Transfer Data										1 wk 📩 Tra	ansfer Data	a	
23	Adjust Data Feeds										1 wk	Adjust Da	ata Feeds	
24	Verify Information Flows													ation Flows
25	Confirm All Operations													Operations



5054.024/**303336**

Page 1



Implementation Cost Information	Cost
IT infrastructure for the office and staff.	\$100,000
Assistance and costs in searching for and hiring the ED.	\$8,000
Contract with a PM to manage and coordinate the transition to the new	8
organization. ¹³	\$180,000
Assistance and costs in searching for SH staff.	\$4,000
Contract with temporary staff to augment staffing during the transition	
to the new organization. ¹⁴	\$115,200
Assistance with establishing the benefits programs for the organization	\$5,000
Assistance with establishing the policies and procedures for the	
organization.	\$10,000
Assistance establishing the accounting programs for the organization.	\$8,000
Costs associated with implementing phones and Internet for the	
organization.	\$3,000
Training new staff on systems and technologies used by SH.	\$21,000
Contract services to assist with transferring the data and costs	
associated with the transfer.	\$40,000
Contract services to assist with transferring SH equipment and costs	
associated with the transfer.	\$40,000

Similar to A.1, above, the ongoing annual cost, including salaries, is estimated to be \$1,254,875. The cost is based on the following elements:

Annual Cost Information	Cost
Office lease.	\$72,000
Furnishing and office equipment programmed replacement.	\$4,500
Supplies.	\$2,000
IT infrastructure licensing and programmed replacement.	\$40,000
ED salary.	\$177,775
Staff salaries.	\$891,000
Annual audits.	\$8,000
Phone service and Internet connection.	\$6,600
Normal operating costs, estimated from 5 percent of the annual budget.	\$60,000

The association organization would present an annual budget and be audited annually.

3. [A.3] Interlocal Agreement

This option would create a separate government organization through Washington law allowing Interlocal Agreements (ILAs) that would operate at the direction of a board defined

¹³ 160 hours per month at \$125/hour for 9 months.

¹⁴ 3 people at 160 hours per month at \$60/hour for 4 months.



in the ILA. The ILA is formed by formal legislative action of the subject government agencies for the purposes of providing a defined set of services to multiple units of government without being a specific part of any of the specific government agencies that form the ILA.¹⁵ The following assumptions apply to this specific option:

- The ILA most likely would not face competition from the private sector, and therefore would not have the 10 percent addition on staff costs.
- When the organization is formed, the ILA would have to evaluate the interest for supporting the organization from King County and the City of Seattle. This adds some time to early tasks in the timeline when compared to other options.
- The ILA might achieve cost savings if supported by either the City of Seattle or King County. However, the savings are dependent on services offered by supporting organizations and accepted by the ILA.
- The ILA option assumes equivalent administrative support is available to the ILA as is currently available to SH. The cost of this option increases without this or equivalent support.

The board would provide direction to SH, and would hire an executive director to lead SH. In addition, staff could be employees of the organization or provided through a support agreement from other organizations, such as the City of Seattle. The ILA is a small government organization that has a specific purpose and is built to fulfill that purpose. They are typically very efficient and economical. ILAs generally rely on one of the constituent government organizations for administrative support but has its own decision and approval process.

Pro:

- An ILA would be aligned with the funding agencies (Seattle, King County, and UWKC).
- This organization could participate in HUD financial systems implementing HMIS services i.e., aligned with HUD funding structure and understanding HUD guidelines.
- It would be within CoC user organizations.
- It would be able to manage all elements to support funding, technical support, governance, and vendor.
- It would be able to target hiring for specific skills to increase technical excellence.

¹⁵ An example of an ILA existed in Pierce County. The Law Enforcement Support Agency (LESA) was an ILA formed by Pierce County and the City of Tacoma to provide E911 services to the region. The LESA Board consisted of the Mayor of Tacoma, Tacoma Police Chief, County Executive, County Sheriff, and a member of the community selected by the City and County. This organization served the community for 38 years until last year, when it was expanded to become South Sound 911.



- It would have the ability, by virtue of its association with a government agency, to contract out/acquire specific, focused IT skills.
- Dedicated technical resources would be focused on support of SH only (e.g., data analysis and understanding of the data). This is a true strength for the option.
- It would be able to leverage size to bring other expertise to bear on issues and needs.
- It would be able to be nimble and responsive to customer needs and focused on customer communication and satisfaction.
- It would have the strongest sponsorship due to board organization and participation.
- It would have strong financial backing and additional resources when necessary in order to dedicate resources to SH.
- It would have funding and resources that could be leveraged to ensure long-term viability.
 - The ILA would have to be formally dissolved to terminate the organization, providing formal longevity.
- Resources would be available to set the standards for measures and ensure consistent service quality.
- All organization personnel would be focused on the skills necessary for SH success.
 Leadership would be focused on only the SH agenda.
- Sponsors would focus on SH mission.
- The ILA would be able to go to governance and stakeholders to get enhanced support and have broader discussions for SH.
- The ILA would have good vendor management skills and be able to manage large vendors like those likely to provide SH services.
- The ILA could rely on B.1, B.2, or B.3 for skills to create, proffer, and contract in support of the RFP and selection process.
- It could hire the specific staff to handle the requirements effort.
- It could also draw on the B.1, B.2, and B.3 to handle the requirements effort.
- The ILA would be directly accountable for the SH program and under a strong governance for SH.
- The ILA would potentially be the most nimble and responsive to SH program concerns.
- It would have the potential to hold the contracts for HMIS user organizations¹⁶, and to hold the organizations accountable for the services.

¹⁶ As a legal organization, funders could contract with the ILA, which would in turn contract with HMIS user organizations. This might simplify programs with multiple funders. While not a current function of SH, this is a potential benefit that could result from this type of organization.



It would be a focused organization (only does SH business), and would help instill confidence by having a non-biased agenda (not easily influenced by parent or member agendas).

Con:

- The ILA is not the current Adsystech contract holder.
- The ILA does not have the staff and resources to deal with liability concerns, or would have to build the capacity.¹⁷
- There may be a cost to each HMIS user organizations related to the transition. (See Appendix C, cost assumptions.)

Implementation:

The tasks presented in the table below represent significant implementation steps.

	Task	Start Date	Duration
1	Draft Charter/Bylaws	NTP	3 weeks
2	Approve Charter	NTP + 3 weeks (Task 1 Complete)	4 weeks
3	Organize Board of Directors	NTP + 7 weeks (Task 2 Complete)	6 weeks
4	Form Organization	NTP + 3 weeks (Task 1 Complete)	8 weeks
5	Locate Office Space	NTP + 3 weeks (Task 1 Complete)	7 weeks
6	Complete Lease	NTP + 13 weeks (Tasks 3 and 5 Complete)	2 weeks
7	Purchase Furnishing and Fixtures	NTP + 15 weeks (Task 6 Complete)	8 weeks
8	Establish Office	NTP + 23 weeks (Tasks 6-7 Complete)	2 weeks
9	Implement IT Infrastructure	NTP + 15 weeks (Task 6 Complete)	8 weeks
10	Hire ED	NIP + 7 weeks (lask 3 Started)	10 weeks
11	Contract PM	NTP + 7 weeks (Task 2 Complete)	6 weeks
12	Search for Staff	NTP + 13 weeks (Task 3 Complete)	6 weeks
13	Hire Staff	NTP + 19 weeks (Tasks 10 and 12 Complete)	6 weeks
14	Contract Temporary Staff	NTP + 17 weeks (Task 10 Complete)	6 weeks

¹⁷ The organization is not big enough to have legal staff but will likely have a few liability concerns and legal issues that will require legal advice. Other options have organizations with that capability, so this point is raised to show the need to potentially resolve the issue if this option were selected.



	Task	Start Date	Duration
15	Establish Benefits	NTP + 13 weeks (Complete 2 weeks	6 weeks
		after Task 10)	
16	Establish Policies and	NTP + 13 weeks (Complete 2 weeks	6 weeks
	Procedures	after Task 10)	7.89
17	Establish Accounting	NTP + 15 weeks (Complete 2 weeks	4 weeks
		after Task 10)	
18	Implement	NTP + 15 weeks (Task 6 Complete)	3 weeks
	Communications		
19	Begin Operations	NTP + 25 weeks (Tasks 1-18	Milestone
		Complete)	
20	Train Staff	NTP + 25 weeks (Task 19 Complete)	3 weeks
21	Transfer SH Equipment	NTP + 25 weeks (Task 19 Complete)	1 week
22	Transfer Data	NTP + 26 weeks (Tasks 9 and 21	1 week
		Complete)	
23	Adjust Data Feeds	NTP + 27 weeks (Tasks 19 and 22	1 week
		Complete)	
24	Verify Information Flows	NTP + 28 weeks (Task 23 Complete)	1 week
25	Confirm All Operations	NTP + 29 weeks (Tasks 20 and 24	1 week
		Complete)	

Note some of the ILA tasks are longer than previous options, such as the 9 weeks involved in finding an office (7 weeks) and completing the lease (2 weeks). The overall timeline is 30 weeks (7 months) and is planned for implementation at a *moderate* pace. A project Gantt view is shown in EXHIBIT III.

Cost:

Similar to A.1, above, the cost of implementation is estimated to range from \$505,200 to \$638,200. There are potential reductions if agreements can be made between the ILA and a government agency to provide the services at a lower cost. The variable costs are indicated in underlined italics. The cost is based on the following elements:

Implementation Cost Information	Cost
Assistance creating the charter and agreements for the ILA	\$15,000
Costs associated with forming the organization, such as filing	
files, business license, recording fees, etc.	\$2,000
Complete the lease, consisting of broker fees and initial	No Charge to
deposit. ¹⁸	<u>\$12,000</u>
Furnishings, office equipment, and supplies. ¹⁸	<u>\$20,000 to \$45,000</u>

¹⁸ This cost may be reduced to the lower end of the range indicated if space or resources are available in the City of Seattle or King County.

				-	ement Alte Managerr	Harbors ernatives Facilitation lent Options lementation Plan EXHIBIT
ID Tas	sk Name	anuary		March	April	May June July August September October November
1 Dra	raft Charter/Bylaws	1/5	1/26 2/1 3 wks		3/30 Draft Chart	<u>4/20 5/11 6/1 6/22 7/13 8/3 8/24 9/14 10/5 10/26 11/16</u> er/Bylaws
	oprove Charter			4 wks		Approve Charter
	rganize Board of Directors	-			6 wks	Organize Board of Directors
	orm Organization			8 wks	-	Form Organization
	cate Office Space			7 wks	-17 - 52 - 5	Locate Office Space
	omplete Lease					2 wks Complete Lease
	Irchase Furnishing and Fixtures					8 wks
	tablish Office					2 wks Establish Office
	plement IT Infrastructure					8 wks
	re ED	-			10 wks	Hire ED
	ontract PM			6 wks 💼	-	Contract PM
	arch for Staff					6 wks
	re Staff	1 1				6 wks Hire Staff
	ontract Temp Staff		1			6 wks
	tablish Benefits					6 wks Establish Benefits
	tablish Policies and Procedures			l.		6 wks Establish Policies and Procedures
	tablish Accounting					4 wks Establish Accounting
	plement Communications					3 wks
	gin Operations	-				♦ 8/22
	ain Staff			-		3 wks Train Staff
21 Tra	ansfer SH Equipment					1 wk 🔤 Transfer SH Equipment
	ansfer Data	-				1 wk Transfer Data
	ljust Data Feeds					1 wk 📩 Adjust Data Feeds
	erify Information Flows					1 wk Verify Information Flows
	onfirm All Operations					1 wk 📩 Confirm All Operations



Implementation Cost Information	Cost
Tenant improvements associated with the lease.	\$30,000
IT infrastructure for the office and staff.	<u>\$50,000 to \$100,000</u>
Assistance and costs in searching for and hiring the ED.	\$8,000
Contract with a PM to manage and coordinate the transition to	
the new organization. ¹⁹	\$180,000
Assistance and costs in searching for SH staff.	\$4,000
Contract with temporary staff to augment staffing during the	
transition to the new organization. ²⁰	\$115,200
Assistance with establishing the benefits programs for the	
organization. ¹⁸	<u>No Charge to \$5,000</u>
Assistance with establishing the policies and procedures for the	<u>No Charge to</u>
organization. ¹⁸	<u>\$10,000</u>
Assistance establishing the accounting programs for the	
organization. ¹⁸	<u>No Charge to \$8,000</u>
Costs associated with implementing phones and Internet for the	
organization. ¹⁸	No Charge to \$3,000
Training new staff on systems and technologies used by SH.	\$21,000
Contract services to assist with transferring the data and costs	
associated with the transfer.	\$40,000
Contract services to assist with transferring SH equipment and	
costs associated with the transfer.	<u>\$20,000 to \$40,000</u>

Similar to A.1, above, the ongoing annual cost, including salaries, is estimated to range from \$1,136,350to \$1,158,350. The cost is based on the following elements:

Annual Cost Information	Cost
Office lease.	\$50,000 to \$72,000
Furnishing and office equipment programmed replacement.	\$4,500
Supplies.	\$2,000
IT infrastructure licensing and programmed replacement.	\$40,000
ED salary.	\$155,250
Staff salaries.	\$810,000
Annual audits.	\$8,000
Phone service and Internet connection.	\$6,600
Normal operating costs, estimated from 5 percent of the annual	
budget.	\$60,000

The ILA would present an annual budget and be audited annually.

¹⁹ 160 hours per month at \$125/hour for 9 months.

²⁰ 3 people at 160 hours per month at \$60/hour for 4 months.



Β.

Government Organization

This category of options relies on a government organization to house and operate SH to the satisfaction of the key stakeholders. Under these three options, SH would be managed through a committee structure, with administrative support from the government provider. The following assumption applies to all three types of new organizational options:

The SH management structure would be blended into any government organization supporting the operation.

The subcommittee evaluated three possible organization types within this category:

1. [B.1] City of Seattle

This option represents the current model. There may be adjustments in the committee structure, objectives, and reporting processes with this option that will be determined as the options are refined. The following assumptions apply to this specific option:

- The City does not face competition from private-sector salary ranges and therefore does not have the 10 percent addition to staff costs. For this option, the actual numbers are based on current salaries.
- The ED salary would be approximately \$20,000 less for this organization, and the actual numbers are based on current salaries.
- There would be very little change from a structural or cost perspective with this option.

This contemplates implementation of the remaining items on the SH action plan developed by the TAG.

Pro:

- This structure would be aligned with funding agencies (Seattle, King County, and UWKC).
- This structure would be governed by HUD and would most likely participate in its financial systems – i.e., aligned with HUD funding structure and understanding HUD guidelines.
- Because this structure currently exists, it has current relationships with user organizations.
- This structure is within CoC user organizations.
- It has the ability to manage all elements to support funding, technical support, governance, and vendor.
- It can target hiring for specific skills to increase technical excellence.
- It can provide dedicated technical resources focused on support of SH only (e.g., data analysis and understanding of the data). This is a true strength for the option.



- It can leverage size to bring other expertise to bear on issues and needs.
- It has resources to meet customer needs and focus on customer communication and satisfaction.
- It is embedded with funders and currently has the attention of the financial and management controls.
- It has strong financial backing and additional resources when necessary in order to dedicate resources to SH.
- It has funding and resources that can be leveraged to ensure long-term viability.
- Resources are available to set standards for measures and ensure consistent service quality.
- All organization personnel are focused on the skills necessary for SH success.
- Leadership will be focused on only the SH agenda.
- Support is strong for this type of organization as it is a logical part of a funding agency.
- This structure can go to governance and stakeholders to get enhanced support and have broader discussions for SH.
- It has good vendor management skills and is able to manage large vendors like those likely to provide SH services.
- It has the IT skills for vendor management.
- It has the resources available, including legal team availability, to create, proffer, and contract in support of the RFP and selection process.
- It has the staff available to handle the requirements effort.
- It is highly sensitive to issues as a public organization facing wide scrutiny.
- This organization holds the contracts for HMIS user organizations and can hold the organizations accountable for services.
- This organization has the staff and resources to deal with liability concerns.
- The City of Seattle is already running SH.

Con:

The City of Seattle is not the current Adsystech contract holder.

Implementation:

The tasks presented in the table below represent significant implementation steps.

H.	Task	Start Date	Duration
1	Contract Temporary Staff	NTP	4 weeks
2	Review and Verify Data	NTP + 4 weeks (Task 1 Complete)	6 weeks



<u>;</u>	Task	Start Date	Duration
3	Verify Information Flows	NTP + 4 weeks (Task 1 Complete)	2 weeks
4	Confirm All Operations	NTP + 10 weeks (Tasks 2 and 3 Complete)	1 week

The overall timeline is 13 weeks (3 months) and is planned for implementation at a moderate pace. A project Gantt view is shown in EXHIBIT IV.

Cost:

The cost of implementation is estimated to be \$68,800. The cost is based on the following elements:

Implementation Cost Information	Cost
Contract with temporary staff to augment staffing during the transition to	
the new organization. ²¹	\$28,800
Contract services to assist with transferring the data and costs associated	65
with the transfer, TAG action plan improvements, and other	
unanticipated improvement costs.	\$40,000

The ongoing annual cost, including salaries, is estimated to be \$1,028,561. The cost is based on the following elements:

Annual Cost Information				
Annual audits.	\$8,000			
Annual budget based on the 2013 SH annual budget. ²²				
Unexpected costs (these contingency costs are estimated from 5 percent				
of the annual budget).	\$50,000			

The organization would continue to be part of the City of Seattle budget process, but would be audited annually by an outside firm.

2. [B.2] King County

Under this option, SH would move from the City of Seattle to King County. The committee structure and objectives might be revised; however, reporting processes would likely have to change to align with the new organization. The following assumptions apply to this specific option:

²¹ 2 people at 40 hours per week at \$60/hour for 6 weeks. See Appendix C for cost assumptions.

²² This cost may not include other support that is provided by Seattle's HSD, which houses SH. In fact, MTG believes it is likely that another \$50,000 to \$100,000 of cost may not be attributed to SH within the narrowly defined City budget structures.

			anagement Al Manage	e Harbors Iternatives Facilitation ement Options nplementation Plan		EXHIBIT IV
ID	Task Name	February N 1/26 2/16	March	April May 3/30 4/20	June July 5/11 6/1 6/22	August Septem 7/13 8/3 8/24
1	Contract Temp Staff	4 wks		Contract Temp Staff		
2	Review and Verify Data		6 wks	F	Review and Verify Data	
3	Verify Information Flows		2 wks	Verify Informat	tion Flows	
4	Confirm All Operations			1 wk 💼	Confirm All Operations	
						Management Consultants
5054	.024/ 303338			Page 1		



- Staff would be moved to King County.
- The county does not face competition from private-sector salary ranges and therefore does not have the 10 percent addition to staff costs.
- The ED salary would be approximately \$20,000 less than private rates for this organization.
- Some activities to organize and establish the new SH organization in King County may take longer than other options to ensure existing County processes are followed.

In addition to these assumptions, many of the costs are listed as a range of costs due to variances in chargeback methods, possible effort savings, and potential costs that have to be accounted for in a form comparable to other options.

Pro:

- A King County SH structure would be aligned with funding agencies (Seattle, King County, and UWKC).
- This organization would be governed by HUD and would most likely participate in its financial systems i.e., aligned with HUD funding structure and understanding HUD guidelines.
- It has current relationships with the user organizations.
- It is within the CoC user organizations.
- It could manage all elements to support funding, technical support, governance, and vendor.
- It could target hiring for specific skills to increase technical excellence.
- King County could provide dedicated technical resources that are focused on support of SH only (e.g., data analysis and understanding of the data). This is a true strength for the option.
- It could leverage size to bring other expertise to bear on issues and needs.
- It has resources to meet customer needs and focus on customer communication and satisfaction.
- It is embedded with funders and currently has the attention of the financial and management controls.
- It has strong financial backing and additional resources when necessary in order to dedicate resources to SH.
- It has funding and resources that can be leveraged to ensure long-term viability.
- Resources are available to set the standards for measures and ensure consistent service quality. All organization personnel are focused on the skills necessary for SH success.
- Leadership could be focused on only the SH agenda.



- Support is strong for this type of organization as it is a logical part of a funding agency.
- King County could go to governance and stakeholders to get enhanced support and have broader discussions for SH.
- The County has good vendor management skills and is able to manage large vendors like those likely to provide SH services.
- It has the IT skills for vendor management.
- It has the resources available, including legal team availability, to create, proffer, and contract in support of the RFP and selection process.
- It has the staff available to handle the requirements effort.
- It is highly sensitive to issues as a public organization facing wide scrutiny.
- It holds the contracts for HMIS user organizations and can hold the organizations accountable for the services.
- It has the staff and resources to deal with liability concerns.
- King County currently manages similar services and has existing customers with confidence in those services.

Con:

- King County is not the current Adsystech contract holder.
- There may be a cost to each HMIS user organization related to the transition. (See Appendix C, cost assumptions.)

Implementation:

The tasks presented in the table below represent significant implementation steps.

0	Task	Start Date	Duration
1	Define Organization and	NTP	3 weeks
	Reporting		
2	Form Organization	NTP + 3 weeks (Task 1 Complete)	6 weeks
3	Locate Office Space	NTP + 3 weeks (Task 1 Complete)	5 weeks
4	Complete Lease	NTP + 8 weeks (Tasks 1 and 3	6 weeks
	and the second second second	Complete)	
5	Purchase Furnishing	NTP + 13 weeks (Two weeks before	8 weeks
	and Fixtures	Task 4 Complete)	
6	Establish Office	NTP + 20 weeks (Tasks 4-5	4 weeks
		Complete)	
7	Implement IT	NTP + 14 weeks (Task 4 Complete)	8 weeks
	Infrastructure		
8	Hire ED	NTP + 3 weeks (Task 2 Started)	10 weeks




	Task	Start Date	Duration
9	Contract PM	NTP + 3 weeks (Task 1 Complete)	6 weeks
10	Search for Staff	NTP + 9 weeks (Task 2 Complete)	10 weeks
11	Hire Staff	NTP + 16 weeks (Task 8 Complete	8 weeks
		and 3 weeks before Task 10	
		Complete)	
12	Contract Temporary Staff	NTP + 13 weeks (Task 8 Complete)	6 weeks
13	Establish Benefits	NTP + 9 weeks (Complete 2 weeks	6 weeks
		after Task 8)	
14	Establish Policies and	NTP + 9 weeks (Complete 2 weeks	6 weeks
	Procedures	after Task 8)	
15	Establish Accounting	NTP + 9 weeks (Complete 2 weeks	6 weeks
		after Task 8)	
16	Implement	NTP + 14 weeks (Task 4 Complete)	6 weeks
	Communications		
17	Begin Operations	NTP + 24 weeks (Tasks 1-16	Milestone
		Complete)	
18	Train Staff	NTP + 24 weeks (Task 17 Complete)	3 weeks
19	Transfer SH Equipment	NTP + 24 weeks (Task 17 Complete)	1 week
20	Transfer Data	NTP + 25 weeks (Tasks 7 and 19	1 week
		Complete)	
21	Adjust Data Feeds	NTP + 26 weeks (Tasks 17 and 20	2 week
		Complete)	
22	Verify Information Flows	NTP + 28 weeks (Task 21 Complete)	1 week
23	Confirm All Operations	NTP + 29 weeks (Tasks 18 and 22	1 week
		Complete)	

The overall timeline is 30 weeks (7 months) and is planned for implementation at a moderate pace. A project Gantt view is shown in EXHIBIT V.

Cost:

The estimated cost of implementation ranges between \$452,200 and \$623,200, with the most likely estimate near the low end of the range. There are potential reductions if King County provides the services at no cost or a lower cost. The variable costs are indicated in underlined italics. The cost is based on the following elements:

Implementation Cost Information	Cost
Costs associated with forming the organization, such as filing	
files, business license, recording fees, etc.	\$2,000





Implementation Cost Information	Cost
Complete the lease, consisting of broker fees and initial	No Charge to
deposit. ²³	<u>\$12,000</u>
Furnishings, office equipment, and supplies. ²³	\$20,000 to \$45,000
Tenant improvements associated with the lease,	\$30,000
IT infrastructure for the office and staff.	\$75,000 to \$100,000
Assistance and costs in searching for and hiring the ED.	\$8,000
Contract with a PM to manage and coordinate the transition to	<u>\$135,000 to</u>
the new organization. ²⁴	<u>\$180,000</u>
Assistance and costs in searching for SH staff. ²³	No Charge to \$4,000
Contract with temporary staff to augment staffing during the	
transition to the new organization. ²⁵	\$115,200
Assistance with establishing the benefits programs for the	
organization. ²³	<u>No Charge to \$5,000</u>
Assistance with establishing the policies and procedures for the	No Charge to
organization. ²³	<u>\$10,000</u>
Assistance establishing the accounting programs for the	
organization. ²³	<u>No Charge to \$8,000</u>
Costs associated with implementing phones and Internet for the	
organization. ²³	No Charge to \$3,000
Training new staff on systems and technologies used by SH.	\$21,000
Contract services to assist with transferring the data and costs	
associated with the transfer.	<u>\$26,000 to \$40,000</u>
Contract services to assist with transferring SH equipment and	
costs associated with the transfer.	<u>\$20,000 to \$40,000</u>

Somewhat similar to A.3, above, the ongoing annual cost, including salaries, is estimated to range from \$1,071,750 to \$1,140,350. The cost is based on the following elements:

Annual Cost Information	Cost
Office lease, assuming County rates of \$6,000 per month for	
2,800 rentable square feet on the high end. ²³	<u>\$50,000 to \$72,000</u>
Furnishing and office equipment programmed replacement.	\$4,500
Supplies.	\$2,000
IT infrastructure licensing and programmed replacement. ²³	No Charge to \$40,000
ED salary.	\$155,250
Staff salaries.	\$810,000

²³ This cost may be reduced to the lower end of the range indicated if space or resources are available in the City of Seattle or King County.

²⁴ Calculated at 160 hours per month at \$125/hour for 9 months for a contractor, however, this may be reduced if KC IT provides the project manager at \$15,000 per month (Anticipated Rate).

²⁵ 3 people at 160 hours per month at \$60/hour for 4 months.



Annual Cost Information	Cost
Phone service and Internet connection. ²³	No Charge to \$6,600
Normal operating costs, estimated from 5 percent of the	
annual budget.	\$50,000

SH would present an annual budget as part of the County budget process and be audited by the County Auditor.

3. [B.3] Washington Department of Commerce

Under this option, SH would move from the City of Seattle to the DoC. While this is an unlikely option, it would realign operation of SH to DoC. The following assumptions apply to this specific option:

- Staff would be moved to DoC.
- The State does not face competition from private-sector salary ranges and therefore does not have the 10 percent addition to staff costs.
- The ED salary would be approximately \$20,000 less than private rates for this organization.
- Other chargeback costs would be roughly equivalent to King County.

As with the above options, alignment changes could be made with the committee structure, objectives, and processes.

Pro:

- DoC could leverage size to bring other expertise to bear on issues and needs.
- It has strong financial backing and could provide additional resources when necessary in order to dedicate resources to SH.
- It has funding and resources that could be leveraged to ensure long-term viability.
- DoC has resources available to set the standards for measures and ensure consistent service quality.
- Relevant skills are available in the organization.
- DoC has good vendor management skills and is able to manage large vendors like those likely to provide SH services.
- DoC is the current contract holder for Adsystech, the SH service provider.
- It has the IT skills for vendor management.
- It has the resources available, including legal team availability, to create, proffer, and contract in support of the RFP and selection process.
- It has the staff available to handle the requirements effort.



It has the staff and resources to deal with liability concerns.

Con:

- DoC is not aligned with funding agencies (Seattle, King County, and UWKC).
- Distance from HMIS user organizations and the community they serve might impact the agencies significantly.
- DoC would not be able to manage all elements of SH under one roof.
- Under DoC, SH could be lost in the "clutter" of the other, similar programs.
- Not all of the skills may be focused on SH: DoC may hire or assign individuals with skills not related to or focused on SH operations.
- DoC might have divided interests other than SH: the leadership of the SH
 organization within DoC may be distracted by other DoC-related initiatives or issues,
 thereby dividing attention or interest in SH.
- DoC is currently focused on back-end data; would have to also focus on front-end services.
- The DoC mission is much broader than SH and from a line-of-business standpoint is removed from community being serviced.
- There may be a cost to each HMIS user organizations related to the transition. (See Appendix C, cost assumptions.)

Implementation:

The tasks presented in the table below represent significant implementation steps.

	Task	Start Date	Duration
1	Define Organization and	NTP	3 weeks
	Reporting		
2	Form Organization	NTP + 3 weeks (Task 1 Complete)	6 weeks
3	Locate Office Space	NTP + 3 weeks (Task 1 Complete)	7 weeks
4	Complete Lease	NTP + 10 weeks (Tasks 1 and 3	6 weeks
		Complete)	
5	Purchase Furnishing	NTP + 14 weeks (Two weeks before	8 weeks
	and Fixtures	Task 4 Complete)	
6	Establish Office	NTP + 22 weeks (Tasks 4-5	4 weeks
		Complete)	
7	Implement IT	NTP + 16 weeks (Task 4 Complete)	8 weeks
	Infrastructure		
8	Hire ED	NTP + 3 weeks (Task 2 Started)	10 weeks
9	Contract PM	NTP + 3 weeks (Task 1 Complete)	6 weeks
10	Search for Staff	NTP + 9 weeks (Task 2 Complete)	10 weeks



	Task	Start Date	Duration
11	Hire Staff	NTP + 16 weeks (Task 8 Complete and 3 weeks before Task 10 Complete)	8 weeks
12	Contract Temporary Staff	NTP + 13 weeks (Task 8 Complete)	6 weeks
13	Establish Benefits	NTP + 9 weeks (Complete 2 weeks after Task 8)	6 weeks
14	Establish Policies and Procedures	NTP + 9 weeks (Complete 2 weeks after Task 8)	6 weeks
15	Establish Accounting	NTP + 9 weeks (Complete 2 weeks after Task 8)	6 weeks
16	Implement Communications	NTP + 16 weeks (Task 4 Complete)	6 weeks
17	Begin Operations	NTP + 26 weeks (Tasks 1-16 Complete)	Milestone
18	Train Staff	NTP + 26 weeks (Task 17 Complete)	3 weeks
19	Transfer SH Equipment	NTP + 26 weeks (Task 17 Complete)	1 week
20	Transfer Data	NTP + 27 weeks (Tasks 7 and 19 Complete)	1 week
21	Adjust Data Feeds	NTP + 28 weeks (Tasks 17 and 20 Complete)	2 week
22	Verify Information Flows	NTP + 30 weeks (Task 21 Complete)	1 week
23	Confirm All Operations	NTP + 31 weeks (Tasks 18 and 22 Complete)	1 week


The overall timeline is 32 weeks (over 7 months) and is planned for implementation at a moderate pace. A project GANTT view is shown in EXHIBIT VI.

Cost:

The estimated cost of implementation ranges between \$511,200 and \$623,200, with the most likely estimate near the low end of the range. There are potential reductions if DoC provides the services at no cost or a lower cost. The variable costs are indicated in underlined italics. The cost is based on the following elements:

Implementation Cost Information	Cost
Costs associated with forming the organization, such as filing files, business license, recording fees, etc.	\$2,000
Complete the lease, consisting of broker fees and initial deposit. ²⁶	<u>No Charge to</u> <u>\$12,000</u>

²⁶ This cost may be reduced by DoC chargeback procedures and actual costs.



Management

5054.024/303340

Page 1



Implementation Cost Information	Cost
Furnishings, office equipment, and supplies. ²⁶	<u>\$20,000 to \$45,000</u>
Tenant improvements associated with the lease.	\$30,000
IT infrastructure for the office and staff. ²⁶	<u>\$75,000 to \$100,000</u>
Assistance and costs in searching for and hiring the ED.	\$8,000
Contract with a PM to manage and coordinate the transition to	¢400.000
the new organization. ²⁷	\$180,000
Assistance and costs in searching for SH staff. ²⁶	No Charge to \$4,000
Contract with temporary staff to augment staffing during the transition to the new organization. ²⁸	\$115,200
Assistance with establishing the benefits programs for the organization. ²⁶	No Charge to \$5,000
Assistance with establishing the policies and procedures for the organization. ²⁶	<u>No Charge to</u> <u>\$10,000</u>
Assistance establishing the accounting programs for the organization. ²⁶	<u>No Charge to \$8,000</u>
Costs associated with implementing phones and Internet for the organization. ²⁶	<u>No Charge to \$3,000</u>
Training new staff on systems and technologies used by SH.	\$21,000
Contract services to assist with transferring the data and costs associated with the transfer.	\$40,000
Contract services to assist with transferring SH equipment and costs associated with the transfer. ²⁶	<u>\$20,000 to \$40,000</u>

As with B.2, above, the ongoing annual cost, including salaries, is estimated to range from \$1,071,750 to \$1,140,350. The cost is based on the following elements:

Annual Cost Information	Cost
Office lease, assuming \$6,000 per month for 2,800 rentable	
square feet. ²⁶	<u>\$50,000 to \$72,000</u>
Furnishing and office equipment programmed replacement.	\$4,500
Supplies.	\$2,000
IT infrastructure licensing and programmed replacement. ²⁶	<u>No Charge to \$40,000</u>
ED salary.	\$155,250
Staff salaries.	\$810,000
Phone service and Internet connection. ²⁶	<u>No Charge to \$6,600</u>
Normal operating costs, estimated from 5 percent of the	
annual budget.	\$50,000

²⁷ 160 hours per month at \$125/hour for 9 months.

²⁸ 3 people at 160 hours per month at \$60/hour for 4 months.



SH would present an annual budget as part of the DoC budget process and be audited by the State Auditor.

C. Third Party HMIS User Organization

This third category of options examines the possibility of using an existing organization to perform SH functions. The options evaluated in this category could provide alignment between the business providers and SH objectives in that an organization doing the work would be housing and operating SH. The following assumptions apply to all three types of new associations that were evaluated:

- The need to identify an interested organization would add four to six weeks to Options C.1 and C.2.
- The options presented here require additional IT training, and would have slightly higher costs of setting up SH organization due to limited existing IT resources.
- There are slightly higher costs required to form the organization and ensure all existing
 organization bylaws and charters are aligned with the new structure.

The subcommittee evaluated three possible organization types within this category:

1. [C.1] SH Run by HMIS User Organization

This option provides a combination in which an existing provider would support the SH operation as a unique sub-organization within the provider's organization. The existing SH organization would move to the existing HMIS provider and would be operated under the structure of the provider. The following assumptions apply to this specific option:

- The SH staff would become employees of the provider, dedicated to SH.
- The Third Party HMIS User Organization, in conjunction with the ED, would make the staffing and hiring decisions for the SH organization.

The direction of the SH program would continue to operate in a similar fashion as it does today, with modifications to committee structure, processes, and objectives as necessary.

Pro:

- The provider, as an HMIS user organization, would be focused on the front-end work.
- It would understand HMIS data standards and compliance.
- This organization would be governed by HUD and would most likely participate in its financial systems – i.e., aligned with HUD funding structure and understanding HUD guidelines.
- It has current relationships with the user organizations.



- It is within the CoC user organizations.
- With a peer entity running HMIS, other provider agencies may be more likely to report.
- It would have funding and resources that can be leveraged to ensure long-term viability.
- Resources would be available to set the standards for measures and ensure consistent service quality.
- Relevant skills would be available in the organization.
- Current HMIS user organizations understand the leadership focus for SH across the community.
- HMIS user organizations are focused on SH activities.
- The organization could hire the specific staff to handle the requirements effort.

Con:

- The provider would not be directly aligned with funding agencies (Seattle, King County, and UWKC).
- There could be an appearance of conflict of interest, such as being in the position to have the best information to align services.
- The provider may lack the depth of resources and/or experience to solve issues and meet demands placed on SH.
- It might have divided interests other than SH.
- It is not the current Adsystech contract holder.
- It would need additional resources to complete RFP processes.
- Due to limited resources, the provider might have competing efforts to the SH requirements effort.
- It does not currently have the staff and resources to deal with liability concerns, or would have to build the capacity.²⁹
- There may be a cost to each HMIS user organization related to the transition. (See Appendix C, cost assumptions.)

Implementation:

The tasks presented in the table below represent significant implementation steps.

²⁹ The organization may not be big enough to have legal staff but will likely have a few liability concerns and legal issues that will require legal advice. Other options have organizations with that capability, so this point is raised to show the need to potentially resolve the issue if this option were selected



	Task	Start Date	Duration
1	Define Organization and Reporting	NTP	3 weeks
2	Seek Interested Parties	NTP	6 weeks
3	Form Organization	NTP + 6 weeks (Tasks 1 and 2	5 weeks
5		Complete)	
4	Locate Office Space	NTP + 11 weeks (Task 3 Complete)	5 weeks
5	Complete Lease	NTP + 16 weeks (Tasks 1 and 4	3 weeks
Ŭ		Complete)	
6	Purchase Furnishing	NTP + 19 weeks (Task 5 Complete)	6 weeks
•	and Fixtures		
7	Establish Office	NTP + 25 weeks (Tasks 5-6	3 weeks
		Complete)	
8	Implement IT	NTP + 16 weeks (Task 4 Complete)	8 weeks
	Infrastructure		
9	Hire ED	NTP + 6 weeks (Task 3 Started)	10 weeks
10	Contract PM	NTP + 6 weeks (Task 2 Complete)	6 weeks
11	Search for Staff	NTP + 6 weeks (Task 2 Complete)	6 weeks
12	Hire Staff	NTP + 16 weeks (Tasks 9 and 11	6 weeks
		Complete)	
13	Contract Temporary	NTP + 16 weeks (Task 9 Complete)	6 weeks
	Staff		
14	Establish Benefits	NTP + 12 weeks (Complete 2 weeks	6 weeks
		after Task 9)	
15	Establish Policies and	NTP + 10 weeks (Complete 2 weeks	8 weeks
	Procedures	after Task 9)	
16	Establish Accounting	NTP + 14 weeks (Complete 2 weeks	4 weeks
		after Task 9)	
17	Implement	NTP + 19 weeks (Task 5 Complete)	3 weeks
	Communications		
18	Begin Operations	NTP + 28 weeks (Tasks 1-17	Milestone
		Complete)	
19	Train Staff	NTP + 28 weeks (Task 12 Complete	7 weeks
		and Complete 3 weeks after Task	
		18)	
20	Transfer SH Equipment	NTP + 28 weeks (Task 18 Complete)	1 week
21	Transfer Data	NTP + 29 weeks (Tasks 8 and 20	1 week
		Complete)	
22	Adjust Data Feeds	NTP + 31 weeks (Tasks 19 and 21	1 week
		Complete)	
23	Verify Information Flows	NTP + 32 weeks (Task 22 Complete)	1 week
24	Confirm All Operations	NTP + 33 weeks (Task 23 Complete)	1 week



The overall timeline is 34 weeks (8 months) and is planned for implementation at a moderate pace. A project Gantt view is shown in EXHIBIT VII.

Cost:

The estimated cost of implementation ranges between \$502,200 and \$649,200, with the most likely estimate near the high end of the range. There are potential reductions if the hosting organization provides the services at no cost or a lower cost. The variable costs are indicated in underlined italics. The cost is based on the following elements:

Implementation Cost Information	Cost
Costs associated with forming the organization, such as	
adjusting documentation and funding, letterhead, etc.	\$3,000
Complete the lease, consisting of broker fees and initial	No Charge to
deposit. ³⁰	<u>\$12,000</u>
Furnishings, office equipment, and supplies. ³⁰	\$5,000 to \$45,000
	No Charge to
Tenant improvements associated with the lease. 30	<u>\$30,000</u>
IT infrastructure for the office and staff. 30	\$75,000 to \$100,000
Assistance and costs in searching for and hiring the ED.	\$8,000
Contract with a PM to manage and coordinate the transition to	
the new organization. ³¹	\$180,000
Assistance and costs in searching for SH staff. 30	No Charge to \$4,000
Contract with temporary staff to augment staffing during the	
transition to the new organization. ³²	\$115,200
Assistance with establishing the benefits programs for the	
organization. ³⁰	<u>No Charge to \$5,000</u>
Assistance with establishing the policies and procedures for the	<u>No Charge to</u>
organization. ³⁰	<u>\$10,000</u>
Assistance establishing the accounting programs for the	
organization. ³⁰	<u>No Charge to \$8,000</u>
Costs associated with implementing phones and Internet for the	
organization. ³⁰	<u>No Charge to \$3,000</u>
Training new staff on systems and technologies used by SH.	\$36,000
Contract services to assist with transferring the data and costs	
associated with the transfer.	\$40,000
Contract services to assist with transferring SH equipment and	
costs associated with the transfer. ³⁰	<u>\$40,000 to \$50,000</u>

³⁰ This cost may be reduced by HMIS User Organization's ability to provide the service and absorb the cost and actual cost to the organization.

³¹ 160 hours per month at \$125/hour for 9 months.

³² 3 people at 160 hours per month at \$60/hour for 4 months.

	-	Safe Harbors Management Alternatives Facilitation Management Options Option C.1 Implementation Plan EXHIBIT VII
ID	Task Name	February March April May June July August September October November December Januar 1/26 2/16 3/9 3/30 4/20 5/11 6/1 6/22 7/13 8/3 8/24 9/14 10/5 10/26 11/16 12/7 12/28
1	Define Organization and Report	3 wks Define Organization and Report
2	Seek Interested Parties	6 wks Seek Interested Parties
3	Form Organization	5 wks Form Organization
4	Locate Office Space	5 wks Locate Office Space
5	Complete Lease	3 wks Complete Lease
6	Purchase Furnishing and Fixtures	6 wks Purchase Furnishing and Fixtures
7	Establish Office	3 wks Establish Office
8	Implement IT Infrastructure	8 wks
9	Hire ED	10 wks
10	Contract PM	6 wks Contract PM
11	Search for Staff	6 wks search for Staff
12	Hire Staff	6 wks Hire Staff
13	Contract Temp Staff	6 wks Contract Temp Staff
14	Establish Benefits	6 wks Establish Benefits
15	Establish Policies and Procedures	8 wks Establish Policies and Procedures
16	Establish Accounting	4 wks Establish Accounting
17	Implement Communications	3 wks Implement Communications
18	Begin Operations	♦ 9/12
19	Train Staff	7 wks Train Staff
20	Transfer SH Equipment	1 wk 🔤 Transfer SH Equipment
21	Transfer Data	1 wk 💼 Transfer Data
22	Adjust Data Feeds	1 wk 📄 Adjust Data Feeds
23	Verify Information Flows	1 wk 🔤 Verify Information Flows
24	Confirm All Operations	1 wk 💼 Confirm All Operations



5054.024/**303341**

Page 1



Similar to the new organization options, the ongoing annual cost, including salaries, is estimated to range between \$1,225,750 and \$1,229,350. The cost is based on the following elements:

Annual Cost Information	Cost
Office lease.	\$72,000
Furnishing and office equipment programmed replacement.	\$4,500
Supplies.	\$2,000
IT infrastructure licensing and programmed replacement.	\$40,000
ED (Manager) salary.	\$155,250
Staff salaries.	\$891,000
Annual audits.	\$8,000
Phone service and Internet connection. 30	\$3,000 to \$6,600
Normal operating costs, estimated from 5 percent of the annual	
budget.	\$50,000

SH would present an annual budget as part of the parent organization's budget process and have an independent audit.

2. [C.2] SH Integrated Into HMIS User Organization

Under this option, an existing HMIS organization would absorb the SH functions and any needed staff. The SH staff would become employees of the provider; however, the HMIS provider would have the latitude to align responsibilities with their organization. The direction of the SH program would continue to operate in a similar fashion as it does today, with modifications to committee structure, processes, and objectives as necessary. The following assumptions apply to this specific option:

- The SH staff would become employees of the provider, dedicated to SH.
- Unlike other options, the leader of the SH organization would be a Director that reports to the third-party HMIS user organization's ED.

The SH program would be part of that provider's mission.

Pro:

- The provider would be an HMIS user organization and focused on the front-end work.
- It would understand HMIS data standards and compliance.
- It would be aligned with HUD funding.
- It is within CoC user organizations.



- It would have funding and resources that could be leveraged to ensure long-term viability.
- It would have resources available to set the standards for measures and ensure consistent service quality.
- It would have relevant skills available in the organization.
- Current HMIS user organizations understand the leadership focus for SH across the community.
- HMIS user organizations are focused on SH activities.
- It could hire specific staff to handle the requirements effort.

Con:

- The provider would not be aligned with funding agencies (Seattle, King County, and UWKC).
- It could create the potential for HMIS user organization to pressure SH directions or bias SH information.
- There could be an appearance of conflict of interest, such as being in the position to have the best information to align services.
- It may lack the depth of resources and/or experience to solve issues and meet demands placed on SH.
- If SH is embedded with existing organization, there may not be consistent support and sponsorship over time.
- Not all skills may be focused on SH.
- The provider might have divided interests other than SH.
- The organization is not the current Adsystech contract holder.
- It would need additional resources to complete RFP processes.
- Due to limited resources, the organization might have competing efforts to the SH requirements effort.
- The organization does not have the staff and resources to deal with liability concerns, or would have to build the capacity.³³
- There may be a cost to each HMIS user organization related to the transition. (See Appendix C, cost assumptions.)

Implementation:

The tasks presented in the table below represent significant implementation steps, which are the same as Option C.1.

³³ The organization may not be big enough to have legal staff but will likely have a few liability concerns and legal issues that will require legal advice. Other options have organizations with that capability, so this point is raised to show the need to potentially resolve the issue if this option were selected



	Task	Start Date	Duration				
1	Define Organization and	NTP	3 weeks				
	Reporting						
2	Seek Interested Parties	NTP	6 weeks				
3	Form Organization	NTP + 6 weeks (Tasks 1 and 2	5 weeks				
	and the second se	Complete)					
4	Locate Office Space	NTP + 11 weeks (Task 3 Complete)	5 weeks				
5	Complete Lease	NTP + 16 weeks (Tasks 1 and 4	3 weeks				
		Complete)					
6	Purchase Furnishing	NTP + 19 weeks (Task 5 Complete)	6 weeks				
	and Fixtures						
7 Establish Office		NTP + 25 weeks (Tasks 5-6	3 weeks				
	terreter and the second	Complete)					
8	Implement IT	NTP + 16 weeks (Task 4 Complete)	8 weeks				
	Infrastructure						
9	Hire Director	NTP + 6 weeks (Task 3 Started)	8 weeks				
10	Contract PM	NTP + 6 weeks (Task 2 Complete)	6 weeks				
11	Search for Staff	NTP + 6 weeks (Task 2 Complete) 6 we					
12	Hire Staff	NTP + 14 weeks (Tasks 9 and 11 6 we					
	and the second sec	Complete)					
13	Contract Temporary	NTP + 14 weeks (Task 9 Complete)	6 weeks				
	Staff	Contraction of the Contract of the					
14	Establish Benefits	stablish Benefits NTP + 12 weeks (Complete 2 weeks					
		after Task 9)					
15	Establish Policies and	NTP + 10 weeks (Complete 2 weeks	6 weeks				
	Procedures	after Task 9)					
16	Establish Accounting	NTP + 12 weeks (Complete 2 weeks	4 weeks				
		after Task 9)					
17	Implement	NTP + 19 weeks (Task 5 Complete)	3 weeks				
	Communications						
18	Begin Operations	NTP + 28 weeks (Tasks 1-17	Milestone				
		Complete)					
19	Train Staff	NTP + 28 weeks (Task 12 Complete	7 weeks				
		and Complete 3 weeks after Task					
		18)					
20	Transfer SH Equipment	NTP + 28 weeks (Task 18 Complete)	1 week				
21	Transfer Data	NTP + 29 weeks (Tasks 8 and 20	1 week				
		Complete)					
22	Adjust Data Feeds	NTP + 31 weeks (Tasks 19 and 21	1 week				
	and the for the first state of the	Complete)					
23	Verify Information Flows	NTP + 32 weeks (Task 22 Complete)	1 week				
24	Confirm All Operations	NTP + 33 weeks (Task 23 Complete)	1 week				



The overall timeline is 34 weeks (8 months) and is planned for implementation at a moderate pace. A project Gantt view is shown in EXHIBIT VIII.

Cost:

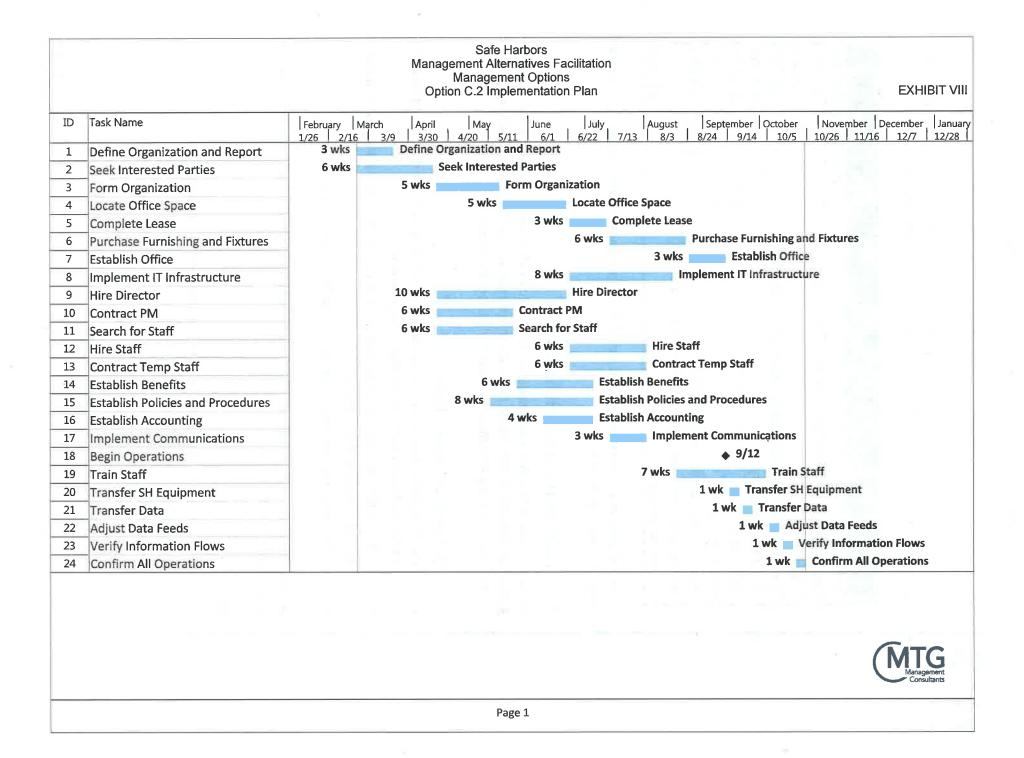
The estimated cost of implementation ranges between \$502,200 and \$643,200, with the most likely estimate near the middle of the range. There are potential reductions if the hosting organization provides the services at no cost or a lower cost. The variable costs are indicated in underlined italics. The cost is based on the following elements:

Implementation Cost Information	Cost
Costs associated with forming the organization, such as	
adjusting documentation and funding, letterhead, etc.	\$3,000
Complete the lease, consisting of broker fees and initial	No Charge to
deposit. ³⁴	<u>\$12,000</u>
Furnishings, office equipment, and supplies. ³⁴	<u>\$5,000 to \$45,000</u>
	No Charge to
Tenant improvements associated with the lease. ³⁴	<u>\$30,000</u>
IT infrastructure for the office and staff. ³⁴	\$75,000 to \$100,000
Assistance and costs in searching for and hiring the ED.	\$8,000
Contract with a PM to manage and coordinate the transition to	
the new organization. ³⁵	\$180,000
Assistance and costs in searching for SH staff. ³⁴	No Charge to \$4,000
Contract with temporary staff to augment staffing during the	
transition to the new organization. ³⁶	\$115,200
Assistance with establishing the benefits programs for the	
organization. ³⁴	<u>No Charge to \$3,000</u>
Assistance with establishing the policies and procedures for the	
organization. ³⁴	<u>No Charge to \$5,000</u>
Assistance establishing the accounting programs for the	
organization. ³⁴	No Charge to \$8,000
Costs associated with implementing phones and Internet for the	
organization. ³⁴	<u>No Charge to \$4,000</u>
Training new staff on systems and technologies used by SH.	\$36,000
Contract services to assist with transferring the data and costs	
associated with the transfer.	\$40,000
Contract services to assist with transferring SH equipment and	
costs associated with the transfer. ³⁴	<u>\$40,000 to \$50,000</u>

³⁴ This cost may be reduced by HMIS User Organization's ability to provide the service and absorb the cost and actual cost to the organization.

³⁵ 160 hours per month at \$125/hour for 9 months.

³⁶ 3 people at 160 hours per month at \$60/hour for 4 months.





Similar to the C.1 above, the ongoing annual costs, including salaries is estimated to range between \$1,153,750 and \$1,229,350. The cost is based on the following elements:

Annual Cost Information	Cost
Office lease. ³⁴	No Charge to \$72,000
Furnishing and office equipment programmed replacement.	\$4,500
Supplies.	\$2,000
IT infrastructure licensing and programmed replacement.	\$40,000
ED (Manager) salary.	\$155,250
Staff salaries.	\$891,000
Annual audits.	\$8,000
Phone service and Internet connection. ³⁴	\$3,000 to \$6,600
Normal operating costs, estimated from 5 percent of the	
annual budget.	\$50,000

SH would present an annual budget as part of the parent organization's budget process and have an independent audit.

3. [C.3] United Way of King County

Under the final option that was evaluated, SH would move from the City of Seattle to UWKC, a major stakeholder in SH. While this is an unlikely option, it would realign operation of SH to UWKC. The following assumptions apply to this specific option:

- Staff would be moved to UWKC.
- The third-party HMIS user organization, in conjunction with the ED, would make the staffing and hiring decisions for the SH organization.
- In this option, the existing organization would be able to move somewhat faster in several of the implementation tasks.
- UWKC may have existing rented space that SH could occupy.

As with the above options, alignment changes could be made with the committee structure, objectives, and processes.

Pro:

- UWKC is an HMIS user and would be focused on the front-end work.
- It understands the HMIS data standards and compliance.
- It is aligned with funding agencies (Seattle, King County, and UWKC).
- It has current relationships with the user organizations.
- It is within the CoC user organizations.

45



- It has resources to meet customer needs and be focused on customer communication and satisfaction.
- It is embedded with the funders and has the attention of the financial and management controls.
- It has funding and resources that could be leveraged to ensure long-term viability.
- It could hire the specific staff to handle the requirements effort.
- UWKC holds the contracts for HMIS user organizations and could hold the organizations accountable for the services.

Con:

- If a non-governmental funder takes on the management of SH, there could be an appearance of conflict of interest, such as being in the position to have the best information to align services.
- UWKC does not currently have the staff capability to provide technical excellence in terms of the SH operation or for supporting SH.
- It may lack the depth of resources and/or experience to solve issues and meet demands placed on SH
- At UWKC, SH would be embedded within the existing organization, which may not allow for consistent support and sponsorship over time.
- Since UWKC does not staff the same type of SH line of business, the technical skills may not be available to operate SH effectively.
- SH is not fully aligned with UWKC's core business; UWKC is not primarily a data or technical support organization, but a fundraiser and grantmaker.
- UWKC is not the current Adsystech contract holder.
- Vendor management is not the primary line of business for UWKC and it is not staffed for vendor management.
- UWKC does not have the IT skills for the type of vendor management required by the current SH provider.
- Due to limited resources, UWKC might have competing efforts to the requirements effort.
- There may be a cost to each HMIS user organization related to the transition. (See Appendix C, cost assumptions.)

Implementation:

The tasks presented in the table below represent significant implementation steps.

ia i	Task	Start Date	Duration
1	Define Organization and	NTP	3 weeks
	Reporting		



	Task	Start Date	Duration
2	Form Organization	NTP + 3 weeks (Task 1 Complete)	3 weeks
3	Locate Office Space	NTP + 3 weeks (Task 1 Complete)	5 weeks
4	Complete Lease	NTP + 8 weeks (Tasks 1 and 3 Complete)	3 weeks
5	Purchase Furnishing and Fixtures	NTP + 11 weeks (Task 4 Complete)	8 weeks
6	Establish Office	NTP + 19 weeks (Tasks 4-5 Complete)	3 weeks
7	Implement IT Infrastructure	NTP + 11 weeks (Task 4 Complete)	8 weeks
8	Hire ED	NTP + 3 weeks (Task 2 Started)	10 weeks
9	Contract PM	NTP + 3 weeks (Task 1 Complete)	6 weeks
10	Search for Staff	NTP + 3 weeks (Task 1 Complete)	6 weeks
11	Hire Staff	NTP + 13 weeks (Tasks 8 and 10 Complete)	4 weeks
12	Contract Temporary Staff	NTP + 13 weeks (Task 8 Complete)	6 weeks
13	Establish Benefits	NTP + 11 weeks (Complete 2 weeks after Task 8)	4 weeks
14	Establish Policies and Procedures	NTP + 11 weeks (Complete 2 weeks after Task 8)	4 weeks
15	Establish Accounting	NTP + 11 weeks (Complete 2 weeks after Task 8)	4 weeks
16	Implement Communications	NTP + 11 weeks (Task 4 Complete)	3 weeks
17	Begin Operations	NTP + 22 weeks (Tasks 1-16 Complete)	Milestone
18	Train Staff	NTP + 17 weeks (Complete 2 weeks after Task 17)	7 weeks
19	Transfer SH Equipment	NTP + 22 weeks (Task 17 Complete)	1 week
20	Transfer Data	NTP + 23 weeks (Tasks 7 and 19 Complete)	1 week
21	Adjust Data Feeds	NTP + 24 weeks (Tasks 18 and 20 Complete)	1 week
22	Verify Information Flows	NTP + 25 weeks (Task 21 Complete)	1 week
23	Confirm All Operations	NTP + 26 weeks (Task 22 Complete)	1 week

The overall timeline is 27 weeks (just over 6 months) and is planned for implementation at a moderate pace. A project Gantt view is shown in EXHIBIT IX.

		1 1	March	April	May	June	July		August	September	October
		2/16 3 wks	5 3/9	3/30 4/ Define Organization	/20 5/11		6/22	7/13	8/3	8/24 9/14	10/5
	Define Organization and Report	5 WKS	3 wks		rganization						
	Form Organization	_	5 wks		Locate Office	Space					
	Locate Office Space	_	5 WKS	3 wks		mplete Lease					
	Complete Lease	-		3 WKS		mplete Lease		Durchos	o Eurniching a	and Einsteiner	
	Purchase Furnishing and Fixtures	-			8 wks 💼		2		e Furnishing a		
	Establish Office	_			0		3 wks		Establish O		
	Implement IT Infrastructure	_	40		8 wks 🚃	110.50		implem	ent IT Infrastr	ucture	
8	Hire ED		10 wks			Hire ED					
	Contract PM	_	6 wks	1	Contract I						
10	Search for Staff		6 wks	la de la vien	Search for						
11	Hire Staff					vks	Hire S				
12	Contract Temp Staff				6 v	vks			t Temp Staff		
13	Establish Benefits				4 wks	and the second se	ablish Be				
14	Establish Policies and Procedures				4 wks				Procedures		
15	Establish Accounting				4 wks 💼		ablish Ac	-			
16	Implement Communications				3 wks 📷	Implei	ment Com	municati	ons		
17	Begin Operations								♦ 8/1		
18	Train Staff					7 w	vks 💼		Trai	n Staff	
19	Transfer SH Equipment							1 w	k 🔣 Transfe	er SH Equipment	
20	Transfer Data								1 wk 📷 Trai	nsfer Data	
21	Adjust Data Feeds								1 wk 📷	Adjust Data Fee	ds
22	Verify Information Flows								1 wk	Verify Inform	nation Flows
23	Confirm All Operations								1 w	vk 📄 Confirm A	All Operation



Cost:

The estimated cost of implementation ranges between \$502,200 and \$643,200, with the most likely estimate near the lower end of the range. There are potential reductions if UWKC provides the services at no cost or a lower cost. The variable costs are indicated in underlined italics. The cost is based on the following elements:

Implementation Cost Information	Cost
Costs associated with forming the organization, such as	
adjusting documentation and funding, letterhead, etc.	\$3,000
Complete the lease, consisting of broker fees and initial	<u>No Charge to</u>
deposit. ³⁷	<u>\$12,000</u>
Furnishings, office equipment, and supplies. ³⁷	<u>\$5,000 to \$45,000</u>
	No Charge to
Tenant improvements associated with the lease. ³⁷	<u>\$30,000</u>
IT infrastructure for the office and staff. ³⁷	\$75,000 to \$100,000
Assistance and costs in searching for and hiring the ED.	\$8,000
Contract with a PM to manage and coordinate the transition to	
the new organization. ³⁸	\$180,000
Assistance and costs in searching for SH staff. ³⁷	No Charge to \$4,000
Contract with temporary staff to augment staffing during the	
transition to the new organization. ³⁹	\$115,200
Assistance with establishing the benefits programs for the	
organization. ³⁷	<u>No Charge to \$3,000</u>
Assistance with establishing the policies and procedures for the	
organization. ³⁷	<u>No Charge to \$5,000</u>
Assistance establishing the accounting programs for the	
organization. ³⁷	<u>No Charge to \$8,000</u>
Costs associated with implementing phones and Internet for the	
organization. ³⁷	<u>No Charge to \$4,000</u>
Training new staff on systems and technologies used by SH.	\$36,000
Contract services to assist with transferring the data and costs	
associated with the transfer.	\$40,000
Contract services to assist with transferring SH equipment and	
costs associated with the transfer. ³⁷	<u>\$40,000 to \$50,000</u>

Similar to Options C.1 and C.2 above, the ongoing annual cost, including salaries, is estimated to range between \$1,153,750 and \$1,229,350. The cost is based on the following elements:

48

³⁷ This cost may be reduced by UWKC's ability to provide the service and absorb the cost and actual cost to the organization.

³⁸ 160 hours per month at \$125/hour for 9 months.

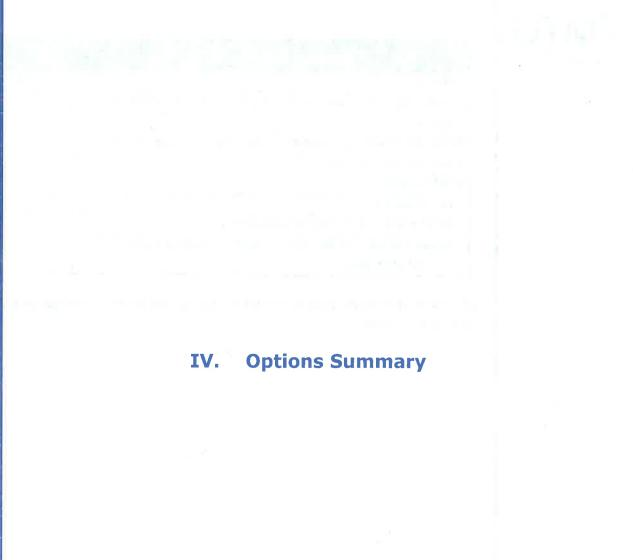
³⁹ 3 people at 160 hours per month at \$60/hour for 4 months.



Annual Cost Information	Cost
Office lease. 37	<u>No Charge to \$72,000</u>
Furnishing and office equipment programmed replacement.	\$4,500
Supplies.	\$2,000
IT infrastructure licensing and programmed replacement.	\$40,000
ED (Manager) salary.	\$155,250
Staff salaries.	\$891,000
Annual audits.	\$8,000
Phone service and Internet connection. ³⁷	\$3,000 to \$6,600
Normal operating costs, estimated from 5 percent of the	
annual budget.	\$50,000

SH would present an annual budget as part of the UWKC's budget process and have an independent audit.







Options Summary

A significant amount of information was presented for each option in the previous section. The three short subsections below summarize the key elements of cost, implementation time, and the subcommittee's overall opinion on the viability of the options.

A. Cost Comparison

IV.

The table below lists all nine options and both the implementation and annual cost.

Option	Implementation Cost	Annual Operating Cost
A.1 – Not-for-Profit	\$638,200	\$1,254,875
A.2 – Association	\$638,200	\$1,254,875
A.3 – ILA	\$505,200 to \$638,200	<u>\$1,136,350 to \$1,158,350</u>
B.1 – Seattle	\$68,800	\$1,028,56140
B.2 – King County	\$452,200 to \$623,200	<u>\$1,071,750 to \$1,140,350</u>
B.3 – DoC	\$511,200 to \$623,200	<u>\$1,071,750 to \$1,140,350</u>
C.1 – SH with HMIS	\$502,200 to \$649,200	<u>\$1,225,750 to \$1,229,350</u>
C.2 – SH in an HMIS	\$502,200 to \$643,200	<u>\$1,153,750 to \$1,229,350</u>
C.3 – UWKC	\$502,200 to \$643,200	<u>\$1,153,750 to \$1,229,350</u>

The dramatically lower cost of Option B.1, leaving SH with the City of Seattle, is due to the fact that it is already implemented and only needs minor improvements under the current action plan.

B. Timeline Comparison

The table below lists all nine options and the total implementation timeline of each portrayed in weeks of overall duration of the work effort.

Option	Duration
A.1 – Not-for-Profit	26 weeks
A.2 – Association 27 weeks	
A.3 – ILA	30 weeks
B.1 – Seattle	13 weeks
B.2 – King County	30 weeks
B.3 – DoC	32 weeks
C.1 – SH with HMIS	34 weeks
C.2 – SH in an HMIS	34 weeks
C.3 – UWKC	27 weeks

⁴⁰ This cost may not include other support that is provided by Seattle's HSD. MTG believes it is likely that another \$50,000 to \$100,000 of costs may not be attributed to SH due the budget structures.



Implementation time does not appear to be a discriminator between the options. The similar tasks necessary to complete each effort contribute to the fairly close range of 26-= to 34-week durations. The only deviation in the range is the B.1 Seattle option.

C. Advantage Comparison

The effort to create detail for each of the options led to significant discussion within the subcommittee on the suitability for each option. The subcommittee's outlook on each option is listed below.

Option	Opinion
A.1 – Not-for-Profit	Neutral
A.2 – Association	Neutral
A.3 – ILA	Positive
B.1 – Seattle	Positive
B.2 – King County	Positive
B.3 – DoC	Unlikely
C.1 – SH with HMIS	Neutral
C.2 – SH in an HMIS	Neutral
C.3 – UWKC	Unlikely



Appendix A: Excerpt from Ordinance 17619



Appendix A: Excerpt from Ordinance 17619

The two pages in this appendix are an excerpt from King County Ordinance 17619. Lines 750 through 785 contain the proviso that applies to Safe Harbors funding. This report addresses the items in lines 772 through 780.

Ordinance	1	7	6	1	9	
-----------	---	---	---	---	---	--

\$28,000 744 Unemployment Law Project \$42,592 745 YWCA ER 3 EXPENDITURE RESTRICTION: 746 Of this appropriation, \$35,000 is to be spent solely to contract with YouthCare, 747 and \$15,000 is to be spent solely to contract with Lambert House, to provide services for 748 749 at-risk youth. P1 PROVIDED THAT: 750 Of this appropriation, \$250,000 shall not be expended or encumbered until the 751 executive transmits an implementation report on the Safe Harbors Homeless Management 752 Information System ("HMIS") and a motion that acknowledges receipt of the report and 753 the motion is passed by the council. The motion shall reference the proviso's ordinance, 754 ordinance section, proviso number and subject matter in both the title and body of the 755 motion. 756 The executive must file the implementation report and motion required by this 757 proviso by March 3, 2014, in the form of a paper original and an electronic copy with the 758 clerk of the council, who shall retain the original and provide an electronic copy to all 759 councilmembers, the council chief of staff and the lead staff for the law, justice, health 760 761 and human services committee or its successor. Making improvements to the Safe Harbors HMIS is crucial to ensure that Safe 762 Harbors is able to provide cost-effective, accurate and comprehensive data about the 763 people who rely on local homeless services, satisfy state and federal requirements, and 764 meet the needs of local provider agencies. The Seattle/King County Safe Harbors HMIS 765 766 Assessment Report prepared for the Seattle/King County Safe Harbors HMIS Funders

Ordinance 17	61	9
--------------	----	---

767	Group contains findings and recommendations that should be implemented to improve
768	the program.
769	The executive shall work with the city of Seattle, Washington state Department of
770	Commerce and the department of information technology to prepare a Safe Harbors
771	implementation report. The implementation report shall, at a minimum, include:
772	A. Alternative options for the management of Safe Harbors, including but not
773	limited to, moving the administration and management of the program to King County,
774	and the impacts of those management changes;
775	B. How each recommendation from the report and alternative management
776	option will be achieved;
777	C. A timeline for implementation of each recommendation and alternative
778	management option; and
779	D. A cost summary for each item recommended for implementation of
780	recommendations and alternative management options.
781	SECTION 43. Ordinance 17476, Section 102, as amended, is hereby amended by
782	adding thereto and inserting therein the following:
783	KING COUNTY FLOOD CONTROL CONTRACT - From the King County
784	flood control contract fund there is hereby appropriated to:
785	King County flood control contract \$59,396,102
786	SECTION 44. Ordinance 17476, Section 103, as amended, is hereby amended by
787	adding thereto and inserting therein the following:
788	MARINE DIVISION - From the King County marine operations fund there is
789	hereby appropriated to:



Appendix B: Safe Harbors TAG Action Plan



Appendix B: Safe Harbors TAG Action Plan

The action plan is a work in progress, and is updated with current status on the key actions items for each TAG committee meeting. The information presented was current as of December 20, 2013.



Recommendation	Current Activities	Proposed Plan	Timeframe	Status
1.R.1: The CoC and Sponsoring Partners should clarify and unify the HMIS governance structure.	 Temporary Advisory Group (TAG) formed to provide oversight of HUD TA implementation and King County Proviso through the end of 2013. TAG charter developed <u>TAG convened 7 meetings from August 27th – December 2nd, 2013.</u> <u>TAG recommends unified Safe Harbors governance structure:</u> <u>Sunset Sponsors, Executive Committee, Contract Monitor groups.</u> <u>Unify Sponsors and Executive Committee with Steering Committee</u> <u>Unify Contract Monitors with Users Group</u> <u>TAG recommends Steering Committee structure and membership</u> 	Transition from current model to steering committee • Establish a single SH Steering Committee	Q1 2014	In Progress
1.R.2: The proposed Steering Committee and Safe Harbors should engage users by re- starting and re-naming the Safe Harbors Users Group (SHUG)	 Volunteer group of agencies was created to assist Safe Harbors with Version 5 testing and roll-out, June 2013. Users volunteered for the Safe Harbors User's Group at August 22, 2013 Quarterly Partner's Meeting. <u>Safe Harbors conducted its first and second</u> <u>Users Group meetings on September 27th</u> and November 14th, 2013. 17 and 30 users were in attendance respectively. <u>Differences between Users Group and</u> <u>Quarterly Partners meeting clarified. TAG</u> recommends to retain quarterly Partners meeting. 	 Proposed implementation of users group by end of summer. Create and re-name a new user group Establish charter (purpose, frequency, objectives) Clarify differences between Quarterly Partners group and new user group – if any Include Steering Committee Members in the Users Group Ensure good representation from across the continuum including shelters and immigrant / refugee agencies Utilize Users group to help prioritize system bugs Review Mental Health Users Group charter as a model 	Q3 – Q4 2013	Complet

Safe Harbors Measuring the Extent of Homelessness in Seattle and King County

1.R.3: The CoC and Safe Harbors should update their governance charter and take the steps needed to bring Safe Harbors into line with HUD expectations and regulations.	HUD expectations and regulations are pending. Updates to governance charter will follow regulation updates.	 Work overlaps with CoC Governance TA Identify Governance Charter Identify HMIS HUD expectations and regulations 	<u>Q1 2014</u>	Not Started
1.R.4: The City of Seattle should ensure Safe Harbors has the IT resources and support it needs to fully succeed as comprehensive homelessness data collection and management system.	 Hiring of Patrice Frank for Program Manager Position Adding and filling Data Integrity position, which supervises both Safe Harbors and HSD IT Increased collaboration with HSD IT Safe Harbors currently utilizes HSD IT resources for advanced report development, website management training, and software procurement advice 	 Part of considerations for position being filled Identify where IT resources are most needed for Safe Harbors Leverage HSD IT resources Ensure IT resources are dedicated or not competing with other projects 	ongoing	Complete

Safe Harbors Measuring the Extent of Homelessness in Seattle and King County

Safe Harbors HMIS Assessment Report Action Plan

Section 2: Software Recommendations

Recommendation	Current Activities	Proposed Plan	Timeframe	Status
2.R.1: Adsystech, the Safe Harbors HMIS vendor, should improve the user's experience by enhancing the look, feel, functionality, and usability of the software	 Version 5 roll-out Users received software upgrade information at May Partner's Meeting Improved electronic communications to users (Safe Harbor News, e-mail notifications) Safe Harbors team and agency users tested new version of software, June 2013 Version 5. Users convert to version 5 from Aug 26 – November 26, 2013. <u>Conversion complete – December 2, 2013</u> <u>User survey in development to measure</u> improvements in user experience. 	 Upgrading the HMIS software to the next version will improve the user experience Safe Harbors will upgrade to the next version of Adsystech, Summer - Fall 2013. Upgrade Plan involves: User testing – June, 2013 User self-installment –June – September, 2013 User Training – August – November, 2013 Stabilization & Support – Beginning August - ongoing Monitor system functionality and work with vendor on system bugs and necessary enhancements (ongoing) Develop and deploy Version 5 user survey. Target December 2013. 	Implementat ion complete by November 2013; Q2 – Q4 2013	In Progress
2.R.2: Safe Harbors should build on its existing vendor relationship, clarify roles and responsibilities, and reach out to other Adsystech implementations in Los Angeles, Orange County (CA), Denver Metro (CO),and Colorado Balance of State.	 Aug 2012 MOU developed with State Dept of COM to clarify roles and expectations with Adsystech Monthly meetings occur with WA State Dept of Commerce (COM) & Adsystech to manage the resolution of technical issues logged in the vendor's ticket system Safe Harbors and COM re-prioritize issue tickets in the queue to escalate the highest priority issues for resolution 	 Build and improve vendor relationship with Adsystech Begin to build relationships with other Adsystech HMIS implementations 	Q2 2013 – Q4 2014	In Progress

Safe Harbors Measuring the Extent of Homeleasness in Seattle and King County 1P

Safe Harbors HMIS Assessment Report Action Plan

Section 3: Support, Operations, and Staffing Recommendations

Recommendation	Current Activities	Proposed Plan	Timeframe	Status
3.R.1: Safe Harbors should take steps to increase its access to IT	 Hiring of new Safe Harbors manager with backgrour d managing IT projects / vendor relationships 	 Certification training and testing for vendor by Adsystech (all staff) 	<u>Q3</u>	Complete
expertise.	 Addition and filling of Data Integrity position which supervises both Safe Harbors and HSD IT Safe Harbors currently utilizes HSD IT 	Leverage HSD IT resources	Ongoing	
	 Bate Halb Sis currently utilizes Hob H resources for advanced report development, website management training, and software procurement advice 100% of Safe Harbors team completed Adsystech certification training and testing August, 2013. 			
3.R.2: Safe Harbors should make its staffing pattern and job descriptions less fixed and rigid.	 Increasing sharing of responsibilities across SH team MSA Retirement, April 2013. Staff temporarily filled through 6-month Out of Class Assignment Research and Evaluation Assistant promoted to Management Systems Analyst (MSA) position, May 2013. Promotion due to expansion of reporting capacity and leadership to Safe Harbors and the CoC. Staff assessment underway Back-up staffing plans underway 	 IT skills strong consideration for new hire Assess current staffing Leverage Out of Class MSA assignment Work with HSD HR on flexibility of assignments within job title to include redistributing labor across the current team and identifying potential gaps Create back-up staffing plans, to minimize vulnerabilities. 	Q4 2013 – Q2 2014	In Progress



	Sale Harbors Himo Assessin		1	1
3.R.3: Safe Harbors should incorporate new HUD requirements into the existing staffing pattern and job descriptions.	 Data quality officer identified and data quality process developed since 2011. Data quality process intensified over past year to include more frequent checks for the following data areas: Annual AHAR Contract Monitor Reporting CoC Reporting Requests HEARTH performance measures development HUD expectations and regulations are pending. Updates to staffing pattern will follow regulation updates 	 Review and identify gaps in meeting new requirements under HEARTH and update policies / procedures to meet requirements Identify gaps between Safe Harbors and HUD requirements for staffing: Data Quality officer Security officer Confidentiality officer Agency Compliance officer Explore the option to leverage Security Officer role and resources at the City level 	Q4	In Progress
3.R.4: Safe Harbors should continue improving customer service.	 Increased communication; changing help-desk approach Safe Harbors has increased its use of the Help Desk ticket system (ExtraView) Safe Harbors manager tracks tickets and response times Safe Harbors manager has incorporated user feedback to improve customer service Safe Harbors began a Safe Harbors newsletter in May 2013 as an ongoing communication vehicle Safe Harbors has developed communications templates for system-related messages Safe Harbors has increased its messages to keep users informed of system bugs and fixes 	 Assess Help Desk tickets with the goal to reduce response time Assess feedback from users on customer service Identify pertinent messages for users and publish in a monthly Safe Harbors newsletter as a communication vehicle Identify real-time system-related messages regarding system bugs and fixes to keep Safe Harbors users informed 	Ongoing 2013 – 2014	In Progress
3.R.5: Safe Harbors should add to and update the standard operating procedures.	 Begun in late 2012; pending Updates to SOP are underway. Some updates occurred during period of waiting for HUD TA 	 Identify SOP updates needed Finalize SOP and publish to website 	Ongoing 2013 - 2014	In Progress



 3.R.6: Safe Harbors should increase the depth of its training program and use new technologies to increase learning opportunities. Safe Harbors partners with HSD IT on technology strategy Safe Harbors procured and implemented Web technologies to deploy software and provide webinar software training in relation to Version 5 Adsystech software, starting August 2013. 	 Acquire software to implement video webinars to be implemented with version 5 roll-out Identify new technologies to enhance training experience for users Procure new training technology 	Q3 implementati on Q3-Q4 2013	Complete	
---	---	--	----------	--

Section 4: Reporting Recommendations

Recommendation	Current Activities	Proposed Plan	Timeframe	Status
4.R.1: Safe Harbors should enhance its capacity for data analysis and reporting.	 The Safe Harbors Technical Program Manager and team now are under the leadership of the Human Services Department Director of Data Integrity The Safe Harbors Research and Evaluation Assistant has been promoted to Management Systems Analyst and her job description has been expanded to increase her capacity for data analysis and reporting The Human Services Department Epidemiologist will actively serve Safe Harbors to increase staff capacity available for data ar alysis and reporting Safe Harbors Manager and staff attended Spring NHSDC conference to increase capacity. SPSS Software upgraded to provide expanded reporting capabilities. <u>User's Grcup designated as the group to generate ideas for process improvements in reporting</u> 	 Consider skill set when looking at new hire Identify additional resources where needed Increase technical knowledge of existing staff Identify areas of opportunity to improve the accuracy of management report from funders See opportunities for the users to run reports to verify data Develop subcommittee to generate ideas for process improvements in reporting 	Q4 2013	In Progress



4.R.2: Safe Harbors should reinforce its system and process for improving HMIS data quality.	 Contract monitors group Monthly review of agency performance by SH staff Customer service records Safe Harbors Data Quality Officer creates a data quality process involving agency notifications, education and clean-up AHAR table shells accepted by HUD for 2011 and 2012. HUD TA assisted by suggesting targeted data quality improvements and methods. Data Quality Officer provides ongoing data quality checks. Agency Support Reps on Safe Harbors team coached agency staff to improvement of data quality from 2011 to 2012 reflected in the AHAR data. 	 Develop data quality plan Include a variety of audiences to give input into an improved data quality plan (e.g. Steering Committee, Users Group, CEH, etc) 	Q4 2013	In Progress
4.R.3: Safe Harbors should review and revise its HMIS client consent forms and procedures to be as encouraging of consent as possible within existing law.	 Safe Harbors Client Consent forms have been updated for consistency of language <u>Consent Sub-committee created and</u> <u>convened in 3rd and 4th quarter, 2013. The</u> <u>group discussed ways to improve ways to</u> <u>improve consent across the system and has</u> <u>drafted a new consent form that is easier to</u> <u>understand while including the necessary</u> <u>information.</u> 	 Training (peer training through partners and / or users group) Review current form for tone /invitation Identify gaps and propose updates to client consent forms in relation to being encouraging within existing law. Create a subcommittee with partner agencies and governance Identify ways to communicate consent as encouraging (e.g. training to agency staff) 	Q4 2013	In Progress

Safe Harbors Measuring the Extent of Homeleasness in Seattle and King County R.

Recommendation	Current Activities	Proposed Plan	Timeframe	Status
5.R.1: Safe Harbors should continue to improve the data integration process. Alternatively, Safe Harbors could outsource data integration to the Washington State Department of Commerce.	 Reduced data integration to 2; DI success has improved Safe Harbors initiated conversations with all data replication agencies for consistency in the process Safe Harbors requested Adsystech to provide documentation outlining their data replication process 	 Identify and document current data integration process – agency-driven Identify and document data replication process – vendor-driven (this began after TA assessment) Identify areas of improvement for the Data Integration process Work with Steering Committee to decide future direction of data integration 	Q1 2014	In Progress

Safe Harbors Measuring the Extent of Homelessness in Seattle and King County

Recommendation	Current Activities	Proposed Plan	Timeframe	
6.R.1: The Sponsoring Partners and CoC should communicate support for Safe Harbors, its vision, goals, and future direction.	 CEH Planner Funder group began using Safe Harbors data for data dives to drive investment decisions and policies TAG updates have been presented at the IAC and Governing Board meetings in 4th quarter, 2013 	Message to CoC Governance structure the support of Safe Harbors and its use to the data.	Q4 2013 - 2014	In Progress
6.R.2: Safe Harbors and the recommended Steering Committee should implement the existing Communications Plan.	 Safe Harbors began a Safe Harbors newsletter in May 2013 as an ongoing communication vehicle Safe Harbors has developed communications templates for system- related messages Safe Harbors has increased its messages to keep users informed of system bugs and fixes 	 Identify and refine existing Safe Harbors communications plan Implement communications plan Consider surveying users to assess effectiveness of communications Create a positive proactive approach to communication utilizing data; ensure transparency 	Q1 2014	In Progress
6.R.3: Safe Harbors should keep improving its use of communications technology.	 Safe Harbors improved its external website to strengthen communication between stakeholders and agency partners Safe Harbors began a Safe Harbors newsletter in May 2013 as an ongoing communication vehicle Safe Harbors has developed communications templates for system-related messages Safe Harbors has increased its messages to keep users informed of system bugs and fixes Safe Harbors implemented enhanced Web technology for user training communications August 2013 	 Webinar capacity; enhanced use of technology Identify improved communications technology Implement improved communications technology 	Q3 2013 – Q1 2014	In Progress



Appendix C: Cost Information and Assumptions



Appendix C: Cost Information and Assumptions

The following assumptions were used to create the costs presented in this report. Any modification to the assumptions will change the associated costs outlined in the report.

- There may be a cost to each HMIS user organization related to the transition. The costs may be associated with changing administrative materials and procedures, disruption in service, changes or reductions in customer service due to staff changes, and, as staff are involved in implementation tasks, learning new policies and procedures, etc. This cost is not included in the estimates but should be considered as a factor in any decision to implementation any option other than B.1.
- There is a planned transition gap of three to four weeks, during which service will be interrupted. SH will need to minimize this gap; however, there is a cost tradeoff in reducing the gap any more than two to three weeks.
- A PM will be necessary to effectively manage the transition from SH in its current form to any of the options in a different form. This will minimize confusion, reduce impact to staff during the changeover, and ensure all tasks are efficiently completed.
- Included in the "Form Organization" are the initial decisions that must be made about shared resource savings, such as using an existing organization's office space or a King County project manager.
- Government staff costs were estimated at 8 people at \$75 per hour with a 35 percent benefits overhead.
- The ED salary, \$155,250, was estimated at \$115,000 plus 35 percent overhead for benefits and employer costs. Based on comments from the TAG, no performance incentive model is anticipated.
- Private staff costs were estimated to be 10 percent greater than government staff costs (e.g., the ED for the 501c[3] and Consortium is estimated to be \$177,775, 10 percent higher.)
- The ED position for options C.1, C.2, and C.3 is an upper level manager. Therefore the 10 percent addition for private staff costs described above is not applied.
- Ongoing infrastructure costs were estimated 40 percent of the original cost. This consists of 25 percent of the original cost plus an additional 15 percent of the original cost for licenses, maintenance contracts, and general wear and tear costs.
- Monthly lease cost is calculated to provide 10 spaces, including some private office space, for approximately 2,800 square feet of rentable space. At average downtown Seattle rates, the lease would be \$6,000 monthly.
- Initial lease costs represent one lease payment held for retention on the lease and the equivalent of one lease payment to the broker assisting with the lease.
- Many options were assumed to have a 10 percent annual operational cost, which was based on the annual budget of the organization.



•

- Alternate chargeback costs for office space, where applied, were based on the King County estimate of \$5,000 per year per employee.
- Alternative IT infrastructure chargeback costs, where applied, were based on the King County estimate of \$2,600 per year per employee. This included phone costs, which reduce the annual communications cost.
 - The cost of \$60 per hour was used as an average cost for hourly staff services, given that various levels of staff would be necessary.

Variations on these assumptions are noted in the options when the deviation occurred.