## **King County Metro: Flexible Services Program**

Regional Transit Committee September 2022





# **Today's Topics**

- Background and policy
- Prioritization
- Current pilots
- Performance
- Marketing
- What's next

## Background

- Flexible Services are part of Metro's broad range of mobility services
- Current programs developed from Alternative Services Demonstration Program established in 2015-2018 followed by on-going learning and testing
- Evolving direction:
  - Consistent with Strategic Plan for Public Transportation
  - Collaborative process with communities where fixed-route may not best meet needs
  - Focus on where needs are greatest



### **Policies**

#### Strategic Plan for Public Transportation

 Metro and partners adopt innovative services and products that complement and support transit and make efficient, equitable use of public spaces


#### Metro Connects

- Pilot new innovative flexible service models
- Partner to secure additional funding
- Design, implement, evaluate new services

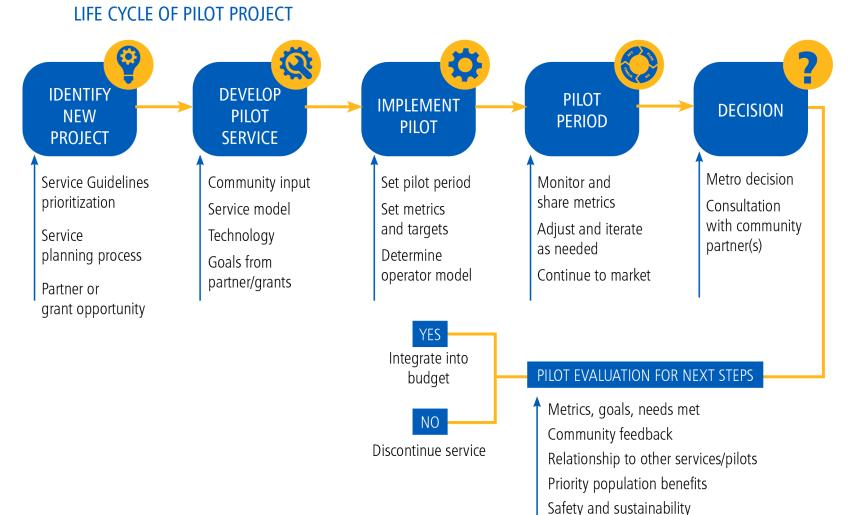
#### Service Guidelines

- Priority equity, access, density
- Evaluation equity, productivity, efficiency





### **Pilot evaluation and decision-making**



Lessons learned inform other pilots



# Prioritization



- Equity: serving those who need access the most
- **Partnership:** looking for opportunities to leverage resources
- Access: reaching jobs and community assets
- **Density:** serving areas with adequate ridership, and without high quality fixed-route service

# **Primary pilot types**

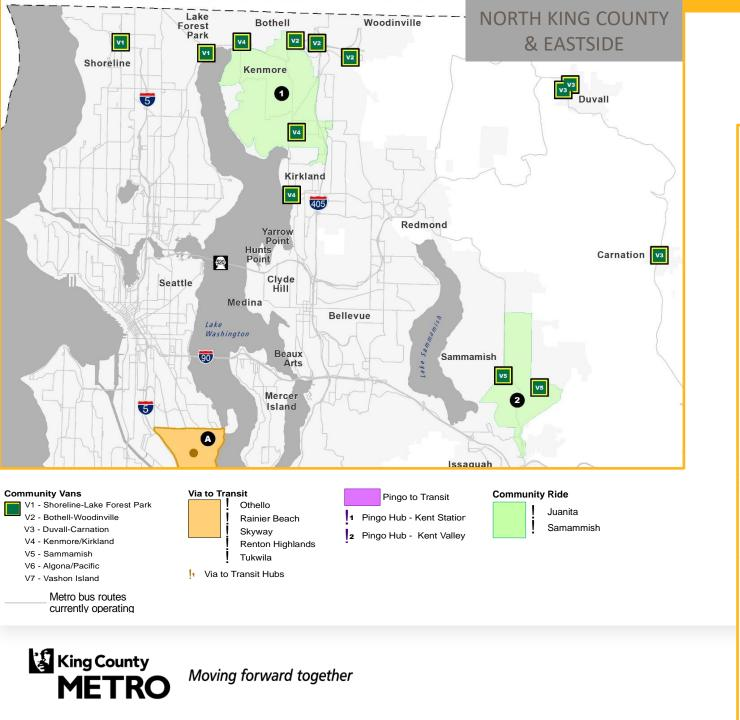
#### **On-Demand**

- On-demand trips
- Professional drivers
- Service area and hours

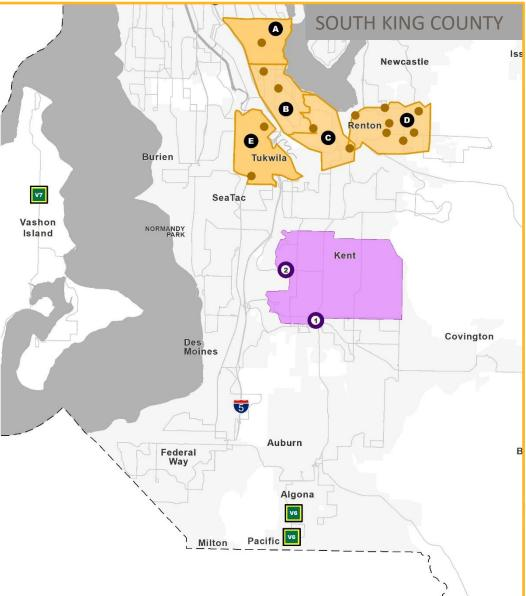


### **Community Van**

- Local vans available for shared trips
- Volunteer drivers

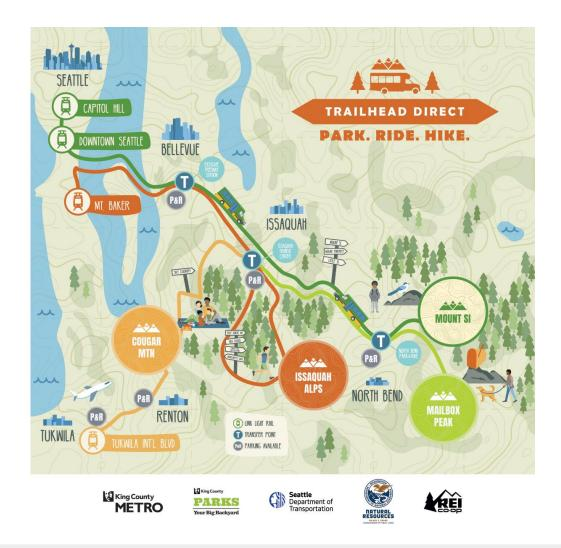


### **Pilot locations**



# **Trailhead Direct**

- Partnership with King County Parks
- Seasonal transit-to-trails service
- Goals evolved from alleviating parking congestion to increasing equitable access to the outdoors
- Two routes sustained services, two are still pilots
- Operations on most routes suspended due to operator shortage



# **Community Van**

- Local, shared community-based trips
- Community Transportation Coordinator (CTC)

Recruits volunteer drivers
Manages trips and vehicles
Promotes, maintains info hub

- Metro provides vehicles, fuel, maintenance, insurance, staff funding, monitoring
- Available 24 / 7, flexible to meet community need



King County

# **Community Van – Volunteer Drivers & CTCs**

Unique stories that connect with communities:

- Non-profit youth field trips
- Senior center outings
- Holiday parades
- ORCA card handout
- Mommy and Me art event
- Food deliveries



# **Community Van – 2021 Performance**

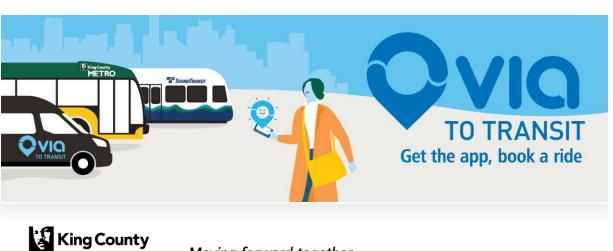
Pilot	Total trips	Total boardings	Boardings per trip	Cost per boarding
All Community Van	1,180	5,455	4.6	\$14.69
Algona-Pacific	75	776	10.3	\$6.11
Bothell-Woodinville	257	692	2.7	\$17.40
Duvall-Carnation	238	619	2.6	\$20.54
Kenmore-Kirkland	200	1,964	9.8	\$6.83
Sammamish	77	314	4.1	\$31.52
Shoreline-Lake Forest Park	256	783	3.0	\$17.88
Vashon	77	307	4.0	\$29.73

# **On-Demand pilots**

Via to Transit

- Point to hub
- Serves Link Stations, community assets





Moving forward together

**METRO** 

#### Popular destinations:

#### Othello:

Othello Station

#### Tukwila:

- 2 Tukwila Community Center
- 3 Tukwila International Blvd Station

#### Rainier Beach/Skyway:

- ④ Rainier Beach Station
- 6 Kubota Garden
- 6 Skyway Library
- 🔊 Renton Transit Center

#### Renton:

- Renton Transit Center
- 8 Whitman Court/Safeway
- 8 Renton Landing
- 🔟 Hazen High School
- Renton Public Health/RTC
- Bartells/QFC
- 13 Kaiser Permanente
- 😢 Renton Highlands Library

# **On-demand pilots**

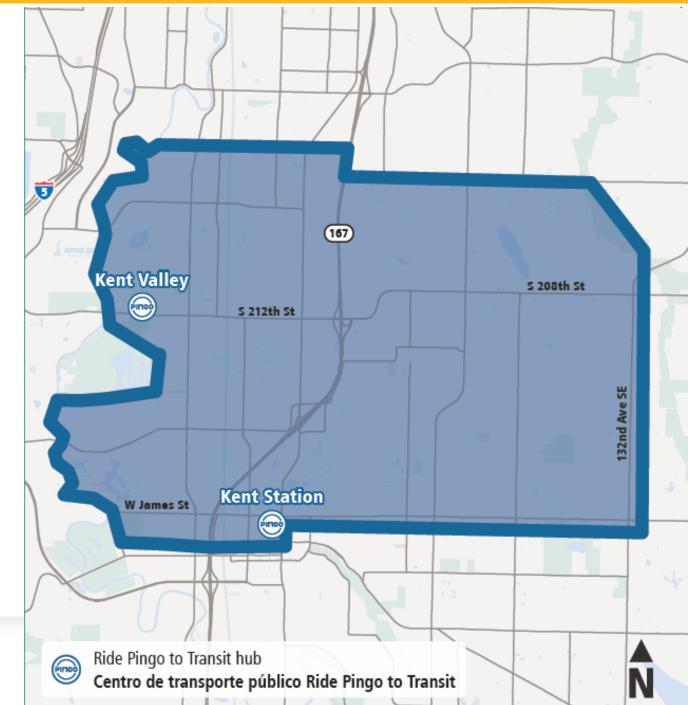
Ride Pingo to Transit

- Grant funded, specifically testing "transit connect" functionality
- Point to hub

King County

METRO

• Serves to employment center, and Kent Station

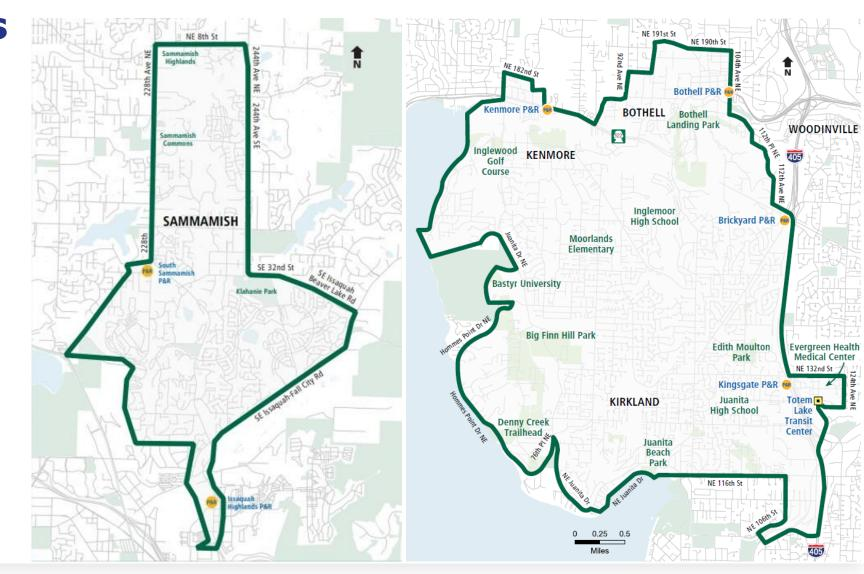


Moving forward together

# **On-demand pilots**

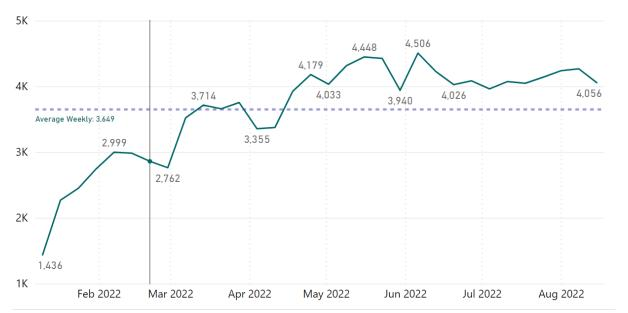
Community Ride

- Juanita and Sammamish service areas
- Point to point

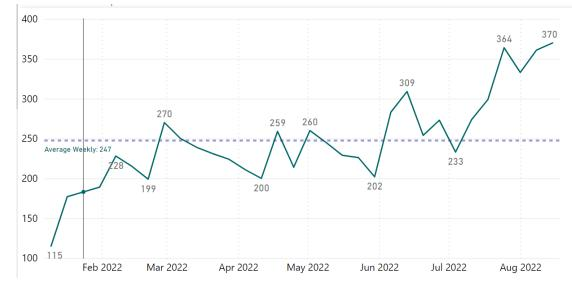


## **On-demand pilot** performance

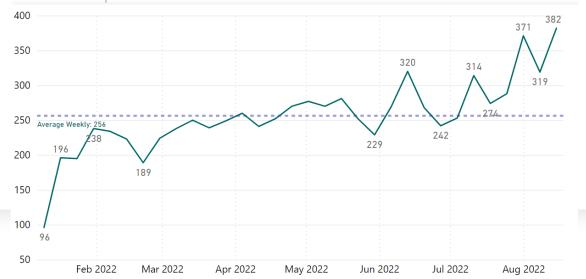
Via ridership January – August 2022



#### Community Ride ridership January – August 2022



#### Ride Pingo ridership January – August 2022



16

King County Moving forward together RO

MET

# **On-demand pilot performance**

March 2022 – June 2022


Dilot	PRODUCTIVITY Rides per	EFFICIENCY	EQUITY
Pilot	vehicle hour	Cost per ride	% equity trips
Othello (Via)	2.76	\$15.23	93%
Rainier Beach (Via)	3.62	\$11.62	93%
Tukwila (Via)	3.02	\$13.93	88%
Skyway (Via)	1.95	\$21.62	64%
Renton (Via)	3.27	\$12.86	87%
Kent (Ride Pingo)	1.51	\$83.00	95%
Juanita (Community Ride)	1.15	\$115.00	39%
Sammamish (Community Ride)	2.09	\$60.00	12%
🕹 King County			- 1/



## Marketing

- Digital / social media
- Small business promotions
- Direct mail
- Events





...

# **Future innovation and new features**

- Electrification
- Integrations with paratransit
- Full trip planning capability
- Disabling on-demand when fixed-route is good
- Adjust trip priority to meet transfers to transit
- Non-dedicated service providers for high demand times/overflow



King County

### **Closing and Questions**



Moving forward together