ATTACHMENT A:

KING COUNTY COURTHOUSE REVITALIZATION BUILDING SYSTEMS REPORT

King County Courthouse Revitalization

Building Systems Report

Ordinance 18239 Section 41 Proviso P5 Response Project No. 1124472





Department of Executive Services Facilities Management Division

Capital Planning Section 500 4th Avenue, Room 800 Seattle, WA 98104

1	-	ble of Contents	
3		cutive Summary	
4		inance 18239 Section 41 Proviso P5:	
5		kground	
6		ding Alternatives Analysis	
	6.1	Alternative 1: No Action:	
	6.1.	1 0.	
	6.1.2		
	6.2	Repairs/Upgrades/Alterations to the KCCH	
	6.3	Vacate and Mothball KCCH and Lease/Purchase somewhere else:	
	6.4	Vacate and Mothball KCCH and Purchase:	17
	6.5	Vacate and Mothball KCCH and Build a Replacement Courthouse on another site	17
	6.6	Demolish the KCCH and replace on site	
	6.7	Sell KCCH, Construct new KCCH on New Site	
	6.8	Location and Logistical Constraints	19
7	List	of Possible Projects	
	7.1 issues.	Replacement of Electrical System Main Buss Ducts (East and West), and other electric 24	al system
	7.2	Domestic Water System	
	7.2.	Heat Recovery for Domestic Water System:	
	7.2.2	2 Trap Primers	
	7.2.	3 Biohazards	
	7.2.4	4 Water Service Mains	
	7.3	Toilet Exhaust System Repairs	
	7.4	Heating and Chilled Water Piping System and Set Point	
	7.4.	1 Heating Water Piping Systems	
	7.5	Perimeter Induction Heating System	
	7.6	Dual Duct System, Fan Floor Equipment, Heat Exchangers and Exterior Intakes	
	7.6.	Repairs to the Heating and Ventilating (HVAC) System	
	7.7	Lighting system and controls	
	7.8	Aluminum Panel Windows	
	7.9	Seismic Stabilization	
	7.10	Code Compliance Issues	

	7.10.1	Restroom Fixtures	35
7	'.11 Fir	e Suppression System	35
8	Projects	Cost Opinions	37
9	Risk As	sessment and Risk Mitigation	38
9	.1 Ra	nking of Hazards and Risk	38
	9.1.1	Electrical Room Access East Riser shaft Floor 2	38
	9.1.2	Fire Safeing of floor and wall penetrations	39
	9.1.3	Potential for electrical explosion or fire	39
	9.1.4	Potential for water damage to Motor Control Centers	39
	9.1.5	Fire Suppression System Water Supply	39
9	.2 Pro	vject Specific Risk:	40
9	.3 Ris	k Allocation	40
9	.4 Pro	oject Complexity:	41
9	.5 Ris	sk Mitigation Strategies	41
9	9.6 Ph	asing Plan	43
10	Prior	tization of Projects	45
11	Estin	ated Timelines	48
12	Loca	ing As Built Structural Information	49
13	Histo	rical Significance of the Building	50
1	3.1 Hi	storical Designations	50
1	3.2 Hi	storical Designation Impacts to Projects	52
	13.2.1	General Condition impacts on historical designations.	52
	13.2.2	Domestic Water System	52
	13.2.3 necessa	Evaluation and replacement of the main heating and chilled water distribution piping	as
	13.2.4	Repairs to the perimeter induction heating system;	53
	13.2.5	Replacement of the Fan Floor Equipment	
	13.2.6	Aluminum Window Replacement	
	13.2.7	Interior Improvements	
14		Funding Sources.	
		te of Washington Archaeology and Historic Preservation	
		ergy Grants and Opportunities	
1	4.2 En 14.2.1	Goals/Objectives	
	17.4.1		

	14	.2.2	Resources	. 56
	14	.2.3	Technical Analysis	. 56
	14	.2.4	Conclusion:	. 57
	14	.2.5	Alternate Analysis:	. 57
1	4.3	4Cu	lture	. 57
1	4.4	Priv	ate Investment Options	. 57
	14	.4.1	Meeting the Market Rate test in a Historic remodel	. 58
	14	.4.2	Substantial Alteration and the scope of work	. 59
	14	.4.3	Controlling the scope of work	. 59
1	4.5	Vote	er Levy	.60
1	4.6	Lon	g Term General Obligation (LTGO) debt	. 60
1	4.7	Exis	ting County Property Sales	.60
	14	.7.1	Sale of the Courthouse property	.61
	14	.7.2	Sale of King Street Center	.61
	14	.7.3	Sale of Admin Building	. 62
	14	.7.4	Sale of Goat Hill property	. 62
14		Recom	mendations	. 63
1	4.1	Nex	t steps	. 63
	14	.1.1	Mission statement and Strategic Facility Plan	. 63
	14	.1.2	High Level Alternatives for the King County Courthouse	. 64
	14	.1.3	Interim Plan	. 64
	14	.1.4	Understanding Property Values	. 65
15		Appen	dix 1 MENG Facility Condition Assessment (FCA) Report King County Courthouse	. 66
16		Appen	dix 2 Historic Designations	. 72
17		Appen 83	dix 3 MMRF appropriations 1999 to present and major capital investments from inception	m
18		Appen	dix 4 Courthouse Window Upgrade	. 85
19		Appen	dix 5 Courthouse Utility Costs	.87
20 Sut			dix 6 Tip 314 Seattle Building Code Requirements for Existing Buildings that undergo terations	89
21		Appen	dix 7 Risk Matrix	94
22		Appen	dix 8 Project Prioritization	108
Bib	liog	raphy		126

3 **Executive Summary**

The Facilities Management Division is pleased to present this Proviso Response to the King County Council in response to Proviso P5 Ordinance 17941 dated 12/16/2015 project 1124472 Courthouse System Revitalization as described in the Ordinance text. The response is based on the assumption that the County continues to need the King County Courthouse to provide public services to the citizens of King County. The issues raised in this report have been identified to promote action to ensure the short and long term viability of the King County Courthouse, improve the building energy performance, stabilize the building envelope, and promote uninterrupted delivery of King County services to the community.

A team of consultants was engaged to investigate the building and prepare a report that responds to the questions in the proviso request. The consultant's report is included as Exhibit A. The team consisted of the following firms:

Architect: Structural Engineer: Electrical and Mechanical Engineer Cost Estimator: Risk Analysis and Scheduling Legal Counsel/Land Use Attorney Elevator Inspection Fire Suppression: Clark Design Group PLLC Coughlin Porter Lundeen, Inc. Glumac Rider, Levett, Bucknall McMillen Jacobs Associates McCullough, Hill, Leary PS Architectural Elevator Consulting LLC Viking Automatic Sprinkler Company

The team reviewed the facility through inspection tours conducted by building operators of the plumbing, mechanical and electrical systems. The team also reviewed as-built records including many detailed reports and investigation records in County files. Specialty consultants inspected the elevators and the fire protection system and prepared reports. The Architect conducted zoning and code reviews with support from Land Use Attorneys.

Over the last 5 years, three separate project teams of engineers and architects have investigated the King County Courthouse architectural mechanical, electrical and plumbing systems. Based on analysis by these three groups it is apparent that the facility requires significant investment by King County to maintain the facility for the next 25 to 50 years.

An overriding consideration of any major investment in this facility is the City of Seattle Substantial Alteration¹ code application that may come into effect should a major project be undertaken. Should a Substantial Alteration declaration become a reality, this may

¹ Appendix 6 Tip 314 Seattle Building Code for Substantial Alterations to Existing Buildings

add significant work scope and cost to the project by requiring all life safety systems to be brought up to current code throughout the building.

This Proviso response also briefly considers 8 alternatives to an overall Revitalization project that could be considered in lieu of the Revitalization project. The consultant report indicates that a Revitalization of the Courthouse could cost \$32M (short term option or \$160M (long term option). A replacement option was estimated to be to be an 8 to 10 year process to achieve full operational status in a new facility which suggests the Courthouse would need to remain operational for at least another 8 to 10 years.

In that time information can be developed to inform a decision to remain in the Courthouse or relocate to a new facility. This information necessary to make a long term Courthouse facility decision will be developed in a master plan effort for the County in the downtown campus. This initiation phase of the planning process will be proposed in the 2017/2018 Executive proposed budget to fund a combination of visioning and facility needs analysis work outlined in the Downtown Civic Campus Scoping Report. This proposed budget will include a recommendation to form a steering committee with membership likely to be drawn from the County Council, separately elected officials, and the Executive Office.

As required by the proviso this response describes the system repairs and replacements that would be undertaken if a Revitalization of the King County Courthouse was ultimately selected as the course of action. The report also includes opinions of cost, net present value analysis, and prioritization of the proposed projects, as well as detailing existing risks and project risks stemming from a Revitalization project. Mitigation strategies for each item are identified in the Risk Register contained in Appendix 7 Risk Matrix.

Historical designations, limitations, impacts on individual projects and mitigation strategies are described in the report. The most historically significant work will occur on the exterior of the building and restore the building to a closer approximation of the original design.

Funding for the project is discussed including public and private sector sources. The report also describes the available energy subsidies and rebates that may be available for energy efficiency projects implemented by Council. Since the scope of the project exceeds the financial capacity of the Major Maintenance and Repair Fund and given the state of the General Fund balance, the only viable option for the necessary improvements may be a Voter approved levy.

4 Ordinance 18239 Section 41 Proviso P5:

Ordinance 18239 appropriated project 1124472 DES FMD KCCH System Revitalization and included a proviso (P5) for this project as follows:

"P5 PROVIDED FURTHER THAT:

Of the appropriation for capital project 1124472, Courthouse System Revitalization, \$500,000 shall not be expended or encumbered until the executive transmits a report on the King County Courthouse building systems and a motion that approves the report and the motion is passed by the council. The motion shall reference the subject matter, the proviso's ordinance, ordinance section and proviso number in both the title and body of the motion. The report shall include, but not be limited to:

- A. A building alternative analysis;
- B. A list of possible projects, reported by system or task;
- C. The estimated costs for each possible project, reported by system or task;
- D. A risk assessment and any risk mitigation plans for possible projects;
- E. A prioritization for possible projects;
- F. The estimated timelines for possible projects;
- G. The status of locating as-built structural documentation;
- H. A discussion of the historical significance of the building and how the
- I. historical designation could affect the project; and
- J. Any work done to investigate or access state, federal or other funding sources
- K. In support of the project.

The executive must file the report and motion required by this proviso by April 1, 2016, in the form of a paper original and an electronic copy with the clerk of the council, who shall retain the original and provide an electronic copy to all councilmembers, the Council chief of staff, the policy staff director and the lead staff for the budget and fiscal management committee or its successor."

5 **Background**

The King County Courthouse Revitalization project was originally developed as a project to *mitigate high cost long term deferred maintenance in the King County Courthouse* as identified in recent reports prepared by the and DLR Group (DLR Group, 2013), MENG Analysis, (MENG Analysis, 2014) Clark Design Group (Clark Design Group, 2016). This project was not developed or intended to address broader functional programming issues within the facility, or outside the facility in the context of a redeveloped downtown Civic Campus.

Proviso P5 does not request information regarding the study of current interior space planning in the Courthouse, programming for future growth inside the Courthouse, or redesign of interior spaces to improve operational efficiencies in the Courthouse. Interior space planning issues would be studied as part of the broader Campus Planning effort, where sufficient resources can be brought to bear on studying planning and future growth and needs issues, engaging stakeholders in a planning process, and preparing responses for Council consideration.

As originally conceived, the scope of this project involved a project titled King County Courthouse Revitalization that would undertake to repair the buildings systems, primarily the mechanical, electrical and plumbing systems (MEP) and exterior building envelope.

Therefore the scope of this Proviso response is limited to issues surrounding the Courthouse arising out of repairing the facility for continued use, and a high level examination of alternatives for a replacement facility. The issues include planning, design and implementation of repairs to the following building components:

- service, repair or replacement of the main electrical buss ducts through the building, including code upgrades to electrical rooms;
- o replacement of the entire domestic water system, including fixtures
- o repairs to the toilet exhaust systems;
- Code upgrades to the Fire Protection sprinkler system
- repairs to the chilled water system including evaluation and replacement of the main chilled water distribution piping as necessary;
- evaluation and replacement of the main heating hot water distribution piping as necessary;
- o repairs to the perimeter induction heating system;
- o replacement of the fan floor with modern fan equipment;
- replacement of exterior aluminum window system with thermally efficient and historically accurate windows and re-attachment of the brick cladding;
- Repairs and reconstruction of the dual duct, single fan Variable Air Volume air handling system.
- Repair of outside air intakes and addition of heat recovery systems
- Completion of ongoing digital building controls replacements

- o Testing balancing and commissioning for the entire building
- Repair and stabilization of the exterior masonry cladding
- o Addition of accessible toilet rooms in Jury rooms
- Replacement of fluorescent lighting with LED lighting including new controls

In 2013, in response to Council Proviso, King County Facilities Management Division (FMD) engaged a building assessment firm to conduct a Facility Condition Assessment (FCA) (MENG Analysis, 2014) of all facilities managed by FMD. This FCA study was an update of the Carter Burgess study completed in 2000 and included evaluation of the King County Courthouse building systems (based on UniFormat level 4 categories) using site rapid visual assessment methodologies. Observation and recording of the existing condition of those building "systems" (at the time of the survey in 2013) was performed.

The FCA final report included a detailed review of the condition of each building system; the planned useful life of each building system; an evaluation or estimate of the actual remaining useful life of each system as it existed at the time of the survey; and a list of "observed deficiencies" for each building system. In addition, the report produced a database which calculated the cyclical replacement cost (based on estimated remaining useful life) and Observed Deficiencies cost for the systems expressed in terms of net present value, and the unescalated and undiscounted cost based on their remaining useful life. "Observed Deficiencies" were defined as system failure issues that required correction within 6 years of the completion of the FCA survey.

The FCA report for the King County Courthouse² identified significant high cost mechanical electrical infrastructure, and window system related "Observed Deficiencies" and overdue cyclical replacements of major building systems. The Observed Deficiencies³ were valued at \$31,553,471 over a six year period and the 20 year cyclical system replacement cost was valued at over \$155,854,306. A list of those systems and their deficiencies is attached in Appendix 1 MENG Facility Condition Assessment (FCA) Report King County Courthouse. The size of this problem exceeds by an order of magnitude the current funding levels of the Major Maintenance and Repair program.

In response to the MENG survey findings, in 2013 FMD engaged the architectural firm DLR Group to prepare a report based on the MENG findings. DLR's scope of work was to review the MENG findings, conduct on site investigations and evaluations, and assemble hands on operator feedback on the mechanical, electrical and plumbing (MEP) systems. DLR's scope also included evaluating existing building envelope system reports, and to recommend repairs to windows and masonry cladding systems. DLR was also tasked with preparing cost estimates for Mechanical Electrical and Plumbing (MEP) and Building envelope repairs, and suggesting phasing scenarios for implementation of a project to repair the high cost aging building systems. DLR

² MENG Survey King County Courthouse Appendix 1

³ Detailed Assessment – Observed Deficiencies Appendix 1

executed their scope of work, and their final report was delivered to the County in April of 2013. The intent of DLR's report was to investigate the findings of the MENG Survey noted above, and develop project cost estimates and phasing for the replacements and observed deficiencies contained in the MENG survey noted above.

Following receipt of DLR's report FMD developed project scenarios to repair the Courthouse infrastructure. A budget request was submitted to commence planning for a repair project for the 2015/16 biennial budget. The project was appropriated by Council, with a proviso noted in Section 4 above.

6 **<u>Building Alternatives Analysis</u>**

Proviso P5 mandated that "a building alternatives analysis" be included in the Executive's Proviso response to Council regarding the Courthouse Revitalization project.

The Alternatives presented in this report are suggested only in the context of alternatives to repair and/or replacement of the Courthouse. These alternatives are not intended to address wider campus planning issues, which can be addressed using the methodology outlined in the FMD Downtown Civic Campus Scoping Report. The following alternatives were examined:

- 1. No Action
- 2. Short Term Repair Strategy
- 3. Long Term Repair Strategy
- 4. Repairs/Upgrades/Alterations to KCCH
- 5. Vacate and Mothball KCCH and Lease/Purchase somewhere else
- 6. Vacate and Mothball KCCH and Replace the Courthouse on another site
- 7. Demolish the KCCH and replace on site
- 8. Sell KCCH, Construct new KCCH on New Site

6.1 Alternative 1: No Action:

An alternative of No Action would cause deferred and backlog maintenance levels to increase above already high levels. Costs are already beyond the MMRF fund ability to pay. Some systems in the building are reaching a point where emergency repairs would probably be required at some point in the near future which would be disruptive to County operations. With some systems now far beyond industry standard replacement cycles, a failure of any of these systems would require total replacement on an emergency replacement basis. Based on historical experience, emergency repairs tend to be expensive, as the County will lose its market leverage under this scenario, with the result that the facility may be out of service for an extended period. Under this alternative, risks continue to increase.

Cost Opinion: Difficult to estimate given that costs may be higher if there is an infrastructure failure rather than planned facility rehabilitation projects.

Timeline for Implementation: Ongoing as needed

6.1.1 Short Term Repair Strategy

A short term strategy would involve repairs to the facility on a smaller scale. Highest priority repairs would be under taken first. In 2011, MENG Analysis estimated

Observed deficiencies backlog for this facility at \$32 million. MENG defined Observed Deficiencies as systems that would" fall below an established minimum level of condition/performance" within 6 years⁴.

The immediate short term repairs as of 2010 were listed as "Observed Deficiencies" as follows:

Deficiency Repair (Observed	l De	eficiency)	Co	osts Marku	рΕ	By System	20	11-2016			
System	Со	nstruction	Со	ontingency	Со	ontractor	Pr	oject Soft	То	tal Cost	Total
	Cost				Overhead		Cost				
					Co	st					
Exterior Closure	\$	2,790,000	\$	837,000	\$	725,400	\$	2,176,200	\$	6,528,600	\$ 6,282,259
Interior Finishes	\$	699,000	\$	209,700	\$	181,740	\$	545,220	\$	1,635,660	\$ 1,543,962
Vertical Transportation	\$	705,000	\$	211,500	\$	183,300	\$	549,900	\$	1,649,700	\$ 1,587,454
Plumbing	\$	1,064,000	\$	319,200	\$	276,640	\$	829,920	\$	2,489,760	\$ 2,395,816
HVAC	\$	4,665,500	\$	1,399,650	\$	1,213,030	\$	3,639,090	\$	10,917,270	\$ 10,436,702
Electrical	\$	4,338,989	\$	1,301,697	\$	1,128,137	\$	3,384,411	\$	10,153,233	\$ 9,307,275
											\$ 31,553,468

Of these listed Observed Deficiencies, some projects have been partially funded by Council through the Major Maintenance and Repair Fund, however most projects are only partially funded and are therefore incomplete due to lack of funding. A short term strategy would continue these projects under the current scenario and likely include small portions of other projects listed above as well.

In the immediate short term it is recommended that several important partially funded projects should be completed including:

- Planning, design and implementation for replacement of the vertical electrical distribution system.
- Replacement of the all 120/208 volt electrical distribution panels (only about 60% are funded for replacement at this time).
- Replacement of the Domestic Water system and it's fixtures
- Installation of elevator machine room cooling, and miscellaneous elevator repairs
- Water main verification and replacement for domestic water service and fire suppression

Cost Opinion: \$32M

Timeline for Implementation: 5 Years

⁴ Meng Analysis Facility Condition Assessment Appendix H6

6.1.2 Long Term Repair Strategy

A longer term repair strategy would require the County to adopt more risk of catastrophic failure of critical system, the consequence of disruption of County operations, the resulting significant increase in the cost of repairs, and the potential for long term disruption of the use of the building. Taking a long term view of the problem would also require a steadily increasing ongoing maintenance investment to keep the physical plant operational as systems are operated until failure, rather than replaced as they become due for replacement.

Of greatest concern are the systems that are already more than 50 years old dating back to the 1967 renovation. These include the main electrical distribution system, heating and cooling systems, and the domestic water system and fixtures. For these systems, the risk of catastrophic failure is increasing with age. Some of these systems such as the electrical buss duct (there are two such vertical distribution systems) and major piping systems are beyond their normal useful life by 2 times. The Clark report (Clark Design Group, 2016) characterized the main electrical buss duct as follows:

"As electrical equipment ages, the insulation inside of it becomes brittle. Any motion or contact with the equipment can cause brittle insulation to break, which allows for electrical arcing (sparking) to occur, which ultimately can lead to explosions and/or fires.

While life expectancy of insulation ranges based on the ambient temperature, 30-40 years is a typical life expectancy (Siemens is a major electrical equipment manufacturer, and they design products with a 30 year expectancy under normal conditions).

While no one can say exactly when catastrophic failure would (if ever) occur, no known authority can indicate that the bus duct is reasonably safe, as the bus duct is older than the expected 30-40 year life expectancy."

Courthouse major building systems were evaluated in 2011 and an updated evaluation conducted again in 2014. System remaining useful life was updated into the database. In addition to the Observed Deficiencies and Cyclical Renewals noted in the MENG FCA, there are numerous code compliance issues both with Building Code and Americans with Disabilities Act that need correction, and well as significant energy inefficiencies.

A long term repair strategy should include projects to correct Observed Deficiencies and implement Cyclical Renewals of major building systems. This strategy should also repair remaining Observed Deficiencies noted the MENG survey. Observed Deficiencies and Cyclical Renewals are listed in the Appendix 1 MENG Facility Condition Assessment (FCA) Report King County Courthouse and total \$155,854,306.

At present levels of funding, there is clearly no way for the MMRF fund to accomplish the required system replacements and renewals unless or until another source of funding, or a Revitalization project is undertaken.

Cost Opinion: \$155,854,306

Timeline for Implementation: 14 years

6.2 Repairs/Upgrades/Alterations to the KCCH

This option is contemplates Revitalization of the Courthouse. The intent of this option is to identify for repair or replacement aged building systems, improve energy performance and water conservation, upgrade code compliance triggered by a "Substantial Alteration⁵" improvement project and address indoor air quality issues all while reducing ongoing long term high cost maintenance inputs. This proposed work scope does not and would not address programmatic changes to the building which could include an analysis of how the space could be used more efficiently. The scope of work as defined in this report provides for upgrades to Mechanical, Electrical, Plumbing and other systems, and was derived from three sources: the 2011 MENG Facility Condition report (MENG Analysis, 2014), the Courthouse Systems analysis performed by the DLR Group (DLR Group, 2013), and the Courthouse Revitalization Proviso Response (Clark Design Group, 2016) report prepared by Clark Design Group.

The 2016 report prepared by Clark Design Group (Clark Design Group, 2016) identifies in greater detail, proposed work scope for this project, schedules for execution, and cost opinions regarding probable cost. The intent of the work scope identified in this option is to identify repairs necessary to provide for the long term viability of the Courthouse.

Consultants hired to investigate the building systems noted that the building is a robust facility, and has the potential to last many years, with an investment by County. All three consultants noted that the facility, with investment, can continue to serve the public interest for many years.

According to past experience Impact to the County's operations, duration of the work and probable cost would be minimized if the Revitalization project is completed as a single project. The impact, duration, cost would be maximized if done as discreet individual projects over many years. A series of partially funded projects would substantially increase probable project cost and is difficult to predict with certainty.

A revitalization project would also examine the non-structural seismic risk to building occupants from materials and equipment falling from the building both inside and outside of the building. This hazard represents significant risk to occupants and the Public and needs to be addressed.

⁵ Appendix 6 Tip 314 Seattle Building Code Requirements for Existing Buildings

In order to execute a project of this work scope, relocations would need to occur similar to those experienced in the Courthouse Seismic Project. Relocation of a large block of occupants could occur into the Yesler building, which could serve as the "empty chair" for the revitalization project. With 66,000 square feet of space available in Yesler, a significant portion of the Courthouse could be made available for upgrades at any one time at an estimated cost of \$7.3M. By making more of the Courthouse available to contractors, this approach would decrease project risk, and schedule. A cost to provide limited tenant improvements in Yesler and time limited lease payments has been included in the Revitalization overall project budget.

A project of this type would be considered by the Authority having Jurisdiction as a **"Substantial Alteration⁶**" and trigger code upgrades for the building. The Clark report studied the Courthouse for compliance with current Building Codes including life safety, mechanical, electrical, fire protection systems and identified those systems that would require updating to meet current code. The Clark Report listed specific improvements to those systems to meet code. The results are contained in that report (Clark Design Group, 2016).

Cost Opinion: \$267 million (without exterior seismic/window repairs cost opinion is \$161 million.

Timeline for Implementation: 6 Years

6.3 Vacate and Mothball KCCH and Lease/Purchase somewhere else:

Any option that contemplates relocation of the Courthouse should be carefully examined for zoning risk. Recent experience with CCD illustrates the difficulty in siting Work Release and similar functions, other than where they currently are located in the Courthouse.

The lease option requires active participation of the private sector to develop suitable facilities. Without new construction (beyond currently planned projects in the area) to support a lease, there are few, if any, contiguous 450k to 550k sf office complexes available, no institutional options, and none that offer the amenities and cultural significance of the Courthouse and none that are proximal to the King County Correction Facility. An RFP for proposals may identify opportunities in the marketplace for this option, although results for this type of approach for the Children and Family Justice Center were not successful. An RFP to evaluate market interest for leasing a facility of this type is beyond the currently authorized project.

⁶ Appendix 6 Tip 314 Seattle Building Code Requirements for Existing Buildings

The Courthouse is a facility with unique occupancy and use. Several current Courthouse tenants such as Work Release, and the FMD Shops would not fit well into currently available typical triple A office lease space in the immediate area. Both these current Courthouse tenants would have to be relocated elsewhere, should the County elect to continue these programs. Work Release would be very difficult to site, based on the issues with CCD relocation that stalled the Yesler Redevelopment Project. In addition, transfer of in-custody prisoners into and out of a leased, shared public building would likely be subject to complex negotiations with a landlord.

Leasing would also run contrary to the Real Asset Management Plan (RAMP) which promotes use of County owned buildings. Another issue is the movement of large amounts of County revenue out of the County, i.e. rents paid to landlords vs rents paid back to the County, which would further strain cash flow and already badly underfunded General funds.

6.4 Vacate and Mothball KCCH and Purchase:

In the purchase option the building would be prepared for mothballing, and a new building purchased to replace the Courthouse. Purchase of an existing facility presents challenges some of which are mentioned above. There are no Courthouse buildings readily available nearby the current KCCF for purchase. According to CBRE a national real estate firm, recent purchase prices for triple A office space in Seattle are exceeding \$560 per square foot. Locating and closing a real estate transaction for an appropriate site for such a specialized function is unlikely, especially given the siting restraints required by proximity to the KCCF.

A major disadvantage with this option is the inability of the County to realize the economic value of the Courthouse property if it was mothballed.

If it is determined that the property has economic value it could be monetized to help repay the existing bond debt incurred in the 2005 Courthouse seismic project. The ongoing cost of a mothballed Courthouse would add expense to the operating budget of the County for costs such as security.

6.5 Vacate and Mothball KCCH and Build a Replacement Courthouse on another site

Replacing the Courthouse on another site would have to address high replacement cost, parking requirements, satisfy severely restricted co-location criteria and be sited on currently available property in the local market and preferably located on existing County property. There would be several ways to deliver this type of project: a developer delivered 63-20 lease leaseback transaction such as the Chinook Building, a

GCCM delivery or a Design Bid Build project done under RCW 39.10 Alternative Public Works.

The Goat Hill site immediately adjacent to the King County Correctional Facility could potentially house this type of Facility.

Regardless of the delivery method selected by Council, any replacement project contemplated would have to go through Major Institutional Master Planning process or a Community Development planning process, Master Use Permitting (MUP), Environmental Impact Statement reporting, and other lengthy administrative processes to address demolition and relocation of the Courthouse. Permitting this option is a 5 year process from the start of planning as shown below and in pages 17 - 21 in the report prepared by Clark Design Group.

Site Rezone: Land Use Amendment: PCD Process: Design Procurement: Design: Construction Procurement: Construction	540 -740 Days 365-540 Days 360 days 200 Days 365 Days 365 Days 840 – 1000 days
Mothball Process:	120 Days
Total Duration:	3,155 days or 8.6 Years

This duration assumes no legal challenges and a willing City Council to approved rezoning and land use amendments. There would be two possible locations that could potentially address siting issues regarding proximity to the KCCF: the Goat Hill property or the Admin Building Site.

Cost Opinion: Goat Hill	\$557,352,402,	618,420 GFAC
Admin Building Site	\$976,281,515	1,279,185 GFAC

Timeline for Implementation: 8-10 years

6.6 Demolish the KCCH and replace on site

The Courthouse is the seat of King County Government and a designated historical building with both exterior and interior building features designated as historically significant. Demolition of this facility would be highly controversial and likely legally contested. Lawsuits or injunctions could delay this option by several years.

Rental/Lease cost for temporary location would make this option very expensive including the cost to move everyone to a new location and move them all back into the same site. This option was studied during the CSP project, and rejected as unworkable by the executive project oversight committee at that time.

6.7 Sell KCCH, Construct new KCCH on New Site

Selling the existing Courthouse would be expensive for the County. The marketability and re-use of the Courthouse building is extremely limited due to Historic Landmarked status of the building, HAZMAT issues, lack of any parking, odd floor to floor heights which makes the building very inefficient, access problems on the upper floors, actual construction of the upper floors particularly the old KCCF portion, major code compliance issues, and an uphill battle to obtain a re-zone or change in use, especially given the lack of parking. There is also the impact of the current use of City Hall park, which would affect commercial marketability of a private sector re-use of the Courthouse.

Before any decision is made a full property appraisal should be performed. An appraisal may indicate that the raw land would be worth more than the land with the building.

Cost Opinion:

Goat Hill Admin Building Site \$557,352,402, \$976,281,515 618,420 GFA 1,279,185

GFA

Timeline for Implementation: 8-10 years

6.8 Location and Logistical Constraints

Any review of alternatives must include consideration of the fundamental issues regarding the Courthouse location, occupants and uses, zoning and land use, process duration, market timing and its proximity to other County buildings particularly the King County Correctional Facility (KCCF) and its functions. A fundamental planning criteria for locating a replacement courthouse or moving its functions to a new site is the location itself. Challenges related to the re-location of the Courthouse function to a new site include:

A. Connection to the King County Correction Facility (KCCF) – The Courthouse relocation options are limited particularly due to the need to retain a physical connection to the King County Corrections Facility for in custody trail and arraignment. The cost of transporting prisoners to any new Courthouse site if the KCCF is not directly connected to the courthouse would be very expensive and create a potentially large long term operating expense impact. This operational

model was studied during planning of the Maleng Regional Justice Center (MRJC) where the project team demonstrated the added costs associated with detention not being directly connected to courts, courts not connected to King County Prosecuting Attorney's Office etc. That is the reason those services are co-located together regionally in the MRJC and at other sites. Further examples of colocation of Detention and Justice include Children and Family Justice Center, Oregon; San Diego County, California and Washoe County, Nevada as specific sites used in comparison.

- B. Relocation of Work/Educational Release (WER) is currently located on the 10-11th floors of the Courthouse. If the County decides to continue this service, City zoning rules for work release centers are very restrictive. The County's has a very old agreement with the City for temporary use of 10 & 11 for WER. Currently City legislation allows only 50 beds in a single location and a certain number of miles between each location. The current population is approximately 75 in that facility. This service continues to be extremely difficult to re-site.
- C. Limited Resale Value This building is Historically Landmarked by the King County Landmarks Commission, and needs extensive repair particularly the mechanical, electrical, plumbing (MEP) systems and the exterior envelope should the building continue to house County services over the long term. The courthouse interior layout, size and shape are inefficient and have floor to floor heights that were specifically planned for use as courts and court related activities. According to Clark Design Group these features do not translate well for other types of commercial office, hospitality or residential uses. The market would likely be quite limited. A detailed property appraisal should be conducted, prior to any decision being made. Though it's unlikely that the community is interested in demolishing the historic Courthouse a full appraisal process could address if the property may be more valuable as raw land.
- D. Prior & Recent Investments (Sunk Costs) The Major Maintenance and Reserve Fund has spent (in 2016 inflation adjusted dollars), over \$27M⁷ since 2000 on Major Maintenance on this building. In 2003-2004 the CH Seismic Project spent \$104M to upgrade the structure. In 2007 ESCO projects spent \$3.6m for energy upgrades at the KCCH and KCCF. Current Bond debt on the Courthouse Seismic project stands at \$46.5M. Annual debt service is approximately \$5.6 million through 2025.
- E. Cost of a new Structure A ROM cost opinion prepared by Rider Levett Bucknall for replacement of the same square footage as currently exists in the courthouse is described in Chapter 1 at \$492 per sq. ft. based on recent similar projects including the now cancelled Snohomish County Courthouse. This figure does not include purchase of a site, the cost of the required underground parking

⁷ Appendix 3 Courthouse Major Investments and MMRF Expenditures

structure that would be required for any re-development, demolition and/or mothballing of the existing Courthouse building and other allied costs that would be very significant. In 1998 the Courthouse Seismic Project project team cost opinion of a replacement courthouse located on Goat Hill was \$219M which in 2016 dollars amounts to \$322M. This would not include tunnel or connection costs to the KCCF. Another recent courthouse construction cost example is the GSA managed Federal Courthouse on Stewart Street which is a 600,000 sf high rise. The MACC for this project in 2004 was \$200M, inflated to 2015 would be \$254M. Again, this cost does not include site costs or parking mitigation or design and other allied costs. Greg Smith of Urban Visions spoke in the Government and Accountability Committee hearing on July 12 stating that construction costs are \$600 per sq. ft. in the Pike Place apartment his firm is building near the Pike Place market. Current estimates for three new building alternatives are described below.

F. Site Selection, Major Institution Master Planning, Zoning & Environmental Impact Statement – Any new building construction in this area would trigger site selection zoning and Major Institution Master Planning processes (MIMP) and SEPA determination processes which make the schedule for any new building action longer than a repair/upgrade project with the work currently identified in the King County Courthouse Revitalization Project.

Other siting and zoning risks associated with this type of approach include trying to site the Work Release program if the program was continued, and finding a location for the FMD shops. Re-siting Work Release could be a significant zoning and permit risk similar to the CCD situation with the Yesler Redevelopment. Another limiting regulatory factor is the glide slope ceiling created by Northwest Air Ambulance Service onto the Harborview Parking Structure. This limits heights of buildings on the Goat Hill site, and adjacent sites whose height could potentially impact the aircraft glide slope to the Helipad at Harborview Hospital. These potential impacts on building height are shown in the Clark Design Group report (pg. 24, 25 and 31).

- G. Availability of Land (in vicinity) There is little available land to locate a new Courthouse where a cost effective connection to the existing King County Correctional Facility (KCCF) could be made. One candidate is the property immediately south of the KCCF (called Goat Hill). If the property is to be developed, consideration of future KCCF needs could be integrated for a more comprehensive and efficient planning process. Another is the Administration building site, although this option would need to include approximately 234K sq. ft. in "empty chair" alternative space for existing employees while a new building was constructed.
- H. **Historic and Cultural Importance** Within a five block radius there are numerous projects underway or completed that are restoring and upgrading systems in buildings of the same vintage and cultural importance as the

courthouse. While vacating the Courthouse is technically possible, the historical and cultural considerations are significant.

Logistics - If the County were to build a new building, ideally when the project was complete, staff would relocate from the existing Courthouse into the new building and when relocation was complete repurposing of the old building could occur. This would avoid temporary relocation altogether. These issues were presented in August 1998 to the Courthouse Seismic Project oversight committee. At that time, the committee felt that it was not productive to carry this line of thought beyond comparing the cost of the proposed Seismic Standalone project to a replacement on Goat Hill. And, that it was not cost effective to further compound costs by relocating the occupants, triggering an EIS (to rebuild on the same spot), paying 4-5 years of rent, demolishing the courthouse and then rebuilding it on the same spot and moving the occupants back onto the same site.

7 List of Possible Projects

The primary objective of this project, if initiated by Council would be to perform repairs to the mechanical, electrical, plumbing, exterior window and masonry cladding systems that make up the King County Courthouse Revitalization project. The King County Courthouse Revitalization project would consist of infrastructure repairs to the mechanical distribution systems, electrical distribution systems, lighting, exterior windows and cladding as well as other systems. Included within the project objectives are the following proposed Individual projects⁸:

No.	Scope of Work	Duration	Cost
1	Service, repair or replacement of the main electrical buss ducts through the building	2 years	\$16,283,413
2	Replacement of the domestic water system, storm and sanitary waste systems	4 years	\$13,095,726
3	Repairs of the toilet exhaust systems	1 year	\$435,029
4	Evaluation and replacement of the main chilled and heating water distribution piping as necessary; installation of a condensate drainage system.	4 years	\$24,531,659
5	Repairs to the perimeter induction heating system	3 years	\$3,960,561
6	Dual Duct Variable air Volume conversion to dual duct dual fan system.	3 years	\$40,127,970
7	Replacement of the lighting systems with energy efficient lighting and modern controls	3 years	\$20,295,677
8	Replacement of exterior aluminum windows with thermally efficient historically accurate windows;	4 years	\$37,503,376
9	Adding jury ADA bathrooms and bringing public restrooms up to code	3 years	\$4,485,896
	Subtotal without Seismic Work		\$160,719,307
10	Seismically stabilize and securely attach exterior cladding system	4 years	\$106,521,348

⁸ Clark Design Group report cost opinions July 2016 with project "soft" costs applied

Secondary objectives for the project would include the following:

- Be a partner in an economically, socially, and environmentally sustainable neighborhood
- Promote Equity and Social Justice by maintaining Social Services to taxpayers at the least cost
- Promote Sustainability and Energy Initiatives in the County
- Significantly reduce the cost of long term maintenance
- Extend the life of the facility for the future

7.1 Replacement of Electrical System Main Buss Ducts (East and West), and other electrical system issues.

The electrical power in the building is delivered to the upper floors via two buss ducts, one for the west side of the building, and one for the east side. The buss ducts were installed in the 1967 system upgrade project and have a recommended life cycle of twenty years⁹. This system requires replacement as soon as possible, particularly if the decision is made to remain in the Courthouse for the foreseeable future. A failure of a section of this system would shut down the building for occupancy until repairs could be affected.



Figure 1 4000 amp buss electrical buss duct (East Riser)

"As electrical equipment ages, the insulation inside of it becomes brittle. Any motion or contact with the equipment can cause brittle insulation to break, which allows for electrical arcing (sparking) to occur, which ultimately can lead to explosions and/or fires. (Glumac)¹⁰"

Another problem with the age of this system is the unpredictable nature of the system, and the lack of replacement parts. Electrical contractors, specialty buss duct inspection firms, and engineers are all concerned that any work on this system may cause a system failure which would be impossible to correct or repair for lack of parts. There is currently no redundancy to deliver power to the upper floors of the building.

In addition, the existing electrical rooms are far smaller than required by code consequently safety

clearances for workers are not acceptable. Some rooms are not accessible at all due to

⁹ Department Of Energy Design Life: Standard System Design Life Tables

¹⁰ King County Courthouse Proviso Report Clark Design Group 22 July 2016

interference from ductwork and piping risers (figure 2 and 3 below). Also, there is no Arc Flash warning system in place. Due to this worker risk, no work should occur in this space until clearances are corrected, out of service date equipment is replaced, and adequate labeling and warning systems are in place. A Selective Coordination Study should be performed to insure that coordination exists at all levels from the Service Switchboard down to branch circuit before an Arc Flash study is performed. This study should be performed by a registered electrical engineering firm whose specialty includes the performance of Arc Flash reports.



Figure 2 Access to floor 1A east electrical room by crawling under ductwork, a serious safety hazard and code violation



Figure 3 Access to floor 1A east electrical room (part two) by crawling through an 8" wide space between heating riser pipes. Extracting an injured worker from behind here would be next to impossible.

The existing original 208Y/120V switchboards and panelboards have exceeded their useful life and are currently being partially replaced by an MMRF project currently in the design phase. However, once this MMRF project is completed, more than 40% of these panels and their associated transformers still remain to be replaced.

The recommended scope of work for this project would be to construct new electrical rooms adjacent to the restroom on the east and west sides of the building, install new buss duct risers and buss plugs, and install feeders conduits and wire into the old electrical rooms. This would allow the work to advance without interruption of the existing electrical service. Cutovers from old to new would then be done at night and on weekends to minimize disruption due to power outages.

7.2 Domestic Water System

The Domestic Water system remains a problem and still utilizes some piping dating from the 1929 addition. Approximately 5% of the domestic system water piping is original galvanized piping dating back to 1930. This piping is badly rusted and should be replaced immediately

Other problem noted include missing backflow prevention that should be installed to meet current code. Recirculation lines for heated domestic water lines should be replaced, and balancing valves should be installed. Redundant pipe risers and recirculation dead piping legs should be removed and consolidated. Once circulation and piping problems are eliminated, the main riser supply pumps should be moved up the building to the 9th floor to reduce pump energy use.



Figure 4 Pipe Sample from Courthouse domestic water system

In the 2012 report prepared by FSi Engineers, it was estimated that the Domestic Water system wastes over 179,000 gallons of water per year based on the current plumbing fixtures. The report also noted severe corrosion in piping and stagnant water in dead piping runs has increased the risk of contamination and disease. Water and sewer use rates for this site are

higher than necessary due to an inefficient system. The option of doing nothing would continue ongoing waste, impact on the climate, operating cost and health concerns for employees and the public.

There has been ongoing work on the domestic water system for many years. The 2012, FSI study identified the following problems with the existing domestic water system that included:

- 180,000 gal. per year of wasted water use
- Excessive Energy Use: wasted heating, heat recovery and pumping energy
- Distasteful water.
- Ineffective hot water circulation and supply
- Scalding hazards
- Lack of backflow prevention at contamination sources
- Nearly clogged water mains and branch piping
- Flooding hazards and associated damage to building finishes, records, and building infrastructure (especially for the electrical buss duct)
- Contamination from biohazards

This project would replace the entire system with new piping, water saving fixtures and pumps.

7.2.1 Heat Recovery for Domestic Water System:

Current code requires domestic water heat recovery. The current system lacks this feature. There is potential for recovering heat from the condenser water system to pre heat the domestic hot water. A new heat exchanger should be provided for the domestic hot water system to recover this heat.

7.2.2 Trap Primers

Trap primers for fan coil units are currently emitting foul sewer smell. New trap primers should be installed to replace existing at locations where they are dry and nonperforming.

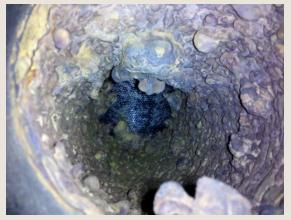
7.2.3 Biohazards

Previous investigations noted above identified numerous dead legs in the existing piping arrangements. As written in the Emerging Infection Diseases journal, stagnant water in uncontrolled distribution systems can be a source for distasteful water and biohazards including coliform bacteria, environmental mycobacteria, Legionella spp, and filamentous fungi. Testing for potable water quality should be done due to the age and condition of the system. All piping should be revised and reconfigured to remove dead leg hazards.

7.2.4 Water Service Mains

The west facing 3" water service main pipe on 3rd Avenue delivering potable water from the City owned pipe in the street are seriously clogged with mineralization and is probably effectively a 1" pipe due to mineralization. The South water connection is a 6" steel pipe installed in 1968 that was replaced from the building to the water meter in 2014 with an 8" line. The City owned line from the meter to the water main in the street remains at 6" and it likely badly clogged with mineralization. This pipe from the meter to the street main should be replaced. This situation should also be reviewed by a Fire Protection engineer to ensure that the system has adequate capacity to support the fire suppression system.

Camera investigations inside the south water supply pipe showed a 6" pipe reduced to a 3" diameter by mineralization. The 3rd Avenue supply pipe, installed in the 1920 era is probably much worse. This section of piping should also be replaced to provide redundant water supply to the Courthouse, particularly in support of the fire sprinkler system.



There is also concern that the water supply to the building may not be adequate particularly for the fire protection system, which relies on water mains for its source of water. Current code requires a large tank to store fire water for this very reason. The revitalization project would restore the 3rd Avenue water connections and add 30,000 gallon tank to provide fire sprinkler water supply.

Figure 5 Camera picture of inside south water main to building similar to the west water main

7.3 Toilet Exhaust System Repairs

This system serves as the exhaust system for toilet rooms for the entire building. There are two systems, one for the east half of the building, and one for the west half of the building. The east half of the system is fully functional and has been balanced with correct air flows. The west side has gaps in the ductwork of several feet in various locations which short circuit the upstream toilet room's air flows. This is a code violation and introduces toilet odors into return air system of the building. This Code violation situation must be corrected. Duct work should be reconnected, pressure tested and then balanced with the rest of the system

7.4 Heating and Chilled Water Piping System and Set Point

As a result of system issues described in other areas of this report, the chilled water system is not operating efficiently and does not provide necessary cooling or occupant comfort due to a high set point temperature. When the set point is maintained at the design temperature, this setting creates condensation on the cooling coils throughout the building which in turn drips from the coils and causes leaking damage to building ceilings and infrastructure throughout the building. The cause of this problem is that the majority of chilled water cooling coils in the building do not have functioning drain pans with drainage piping to capture condensate dripping from the coils. In order to avoid condensation and consequential dripping through ceilings below, the chilled water system temperatures are kept high to avoid dew point condensation on the coils. As a result, the chilled water system in the building is not even close to realizing its full potential. Occupant comfort is compromised, and energy use is much higher than necessary due to fans being operated at higher levels to mitigate the problem. This problem could be corrected by installation of drainage pans and piping on all cooling coils and fan coil units throughout the building.

Chilled water piping is older dating from 1967 and needs to be examined for replacement. Normal useful life for this type and use of pipe is 50 years and several engineers have recommended replacement. The Chilled water piping system should be tested for corrosion, and replaced if necessary. Some sections of the piping do not have any pipe insulation creating further energy waste. Uninsulated sections of pipe should have insulation installed.

The Chillers are in good condition and have 20 to 25 years of remaining life. Cooling Towers, however are aged and should be upgraded or replaced. The Chilled water system conformed to the codes when it was installed. However, if any system upgrades are done, current codes would have to be met. Current code requirements include variable frequency drives for Cooling Tower fan motors. Adding Variable Frequency Drive (VFD) to existing Cooling Tower fans would increase energy efficiency of the towers and lower energy consumption costs. VFDs can stop fan rotating in opposite

direction (due to wind milling effect). VFD's would allow for allow for flexibility in tower automation and performance monitoring.

Chilled Water and Cooling discharge air temperature reset would result in significant energy savings and increased occupant comfort. Chiller Optimization with chiller optimization package software installed and interfaced with existing sequence of operations for chilled water system would dramatically improve the efficiency and function of the chilled water system.

7.4.1 Heating Water Piping Systems

The Heating Generating System was refurbished in 2009. The boilers and pumps on the roof have sufficient remaining life, and meet the current Energy Code except that the Boilers need isolation valves. Large diameter heating hot water piping (8" and 10") rises vertically from the basement in two shafts (East and West) to the boilers located on the roof. The heating piping distribution system inside the building, however, similar to chilled water piping system, is more than 50 years old and should be examined for replacement. Pipe samples should be taken and reviewed by corrosion specialists to determine remaining useful life. Piping replacement for this system is a large and significant scope of work in itself.

7.5 Perimeter Induction Heating System

The interior building perimeter space is conditioned by a system of fan coil units that are provided with hot water heating and chilled water cooling coils. There is a drain pan below most of the fan coils, but not all. Also, where drain pans are in place they are not connected to drainage piping. If the chilled water coils are allowed to use chilled water at the design temperature for the chilled water supply (i.e. below the dew point of the space), water condense on the coils, fill the drain pans and overflow onto the suspended ceiling. Consequently the chiller water set point is set higher than it should be, compromising the entire chiller system. This is overcompensated by running fans at very high output to circulate air. This action wastes significant amounts of energy.

7.6 Dual Duct System, Fan Floor Equipment, Heat Exchangers and Exterior Intakes

The HVAC system includes the Dual Duct Variable Air Volume (DDVAV) system, perimeter HVAC (induction units) the exhaust systems and controls for these systems. The Fan Floor Air plenums, and equipment date back to 1967 and are beyond their useful life. The air plenums leak badly causing pressure loss, which increase fan energy usage. Due to pressure loss in the system the heating supply air temperature is set higher than design. By correcting pressure loss, and reducing the discharge air temperature, considerable energy savings in pump and fan energy would be saved.

The following are some of the issues observed and reported with the systems:

Aged equipment:

- Perimeter system fans: Casings have cracked at the upper scroll to sidewall connection and been welded back in place. Bearings are worn.
- Dual duct system fans: Similar in condition to Perimeter System fans.
- Mechanical Penthouse: All of the plenum walls are beyond their useful life and leak air badly.
- Motors for the induction units should be tested to verify that the windings are in good condition.

Sources of moisture:

 Condensate pans below the dual duct system cooling coils in the mechanical penthouse have overflowed and caused water to appear in the Council Chamber ceiling. A drainage system should be installed on these coils.

There is no cooling provided for the elevator machine rooms. Installation of cooling is recommended by two recent studies done by elevator engineers. Currently the cooling provided for the machine room is insufficient and these rooms overheat during warm weather, and as a result are slowly compromising the electric elevator motor windings and may compromise the elevator control modules if not corrected soon.

The recommended project for this area is total replacement of all Fan Floor equipment, plenums, controls, and associated works.



Figure 6 1965 era Dual Duct Single Fans

7.6.1 Repairs to the Heating and Ventilating (HVAC) System

There are two systems in the building that deliver conditioned air to the occupant spaces; one is the dual duct air system serving in interior spaces of the building footprint, and a second induction air system that serves the perimeter of the building footprint. The existing dual duct air handling system fan equipment located on the fan floor is at the end of its useful life. The system uses far more energy than is required or allowed by current energy code, and produces poor climate control for the occupants. Dual duct single fan systems are no longer allowed by code primarily because they can and do heat and cool simultaneously. The dual duct system does

not conform to current energy code and lacks

any heat recovery system, has very poor pressure control, and uses 100% outside air year round. The Energy Use Index or EUI of this building is very high, more than twice that of similar buildings types in Seattle.

KCCH Energy Use and Cost Data					
Site	Energy Use Index (EUI) (kBTU/SF)				
КССН	115				
US EPA/CBECS Benchmark	93				
Jackson Federal Building	47				
Seattle Courthouse	49				
US Court of Appeals - Nakamura					
Bldg.	37				

Figure 7 Energy Use Index Seattle Courthouses

There has been a significant amount of work done in the Courthouse over the years. As a result, outside air ventilation rates for spaces with large numbers of people may not be sufficient to meet current code requirements. The current design and actual air volumes should be compared to current requirements to ensure the correct amount of outside air is provided

Widespread duct air leakage and pressure loss is occurring throughout the system. All duct work should be pressure tested, repaired and sealed to bring the amount of air loss to at least current industry standards. This would save energy for fan power and may allow lower pressure set points. The duct insulation should be replaced where it has been damaged or is simply missing. Areas with insulation in relatively undisturbed condition may remain as-is.

Lack of automated control dampers on floor return air pathways prevents balanced pressurization and air delivery to the floors. Ad-hoc repair and correction of controls and air handling systems in the building alone may worsen this problem until these dampers are added. Providing automatic Direct Digital Control (DDC) of air volumes entering and leaving each floor would be necessary to allow for a rational sequence of construction and avoid any loss of work accomplished during the earlier phases by work in the later phases. Testing, adjusting, and balancing of the air flow is incomplete and should be totally re-done throughout the building once all improvements have been completed.

The recommended scope of work would include development of conformed as-built drawings, document the leaking ductwork in the system, re-seal ductwork and pressure testing the system. The project would also convert the Single Fan Dual Duct system to a Dual Fan Dual Duct system which would eliminate simultaneous heating and cooling. DDC would be completed on the portion of the system not yet completed and a new

sequence of operation developed and installed. Floor pressure control dampers would be installed. The entire system would be tested, balanced and commissioned.

7.7 Lighting system and controls

Lighting Systems and Lighting Controls are out of date and are the largest consumer of electrical energy. Modern LED lighting could reduce energy consumption by up to 30% creating significant operational savings. Digital lighting controls should be installed for all lighting circuits. Fluorescent fixtures with T-12 lamps should be modified to conform to code mandated requirement for lamps to be T-8 or smaller. To better manage energy consumption Seattle codes require separate metering: for HVAC System, Lighting System, Plug Load System, and Miscellaneous Loads. New metering should be installed to allow better monitoring and control of energy use.

7.8 Aluminum Panel Windows

In 1967, aluminum curtain wall single glazed window systems were installed overtop of historical wood windows. This action covered up existing wood windows and allowed for what was then thought of as a modernization of the courtrooms. Due to age, the existing aluminum window systems have failed over the 50 years they have been in service. The windows are deteriorated and leaking, particularly on the South and West (weather) side of the building and due to the single glazed configuration, sweat on the interior sides of the frames. The leaking around the aluminum curtain wall introduces water into the brick cladding, which then compromises the mortar bond attaching the brick to the building.

Limited, poor quality Insulation in the panel system (less than 1" of poor quality Styrofoam), causes the panels to radiate substantial amounts of energy out of the building creating substantial heat gain in the summer and heat loss during the winter. Poor air sealing of the aluminum window system creates air pressure losses thru the exterior skin, which unbalances the HVAC system, and causes significant fan and heating/cooling plant energy losses.

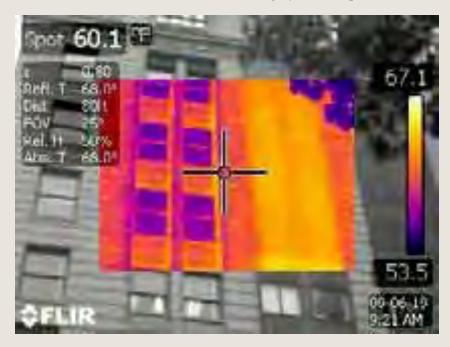


Figure 8 Infrared photo shows heat loss (yellow) through panel section on right compared to high efficiency windows on the left. Outdoor Temp is 53 degrees in this picture.

The projected benefits from the studies performed by McKinstry¹¹ report included the statements of significant savings for electricity and natural gas; the benefits of providing natural daylighting; and reducing pollution from consumption of fossil fuels.

- Annual electrical savings of 1.3 million kWh, and an annual saving of 6,000 Therms of natural gas.
- The use of natural day lighting has the potential for post construction energy savings after installation of perimeter daylighting controls. (NOTE: while this retrofit is possible for energy savings, the payback for installation of perimeter daylighting controls would be quite long, and is not likely to be cost effective from an overall energy savings standpoint).
- Potential for utility incentives and Federal efficiency grants to help defray costs.
- Savings of 1,000 metric tons of CO2
- Creation of 200 local jobs
- Allowing for natural daylight into the building interior promotes healthier work environment.

Replacement of the aluminum curtainwall windows and restoration of the original window system with modern thermally efficient double glazed windows would provide a weather tight, thermally efficient exterior building envelope and provide a design that would restore courtrooms interiors to a historically acceptable approximation of their original 1916 design. New window and glazing systems and exterior wall improvements

¹¹ Appendix 4 Courthouse Window Upgrade

would comply with the requirements of the Seattle Energy Code. The original windows would be restored with historically-appropriate replacement window units.

7.9 Seismic Stabilization

The exterior walls (and some remaining interior partitions) of the Courthouse are constructed of hollow clay tile masonry units which infill between structural columns and the floor plates. On the exterior face of the exterior walls, cladding consists of brick and granite veneer with terra cotta trim. Inside the building, there are partition walls constructed from this same hollow clay tile material. Hollow clay tile assemblies are classified as unreinforced masonry and can be prone to collapse in a strong seismic event. Typically, these types of walls lack mechanical (reinforced) connections to the abutting construction and utilize very weak, gravity type connections.

The exterior walls were subject to previous inspection by architects¹², engineers¹³ and nationally recognized forensic structural engineers¹⁴. Clark's report recommends extensive seismic reinforcement of exterior and interior hollow clay tile walls in order to "mitigate life safety risks associated with unreinforced masonry materials". Clark's report also states "Strong earthquakes can cause the partial or complete collapse of unreinforced masonry walls, endangering both the building occupants and pedestrians nearby who could be exposed to falling masonry debris".

Installation of helical anchors, strong backs and/or carbon fiber wrapping is recommended. Refer to page 290 in the Clark report for detailed description of the risks and solutions presented. This work should be undertaken at the same time as the window replacement work noted in section 7.8 above.

7.10 Code Compliance Issues

7.10.1 Restroom Fixtures

Analysis of current code by Clark indicates that there are insufficient numbers of existing restroom fixtures to meet current code standards for the public restrooms, and insufficient ADA accessible toilets in Jury Assembly rooms. This report recommends that public restroom be renovated to accommodate the code compliant number of fixtures (based on occupancy load), and a unisex ADA compliant toilet room be added to each Jury Room area.

7.11 Fire Suppression System

¹² Rolluda Architects memorandum 12/12/2011

¹³ DCI Engineers memorandum 11/16/2011

¹⁴ Weiss Janney Elstner and Associates memos 7/31/2102 and 8/3/2012

An inspection by licensed Fire Protection engineers was prepared for this report. While the system met code at the time of installation, their report identified several issues that do not meet current code including

- Seismic bracing fasteners for the piping for the system
- Lack of an adequate secondary water supply and/or confirmation of the fire protection water supply main on 3rd Avenue
- Standpipe Pressure Relief Valves and addition standpipe connections
- Other miscellaneous corrections

8 **Projects Cost Opinions**

King County Courthouse Cost Opinions:

System	SubsystemCode	Subsystem Name	Sys	Long Term R tem Cost Opinion	-	ption tegory Total	Syst	Short Term Repa tem Cost Opinion	air Option Category Total	Revitalizat System Cost Opinion	ion Option Category Total
	B1010	Floor Construction	\$	-			\$	-		\$ 2,879,762.00	
	B2010	Exterior Walls	\$	5,780,022.00			\$	-		\$ 19,311,587.00	
	B2011	Exterior Wall Finishes	\$	5,128,684.00			\$	1,900,000.00		\$ -	
	B2020	Exterior Windows	\$	8,087,847.00			\$	840,000.00		\$ 7,986,650.00	
	B2030	Exterior Doors	\$	265,242.00			\$	-		\$ -	
		Clerestory Glazing	\$	-			\$	50,000.00		\$ -	
	B3010	Roof Coverings	\$	945,028.00			\$	-		\$-	
	B3020	Roof Openings	\$	-			\$	-		\$ 54,755.00	
Shell					\$	8,635,394.51		\$	2,790,000.00		\$ 90,736,683.75
	C1010	Partitions Interior	\$	2,946,081.00			\$	-		\$ 4,005,640.00	
	C1020	Doors Fittings	\$	4,060,261.00			\$	-		\$ 48,800.00	
	C1030	Stair	\$	227,342.00			\$	-		\$ 1,317,461.00	
	C2010	Construction Stair	\$	638,276.00			\$	-		\$ 722,400.00	
	C2020	Finishes	\$	42,601.00			\$	-		\$-	
	C3010	Wall Finishes	\$	3,402,098.00			\$	-		\$ 5,843,335.00	
	C3020	Floor Finishes	\$	8,050,244.00			\$	699,000.00		\$ 282,064.00	
	C3030	Ceiling Finishes	\$	4,910,592.00			\$	-		\$ 1,120,021.00	
nteriors					\$	10,374,997.94		\$	699,000.00		\$ 40,036,115.9
	D1010	Elevators and Lifts Elevators	Ś	4,776,747.00	•		Ś	705,000.00	,	\$-	, ,,,,,,,,,,,,,,,,,,,,,,,,,,,,,,,,,,,,,
	D1011	Cab Interiors Plumbing	\$	129,585.00			Ś	-		\$ -	
	D2010	Fixtures Detention	Ś	2,347,795.00			\$	212,000.00		\$ 2,199,798.00	
	D2019	Plumbing Fixtures Domestic	ŝ	786,881.00			\$			\$ 2,199,798.00 \$ -	
	D2020	Water Distribution Sanitary	ې s	3,112,329.00			Ś	- 852,000.00		\$ 6,068,544.00	
	D2020	Waste Rain	¢	780,988.00			¢	0.52,000.00		\$ 0,088,544.00 \$ 71,950.00	
	D2030	Water Drainage	ې د				ې د				
	D2040	Other Plumbing Systems	ç ç	354,398.00			¢ ¢	-		\$ 126,160.00 \$ 126 160.00	
	D3010	Energy Supply	Ş	-			Ş	-		\$ 126,160.00	
	D3020	Heat Generating Systems	\$	26,052.00			\$	-		\$ -	
			Ş	2,093,523.00			Ş	-		\$ 10,844.00	
	D3021	Boilers	Ş	3,685,606.00			Ş	-		\$ -	
	D3030	Cooling Generating Systems	\$	1,871,826.00			Ş	-		\$ 2,792,400.00	
	D3031	Chillers	Ş	4,220,286.00			Ş	-		\$ -	
	D3033	Cooling Towers	\$	3,010,318.00			\$	40,000.00		\$ -	
	D3041	Air Distribution	\$	8,134,900.00			\$	1,420,000.00		\$ 8,355,461.00	
	D3043	Hydronic Distribution	\$	682,026.00			\$	-		\$ -	
	D3044	Hydronic Pumps Heating	\$	669,035.00			\$	-		\$ -	
	D3048	and Cooling Coils Fans	\$	-			\$	-		\$ -	
	D3049	and Air Handling Units	\$	3,345,179.00			\$	1,200,000.00		\$ -	
	D3050	Terminal and Package Units	\$	17,839,974.00			\$	500,000.00		\$ 229,500.00	
	D3060	Controls and Instrumentation	\$	7,179,865.00			\$	937,500.00		\$ 610,347.00	
	D3070	Testing and Balancing	\$	2,601,881.00			\$	568,000.00		\$ 280,355.00	
	D3090	Other HVAC Systems and Equipment					~			¢	
	D4010	Fire Drotection Cariakles Systems	\$	-			\$	-		\$ 2,164,209.00	
	D4010	Fire Protection Sprinkler Systems	\$	2,256,216.00			Ş	-		\$ 299,049.00	
	D4020	Stand-Pipe and Hose Systems	\$	233,895.00			Ş	-		\$ -	
	D4090	Other Fire Protection Systems	\$	-			Ş	-		\$ 702,098.00	
	D5010	Electrical Service and Distribution	\$	9,545,913.00			Ş	3,410,808.00		\$ 2,529,960.00	
	D5015	Uninterruptible Power Supplies	\$	280,899.00			\$	-		\$ -	
	D5020	Lighting and Branch Wiring	\$	10,774,120.00			\$	255,811.00		\$ 6,217,589.00	
	D5030	Comm and Security Systems Fire	\$	2,333,566.00			\$	-		\$ 543,613.00	
	D5031	Alarm Systems	\$	1,609,478.00			\$	-		\$ -	
	D5032	Security	\$	8,183,234.00			\$	672,370.00		\$ -	
	D5090	Other Electrical Systems	\$	1,474,282.00			\$	-		\$ 702,098.00	
Services					\$	44,590,084.54		\$	10,773,489.00		\$ 102,133,652.71
	E1010	Commercial equipment	\$	-			\$	-		\$ 150,000.00	
	E1090	Other Equipment Fixed	\$	-			\$	-		\$ 89,793.00	
	E2010	Furnishings	\$	6,820,268.00			\$	-		\$ 1,563,100.00	
Equipment					\$	2,914,644.47		\$	-		\$ 5,410,970.23
	F2010	Demolition								¢	
			Ş	-			Ş	-		\$ 9,261,349.00	
	F2020	Hazmat	\$	-			\$	-		\$ 375,646.00	
inocial Construction											
special Construction					\$	-		\$	-		\$ 28,923,232.32
	G2020	Parking Lots	\$	5,212.00			\$	-		\$ -	
	G2030	Pedestrian Paving	\$	3,208.00			\$	-		\$ -	
	G3010	Water Supply	\$	14,303.00			\$	-		\$ -	
	G3020	Sanitary Sewer Storm	\$	21,753.00			\$	-		\$ -	
	G3030	Sewer Electrical	\$	44,351.00			\$	-		\$ -	
	G4010	Distribution	\$	120,096.00			\$	-		\$ -	
Sitework					\$	89,283.33		\$			\$ -
					*	03,203.33	1	Ş			· ·
		Total Project Cost Opinion	\$	155,854,306.00		66,604,404.79	\$	14,262,489.00 \$			
Construction Cost				0.43		66,604,404.79		\$	14,262,489.00		
Contingency Contractor Overhead				0.13 0.11		19,981,322.84 17,317,144.59		\$ \$	4,278,747.00 3,708,247.00		
Project Soft Cost				0.33		51,951,433.78		\$	11,124,741.00		
						155,854,306.00		Ś			

9 Risk Assessment and Risk Mitigation

Risk and Mitigation strategies are divided into six categories. In section 8.1 the report describes risk that could affect users of the building: employees, tenants, building service workers, contractors and other who could potentially be impacted by existing conditions in the building. Section 8.2 then goes on to describe project specific risks associated with delivery of a revitalization project. In section 8.3 the report discusses best practices for risk associated with contracting and best practices for allocation risk in construction contracts. Risks associated with procurement are described in Section 8.4 including recommended mitigation strategies. Project risk mitigation strategies are explained in section 8.5 and in section 8.6 phasing recommendation are explained. Due to time constraints, all of these risk sections are based on a premise of revitalization; i.e. that the County would decide implement some or all of a proposed work scope for a revitalization project.

Risk of catastrophic system failure is used as a weighted criteria in the ranking of tasks in the project prioritization section. System importance has been ranked by the Building Services Section and is also used to develop priorities for the tasks.

9.1 Ranking of Hazards and Risk

Any discussion of risk in the King County Courthouse should focus on the current existing condition and immediate risks to workers health and safety and to building operation. There are several existing risk situations in the building that merit immediate action to correct. They are as follows:

9.1.1 Electrical Room Access East Riser shaft Floor 2

Access to the electrical room E213A on the east side of the building is severely restricted by ductwork, riser pipes, and narrow room size. Access to this electrical room is performed by crawling under ductwork, squeezing through heating and chilled water pipe risers in a space less than 8" wide, and then into an electrical room which is only 32" wide. If a worker were injured in this space, emergency extraction would be very difficult. Once inside the electrical room, high voltage equipment placed in a very narrow room, lack of Arc Flash warning labels, and inadequate safety clearances combine to create a significant hazard that requires correction immediately.

Confined space entry procedures should be implemented immediately until this is resolved.

Adjacent room E213 should be demolished and consolidated into a code compliant electrical room. A man door could then be installed from corridor C200E. This action would resolve this issue temporarily.

9.1.2 Fire Safing of floor and wall penetrations

Fire safing of penetrations in the existing floors and walls created by past installations should be accomplished immediately. This is a fire risk that could be easily mitigated at relatively low cost.

9.1.3 Potential for electrical explosion or fire

There are locations in the building where pipe leaks from several different piping systems could potentially combine with the potential for explosion or fire from water contacting the buss ducts. If the existing energized buss ducts were to get wet, there is a risk of explosion and/or fire. Modern buss duct installations have water dams at the floor edge of the openings that the ducts penetrate. The intent of the dam is that in a flood, the dam holds back water from wetting the buss duct itself. An example of this particular hazard was illustrated in the Yesler Building explosion several years ago. In this case the buss duct became wet and shorted across the phases. The resulting damage was substantial, and any employees in the area would have been seriously injured or worse.

9.1.4 Potential for water damage to Motor Control Centers

There are also locations in the building where large heating and cooling water piping is located overtop motor controls centers that control line voltage that operates pumps for the heating and cooling systems. If these pipes and fittings were to leak, operation and control of the heating and cooling pumps could be lost and the heating and cooling system would be inoperable. There should be water protection (shrouds) installed overtop these controllers or the motor controls should be relocated and converted to Variable Frequency Drive (VFD) control in a safer location.

9.1.5 Fire Suppression System Water Supply

In 2013 the County replaced the south water main to the building after discovering that the line was badly mineralized and flow was greatly reduced as a result of the mineralization. The line was replaced from the water meter in the alleyway into the pressure reducing station, which was also completely re-built.

The portion of the line from the water meter to the City main is original and should be investigated and confirmed as adequate for the fire protection water supply. The 3" main from the west side of the building on 3rd avenue should also be replaced to ensure adequate water supply for fire suppression.

9.2 Project Specific Risk:

The analysis of risk in this Proviso Response is limited to the risk analysis and mitigation strategy development for implementation of the projects contained in this proposed project.

In a project of this nature, risk evolves out of planning and zoning, permitting, procurement and contracting, design, and construction. A Risk Matrix has been developed for these criteria and is attached in Appendix 7 (pg94). The matrix addresses types of risks and proposes strategies for addressing these risks.

The Proviso response does not attempt to develop strategies for mitigating risks to ongoing County operations in the Courthouse due the current state of the building, or providing Continuity of Operations planning and development. Those activities are an Operation planning task separate from mitigating project risk, and are not authorized work scope under the appropriated project. In some cases there is very little than can be mitigated without a replacement action. An example would be the electrical buss ducts, whereby there is no redundant electrical system in the building to provide support should this system fail. A risk analysis and mitigation strategy development is Continuity of Operations issue, and beyond the scope of this response.

There is also a risk profile from the No Action alternative. The No Action alternative contains risks that in addition to those risks listed above, include:

- Explosion or fire risk from the buss ducts
- Risk of contamination in the Domestic water system due to stagnant water in pipe systems.
- Shock and/or arc flash hazard in the electrical rooms that are too small and lack warning labels.
- There is a risk of masonry falling from the exterior of the building in a major seismic event.
- Risk of non-structural hazards to occupants inside the building in a major seismic event.
- Force Protection risk. The Courthouse is vulnerable and needs to be better protected.
- Fire stopping and smoke barrier separation improvements

9.3 Risk Allocation

In 2004/5 the Courthouse Seismic Project construction bids were received and were 43% higher than the engineers' estimate and the then adopted MACC of \$43M. As a result of the bids received, Rider Hunt Levett & Bailey were retained at that time to provide Independent Constructability and Estimate Reviews focusing on detailed cost comparisons, evaluation of estimates and bids, cost effectiveness of the design and options for future project delivery actions.

One of the lessons learned from the Rider Hunt Levett and Bailey evaluation regarding the initially over budget bid result was attributed to additional costs associated with placing un-quantifiable risk on the Contractor's through a hard bid public sector project delivery processes. During the CSP project, the County and the design and management team increased the Contractor's risk in the areas of hazardous material management, responsibility for as-built conditions, insurance requirements and liquidated damages.

A successful project methodology should allocate risk to the party best suited to manage the risk. This project recommends that as-built drawings should be prepared by the Owner, Hazardous materials should be removed prior to construction, and a project wrap up type of insurance be implemented to save significant money during implementation.

9.4 **Project Complexity:**

A another lesson learned from the cost overrun of the 2004 CSP project was a variety of factors including project history and the major renovation of an existing, occupied, historic structure combined to create an extremely complex construction project. During CSP, the design and management team's attempts to mitigate the inconvenience this project imposed on the building's tenants and neighboring properties resulted in a complex sequencing and phasing plan, restrictions on noise, work hours and building access. As additional scope was added to the original core seismic project, the contract documentation also increased in complexity with the final bid package consisting of six separate specification volumes and five different sets of drawings.

A more rational approach would be to limit work to one wing from basement to roof, so that the project can be isolated from other occupants, and allow the contractor better access. In addition, access to the work must be provided, during regular work hours, and without limiting noise restrictions. This should be accomplished through relocation of tenants, and operating agreements with noise sensitive tenants.

9.5 Risk Mitigation Strategies

In order to keep costs at a minimum, it is important to quantify risk to bidders and to mitigate or transfer risk from the Contractor to the party best suited (and able) to bear the risk.

- 1. Simplify the project; including scope, phasing and contract documentation. Reduce phasing to the number of phases to a minimum. This would mean giving one whole quadrant of the building, from basement to roof over to the contractor.
- 2. Consider various alternative project delivery methods that may be more appropriate for this particular project. Project delivery methods that focus on collaboration and teamwork, rather than confrontation should be used. Use

integrated project delivery and engage construction teams early in the project to ensure constructability is considered throughout design.

- 3. Give the contractor access to more of the building and ease requirements of Division 0 and 1.
- 4. Identify any ambiguities or conflicts within the Construction Documents themselves. Conduct constructability reviews often during design to ensure the bid documents are the most efficient way to build the project and accurately represent the conditions.
- Identify any ambiguities or conflicts between Construction Documents and observed site conditions. This is a large risk and an essential component of the project. <u>A thorough set of as-built drawings must be prepared by the</u> <u>County prior to bid and these as-built drawings must be accurate.</u>
- 6. Review specifications/conditions that add risk to the Contractor with the team and revise to reduce contractor risk.
- Review specification/conditions that could be changed that would result in decrease cost/time (must account for overall costs to project – for example costs to relocate current building occupants).
- 8. Identify how the County could control issues (problems/impacts associated with stakeholders/building occupants) that add risk to Contractor and result in a decrease in costs.
- 9. Engage independent cost estimators to assess whether the project, as designed, can be constructed within the project budget.
- 10. Increase amount of area to be accessed by phase and reduce number of phases (endeavor to give Contractors access to as many floors at a time as possible during the contractor's constructability review)
- 11. Defer maximum amount of civil court caseload to new temporary courts and other county court facilities. Maintain minimal operating courts in the facility to handle criminal cases only that have security connections to the existing KCCF. Consider establishing Civil Court in the Yesler Building for the duration of the work.
- 12. Consider full height vertical phasing and access for work packages whose efficiency is severely impacted by horizontal phasing restrictions.
- 13. King County to provide as-built drawings as Owner furnished information.
- 14. King County to provide the hazardous materials abatement including project design and hazardous material removal.
- 15. Increase competition in sole source specification items such as fire alarm system and direct digital controls.
- 16. Consider King County providing a wrap-around insurance policy for the entire project.
- 17. Allow demolition waste to be removed from upper floors via an external chute.
- 18. Consider dedicating one half-floor for staging, materials storage and contractor space, i.e. fourth or fifth floor and stage up and down from there.
- 19. Reduce number of bid items, alternates and do not ask for unit rates. Unit rate requests are good for the Owner by locking into costs for potential additional work at bid time. Contractors typically would add cost to unit rates when

requested to cover the risk and uncertainty of the scope and amount of potential additional work to be authorized.

20. Maintain contractual responsibility for each trade to one company. Avoid multiple vendors for a single trade.

Due to the specialized nature of this project and its scheduling constraints, the traditional public works low bid project delivery method is not best suited for this procurement and should be avoided. The majority of the construction work in this contract would be performed by specialty subcontractors including masonry restoration, fire sprinkler, fire alarm, mechanical and electrical. The trades required on this project are not those that are typically self-performed by a General Contractor. This project lends itself to separate subcontractor packages that would be managed and coordinated by a General Contractor/Construction Manager.

9.6 Phasing Plan

The following method of phasing the project results from the nature of the work, i.e. is would be easier for the contractor, and consequently less expensive for the County to arrange the work in this sequence. These actions would reduce risk and cost.

- Perform back of the house projects first. These would include, piping replacements, fan floor equipment replacements in areas that *do not* require removal of the occupants.
- Phase the building into East and West zones (1/2 H-wings) for three or four floors at a time
- The central core would be a fifth zone which would need to be phased as necessary with one or a combination of the other four zones
- Access the wings via a centrally located tower crane, if necessary
- Work would proceed from the east quadrants to the west quadrants to take advantage of duplicate mechanical and electrical shafts. Performing the Northeast quadrant first followed by the Northwest quadrant would allow installation of new electrical rooms and buss duct, and addition of restroom fixtures required to meet code.
- Materials would be staged from the loading dock and city park staging areas and accessed through the windows at each floor
- This approach anticipates the loss of a maximum of 10 courtrooms at any one time, compared with 10 courtrooms under a half-floor approach.
- Gives the Contractor full-height access to significant portions of the building at one time. The project is vertical in nature and this approach allows full vertical access to the building.
- Reduction in complexity of the phasing and sequencing plan, and limits the number of mobilization and final clean activities.

- Simplification in number of moves required by the County to complete the project.
- Contractor access and construction impact restricted to one wing of the building at a time.

In 2013, consultants recommended an approach that allows larger, "back-of-house" projects which do not affect daily use of courthouse spaces be performed at one time. This list would include chilled water and heating water piping that is older than 50 Years, replacement of fan floor systems and work in the basement. After "back of house" projects are complete, begin pursuit of work on individual floors. Due to the nature of the work on the floors and the 24/7 nature of many of the County departments, it is not likely this can be accomplished in a cost or time effective manner without relocating departments to another location, and moving them back into the building after work is complete. Approximately 30,000 square feet of space suitable for courthouse functions and relatively close to the courthouse would be required. The Yesler building is the most logical candidate and has been used for this purpose on past projects. Any relocations would require detailed logistics and comprehensive phasing plan that would be developed upon authorization of a project to revitalize the Courthouse.

10 Prioritization of Projects

Prioritization of projects was requested by the Proviso and prepared for the revitalization major tasks listed in this report. The Analytical Hierarchy process was used to rank the tasks relative to one another. The requirement to rank the tasks against each other required use of a methodology that could compare the tasks relative to each other to produce a rank or score for each task.

		P	roject Criteria Table	2			
	Criteria	Most desired or likely					Least Desired or likely
	Life Cycle Cost Analysis	100	80	60	40	20	0
1	Impact on ongoing O and M Costs	Major Impact					Minor Impact
2	Scheduled replacement year	now	5 years	10 years	15 years	20 years	25 years
3	Initial Cost NPV	1M\$					10M\$
4	Timeline for implementation	1-3 years	3 - 5 years	5 - 7 years	7 - 10 years	10 - 12 years	12 - 15 Years
5	System Importance	Life Safety	Occupancy	Program	Functional	Finishes	Cosmetic
6	Operational Needs - Public	Major Impact					No Impact
7	Operational Needs - Secure (Courts)	Major Impact					No Impact
8	Operational Needs - Detention/DAJD	Major Impact					No Impact
9	Risk of Catastrophic Failure	High					Low
10	Funding Options	Voter Approved Levy	Existing Operating Rental Budget	Municipal Leasing Act financed thru 63-20	Developer financed	LTGO Bonds	MMRF Funded

Criteria Table 1

In order to rate the priority of each task relative to the next, a Multi Criteria Analyses methodology was utilized. This methodology produces a weight or priority for each criteria. The Multi Criteria analysis method uses the analytical hierarchy process where each criterion is compared to all other criteria one at a time and ranked relative to the other criteria using a scale of:

- 1 equal importance
- 3 moderate importance
- 5 strong importance
- 7 very strong importance
- 9 Extreme importance.

The outcomes are then processed in a calculation that produces a priority or weight for each criterion (See Criteria Ranking Table below).

Cate	gory	Priority	Rank
1	Impact on ongoing O and M Costs	2.20%	10
2	Scheduled replacement year	4.40%	6
3	Initial Cost NPV	2.50%	7
4	Timeline for implementation	2.20%	9
5	System Importance	19.70%	2
6	Operational Needs – Public	9.50%	5
7	Operational Needs - Secure (Courts)	14.60%	3
8	Operational Needs - Detention/DAJD	30.20%	1
9	Risk of Catastrophic Failure	12.40%	4
10	Funding Options	2.30%	8

Criteria Ranking Table 1

Each proposed task was then scored relative to the developed criteria and a summary score for each project was calculated (See Alternative Ranking Table 1 below).

Alternative #1

Replace Buss Duct

	Criteria			
	Life Cycle Cost Analysis	Weight	Score	Total
1	Impact on ongoing O and M Costs	2.20%	20	0.44
2	Scheduled replacement year	4.40%	100	4.4
3	Initial Cost NPV	2.50%	50	1.25
4	Timeline for implementation	2.20%	80	1.76
5	System Importance	19.70%	90	17.73
6	Operational Needs - Public	9.50%	100	9.5
7	Operational Needs - Secure (Courts)	14.60%	100	14.6
8	Operational Needs - Detention/DAJD	30.20%	100	30.2
9	Risk of Catastrophic Failure	12.40%	80	9.92
10	Funding Options	2.30%	100	2.3
				92.1

Pros

Long term solution

re

permanent fix

Cons

requires floor space footprint from tenants Requires complex contingency planning requires new mechanical shafts disruptive to tenants

Alternative Ranking Table 1

After all projects were scored using this methodology, a Summary Ranking Table was prepared to list the rank or score of each project. Results are shown in Summary Ranking Table 1 below:

	Project	Score	Rank
1	Replace buss duct	92.10	1
2	Replace Domestic Water	65.21	3
3	Repair Toilet Exhaust	34.23	13
4	Replace HCW Pipe	36.98	12
5	Replace HW pipe	38.72	10
6	Fire Protection System	84.84	2
7	Induction Heating System	30.50	14
8	Fan Floor Equipment	60.20	5
9	DDVAV Conversion	58.61	6
10	Aluminum Windows	37.69	11
11	Brick Cladding Attachment	52.21	8
12	DDC Controls Replacement	63.34	4
13	Lighting Replacement	42.18	9
14	ADA Jury Bathrooms	58.42	7

Summary Ranking Table 1

The complete analysis of all projects is contained in Appendix 8.

11 Estimated Timelines

Full implementation of the Courthouse Revitalization project is expected to take 6 years from commencing design procurement to final close out. Construction implementation would commence in year 3 and take 3 years to complete. Since the start date is dependent on Council direction to proceed, the dates shown below are illustrative of duration only and were derived from detailed schedule prepared for the project to revitalize the building.

Planning	Start	Finish	Duration
Pre Design	1/1/2017	7/19/2017	199
Final Design	7/20/2017	1/3/2020	897
Implementation	2/3/2020	12/31/2022	1062
Close out	1/2/2023	2/19/2023	48
			2206

12 Locating As Built Structural Information

In the Proviso, Council requested the status of as built "*structural*" information for the Courthouse. Current "*structural*" information for the Courthouse is located in the drawing archive on floor 3 in the Administration building. Included in this record are the as-built *structural* records drawings from the Courthouse Seismic Project among others. Records are on file for the original construction of the building along with the several additions done to the building, and virtually every project performed in the building. The purpose for the original request for funding was to prepare **conformed as built drawings**, which is a different need altogether.

What the County lacks and needs for the Courthouse is a conformed set of as built drawings for all disciplines combined including, structural, architectural, mechanical and electrical systems. A large, high cost risk and serious concern for the County during any Revitalization project (or portion thereof) is the lack of and need for a <u>conformed set of as-built mechanical, electrical and architectural drawings that incorporates</u> <u>information from all projects completed over the years in the building into one set of as-built documents.</u> While the individual records of each project are on file, there is no conformed set of drawings that combines all these different project records and information together into one set of accurate, up to date and comprehensive set of as-built documents.

This could be a significant effort involving numerous engineers conducting field investigations on site documenting existing conditions and preparing conformed record drawings.

Cost \$2,000,000

13 Historical Significance of the Building

The King County Courthouse in downtown Seattle dates back to 1916, and has been Landmarked by the King County Landmarks Commission (KCLC) as a historically significant building architecturally. If a revitalization project were initiated by the County, all facets of any project should be developed and designed in coordination with and reviewed by the KCLC through their Design Review Board, and if necessary through a full session of the KCLC. That being said, because the courthouse is located in Seattle and there does not exist an interlocal agreement between KCLC and Seattle, the KCLC's recommendations are potentially advisory only.

The building contains historic lobbies and corridors, and 19 historic courtrooms; any work in these areas needs to be carefully considered by the KCLC before proceeding. Unnecessary disruption of the historic fabric of these spaces is to be avoided.

Building improvements proposed in this study shall not impact the existing finishes in the historically significant areas of the interior or the exterior facades of the building without fully addressing historic restoration.

Architectural improvements at the interior are limited to design for interior of replacement window systems that support the historic restoration goal. Thermal improvement to exterior walls would need to follow historic guidelines as well. Any disruption to the historic courtrooms and corridors required for mechanical and electrical improvements would also require careful consideration for historic sensitivity. It is understood that modifications to these areas are to be avoided if at all possible in mechanical and electrical upgrade projects. The project will also need to protect existing historic finishes during construction to prevent any damage.

Proposed architectural improvements at the exterior are limited to the removal of the vertical aluminum windows and their replacement with historically accurate energy efficient windows and glazing systems with more state of the art solar gain rejection properties and thermal transmittance performance from interior to exterior.

Impacts to historical finishes for mechanical solutions would depend on the requirements of the Authority having Jurisdiction to meet compliance with the Seattle Energy Code. Impacts from this work would depend on these requirements and solutions. In some cases full compliance would not be economically possible to meet code, so alternative solutions would need to be developed.

13.1 Historical Designations

The Historic Designation Report dated September 10, 1987 listed the following features of the building:

Building Massing and Height, Third Ave Portico, Fourth Ave Portico, South Entry Courtyard, All windows, All Exterior Doors, Facing materials including brick, granite and terra cotta. Copper entablature, former Jefferson Street lobby, First through ninth floor lobbies.

A 1988 Memorandum of Understanding with Superior Court dated 27th January 1988 listed the following additional features as historically significant:

Judges benches and paneled wainscoting, stations of the clerk, court reporter and bailiff; witness stand; jury box; vestibule; public seating; flooring; and general arrangement of courtrooms.

In 1994 an Amendment to Designation report dated 11/17/94 listed to following features as historically significant:

Portions of the wing corridors on floors one through nine, including

Ninth: east include both the north arm which is open and marble lined, and the south arm which remains open; west; include entire open west corridor, which remains open Seventh/Eighth: include entire wing corridors, which remain intact.

Sixth: west- including the first bay past the cross-corridor door with marble walls, extend boundary back to desk to include transitional space. East: include first bay past cross corridor door with marble walls; extend boundary back to desk to include transitional space.

Fifth: west – no boundary extension proposed, boundary covers all areas with marble finishes east: extend boundary into wing corridors to include public hallway areas.

Fourth: West: extend boundary to south to encompass all marble lined hall areas. Extend boundary to the north down the corridor to point where walls have been removed. East: extend boundaries to end of main hallway to include marble lined bay and the transitional space.

Third: West – extend boundary the length of the wing corridor to include historic marble floors and wall covering.

Second: West – extend boundaries to include entire west wing and other spaces contiguous with corridor.

First: Boundaries clarified to include all spaces presently opening into the corridor

13.2 Historical Designation Impacts to Projects

13.2.1 General Condition impacts on historical designations.

Any discussion of the potential impacts to the historic fabric of the Courthouse includes staging and access for a general contractor construction manager. Access to the work must be provided to the contractor and maintained throughout the project while at the same time eliminating impacts to the historic features of the Courthouse. This includes (but is not limited to) moving workers, materials and equipment through the building efficiently while at the same time protecting the historic features of the Courthouse building.

At the same time any work will require adequate dust protection and work separation partitions to demarcate work areas from areas currently being occupied. Negative air machines can be installed to ensure that dust is evacuated out of the building.

If a tower crane was required to execute the project, it should be located in the south courtyard. This location allows use of alleyway access for deliveries. The south Courtyard also could serve as a material staging area. Demolition debris would be removed by crane or alternatively by service elevator in the building using carts. Debris chutes would be ruled out by specification. Tool and equipment staging would occur on the areas under construction. Most if not all equipment required for the project would be delivered thru the service elevator. Any major pieces of equipment delivered to the Fan Floor would be delivered by crane, or disassembled and delivered via service elevator and re-assembled onsite. Temporary facilities including waste handling would occur through the South courtyard.

Exterior work would be accomplished via scaffolding placed on the exterior of the building, more than likely full height of the building elevations. Scaffolding would probably be covered and would likely remain in place for several years.

13.2.2 Domestic Water System

There are approximately 60 restrooms or restroom pairs in judge's chambers or jury rooms with marble finishes. Of these restrooms/pairs, approximately half of these restrooms have had their domestic water piping run-outs to fixtures (galvanized piping) replaced with copper.

The remaining half of the restrooms has older galvanized domestic water piping still in use behind these marble walls. Because some of the remaining areas are registered as historic, specialists with experience in the removal and replacement of the marble wall finishes to access these last areas of galvanized piping would be required. FMD has successfully remodeled historic designated Jury restrooms; including removing marble finishes and replacing these same marble panels. Similar procedures would be specified to perform the pipe replacement project and ADA restroom upgrade in Jury Assembly restroom and Judges chambers restrooms.

In re-configuring the first ADA jury restrooms, the design required a door located in the historic designated courtroom paneling to be relocated. FMD was able to successfully re-locate a door in the historic courtroom paneling to match existing. This allowed FMD to re-orient the restroom layout so that the ADA restroom access was provided.

Other portions of the domestic water piping system are accessible in stairwells, the basement, in accessible ceilings, or in the east and west mechanical shafts. Work in these areas would not impact the historic features of the Courthouse. Public restrooms have ceramic tile wall finishes that are not historical and can be removed to facilitate replacement plumbing work.

13.2.3 Evaluation and replacement of the main heating and chilled water distribution piping as necessary

This portion of the project would replace main distribution piping that is more than 50 years old for the following systems:

- condenser water system
- Heating hot water system
- chilled water system

These large diameter pipes run through back of house areas including the basement ceilings, vertical distribution shafts, and throughout the fan floor. What remains to be determined at this time is the amount of horizontal distribution piping that would be replaced on each floor, and the amount of impact to existing ceilings this would require. Most of this piping is located in the acoustical tile ceilings. Acoustic tile ceiling are not historic and are accessible for work.

13.2.4 Repairs to the perimeter induction heating system;

This project would add drainage piping to the perimeter fan coil units drain pans (located in the in the ceilings around the perimeter of the building). The addition of this piping (and drain pans where required) would allow the chilled water system supply temperature set point to be lowered to its correct temperature. Most of these units reside in acoustic tile ceilings that are readily accessible and not designated as historic.

Adding drain piping to the perimeter induction system terminal air units would involve widespread impacts to the acoustic tile ceilings throughout the floors. Due to this impact, it is recommended that at the same time drainage piping is installed, that suspended acoustic tile ceilings be replaced with seismically braced acoustical ceilings generally throughout the building and new LED lighting be installed.

13.2.5 Replacement of the Fan Floor Equipment

Work required to replace the Fan Floor equipment is limited to the 12th floor and above. There is would be no impact to the historical features of the building resulting from this work. Mostly of this work occurs in "back of house" and does not impact any historic feature.

13.2.6 Aluminum Window Replacement

Proposed architectural improvements at the exterior include the replacement of existing Aluminum "strip" energy inefficient windows and glazing systems with more state of the art window systems that closely replicate or match the historic windows utilizing high performance glazing; and improvements to the thermal performance of exterior walls in the locations where windows are scheduled to be replaced where possible.

Exterior metal panels, which were installed over the deteriorating existing windows in the 1960's, would be removed to return the exterior to a state closer to the original design. Provision of energy efficient window systems would approximate in appearance the design of the original windows for historical accuracy. Brick masonry affected would be cleaned, tuck pointed and restored to as close to original form as possible.

One existing window location was reviewed in Courtroom (W742) and in this location it appeared most of the brick exterior remains intact behind these aluminum panels. Brick restoration and window replacement work would occur on scaffolding erected across the exterior of the building.

13.2.7 Interior Improvements

Along with the window replacement, depending on Council direction, the interior of the exterior walls of the building may require placement of strongbacks for attachment of the brick masonry. This will involve removal of interior plaster wall finishes and any fixtures attached to the exterior wall. In historic Courtrooms this will mean removal of bookcases and plaster and replacement of those items.

Replacement of the buss duct will be accomplished by constructing new electrical rooms on each floor that will require a new entry door into a historic corridor. Doors have been successfully introduced into the historic marble corridor walls in the past. This process can be successfully replicated again while at the same time meeting historic restoration requirements.

14 Other Funding Sources

14.1 State of Washington Archaeology and Historic Preservation

The State of Washington Department of Archaeology & Historic Preservation operates the Historic Courthouse Preservation program. In spring of 2005, the Washington State Legislature established the Historic County Courthouse Rehabilitation Grant program. Based on findings from a statewide survey undertaken in 2003, 32 of the state's 39 counties were found to possess courthouses of historic and architectural merit.

Grant funding assists county governments in rehabilitating their historic county courthouses. Together with matching funds raised locally, this money would foster economic development in numerous communities while working to preserve public buildings vital to the architectural and cultural heritage of Washington. To receive funding, all rehabilitation work must meet historic preservation standards known as the U.S. Secretary of the Interior's Standards for the Treatment of Historic Properties.

Application for this project could be made for the 2017-2019 Biennial budget. At this time the County has been awarded a grant of \$132,000 to assist with construction of Jury Room accessible restrooms.

14.2 Energy Grants and Opportunities

The King County Courthouse is one of the County's least efficient facilities, and it is also one of the largest. This is an expensive combination. 2014 total resource costs, including electricity, natural gas, and water/sewer, were ~\$856,223.00. Although the cost of comprehensive renovation exceeds standard energy payback models, there exist opportunities to collaborate with other entities and greatly increase the efficiency of the facility. Here are the primary potential partners that have been identified so far:

- Federal Government (Department of Energy and others)
- Utility service providers who would provide substantial energy and possibly water efficiency grants
- Possible private sector partners

14.2.1 Goals/Objectives

There are several primary goals for collaboration, including:

• Technical assistance during project scoping and design phase

- Project financing assistance, including:
- Grants
- Low cost financing
- Performance contracting
- Proactive media engagement to highlight the community and environmental benefits of the renovation project

14.2.2 Resources

US DOE Office of Energy Efficiency and Renewable Energy

- Submitted letter of request for technical assistance on 2/5/2015
- Received response that support is available
- Waiting for DOE to set-up meeting to identify existing tools, assess resources, and determine next steps
- Utility Conservation Incentives
 - Puget Sound Energy provides natural gas to the facility. Natural gas is the primary heating fuel. Natural gas expenditures at the facility totaled ~\$204,000 in 2014
 - PSE would provide conservation incentives for natural gas efficiency opportunities
 - Seattle City Light provides electricity to the facility. Electricity is used for lighting, HVAC, and plug loads, and is also a lesser heating fuel. Electricity expenditures totaled ~\$705,000 in 2014
 - Seattle City Light would provide conservation incentives for electric efficiency opportunities

14.2.3 Technical Analysis

Creating a resource efficiency budget for this project: An initial assessment of savings concludes the following:

- Using the EPA's Portfolio Manager and Target Finder applications, in order to achieve and EnergyStar score of 90 for the facility type in our region, we would need to obtain 37% annual energy savings.
- For estimating purposes, FMD estimated that the County could also obtain 30% annual water and sewer savings
- Using these parameters and the County's 2014 resource costs for KCCH, the savings would be worth ~\$408,000 annually.
- Using a 5% utility inflation rate and 7.15% nominal discount rate, this annual savings would be worth ~\$8,650,000 over a 30 year measure life

14.2.4 Conclusion:

The value of achieving an EnergyStar score of 90 through our Courthouse remodel, and a corresponding 37% reduction in energy use and 30% reduction in water use, is approximately ~\$8,650,000

- Based on this savings opinion, Seattle City Light could provide a ~\$675,000 conservation grant for electric savings, using 2015 incentive rates
- Based on this savings opinion, Puget Sound Energy could provide a ~\$500,000 conservation grant for natural gas savings, using 2015 incentive rates
- Based on this savings opinion, Seattle Public Utilities could likely provide an incentive for water conservation, but their funding is much more limited and is not estimated at this time.

14.2.5 Alternate Analysis:

If the County is extremely aggressive about conservation and is able to achieve a 70% energy and water/sewer savings, our corresponding annual savings would be ~\$840,000. The present value of this reduction using the above metrics would be ~\$17,750,000

- This would place the EUI (annual energy intensity measured in kBtu/SF) of the redesigned facility at only 27 kBtu/SF, which would give the facility and energy star score of 100 and make the facility the County's most efficient
- Obtaining this level of efficiency may be cost prohibitive and exceed the present value of the savings

14.3 4Culture

4Culture's Landmarks Capital program supports "bricks and mortar" projects that help preserve designated local landmarks all around King County. The program funds design, materials, and labor for rehabilitation projects large and small. Eligible applicants include private owners, businesses, organizations and local governments. Fundable projects would range from \$3,000 to \$30,000.

Although a small contribution in relation to the scale of the problem, money from this grant program could help pay for window upgrades that are needed on the first level.

14.4 Private Investment Options

Any discussion of alternative funding should include a discussion of the use of private sector funding. It is frequently suggested by others that a Lease – Lease back

transaction as authorized under the Municipal Leasing Act would be appropriate for a Courthouse Revitalization project. This type of project financing arrangement is referred to as 63-20 project named after the IRS rule which allows this type of project to be created. The County has completed numerous 63-20 projects including the 9th and Jefferson Building, the Maleng Building, the King Street Center, and the Chinook Building. Note that each of these projects was new, ground up design and construction projects.

Under a "63-20" IRS rule transaction, the Municipal Leasing Act serves as the legal basis for the project transaction whereby a private sector non-profit corporation serves as the "Landlord" of the project and in exchange for improvements to the property, leases the facility back to the County (the Tenant) until such time as the bonds are defeased, at which time the property returns to the County's ownership. The project is created by a three party transaction whereby a nonprofit entity creates a shell corporation that then enters into the following agreements with the County:

- 1. The County signs a ground lease which leases the property to a project specific corporation created for project for the term of the bonds and;
- The County signs a building lease with the project specific corporation to lease the facility from the corporation upon completion of the agreed upon improvements and;
- 3. The corporation signs a development agreement with a developer to construct the facility per the County's requirements.

There are numerous challenges using this approach for a historic remodel of the Courthouse.

14.4.1 Meeting the Market Rate test in a Historic remodel

The Municipal Leasing Act requires the rental rate charged to the tenant upon completion of the project to be equal to or less than "market rate". This means that the total cost of the project including capitalized interest and all project costs when fully financed and amortized over the term of the bonds and calculated as a rental rate must be within the local rental rate for equivalent rental space.

Recent experience has shown meeting the market rate requirement to be a challenge, particularly in historic remodels where there is large amounts of deferred maintenance and overdue system replacements. This is primarily due to the existing condition of the building, the scope of the work necessary to correct these conditions, and the cost of historic remodels required to bring the building up to a current standard that would last the term of the lease and be acceptable to the lessee.

Given the number of stakeholders in this project, the extent of non-compliant code issues existing in the building, and the potential number of concealed non-code compliant conditions within the facility, meeting the market rate criteria could be very difficult from a cost perspective. All this translates into a high cost risk for a Developer to assume under a 63-20, and therefore drives up the price and consequently the rental rate.

Since the Courthouse is so highly specialized in its use and occupancy, it would be difficult to determine equivalent "market rate" for the facility. Local commercial market rate forces outside of the County's control will also impact the market rate equivalent. The amount of AAA office space construction current underway in the area may in fact drive commercial office rents downward going forward from current levels and make the problem more acute.

14.4.2 Substantial Alteration and the scope of work

A remodel of this type would constitute a "Substantial Alteration¹⁵" of the building and trigger code compliance upgrades for systems within the facility as defined under the Seattle Existing Building Code (SEBC). Since this is an interpretive requirement that will ultimately be negotiated with the building official during the design and permitting process, it would be difficult to determine in advance the extent (and therefore cost) of any non-compliant code issues that are currently concealed and which would immediately trigger an upgrade when discovered. This unknown is a high cost risk, which would be difficult to transfer to an third party in a 63-20 scenario.

14.4.3 Controlling the scope of work

If a 63-20 project delivery model was selected for a revitalization project, it will be critically important to limit the scope of work to that which can be accomplished with the appropriated budget. This is not always easy to do, and given the tenant make-up of the building may be a significant challenge for a project in the Courthouse. Past experience has shown that work scope to "renew" the building quickly outstrips the economics of a 63-20 project creating a project where the rental rate exceeds market rate.

This type of project (i.e. Complex Historic Remodel) is not well suited to projects done under a 63-20 financing model. The long term operating risk of the facility is transferred to the Developer, who must rely on old, out dated, and in some cases failing equipment that may or may not function as intended for the duration of the lease. Given the cost to replace and/or upgrade the equipment and systems, it is unlikely that a reasonable solution could be found for the scope of work which would fit within a market rate scenario, and produce an agreeable outcome for the tenant.

¹⁵ Seattle Building Code Requirements for Existing Buildings that undergo Substantial Alterations Tip 314

14.5 Voter Levy

A project specific Levy, similar to the Levy used to create the Children and Family Justice Center is probably the most viable way to accomplish this project, should the County determine that this project is the desired solution. This approach avoids the burden of additional debt service on the General Fund. A voter message of sustainability, environmental stewardship, reduced carbon footprint, and re-use of existing buildings is a sound strategy. A message explaining the very real and urgent need to repair building systems to keep the facility in operation is one that could be understood by and resonate with voters. That type of message also avoids the perception of creating expensive new facilities for civil servants.

Recent experience in Snohomish County has shown that public support for new Courthouses is weak at best. Recent article in the Seattle times caution against asking voters for new construction money for the Courthouse¹⁶.

14.6 Long Term General Obligation (LTGO) debt

Another approach to funding this project could be for the County to issue LTGO debt. The problem with this approach is a lack of revenue to back or service the debt. Since the balance of the General fund is challenged, this approach would place more stress on the fund to service debt payments. Another challenge is the self-imposed debt limit of the County's borrowing capacity.

14.7 Existing County Property Sales

This report was not directed to nor did it proceed with property appraisal or sales evaluations as part of the Proviso response. Should property appraisals or transactions be selected or desired in one form or another, County processes should be followed in appraising property for sale.

Nonetheless, another source of funds for any project that may be contemplated could be sales of existing property. Modern class A office space is selling for \$450 to \$500 per square foot at this writing in the Downtown Business District. Demand for downtown commercial office space is strong in the Seattle marketplace and some publications are predicting the demand to continue for some time, due to expansion of Technology companies, and an influx of people to the region.

Current replacement values stated below are referenced in the MENG Analysis 2014 Facility Condition survey, and represent the cost to construct (in 2014) dollars a facility of similar size and construction type.

¹⁶ Seattle Times Editorial September 15, 2015

14.7.1 Sale of the Courthouse property

One option could be sale of the Courthouse property. This option eliminates the Revitalization scenario, eliminates the need for an "empty chair" while new space is prepared, but results in the need for a new building, either leased or purchased, to house general office, Superior and District Court functions, inmate transfer and holding facilities, and other functions.

Building	Courthouse
GSF	\$568,468
Zoning	DMC 340/240 - 400
Current Replacement	\$266,213,557
Value	

Pros:

Modernize service delivery infrastructure Improves building use and efficiency Eliminates costly revitalization Eliminate the "Sky bridge"

Cons:

Landmark status limits re-use potential Significant deferred maintenance issues Difficult change of use problems with lack of parking for re-use options (hotel/residential) Expensive facility type to re-construct Limited sale potential or revenue

14.7.2 Sale of King Street Center

Another option is the sale of the King Street Center. Brokers have quoted 150 - 200M\$ sale price for this property and high demand for this type of facility in the market.

Building	King Street Center
GSF	450,000
Zoning	PSM 100/100-120
Current Replacement	\$180,494,989
Value	

Pros:

Modern facility with high sales potential Excellent Transit oriented location

Desirable business location **Cons:**

Requires replacement facility or lease back from a new landlord Well maintained Cost to replace

14.7.3 Sale of Admin Building

Another option is the sale of the Admin Building. The existing building does not represent highest and best use for the property which would likely mean demolition and re-development. As this building abuts the DMZ 1 zone added height bonus is available on this site when a Planned Community Development (PCD) is utilized for a County Campus.

Building	Administration Building
GSF	234,243
Zoning	DMC 340/240 - 400
Current Replacement	\$82,453,536
Value	

Pros:

Building is owned by the County Excellent Transit oriented location Desirable business location

Cons:

Substantial deferred maintenance Substantial Hazmat presence Requires "empty chair to replace Requires replacement facility or lease back from a new landlord Replacement cost

14.7.4 Sale of Goat Hill property

Another option would be to sell the Goat Hill property. This property is a key element in the County's downtown property holdings. While the option to sell does exist, probably the best use for the site is for a new building to house County Justice functions, due to it's proximity to the Jail.

Building	Goat Hill property
GSF	28,800
Zoning	DMC 340/240 - 400
Current Replacement	\$14,400,000
Opinion	

Pros: Prime development site

Adjacency to King County Correction Facility for Justice Development

Provides an "Empty Chair" **Cons:** Does not abut DMZ – 1 zone (limits height) FAA glide slope height restriction

14 <u>Recommendations</u>

14.1 Next steps

Next steps for this project should include the development of the following action plans and scopes of work:

- 1. Action to correct the Immediate Life Safety concerns in the building. At the very least Schematic Design should commence for the replacement of the electrical buss duct, followed by a Capital Project Request for funding to commence final design and implementation phases of the buss duct project.
- 2. Development of an interim plan to make system wide repairs necessary to continue operations in the Courthouse for the next 10 years.
- 3. Prepare high level "re-stacking" plans for the building that allow full cost comparisons with a new building scenario.
- 4. Finalize High Level Courthouse Alternatives to:
 - a. Perform immediate life safety repairs only or
 - b. Replace with New or
 - c. Revitalize only
- 5. Initiation of a new project to prepare a campus plan study including
 - a. Development of a Mission statement for County Facilities and
 - b. Development of a Strategic Facility Plan

14.1.1 Mission statement and Strategic Facility Plan

Before any further work is initiated, it will be necessary to understand the future use and needs of the County Agencies involved. Understanding the Agencies needs is a key driver of a Strategic Facility Plan for the Downtown Campus (or the Courthouse). This

process begins with development of a vision statement for the future use of the County properties. This vision statement will drive the development of Agencies operational plans, which will then help to determine the facilities needed to support the vision and operational plans.

Unfortunately the Strategic Planning position in the Facilities Management Division has been eliminated through budget reductions, so any project to develop this Strategic Facility Plan will need to support planning staff, both from FMD and from the Agencies.

14.1.2 High Level Alternatives for the King County Courthouse

The Revitalization project originally contemplated for the Courthouse was developed in response to high backlog deferred and major maintenance costs. The scope was intended to repair mechanical and electrical system infrastructure that is aging and beyond its recommended service life and will be prone to failure in the short and longer term. The scope of work did not contemplate renovation of the interior layout to maximize efficiency, and to address modernization of County functions within the building.

Estimates of Revitalization and Replacement shown in this report from Clark Design Group are large dollar amounts, and until these estimate are combined with estimates to reprogram and restack the interior of the building, renovate Superior Court Arraignment Court, modernize prisoner transfer facilities and other modernizations badly needed, it will be difficult to compare to a Courthouse replacement option directly to a renovation scenario. Without interior space programming to support remodeling planning, it is difficult to determine the added cost to renovate the interior of the building to modernize its use.

In order to complete the comparison and evaluation of a replacement option for the Courthouse, space planning and programming to modernize the interior spaces should be developed, along with supporting cost estimates so that a comprehensive renovation option can be compared along to the Revitalization and Replacement scenarios.

14.1.3 Interim Plan

In the Clark Design Group report scenario for providing a new replacement Courthouse facility time estimates to deliver a finished project are 8 to 10 years (pgs. 16 -21). Given this timeframe it is recommended that certain essential system repairs be conducted to maintain the operations of the building, until such time as a decision can be made to either remain in the building or to leave.

It is recommended that the County implement the short term strategy in this report, with some amendments.

14.1.4 Understanding Property Values

Key to any decision making is recent and accurate property appraisals the represent the best available information as to highest and best use and potential revenue from a sale. Appraisals should be prepared for all properties under consideration for decision making.

15 <u>Appendix 1 MENG Facility Condition Assessment (FCA) Report</u> <u>King County Courthouse</u>

Site Facility	SubsystemCode	Subsystem 2	011_Renewal	PV2011 ObsDe	fPV2012_Renewa	IPV 2012 ObsD	efPV 2013 RenewalPV	2013 ObsDefPV	2014 Renewal	2014 ObsDefp	2015 RenewalP	2015 ObsDefPV	016 RenewalPV	2016 ObsDefPy	2017 Renewal	2017_Obst	efpvv918 Rene	ewalev2018 ObsD	efPV 2019 Re	newalPV 201	9 ObsDefPV	2020 RenewalPV	2020_ObsDefPV	2021 Renewralpy	2021 ObcDe	PV2022 RenewalPV	2022 ObsDef	PV2023_Renewall
ing Co. King Co. ourthouse Site Courthouse	62010	Exterior Walls	5	- 5	- 5	- 5	- 5 -	\$	\$	- 5	s	- 5 -	s .	s .	- \$	- 5	- 5	- 5	- 5	- 5		s -	s -	s .	5	- 5 -	\$	- 5 -
ing Co. King Co. ourthouse Site Courthouse		Exterior Wall Finishes	\$	- \$	- \$	- \$	- s	\$ 4,278,249.00	ş	- \$	\$ 485,131.00	σ. \$ -	\$ -	\$.	- \$	- \$	- \$	- \$	- \$	- \$	6	s -	\$ -	- \$ -	- s	- \$ -	. \$	- \$ -
ing Co. King Co. ourthouse Site Courthouse		Extenor Windows	\$	\$	- \$	\$	\$	\$ 2,004,018.00	s	s	\$	- s -	\$	\$	\$	5	5	- s	- 5	s	6	\$	\$	\$	\$	\$ 6,083,829.00	s s	- \$ -
ing Co. King Co. ourthouse Site Courthouse	B2030	Exterior Doors	s	- 5	- 5	- 5	- 5 -	\$	\$	- 5	s .	- \$ -	\$ -	s ·	- \$	- 5	- 5	- \$	- 5	- 5		s .	\$ -	- s -	- s	- \$ -	5	- \$ 265,242.00
ing Co. King Co. ourthouse Site Courthouse	B3010	Roof Coverings	ŝ	- \$	- \$	- '\$	- s	\$	\$	- \$	s	- \$ -	\$ -	s ·	- \$ 945,028.0	io ŝ	- \$	- \$	- \$	- 5		s -	\$ -	\$ -	\$	- \$ -	s	- \$
ing Co. King Co. ourthouse Site Courthouse	C1010	Partitions	\$	\$	- \$	š	- S	\$	\$	s	5	- \$	\$	\$	\$	s	· \$	- \$	- 5	5		\$ -	\$	\$	s	- \$ -	ŝ	\$ 2.946,081.00
ing Co. King Co. aurthouse Site Courthouse	C1020	Interior Doors	s	- 5	- 5	- \$	- \$ -	\$	\$	- \$	5	- \$ -	s -	\$	- 5	- \$	- s	- 5	- 5	- 5	1	s -	s -	\$ 4,060,261.00	s	- 5 -	5	- s -
ing Co. King Co. ourthouse Site Courthouse	C1030	Fittings	s	- 5	- \$	- \$	- s	\$	s	- \$	s	- s -	\$ -	\$.	- \$	- s	- 5	- \$	- \$ z	27,342.00 \$	þ. 40	s -	s -	- s -	. s	- \$ -	\$	- s -
ling Co. King Co. ourthouse Site Courthouse		Stair Construction	\$	\$	- \$	s	\$	\$	\$	\$	\$	\$	\$	\$	\$	s	\$	\$	- 5	s		\$	\$	\$	\$	- \$	\$	\$
ang Co. King Co. aurthouse Site Courthouse	C2020	Stair Finishes	\$	- 5	- 5	- 5	. s .	ş .	\$	- 5	\$ 24,552.00	o\$ -	s .	\$.	- \$	- 5	- 5	- \$	- 5	- \$	6 - 4	s -	\$ -	- s -	- \$	- \$ -	\$. \$.
ing Co. King Co. ourthouse Site Courthouse	C3010	Wall Finishes	\$	- \$	- \$	- \$	- \$.	\$	ŝ	- \$	ŝ	- \$ -	\$ -	\$.	\$ 3,402,098.0	o s	- \$	- \$	- š	- \$		s -	\$ -	- \$ -	- \$	- \$ -	\$	- 5 -
ing Co. King Co. ourthouse Site Courthouse	C3020	Floor Finishes	\$	\$	- \$	\$	\$ 6,506,281.00	\$	\$	\$ 1,543,963.0	\$	\$	\$	\$	\$	\$	\$	\$	- \$	\$		\$	\$	\$	\$	s .	\$	\$
ing Co. King Co. aurthouse Site Courthouse	C3030	Ceiling Finishes	5	- 5	- 5	- 5	- 5 -	s .	\$	- 5	\$	- 5 -	\$.	\$	5	- 5	- 5	- 5	- 5 4.9	10,592.00 \$		s -	\$ -	s -	5	- 5 -	5	- 5 -
ing Co. King Co. ourthouse Site Courthouse		Elevators and Lifts	s	- 5	- s	- \$	- s -	\$ 1,587,459.00	\$	- 5	\$	- \$ -	\$.	\$	- \$	- 5	- s	- s	- \$	- 5	- s	3,189,294.00	\$ -	- s -	. s	- \$ -	- s	- s
ing Co. King Co. ourthouse Site Courthouse		Elevators Cab Interiors	\$	\$	- \$	\$	\$	\$	\$	\$	\$	- \$ -	\$	\$	\$	\$	\$	- \$	- \$ 1	29,585.00 \$	i :	\$	\$	\$	\$	- \$ -	\$	\$
ing Co. King Co. ourthouse Site Courthouse		Plumbing Fixtures	\$	- \$	- \$	- 5	- s -	\$ 477,362.00	\$	- \$	\$	- \$ -	\$ -	s -	- \$	- \$	- \$	- \$	- 5	- 5		s -	\$ -	- \$ 1.870,433.00	s	- \$ -	\$: \$ -
ing Co. King Co. ourthouse Site Courthouse	D2019	Detention Plumbing Fixtures	ŝ	- \$	- \$ 458,185.	00 \$	- ș	\$	\$	- \$	\$	- \$ -	\$ -	\$.	- \$	- \$	- \$	- \$	- \$	- \$	ы н	s -	\$ -	- \$ -	\$	- \$ -	\$	- 5
ing Co. King Co. ourthouse Site Courthouse	D2020	Domestic Water Distribution	\$	\$	\$	\$	5	\$ 1,918,454.00	\$ 1,193,875.0	o ș	\$	\$	\$	\$	\$	\$	\$	- \$	- \$	5	2	\$ -	\$ -	\$	\$	- \$ -	\$	- \$
ing Co. King Co. ourthouse Site Courthouse	D2030	Sanitary Waste	\$	- 5	- 5	< \$	- 5 -	\$	5	- \$	s .	- \$ -	\$ -	\$	- 5	- \$	- ŝ	- 5	- 5	- 5	4	\$ -	\$ -	\$ 780,968.00	s	- 5 -	5	- s
ing Co. King Co. ourthouse Site: Courthouse		Rain Water Drainage	s	- \$	- s	- \$	- ş	\$	\$	- s	s s	- \$ -	\$ -	\$	- \$	- \$	- \$	- \$	- \$	- \$	e f	ş -	\$ -	- \$ 354,398.00	s	- \$ -	\$	- s -
ing Co. King Co. ourthouse Site Courthouse	D3010	Energy Supply	\$	5	- \$	5	\$	\$	\$	5	\$	\$	\$	\$	s	\$	\$	\$	- \$	s	р	\$	\$	\$	\$	- \$	\$	\$
ing Co. King Co. authouse Site Courthouse		Heat Generating Systems	s	- 5	- 5	- 5	· \$ · ·	\$.	\$	- 5	\$	- \$ -	s .	\$	\$	- 5	- 5	- \$	- 5	- 5	4 ÷ .	\$ -	\$ -	\$.	- s	- 5 -	\$	- \$ -
ang Co. King Co. aurthouse Site Courthouse	109021	Boilers	\$	- \$	- \$	- \$	- \$ · ·	\$	\$	- S	\$	- \$ -	\$ -	\$.	\$ 3,685,606.0	o s	- \$	- \$	- š	- \$	h e	\$ -	\$ -	- \$ -	- \$	- \$ -	ŝ	- \$
ing Co. King Co. ourthouse Site Courthouse		Cooling Generating Systems	\$	\$	\$	\$	\$	\$	\$	\$	\$	\$	\$	\$ 85,019.00	5 S	\$	\$	\$	- \$	\$	8 -	\$	\$	\$	\$	\$	\$	\$
ang Co. King Co. Aurthouse Site Courthouse	D 30 31	Chillers	\$	- \$	- 5	- 5	- s	\$	\$	- \$	\$	- \$ -	\$.	\$	5	- \$	- 5	- 5	- 5	- 5		s -	s -	· s ·	5	- \$ -	5	- 5
ing Co. King Co. aurthouse Site Courthouse	D3033	Cooling Towers	s	- \$	- S	÷ \$. s .	\$	s	- \$	\$	- \$ -	\$ -	\$	- s	- 5	- 5	- \$	- 5	- 5		3,010,318.00	\$ -	- s -	- s	- \$ -	5	- \$
ling Co. King Co. ourthouse Site Courthouse	D3041	Air Distribution	\$	\$	- \$	\$	\$ 2,296,334.00	\$ 2,702,047.00	\$	\$ 3,136,519.0	\$	- \$ -	\$	\$	\$	\$	\$	- \$	- 5	\$	P	\$	\$	\$	\$	- \$ -	\$	\$
ing Co. King Co. Suithouse Site Courthouse		Hydronic Distribution	\$	- 5	- 5	- 5	- š	\$	\$	- \$	\$	- \$ -	\$ -	s -	- \$	- \$	- 5	- \$	- 5 6	82,026.00 \$	41 - A	s .	\$ -	- s -	- s	- \$ -	5	- 5
ing Co. King Co. ourthouse Site Courthouse		Hydronic Pumps	s	- \$	- 5	- 5	- s	\$	\$	- S	\$	- \$ -	s -	\$	- s	- s	- 5	- s	- \$	- \$	- 4	609,035.00	\$ -	s .	s	- \$ -	s	- 5
ng Co. King Co. aurthouse Site Courthouse		Heating and Cooling Colls	5	\$	- \$	\$	- \$	\$	\$	\$	\$	- \$	\$	\$	\$	\$	- \$	- \$	- \$	\$		\$ -	\$	\$	\$	- \$ -	\$	\$
ing Co. King Co. ourthouse Site Courthouse		Fans and Air Handling Units	\$	- \$	- 5	- \$	- \$	\$.	\$	- \$	s .	- \$ -	\$ -	\$	- 5	- \$	- \$	- s	- 5	- \$		3,345,179.00	s -	- s -	- s	- 5 -	\$	· \$
ing Co. King Co. ourthouse Site Courthouse		Terminal and Package Units	\$	- 5	- 5	- \$		\$ 1,125,853.00	5	- \$ 138,051.0	s	- \$ -	\$ 9,862,574.00	\$	5	- 5	- 5	- 5	- 5	- 5		s -	s -	s .	. s	- 5 -	\$	- \$

ling Co. ourthouse Site	King Co. Courthouse	D3060	Controls and Instrumentation	\$	- \$	- \$	- \$		š -	\$ 1,970,243.	.00 \$	- \$	- ș -	\$	- \$ 3,099,666.0	5 S	\$	- \$	- 5	- \$	- \$	- \$	÷ \$	-	\$	\$	- \$	- \$	- \$	- \$
ong Co. ourthouse Site	King Co. Courthouse	D3070	Testing and Balancing	\$	- \$	- 5	- 5		s .	\$ 1,278,969.	00 \$	- \$	- \$ 756,205.00	\$	- s	\$	s	- \$	- 5	- \$	- s	- 5	- 5	-	\$	5	- 5	- 5	- 5	- \$
ling Co. a urthouse Site	King Co. Courthouse	D4010	Fire Protection Sprinkler Systems	\$	- 5	- 5	- 5		s -	s	- 5	- 5	. 5	5	- 5	\$	5	- 5	- \$	- 5	- 5	- 5	- 5		5	\$	- 5	- 5	- \$	- 5
ting Co. Nurthouse Site	King Co. Courthouse	D4020	Stand-Pipe and Hose Systems	s	- s	- \$	- 5	-	\$ -	5	- s	- \$. 5 .	5	- 5	\$	ş	- s	- \$	- \$	- \$	- 5	- \$ 2	33,895.00	6	s.	- s	- \$	- \$	- \$ -
ting Co. ourthouse Site	King Co. Courthouse	D5010	Electrical Service and Distribution	s	s	- 5	s		\$ 2,296,334.00	s	- 5	- 5	- S -	s	s	\$ 7,249,579.00	s	\$	s	- \$	s	s	- \$	1	ŝ	s	s	- \$	- s	- \$
ling Co. ourthouse Site	King Co. Courthouse	D5015	Uninterruptible Power Supplies	\$	- 5	- 5	- s		s -	5	. s	- 5	- s -	\$	- s	\$	s	- \$	- 5	- 5	- 5	- 5	- \$ 1	60,568.00	s	\$	- 5	- \$	- 5	- 5
ling Co. ourthouse Site	King Co. Courthouse	D5020	Lighting and Branch Wiring	s	. 5	s	- 5		s -	s	. s	- s	. \$	s	- 5	\$ 543,719.00	5	5	5	- s	\$ 10,230,401.0	xo s	5	-	s	s	s	- 5	- S.	- \$
	King Co.	D5030	Low Voltage Communication and Security Systems	\$	- 5	- 5	- 5	-	\$ -	\$. s	- \$		5	. s	\$	\$	- \$	- \$	- \$	- 5	- 5	- \$		5	5	- 5	- \$	- \$	- \$
ling Co. ourthouse Site	King Co. Courthouse	D5031	Fire Alarm Systems	\$	- \$	- \$	- 5		s -	\$. \$	- 5	- 5 -	\$	- s	\$	ş	- ș.	- \$	- \$	- 5	- 5	÷ \$	-	s ·	s	- \$	- \$ 1,609,47	78.00 \$	- 5 -
ling Co. ourthouse Site	King Co. Courthouse	D5032	Security	\$	- 5	. s	- 5		s -	\$ 1,513,980.	00 \$ 1,601,645	00 \$. s .	5	- 3		5	- 5	- 5	- s	- \$ 1,454,990,8	10 \$	- 5	- 1	5	5	- 5	- 5	- 5	- 3 -
ling Co. nurthouse Site	King Co. Courthouse	05090	Other Electrical Systems	\$	\$	- 5	. \$		\$.	\$	5	- \$	- s -	s	. 5	\$	\$	- \$	\$	- \$	\$	\$	\$	-	\$	\$	s	- \$ 1,474,2	82.00 \$	- 5
ling Co. Aurthouse Site	King Co. Courthouse	E2010	Fixed Furnishings	\$	s	- 5	5		s -	s	5	- \$	- \$ -	\$. 5	\$	5	s	- s	- \$	- \$ 6,820,268.0	io s	- S	-	\$	s	s	- 5	- 5	- \$ -
authorice Site	King Co. Courthouse Infrastructure	G2020	Parking Lots	s	- 5	- s	s		\$ -	s	- 5	- 5	\$	s	- s	\$	s	- \$	- \$	- 5	\$ 5,212.0	10. \$	· s		s .	s	s	- 5	- 5	- \$
ting Co.	King Co.	G2030	Pedestrian Paving	\$	- \$	- 5	. \$		s -	s	- \$	- \$	- s -	s	. s	\$	\$ 3,208.	no s	- \$	- 5	- 5	- \$	- \$	-	\$	\$	- s	- 5		- \$ -
ting Co.	King Co.	G3010	Water Supply	\$. s	- 5	. 5		s -	\$	- 5	- 5		5	- 5	\$	5	- \$	- 5	- \$	- \$	- 5	- \$		s	. s	- \$	- \$ 14.3	3.00 \$	- 5 -
ting Co.	Glassie	G3020	Sanitary Sewer	\$	\$	- 5	s		s -	5	- 5	- 5	- s -	s	- ś	\$	s	\$	5	5	- \$	- \$	\$		\$	s.	\$	- 5	- 5	- \$ 21,753.00
ting Co.	King Co.	G3030	Storm Sewer	s	- \$	- 5	- s		s .	s	- 5	- 5	- s -	\$	- s	- s	\$	- \$	- \$	- s	- \$	- s	- \$	-	s	5	- 5	- \$ 44.3	51.00 S	- 5
ting Co.	King Co.	G4010	Electrical Distribution	5	- s	- 5	. 5		\$ -	\$. s	- 5		5	- 5	5	5	- \$	- 5	- \$	- 5	- 5	- 5	-	\$	\$ 120,096.	xo \$	- 5	- 5	- 5

oo Page

s	- \$	\$	- \$	- 5	\$ 5,780,022.0	1.1	- \$	š.	\$	ŝ	- \$	\$	- \$	\$:fPV2031_RenewalP S	\$	- 5 -	\$	- \$	ŝ	- 5	\$	- Ś.	\$	J
	- 5	- 5	- 5	- s	- 5	s	- 5	- 5	- 5	\$	- 5	\$	- \$ 364,311.00	5	\$	\$		s	\$	\$	- 5	- 5	\$	- 5	t
\$	- \$	- S	- 5	- s	\$	- \$	- \$	- s	- 5 -	\$	- \$ -	\$	- 5 -	5	- 5	- \$	- 5 -	5	- \$.	s	- \$	- 5	- \$	- \$	1
	- 5	- 5	- \$	- \$	5	s	. 5	5	- 5	s	- 5 -	\$	- 5	s	- 5	- \$	- š -	ś	5	\$	- 5	- \$	- \$	5	Ì
	- \$	- \$	- \$	- 5	- 5	- 5	- 5	- 5	- 5 -	\$	- \$ -	\$	- 5 -	5	- s -	- 5	- 5 -	5	- 5 -	s	- 5	- 5	- \$	- 5	Ţ
	- \$	- 5	- s.	- s	- 5	- s	- ś	- 5	- 5 -	s.	- 5 -	\$	- s -	s	- s -	- S.	- 5 -	5	- 5	s	- \$	ŝ	- 5	- 5	1
\$	- \$	- \$	- 5	- \$	- 5	- 5	- \$	- 5	- 5	\$	- \$ -	5	- 5	\$	- 5	. 5	- 5 -	\$	\$	\$	- 5	- 5	- 5	- 5	
	- \$	- \$	- \$	- s	- \$	- \$	- \$	- s	- \$	s	- \$ -	ŝ	- \$ -	s	- \$	- ś.	- \$ -	s	- 5 -	s	- \$	- S	- \$	- 5	4
	- \$	- \$	- \$	- \$	- \$	- \$	- \$	- \$	- 5 -	s	- 5 -	\$	- 5 -	\$	- 5	- s	- 5 -	\$	- \$ 638,276.00	\$	- \$	- \$	- \$	- 5	-
5	- \$	- 5	- \$	- 5	- 5	- 5	- 5	- 5	- 5	5	- \$ -	5	- 5 -	5	- \$ 18,049.00	o s	- 5 -	5	- s -	5	- 5	- 5	- \$	- 5	1
s	- \$	- 5	- \$	- s	\$	- s	- s	- s	- \$	\$	- \$ -	\$	- \$	s	. s	- s		\$	- s -	\$	- \$	\$	\$	\$	-
	- \$	- \$	\$	- s	- 5	\$	- \$	- \$	- 5 -	\$	- \$ -	\$	\$ -	\$	- 5	\$	- \$ -	\$	- s -	\$	- \$	- \$	\$	\$	1
s	- \$	- S	- \$	- s	- s	- 5	- \$	- s	- š -	s	- \$ -	\$	- \$	\$	- s	- \$	- s -	\$	- 5' -	s	- \$	- š	- \$	- \$	-
	- \$	- \$	- \$	- \$	5	- s	- 5	- \$	- \$	\$	- \$ -	\$	5	s	- S	- 5	- \$ -	s	- \$	\$	- \$	- \$	- 5	5	-
	- \$	- \$	- \$	- \$	- 5	- 5	- 5	- 5	- 5	\$	- 5 -	5	- \$ -	5	- 5	- 5	- 5 -	5	- 5 -	5	- \$	- 5	- 5	- 5	-
	- \$	s	- \$	- S	\$	\$	- \$	\$	- \$	\$	- \$ -	\$	\$	\$	- s	\$	- 5 -	ś	\$	\$	- \$	\$	\$	\$	1
	- \$	- \$	- \$	- \$	- \$	\$	- \$	\$	- \$	\$	- \$ -	\$	\$ -	5	- 5	\$	\$ 318,696.00	\$	- \$ -	\$	- \$	\$	- \$	- \$	-
	- \$	- \$	- \$	- \$	- \$	- \$	- \$	- \$	- \$	\$	- \$ -	\$	- \$ -	\$	- 5	- \$	- \$ -	5	- 5 -	\$	- \$	- \$	- \$	- \$	1
1	- \$	- \$	- \$	- s	. \$	- 5	- \$	- 5	- \$	s	- \$ -	\$	- 5 -	s	- S	- s	- \$ -	\$	- s -	\$	- \$	- \$	- \$	- \$	-
	- \$	- \$	- \$	- \$	- 5	- \$	- 5	- \$	- \$	\$	- \$ -	\$	- 5 -	\$	- s	- s	- \$ -	5	- 5 -	\$	- \$	- \$	- \$	- \$	1
	- \$	\$	- \$	\$	- \$	- \$	Ś	- \$	- \$	\$	- \$	\$	- \$	\$. s	\$	- \$	\$	- \$ 26.052.00	ŝ	- s.	- \$	\$	- \$	1
	- \$	\$	- \$	- \$	- \$	\$	- \$	- \$	- \$ 2,093,523.00	\$	\$	\$	- \$ -	\$	- 5	\$	- \$ -	\$	\$	\$	- \$	\$	\$	\$	1
5	- \$	- \$	- \$	- s	- S	- \$	- \$	- s	- 5	s	- \$ -	\$	- \$ -	\$	- 5	- \$	- \$ -	\$	- \$	s	- \$	- S	- \$	- \$	1
	- 5	- \$	- \$	- \$	- 5	- 5	- 5	- \$	- \$ 1,786,807.00	s	- \$ -	\$	- 5 -	\$	- 5	- \$	- \$ -	\$	- \$ ·	\$	- \$	- 5	- \$	- S	-
5	- \$	- \$	- \$	- 5	- \$	- 5	- 5	- \$	- \$	\$	- \$ 4,220,286.00	\$	- 5 -	\$	- 5	- \$	- 5 -	5	- \$ -	s	- 5	- \$	- 5	- \$	1
	- \$	- 5	- \$	· \$	- 5	- S	- š	- 3	- 8 -	ŝ	\$	\$	- S -	\$	- 5	- S	- 5	5	- S -	ŝ	- \$	ŝ	5	5	1
				- \$	-		- \$	1	- 5		- \$ -				- 5		- \$					- \$	- \$	- \$	1
_	-	- \$	1	- 5	- \$	- \$	-	-	- \$ -	-		1		1.000	- \$	1.0					- \$	- 5	- \$	- \$	1
-	- \$		- \$			- 5	-		_				-		- S		- 5 -	-		\$	- \$	- \$		- \$	-
			- \$		- 5				- 5 -						- 5		-					- 5	- 5	- 5	-
	- \$		- \$		- \$	\$	- \$	\$	- \$		- \$ -		\$ -			- s	-	\$	\$.	\$	- \$	\$	\$	\$	1
\$	- 5	\$	- \$	- 5	5	*	- 5	\$	- 5	\$	- \$	\$	\$	\$. \$	- 5	- 5 -	\$	*	\$	- 5	- \$	\$	- 5	- \$

\$ -	\$
\$ -	\$
\$ -	s
\$ -	s
\$ -	5
s	s
	s
\$ -	s
\$ -	\$
\$ -	\$
s - s -	\$
\$ -	5
\$ -	s
	s
	-
\$ -	\$
\$	\$
5 -	\$
\$ -	\$
\$ -	s
s -	\$
\$	\$
	5
	-
\$ -	s
\$ -	\$
\$ -	\$
\$	5
\$ -	\$
s -	s
4	\$
\$	s
\$ 8,713,496.00	\$

s	- \$	5	- \$.	\$	- 5	- 5	-	5	- \$	- \$	- 5	- \$	- \$	- 5	5	- \$	- 5	- 5	- \$	- 5	- 5	- 5	- 5	- 5	- 5
\$	- \$	5	- 5	\$	- 5	- 5	-	5	5	- 5	- \$	- 5	- 5	\$ 566,707.00	5	· s	- 5	- 5	- \$		- 5	- 5	\$	- \$	- 5
ŝ	- \$	s	- \$	s	- s	- \$		ś	s	- s	- s	- \$	- s	- \$ · ·	s	. s	- s	- \$	- \$	- 5	- \$	- \$	\$	\$ 2,256,216.0	o s
s	- \$	- 5	- \$ -	\$	- 5	- 5		\$	- s	- 5	- 5	- \$	- \$	- 5 -	5	- s	- \$	- \$	- \$	- \$	- \$	- \$	s	- \$	\$
\$	- \$	\$	- 5	\$	- 5	- 5		s	- \$	- 5	- 5	- \$	- 5	- 5 -	\$	- 5	- 5	- 5	- 5	- \$	- 5	- s.	- s	- 5	- \$
s	- \$	s	- s	s	- s	- 5		s	- s	- s	- s	- 5	- s	- ś -	s	- s	- \$	- s	- s	- 5	- S	- 5	s	- \$ 120,331.0	o s
\$	- 5	s	- s -	s	- \$	- s	-	ŝ	- s	- s	- \$	- s	- s	- 5	s	- s	- 5	- \$	- ś	- 5	- \$	- 5	s	- 5	- s
\$	- \$	5	\$ 2,333,566.00	\$	- 5	\$		\$	5	- 5	- \$	- 5	- 5	- 5	5	5	. \$	- S	- \$	5	- 5	- 5	5	- 5	5
\$	- \$	\$	- s	ş	- 5	- 5		s	- s	- 5	5	- s	- \$	- s -	s	- s	- 5	- 5	- 5	- 5	- \$	- 5	s	- 5	s
\$	- \$ 1,321,599.0	s	- 5	\$	- 5	- 5		5	. s	- 5	- 5	- \$ 1.200.437.0	o s	- 5	\$	- 5	- 5	- 5	- 5	- 5	- 5	- \$ 1,090,363.0	s	- 5	- 5
5	- \$	\$	- s -	\$	- \$	- \$	1	\$	\$	- \$	- \$	- \$	5	- 5	\$	· \$	\$	- 5	- 5	- \$	- 5	- \$	\$	- \$	- 5
\$	- \$	\$	- \$	\$	- \$	\$		\$	\$	- \$	- \$	- \$	\$	\$	\$	- s	- \$	- \$	- \$	- \$	- \$	- \$	\$	- \$	\$
\$	- \$	\$	- 5 -	s	- 5	- \$		ŝ	- s	- \$	- \$	- \$	- \$	- 5 -	\$	· \$	- \$	- \$	- \$	- \$	- \$	- \$	s	- \$	- \$
\$	- \$	\$	- \$ -	\$	- 5	- \$	-	s	- s	- \$	- \$	- \$	- \$	- \$ -	\$	- \$	- \$	- \$	- \$	- \$	- \$	- \$	- s	- \$	- s
\$	- 5	\$	- 5 -	\$	- 5	- 5	-	\$	- 5	- 5	- 5	- 5	- 5	- 5	\$	- s	- 5	- 5	- 5	- 5	- 5	- 5	5	- 5	- 5
\$	- \$	\$	- 5	\$	- 5	- 5		s	\$	- \$	- \$	- \$	5	- s	\$	- 5	- s	5	- 5	- s	- \$	- 5	5	5	5
s	- \$	\$	- 5	\$	- \$	- \$	-	\$	\$	- \$	- \$	- \$	- \$	- 8 -	\$	- 5	- \$	- \$	- \$	- \$	- 5	- \$	\$	- \$	- s
s	- 5	s	- 5 -	s	- s	- 5		s	. s	- s	- s	- s	- s	- ś .	5	- s	- s	- \$. s	- 5	- 5	- s	- s	- s	- s



2015-16 Ordinance 18239 Section 41 Proviso P5 Response

71 | P a g e

16 Appendix 2 Historic Designations

KCCH Designation Report Amendment 11/17/94



Amendment to designation

King County Cultural Resources Division Parks, Planning and Resources Department Arts Commission Landmarks Commission Smith Tower Building 506 Second Avenue, Room 1115 Scattle, Washington 98104 (206) 296-7580 V/IDD 296-7580

KING COUNTY LANDMARKS AND HERITAGE COMMISSION

DESIGNATION REPORT KING COUNTY COURTHOUSE

SUMMARY

The King County Landmarks and Heritage Commission expanded the interior features of significance in the King County Courthouse to include portions of the wing corridors on floors one through nine, and stipulated that if in the course of future restoration/rehabilitation projects corridors which are not presently public are reopened as public corridors and connect into the designated corridors, that these will be treated as features of significance.

Property Description: C.D. Boren's Addition, Block 33, Lots 1-8

Property Location: 516 Third Avenue, Seattle, WA.

Owner: King County, Department of Facilities Management

FINAL DESIGNATION DECISION

At its November 17, 1994 meeting the King County Landmarks and Heritage Commission expanded the interior features of significance to include the following (see Attachment A for specific delineation of bourndary extension):

Ninth: east--include both the north arm which is open and marble-lined, and the south arm which remains open

west: include entire open west wing corridor, which remains open

Seventh/Eighth: include entire wing corridors, which remain intact.

Sixth: west-including the first bay past the cross-corridor door with marble walls; extend boundary back to desk to include transitional space.

east-include first bay past cross-corridor door with marble walls; extend boundary back to desk to include transitional space.

Fifth: west--no boundary extension proposed. Boundary covers all areas with marble finishes.

east-extend boundary into wing corridors to include public hallway areas.



Designation Report King County Courthouse December 1, 1994

> Fourth: west--extend boundary to south to encompass all marble-lined hall areas. Extend boundary to the north down the corridor to point where walls have been removed.

> east-extend boundaries to end of main hallway to include marble lined bay and the transitional space.

Third: west--extend boundary the length of the wing corridor to include historic marble floors and wall covering.

east--extend boundary to include entire open wing corridor.

Second: west--extend boundaries to include entire west wing and other spaces contiguous with the corridor.

First: boundaries clarified to include all spaces presently opening onto the corridor.

Additionally, if in the course of future restoration/rehabilitation projects corridors which are not presently public are reopened and connect into the designated corridors, these will be treated as features of significance as well.

PROTECTION MEASURES

No significant feature (as noted above) may be altered, whether or not a building permit is required, without first obtaining a Certificate of Appropriateness from the Landmarks and Heritage Commission pursuant to the provisions of KCC 20.62.080. The following exclusion is allowed:

In-kind maintenance and repair.

Decision made November 17, 1994.

KING COUNTY LANDMARKS AND HERITAGE COMMISSION

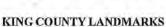
Robert/S. Gruhn, Chair

Date

KING COUNTY AND CITY LANDMARKS LIST

Technical Paper No. 6

King County Historic Preservation Program, Department of Natural Resources and Parks 201 S. Jackson, Suite 700, Seattle, WA 98104 | 206-477-4528 | TTY Relay: 711



Archaeological Site 45-K1-22 Location confidential Designated: 1993

Burton Masonic Hall, 1894 23927 Vashon Highway SW, Vashon Island Designated: 1995

Camp North Bend (Camp Waskowitz), 1935 45509 SE 150th Street, North Bend vicinity Designated: 1992 (Number of buildings: 14)

James W. and Anna Herr Clise Residence/ Willowmoor Farm Historic District 1904-20 Marymoor Park, 6046 Lk. Sammamish Parkway Redmond vicinity Designated: 1982

Colvos Store, 1923 123rd Ave. SW and Cove Road, Vashon Island Designated: 1987

Walter Cooper Dairy Farm, 1925 5703 208th Ave NE, Redmond vicinity Designated: 2013

Dockton Store and Post Office, 1908 25908 99th Avenue SW, Vashon Island Designated: 1992

Dougherty Farmstead, 1888 26526 NE Cherry Valley Road, Duvall vicinity Designated: 1983 Elliott Farm, 1911 (demolished 2008) 14207 Maple Valley Highway, Renton vicinity Designated: 1990

Fall City Hop Shed, 1888 Fall City River Front Park, Fall City Designated: 1982

Fall City Masonic Hall, 1895 33700 SE 43rd Street, Fall City Designated: 1994

Fuller Store, 1884 19603 Vashon Highway SW, Vashon Island Designated: 2013

Harrington-Beall Greenhouse Historic District c. 1885-1902 18527-31 Beall Road, Vashon Island Designated: 1994 (Number of buildings; 84) (The District also includes the Beall Family House and the Harrington Log House.)

Hjertoos Farm, 1907-1910 31523 NE 40th, Carnation vicinity Designated: 1986

Issaquab Sportsman's Club, 1937 23600 SE Evans Street Designated: 1997

Jovita Land Company Model Home – Corbett House, 1908 4600 S 364th Street, Federal Way vicinity Designated: 2003

King County and Local Landmarks List Page 2 of 8

King County Courthouse, 1916/1931 Third & James, Seattle Designated: 1987

Krain Tavern, 1916 39929 264th Avenue SE, Enumelaw vicinity Designated: 2011

Lagesson Homestead, 1880s 20201 SE 216th Street, Maple Valley vicinity Designated: 1986

Lisabeula School, 1925 22029 Wax Orchard Road SE, Vashon Island Designated: 2011

August Lovegren House, 1904 8612 310th Avenue SE, Preston Designated: 1994

Maple Valley School, 1910 23015 SE 216th, Maple Valley vicinity Designated: 1994

Marjesira Inn, 1906 25134 Vashon Highway SW, Vashon Island Designated: 1994

Englebert Matt Dairy Farm, 1923 1818 Redmond-Fall City Road SE, Fall City Designated; 2013

McKibben-Corliss House, 1927 33509 SE 43th Place, Fall City Designated: 2003

Thomas McNair House, 1884 22915 107th Avenue SW, Vashon Island Designated: 1993

Charles and Minnie Moore House, 1905 4338 – 338th Place SE, Fall City Designated; 2003

Murray and Rosa Morgan House 4505 So. 376th Street, Pacific vicinity Designated: 2010 Mukai Agricultural Complex, 1926 18005-18017 107th Avenue SW, Vashon Island Designated: 1993

Aaron Neely House, 1894 12303 Auburn-Black Diamond Road Auburn vicinity Designated: 1982

Aaron Neely/Hori Furo (bathhouse), 1930 (Hori Bathhouse-Japanese) 12303 Auburn-Black Diamond Road Auburn vicinity Designated: 1996

Neighbor-Bennett House, 1904 4317 337th Place SE, Fall City Designated: 1996

N.E. and Matilda Nelson Log House, 1896 17605 N 182nd Ave NE, Woodinville vicinity Designated: 2010

Gunnar T. Olson House, 1912 20015 NE 50th, Redmond vicinity Designated: 1985

Matilde and Olof Olson Farm, 1907-1909 24206 SE 216th Street, Maple Valley vicinity Designated: 1991

Pacific Coast Coal Company Offices, c. 1927 18825 SE Maple Valley Hwy, Maple Valley vicinity Designated: 1993

Captain Thomas W. Phillips House, 1925 11312 SW 232nd Street, Vashon Island Designated: 1992

Platt Dairy Farm, 1906 25530 NE 138th Street, Snoqualmie Valley Designated: 2007

Prescott-Harshman House, 1904 33429 Redmond-Fall City Road, Fall City Designated: 1984

King County and Local Landmarks List Page 3 of 8

Quaale Log House, 1907 10101 W. Snoqualmie Valley Road NE Snoqualmie Valley Designated: 1990

Red Brick Road/James Mattson Road, 1901 196th Ave. NE between Union Hill Road and 55th Place NE, Redmond vicinity Designated: 1983

Reinig Road/Sycamore Corridor, 1929 Between 396th Drive SE and SE 79th Street Snoqualmie vicinity Designated: 1982

Reynolds Farm and Indian Agency, c. 1870 16816 SE 384th, Auburn vicinity Designated: 1985

Eric Gustav Sanders House, 1912 5516 S 277th Street, Auburn vicinity Designated: 1985

Schwartz-Bell House, 1930 20233 81st Avenue SW, Vashon Island Designated: 1996

Town of Selleck Historic District, 1908-39 E. of Maple Valley, North of Enumclaw Designated: 1987 (Number of buildings: 18)

Snoqualmie Falls Lumber Company Power Plant, 1917-1929 38800 SE Mill Pond Road, Snoqualmie vicinity Designated: 2005

Sutherland's Grocery and Filling Station, 1931/1934 34051 Military Road South, Auburn vicinity Designated: 2002

Smith-Baldwin House (Fern Cove), 1912 Cedarhurst Road, Vashon Island Designated: 1995 Hilmar and Selma Steen House, 1910 10924 SW Cove Road, Vashon Island Designated: 1996

Tahoma High School, 1926/1938 24415 SE 216th Way, Maple Valley vicinity Designated: 2001

Vashon Odd Fellows Hall, 1912 19704 Vashon Highway SW, Vashon Island Designated: 1985

Vashon Hardware Store, 1890/1935 17601 Vashon Highway SW, Vashon Island Designated: 1986

Vincent Schoolhouse, 1905 8001 W Snoqualmie Valley Road NE Snoqualmie Valley Designated: 1986

WPA Park Buildings, 1939-40 Designated: 1984

> White Center Fieldhouse, 1940 1321 SW 102nd Street, White Center

Preston Activity Center, 1939 8625 310th Avenue SE, Preston

KING COUNTY BRIDGES

Baring Bridge, 1930 NE Index Creek Road, Baring vicinity Designated: 1999

Foss River Bridge, 1951 Foss River Road, Skykomish vicinity Designated: 2004

Fourteenth Avenue South Bridge, 1930 Duwamish River, Tukwila vicinity Designated: 1996

King County and Local Landmarks List Page 4 of 8

Green River Gorge Bridge, 1915 Franklin-Cumberland Road, Black Diamond vicinity Designated: 2004

Judd Creek Bridge, 1953 Vashon Highway SW, Vashon Island Designated: 2004

Meadowbrook Bridge, 1921 Meadowbrook Avenue, Snoqualmie Valley Designated: 1997

Miller River Bridge, 1922 Old Cascade Scenic Highway, Skykomish vicinity Designated: 1999

Mt. Si Bridge, 1904/1955 (demolished 2008) Mt. Si Road, North Bend Designated: 1997

Norman Bridge, 1950 (demolished 2004) Middle Fork of Snoqualmie River 428th Avenue SE, North Bend vicinity Designated: 1984

Patton Bridge, 1950 SE Green Valley Road, Auburn vicinity Designated: 2004

Raging River Bridge, 1915 SE 68th Street, Fall City Designated: 1997

Stossel Bridge, 1951 NE Carnation Farm Road, Snoqualmie Valley Designated: 1997

Tolt Bridge, 1922 (demolished 2008) NE Tolt Hill Road, Snoqualmie Valley Designated: 1997

KING COUNTY COMMUNITY LANDMARKS

Fall City Historic Residential District, 1887-1942 Designated: 2002 (Number of buildings: 75)

Ferncliff (Wise Mansion), 1923 10350 SW Cowan Road, Vashon Island Designated: 1982

Hillgrove Cemetery, 1923 200th St. between 15th & 16th St., Burien Designated: 1984

Norman Edson Studio, 1890s 23825 Vashon Hwy SW, Vashon Island -Designated: 1985

Stow-Kelley House, 1931 32905 SE 44th Street, Fall City Designated: 2005

HERITAGE CORRIDORS

Cedarhurst Road-Westside Highway Heritage Corridor, 1891-1936 Vashon Island Designated: 2009

Dockton Road Heritage Corridor, 1907-1964 Vashon Island and Maury Island Designated: 2009

Green Valley Road Heritage Corridor, 1884-1936 Black Diamond vicinity Designated: 2009

Issaquah-Fall City Road Heritage Corridor, 1883-1926 Sammamish Plateau and Snoqualmie Valley Designated: 2009

King County and Local Landmarks List Page 5 of 8

Old Cascade Scenic Highway Heritage Corridor, 1893-1925 Skykomish vicinity Designated: 2009

Osceola Loop Heritage Corridor, 1867-1936 Enumclaw Plateau Designated: 2009

West Snoqualmie River Road Heritage Corridor, 1888-1913 Snoqualmie Valley Designated: 2009

West Snoqualmie Valley-Carnation Farm Road Heritage Corridor, 1890-1936 Snoqualmie Valley Designated: 2009

SUBURBAN CITY LANDMARKS

CITY OF AUBURN

Auburn Masonic Temple, 1924 302-310 E. Main Street, Auburn Designated: 2002

Auburn Post Office, 1937 20 Auburn Avenue NE, Auburn Designated: 2000

Auburn Public Library, 1914 306 Auburn Avenue NE, Auburn Designated: 1995

Mary Olson Farm, 1879 28728 Green River Road S, Auburn Designated: 2000

CITY OF BLACK DIAMOND

Black Diamond Cemetery, c.1880 Cemetery Hill Road, Black Diamond Designated: 2000 Black Diamond Miners' Cabin, c.1882 24311 Morgan Street, Black Diamond Designated: 1995

Luigi and Aurora Pagani House, c.1896 32901 Merino Street, Black Diamond Designated: 2001

CITY OF CARNATION

Commercial Hotel, 1913 31933 W. Rutherford Street, Carnation Designated: 1996

Entwistle House, 1912 32021 Entwistle Street, Carnation Designated: 1994

Tolt IOOF/Eagles Hall, 1895 3940 Tolt Avenue, Carnation Designated: 1994

CITY OF DES MOINES

Des Moines Beach Park Historic District, 1917-1931 Cliff Avenue and 220th Street Designated: 2005

WPA Park Buildings, 1939-40 Des Moines Activity Center 1000 220th Street, Des Moines Designated: 1984

CITY OF ISSAQUAH

Hailstone Feed Store and Gasoline Station, 1941 232 Front Street, Issaquah Designated: 2003

Issaquah Depot (Gilman Station), 1889 50 Rainier Boulevard North, Issaquah Designated: 2003

King County and Local Landmarks List Page 6 of 8

CITY OF KENMORE

Charles Thomsen House, 1927 7330 NE 170th, Kenmore Designated: 1989

Kenmore Community Club, 1929-30 7304 NE 175th Street, Kenmore Designated: 2014

CITY OF KENT

Emil W. Bereiter House, 1907 855 E. Smith Street Designated: 2008

Mill Creek Canyon Earthworks, 1982 742 E. Titus Street Designated; 2008

Saar Pioneer Cemetery, 1873 9100 S. 212th Street Designated: 2010

Mill Creek Historic District, 1904-1962 Clark Avenue to Hazel Avenue; Temperance St to Cedar Street Designated: 2014

CITY OF KIRKLAND

First Church of Christ, Scientist, 1922 NW corner of Market St. and Lake Ave.W Designated: 2000

Peter Kirk Building, c. 1892 620 Market Street Designated: 2003

Kirkland Ferry Clock, 1935 NW corner of Kirkland Avenue and Lake Street Designated: 2014 Kirkland Land & Improvement Company House (Loomis House), 1889 304 8th Avenue West Designated: 2013

Kirkland Womans Club, 1925 407 First Street Designated: 2011

Louis S. Marsh House, 1929 6604 Lake Washington Boulevard Designated: 2014

CITY OF MAPLE VALLEY

Lake Wilderness Lodge, 1950 22500 SE 248^h Street Designated: 1997

CITY OF NEWCASTLE

Newcastle Cemetery, c.1870 SW of 69th Way off 129th Avenue SE Designated: 1982

Pacific Coast Coal Co. House #75, 1870s 7210 138th Avenue S.E. Designated: 1982

Thomas Rouse Road (Community Landmark), 1880 136th SE & 144th Place SE, Newcastle Designated: 1984

CITY OF NORTH BEND

North Bend Historic Commercial District, 1889-1960 Bendigo Blvd. & North Bend Way Designated: 2000 Number of buildings: 17 The District includes the North Bend Theater Masonic Hall, and McGrath Hotel.

King County and Local Landmarks List Page 7 of 8

Tollgate Farmhouse, c.1890 SR 202 (near Boalch Avenue) Designated: 2002

WPA Park Buildings Si View Pool and Activity Center, 1939 Ballarat Street Designated: 1984

CITY OF REDMOND

Brown's Garage, 1920 16389 Redmond Way Designated; 2010

Bill Brown Saloon, 1913 7824 Leary Way Designated: 2010

Haida House Replica No. 4, 1980 7447 159th Place N.E. Designated: 2011

Hutcheson Homestead, 1936 19545 N.E. Redmond Road Designated: 2010

Lodge Hall (Community Landmark), 1903 7875 Leary Way Designated: 2010

Odd Fellows Hall, 1903 7979 Leary Way Designated: 2010

Conrad Olson Farmstead, 1905 18834 N.E.95th Street Designated: 2010

Perrigo House (Community Laudmark) 1909 17325 N.E. 85th Pl., Redmond Designated: 2010

Redmond Cemetery, c. 1890 7000 – 180th Ave. N.E. Designated: 2010 Redmond City Park (Anderson Park), c. 1938 7802 168th Ave. N.E. Designated: 2010

Redmond Methodist Church (Community Landmark), 1908 16540 N.E. 80th Street Designated: 2010

Old Redmond School, 1922 16600 N.E. 80th Street Designated: 2010

Redmond State Bank, 1911 7841 Leary Way Designated: 2010

Justice White House, 1889 7729 Leary Way Designated: 2010

Orson and Emma Wiley House c.1916 16244 Cleveland Street Designated: 2007

CITY OF SAMMAMISH

Jacob and Emma Reard House, 1895 Vicinity of 1705 212th Ave SE Designated; 2011

CITY OF SHORELINE

William E. Boeing House, 1914 The Highlands Designated: 1994

Crawford Store (Godfrey Building), 1922 2411 N.W. 195th Place Designated: 1985

Richmond Masonic Center, 1921-22 753 N 185th Street Designated; 2010

King County and Local Landmarks List Page 8 of 8

Ronald Grade School, 1912/1926 749 N 175th Street Designated: 2008

TOWN OF SKYKOMISH

Skykomish Historic Commercial District, 1893-1936

Railroad Avenue, and 3rd to 6th Streets Designated: 1998 Number of buildings: 12 (The District includes Maloney's Store (designated 1995), Railroad Depot (designated 1996), Skykomish Hotel and Skykomish School (designated 1995).

Skykomish Masonic Hall, 1924 108 Old Cascade Highway Designated: 1996

CITY OF SNOQUALMIE

Snoqualmie Historic Commercial District, 1889-1941 Railroad Avenue, Snoqualmie Designated: 1997 Number of buildings: 20 (The District includes the Snoqualmie Railroad Depot and Independent Order of Odd Fellows Lodge – both designated 1995).

Northern Pacific Railway Steam Rotary Snowplow No. 10, 1907 NW Railway Museum Designated: 1995

Messenger of Peace Chapel Car, 1898 NW Railway Museum Designated: 2009

CITY OF TUKWILA

Delta Masonic Temple, 1927 13034 41st Avenue S, Tukwila Designated: 2014

CITY OF WOODINVILLE

DeYoung House, 1932 14121 N.E. 171st Street Designated: 2010

Hollywood Farm, 1910 14111 NE 145th Street Designated: 1983

Hollywood Schoolhouse, 1912 14810 NE 145th Street Designated: 1992

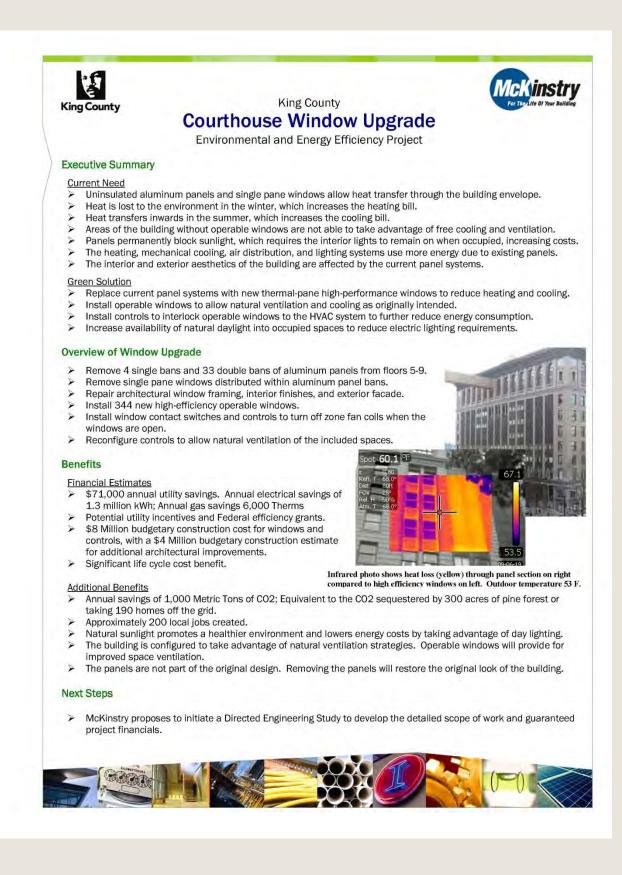
Woodinville School, 1936 17301 133rd Avenue NE Designated: 2001

Revised 1/15

17 <u>Appendix 3 MMRF appropriations 1999 to present and major</u> <u>capital investments from inception</u>

Year	2106 CPI Inflation Calculator US Bure		Statistics calcula ropriated	tor 2016 CPI adjusted Amoun
2000	Project Number and Name Stalactite Walls	<u>Арр</u> \$	250,000.00	\$ 348,774.6
2000	341001 CH Transformer Safety	\$	230,000.00	
2002	341001 CH Hallstonner Safety 341003 Switchgear Safety	\$	50,867.00	\$ 28,609.3 \$ 67,927.1
2003	o ,		25,000.00	
2003	341007 WER Heat Exchanger Electrical Service and Dist	\$ \$		\$ 32,640.7 \$ 731,954.2
2004	342448 electrical Service and Distr.	\$	575,543.00 433,243.00	\$ 731,954.2 \$ 532,926.6
2003	342448 CH Doomestic Water Re-pipe	\$	455,245.00	\$ 203,691.3
		\$		
2006	342455 CH 12th Floor Heat Pump 342440 CH Window Repairs PH 1	Ş ¢	1,916,992.00	\$ 2,358,067.0
2006	342440 CH Window Repairs PH 1 342448 CH Electrical service and Distribution	\$ \$	1,705,000.00	\$ 2,031,757.8 \$ 2,502,093.6
2007		\$	2,099,694.00	
2007	342440 CH Window Repairs PH 1 Construction	ې د	1,993,805.00	\$ 2,310,114.3
	342443 CH 4th and James Sidewalks	\$ \$	632,000.00	\$ 732,264.3
2000	342459 CH Testing and Balancing		358,500.00	\$ 415,374.6
2008	342438 CH Heat Generating Systems	\$ \$	176,327.00	\$ 196,746.4
	342445 CH Domestic Water Re-pipe	\$	100,000.00	\$ 111,580.4
	342459 CH Testing and Balancing	\$	551,200.00	\$ 615,031.3
	342460 CH Floor Finishes	\$	304,400.00	\$ 339,650.8
2009	342440 CH Window Repairs PH 1 Construction	\$	(63,795.00)	\$ (71,436.8
	342445 CH Domestic Water Re-pipe	\$	432,572.00	\$ 484,389.0
	342449 CH Lighting and Branch Wiring	\$	309,149.00	\$ 346,181.4
	342458 CH Controls and Instrumentation	\$	63,414.00	\$ 71,010.2
	342459CH Testing and Balancing	\$	529,204.00	\$ 592,596.3
	342460 CH Floor Finishes	\$	400,000.00	\$ 447,915.2
2010	342440 CH Window Repairs PH 1, 2, 3	\$	59,646.00	\$ 65,713.0
	342445 CH Domestic Water System	\$	147,470.00	\$ 162,470.2
2010	342454 CH Exterior Walls	\$	122,483.00	\$ 134,941.6
	CH Controls and Instrumentation	\$	755,967.00	\$ 832,861.6
	CH Floor Finishes	\$ \$	195,471.00	\$ 215,353.7
2011	342440 CH Window Repairs PH 3	\$	179,434.00	\$ 191,636.4
	342446 CH Plumbing Fixtures	\$	440,480.00	\$ 470,434.8
	342454 CH Exterior Walls Finishes	\$	457,374.00	\$ 488,477.7
	342459 CH Test and Balance	\$	720,653.00	\$ 769,661.0
2012	342440 CH Window Repairs PH 3	\$	770,079.00	\$ 805,773.2
	342446 CH Plumbing Fixtures	\$	382,909.00	\$ 400,657.3
	342454 CH Exterior Walls	\$	630,113.00	\$ 659,319.6
	342459 CH Test and Balance	\$	309,071.00	\$ 323,396.8
2013	1039725 CH DOM Water Dist	\$ \$	646,128.00	\$ 666,316.9
	1116696 CH Floor Finishes	\$	346,641.00	\$ 357,472.1
2014	1121223 CH Panel Replacement	\$	1,661,604.00	\$ 1,686,169.8
	1121961 CH Fire Alarm System	\$	173,715.00	\$ 176,283.2
	1121962 CH Roof Coverings	\$	102,301.00	\$ 103,813.4
	1121968 CH Elevators and Lifts	\$	432,690.00	\$ 439,087.0
	1121986 CH E-607 Carpet Replacement	\$	250,492.00	\$ 254,195.3
	1121960 CH Cooling Towers	\$	100,871.00	\$ 102,362.3
2015	1039665 CH Plumbing Fixtures		(697,708.00)	\$ (708,023.1
	1039691 CH Other HVAC Systems	\$ \$ \$ \$	7,867.00	\$ 7,973.8
	1039747 CH Window Repair	\$	2,049.00	\$ 2,076.8
	1039835 CH Test and Balance	\$	2,013.00	\$ 2,040.3
	1040333 CH Int Doors	\$	12,588.00	\$ 12,758.9
	1114355 CH MEP Study		(27,842.00)	\$ (27,855.2
	1121961 CH Fire Alarm	\$ \$	(173,715.00)	\$ (176,074.2
	1121962 CH Roof Coverings	\$	903,973.00	\$ 916,250.1
	11231968 CH Floor Coverings	\$	6,015.00	\$ 6,096.6
	1124130 CH Exterior Doors	\$	190,045.00	\$ 192,626.0
	1124131 CH Security	\$	68,487.00	\$ 69,417.1
	1124166 CH Terminal and Package Units	\$	1,141,682.00	\$ 1,157,187.5
	1124472 KCCH Revitalization	\$	1,141,082.00	\$ 1,243,411.8
		Total \$	24,577,927.00	\$ 1,243,411.6 \$ 27,434,144.9

18 Appendix 4 Courthouse Window Upgrade



19 Appendix 5 Courthouse Utility Costs

Month	Electricity Use (KWh)	Electricity Cost	Natural Gas Use (Therms)	Natural Gas Cost Water Use (ccf)	r Use (ccf)	Water Cost	Sewer Use (ccf)	Sewer Cost	Refuse Cost	Other Utilities Cost	Total Utility Cost
7/2015	754,916	\$67,595	16,400	\$12,333	1,583	\$10,400	1,042	\$12,340	\$0	\$0	\$102,667
8/2015	694,520	\$62,535	15,134	\$11,525	1,485	2777,88	1,031	\$12,211	\$0	\$0	\$96,049
9/2015	622,202	\$56,032	16,093	\$12,101	1,204	\$7,190	166	\$11,047	\$0	(20)	\$86,370
10/2015	634,553	\$56,863	19,798	\$14,615	1,236	\$6,529	1,000	\$11,865	\$0	50	\$89,872
1/2015	635,721	\$56,353	29,754	\$15,644	1,048	\$5,578	885	\$10,500	\$0	(05)	\$38,076
2015	632,129	\$55,733	32,051	\$16,566	946	\$5,081	827	\$9,827	\$0	(20)	\$87,208
D Total	3,974,041	\$355,112	129,231	\$82,784	7,502	\$44,555	5,715	\$67,792	\$0	\$0	\$550,242
2016	624,200	\$56,084	29,075	\$15,307	992	\$5,391	879	\$10,818	\$0	SO	\$87,600
2016	595,926	\$55,380	24,258	\$13,102	818	\$4,487	678	58,341	\$0	\$0	\$81,310
2016	655,965	\$60,894	24,853	\$13,393	837	\$4,607	671	\$8,258	\$0	(20)	\$87,151
2016	600,820	\$56,080	363	\$839	869	\$4,757	627	S7,727	\$0	(0)	\$69,403
2016	609,914	\$57,653	0	\$0	88	\$482	62	\$768	\$0	\$0	\$58,903
06/2016	305,993	\$28,923	0	S0	0	\$0	0	\$0	\$0	\$0	\$28,923
D Total	3,392,817	\$315,015	78,550	\$42,640	3,604	\$19,723	2,916	\$35,912	\$0	\$0	\$413,290
Srand Total	7 266 947	S670.126	207.780	\$125.424	11.106	\$64.278	8 632	\$103 703	US	US	\$963 532

Utility Use and Cost King County Page 1 of 1

Utility Use and Cost report produced by David Brossard on 07/13/2016 at 9:35 AM

20 <u>Appendix 6 Tip 314 Seattle Building Code Requirements for</u> <u>Existing Buildings that undergo Substantial Alterations</u>





Updated March 23, 2015

Buildings in Seattle that undergo substantial alterations or repairs are subject to the Seattle Existing Building Code (SEBC), which defines and lists the special requirements that apply. This Tip is intended to clarify the definitions of substantial alteration and provide guidance in how Seattle DCI applies SEBC Section 303.

When designing an alteration of an existing building, the building owner and the designer should first determine whether the project will be considered substantial. In many cases, it will be difficult to determine whether or not a project is a substantial alteration. In that case, a presubmittal meeting is advised so Seattle DCI can gather the information it needs to make a determination. If the project is considered a substantial alteration, the next step is for the designer to evaluate the building's structural and life safety systems.

It is important to note that SEBC Section 303.1 does not require a substantially altered building to comply with all of the current code; it requires compliance only with specific sections. This Tip lists those sections and gives some guidance in determining how Seattle DCI will apply them.

For accessibility requirements, refer to SEBC Sections 605, 706, 806, and 906 which treat alterations differently.

Also, note that Section C101.4.7 of the 2012 Seattle Energy Code includes energy efficiency standards for substantial alterations or repairs, only for those projects that meet definitions 1, 2, or 4 (but not 3 or 5) as described below in this Tip. It allows less than full compliance with the prescriptive code when using the component performance method in Section C402.1.3 or the Total Building Performance method in Section C407. There is also an "operating energy alternative" in Section C101.4.7.3, item 4.

Definitions

The five definitions of substantial alterations as listed in SEBC Section 303.1.1 are:

- Repair of a building with a damage ratio of 60 percent or more. (Note: this may not be the same as "repair of extensive damage" noted in Section 305.1.1.)
- Remodeling or additions which substantially extend the useful physical and/or economic life of the building or significant portion of the building, other than typical tenant remodeling.
- 3. A change of a significant portion of a building to an occupancy that is more hazardous than the existing occupancy, based on the combined life and fire risk as determined by the building official. Table 303.1 may be used by the building official as a guideline. A change of tenant does not necessarily constitute a change of occupancy.
- Reoccupancy of a building that has been substantially vacant for more than 24 months in occupancies other than Group R-3.
- 5. A significant increase in the occupant load of an unreinforced masonry building.

Typically Applicable Projects

WWW CRO

Definition 1: Repair of a building with a damage ratio of 60 percent or more

This occurs when the structural system of a building undergoes significant repairs. When severe deterioration of significant portions of a building's structural system is repaired, the work will be considered a substantial alteration. Typical projects which in themselves would **not** be considered extensive or



City of Seattle Department of Construction and Inspections 700 5th Avenue, Suite 2000 P.O. Box 34019 Secritle, WA 98124-4019 (206) 684-8600

Printed on totally chlorine free paper made with 100% post-consumer fibe

SDCI Tip #314—Seattle Building Code Requirements for Existing Buildings...Alterations

substantial include replacement of an exterior stair or repair or replacement of water-damaged beams in a roof structure. See SEBC Section 305 for requirements for damaged buildings.

Definition 2: Extending the useful physical and/or economic life of a building

Extending the useful physical and/or economic life of a building is the trigger most frequently used in determining that a project is a substantial alteration. It is also one of the most difficult to determine, and varles considerably depending on the nature of the work being done and the condition of the building.

Routine maintenance of a building, by itself, will not trigger this requirement. Routine maintenance typically includes items such as painting, reroofing, replacement of light fixtures, or replacement of plumbing fixtures. When routine maintenance has been delayed to the point where the building has suffered significant deterioration and requires expensive restoration, it may be considered a substantial alteration. Routine maintenance combined with some improvement work, such as that performed during condominium conversions, may also be considered a substantial alteration.

There are many ways to look at this definition of substantial alteration. Listed below are some of the criteria that are used most often.

Cost of project. Typical maintenance, repair, or tenant improvement work does not in itself generally constitute a Substantial Alteration. Similarly, typical minor mechanical or lighting system replacement does not in itself constitute a substantial alteration. However, tenant improvements encompassing a significant portion of a building, especially when combined with major mechanical and electrical upgrades, could very likely constitute a substantial alteration, because the sum total of the work 'substantially extends the physical or economic life of the building.' Similarly, where multiple smaller projects are undertaken on one building within a short time frame, Seattle DCI will consider them together when determining whether the sum total of the work constitutes a substantial alteration.

For the typical project, if the cost is high relative to the value of the building, it will be considered a substantial alteration. For example, if a project consists of new carpet, paint, upgrade of light fixtures, new toilets and sinks, a new roof and patching of plaster, and the cost is more than half the value of the building, it would probably be considered a substantial alteration. Even though most of these items alone would only be con-

sidered maintenance, the total amount of work would be great enough to justify a conclusion that the project is a substantial alteration. (The "more than half the value of the building" phrase used here is not intended to be a fixed percentage, but only an example.)

Existing conditions. A careful review of existing conditions is important in determining whether a given proposal will trigger substantial alteration requirements. A relatively new building may undergo a face lift with expensive new finish work and some minor alterations and yet not trigger special requirements, while a very old and poorly maintained building that undergoes a similar project may be viewed as a substantial alteration. There are two reasons for this. One reason is a desire to correct the more serious lifesafety hazards and energy use deficiencies likely to be present in older buildings. The other reason is that the relative cost of the new work in relation to the value of the existing building is higher in the older building. In this case, the ratio of project cost to building value is viewed as being directly related to the extent to which the life of the building is being extended.

Size of project relative to building size and extent of use. Alteration projects vary considerably from total building renovation to renovation of just a portion of a floor; building use varies from fully occupied to completely vacant. It is the particular combination of these two items that becomes important in evaluating whether a project is a substantial alteration. A large new restaurant in a fully occupied high-rise building clearly is not a substantial alteration project. However, a similar project in an older, partially-occupied, threestory building is likely to be a substantial alteration. For example, many older downtown buildings have very limited, if any, use of their upper floors. Renovation of the tenant spaces on the lower floors of such a building, even though of a moderate size and scope relative to building size, may trigger the substantial alteration requirements.

When determining whether a project extends the useful life of a building, Seattle DCI will consider all these factors in combination.

Definition 3: A change to an occupancy that is more hazardous than the existing occupancy

A change to an occupancy that is more hazardous than the existing occupancy is determined by referring to SEBC Table 303.1. Occupancies have been assigned a hazard rating based on factors such as the number of people expected to be present in the building, whether the people are awake, the amount of combustible materials present and likelihood that a fire will occur.

LEGAL DISCLAIMER: This Tip should not be used as a substitute for codes and regulations. The applicant is responsible for compliance with all code and rule requirements, whether or not described in this Tip.

2015-16 Ordinance 18239 Section 41 Proviso P5 Response

page 2

SDCI Tip #314—Seattle Building Code Requirements for Existing Buildings...Alterations

Questions about interpreting this trigger occur when only a portion of a building changes to a higher hazard rating. In those cases the deciding factors are generally the percentage of the building that is changing to the higher-rated hazard, and how significantly the hazard is increased. A small Group B restaurant space (combined rating of 2) that is converted into a Group M retail space (combined rating of 6) in a large building such as a high-rise will generally not trigger the requirements for a substantial alteration because the change in hazard rating affects only a small portion of the building. However, converting a significant portion of a building from a low hazard to a high hazard rating usually will trigger the requirements for a substantial alteration. For example, the conversion of an entire floor of a three-story building from a Group S-1 warehouse (combined rating of 4) into a Group A-3 assembly space (combined rating of 12) would be considered a substantial alteration.

Definition 4: Reoccupancy of a building that has been substantially vacant for more than 24 months in occupancies other than Group R, Division 3

The intent of this provision is to ensure that buildings with low or minimal use are properly retrofitted when they become more fully occupied. A typical example is a multistory mixed-use building with a business on the first floor and vacant second and third floors. An owner who wishes to reoccupy these upper floors will be required to comply with the substantial alteration requirements of SEBC Section 303.

This definition by itself does not trigger energy code requirements for buildings that were constructed to the 2003 or more recent edition of the codes. It is assumed that such recently-constructed buildings are reasonably energy efficient. See Seattle Energy Code (SEC) Section C101.4.7, exception 3.

Definition 5: A significant increase in the occupant load of an unreinforced masonry building

Substantial alteration requirements are triggered when an unreinforced masonry building is changed to a use that will have a significantly higher occupant load, based on SBC Section 1004.

A project that is defined as a substantial alteration primarily due to the seismic retrofitting of a building's unreinforced masonry walls is exempt from the energy code requirements for substantial alterations. See SEC Section C101.4.7, exception 2.

Complying With Substantial Alterations Rules

The intent of SEBC Section 303 is to provide improved structural and fire life safety in addition to improved energy performance for a building that undergoes a substantial alteration. The extent of the improvements required is based on the size and scope of work and the relative hazard that exists. The ability of the design team to assess these items and present proposals that appropriately address them is critical to ensuring a successful resolution to this key SEBC requirement.

When a project has been defined as a substantial alteration, SEBC Section 303 requires that the project be made to conform to the requirements of the following Sections of the Seattle Building Code;

- Section 403 (high rise buildings, when applicable)
- Special requirements for the Fire District found in Section 401, when applicable
- Section 716 (protection of ducts and air-transfer openings)
- Chapter 8 (interior finishes)
- Section 903 (automatic sprinkler systems)
- Chapter 10 (means of egress)
- Chapter 17 (special inspection)

Fire alarms shall be provided as required by the International Fire Code. SEBC Section 303.2 requires evaluation and mitigation of seismic deficiencies. See Director's Rule 5-2004 for specific regulations for unreinforced masonry chimneys.

The 2012 SEBC also requires the entire building to comply with Section C101.4.7 of the 2012 Seattle Energy Code for those projects that meet 'substantial alterations" definitions 1, 2, or 4 (but not 3 or 5). There are important exceptions for landmark buildings, unreinforced masonry buildings, and recently-constructed buildings, as well as situations deemed by the code official to be "Impractical." Several compliance paths are available, as detailed in Section C101.4.7.3 of the Seattle Energy Code:

- Full compliance with prescriptive requirements
- Envelope thermal performance within 20 percent of code
- Total building performance within 15 percent of code
- Operating energy consumption within 20 percent of code

LEGAL DISCLAIMER: This Tip should not be used as a substitute for codes and regulations. The applicant is responsible for compliance with all code and rule requirements, whether or not described in this Tip.

page 3

SDCI Tip #314-Seattle Building Code Requirements for Existing Buildings...Alterations

page 4

It is incumbent upon the design professionals to provide a critical evaluation of the adequacy of the life safety, seismic, and energy systems in the building. The project will be evaluated according to the sections of the SBC, SEBC, and SEC mentioned above. Director's Rule 7-2009 lists approved alternate seismic standards. The evaluation must include a detailed and prioritized list of all items found to be deficient.

Ideally, all items found to be deficient will be corrected. However, in many cases it is recognized that to remedy all deficiencies will impose severe hardships on the building owner. The building code provides Seattle DCI with significant flexibility to resolve specific hardship issues. There are certain methods by which the applicant may seek relief. SEBC Sections 101.11 and 101.12 allow Seattle DCI to modify or waive specific requirements of the code where the applicant demonstrates that those requirements are impractical, and allow the applicant to identify alternative design solutions which will provide equivalent protection.

The determination to modify or waive a code requirement is dependent on the ability of the design team to provide adequate justification for a proposal. Justification may include cost benefit analysis, functional issues, total costs, testing, risk analysis, professional judgment, and redundancies. The more comprehensive and welljustified the applicant's analysis of the issues involved in the project, the more likely the applicant will succeed in obtaining approval for the proposal.

Getting Concept Approval Via a Presubmittal Conference

For many applicants it is desirable to attend a presubmittal conference with the building official to get concept approval of significant code issues prior to applying for a building permit. Concept approval can greatly facilitate the plan review process and can be documented in the form of applicant-generated minutes which will be reviewed and approved by the building official.

The presubmittal conference is an opportunity to present your proposals and appropriate justifications, determine if your project is a substantial alteration, and resolve code issues. See Tip 318, *Building Code Presubmittal/Code Interpretation Conferences*, for more information about pre-submittal conferences. To schedule a presubmittal conference, call the Seattle DCI Applicant Services Center at (206) 684-8850.

Other Considerations

If tenants are displaced during a substantial alteration project, refer to Tip 123, *Seattle's Tenant Relocation Assistance Ordinance* for information about tenant relocation.

Access to Information

Links to electronic versions of Seattle DCI **Tips**, **Director's Rules**, and the **Seattle Municipal Code** are available on our website at **www.seattle.gov/dci**. Paper copies of these documents, as well as additional regulations, are available from our Public Resource Center, located on the 20th floor of Seattle Municipal Tower at 700 Fifth Ave. In downtown Seattle, (206) 684-8467.

LEGAL DISCLAIMER: This Tip should not be used as a substitute for codes and regulations. The applicant is responsible for compliance with all code and rule requirements, whether or not described in this Tip.

21 Appendix 7 Risk Matrix

King County Courthouse Revitalization Project Risk Register Alternative 2 - Repairs/Upgrades/Alterations to the KCCH

Revision History Initial June 23, 2016

		Risk Assessment Definitions		
2010		Cost	Probability	Potential Impact
High	3	> \$1,000,000	> 70%	>6 months
Medium	2	bet. \$200,000 and \$1,000,000	bet. 30% and 70%	3 - 6 months
Low	1	< \$200,000	< 30%	0 - 3 months

Risk Prioritization D	efinitions		
the second s	H)	3 high ratings	
High-Mediu	H-M	2 high ratings and 1 medium rating	
Medium	м	2 medium ratings and 1 high rating, or 3 medium ratings	
Vormounvelne	M-L	2 medium ratings and 1 low rating	
LOW	Û.	1 medium rating and 2 low ratings, or 3 low ratings	

	Type of Mitigation Strategy	
P	Procurement	
D	Design/Planning	
R	Replacement	
PI	Public Involvement	
M	Monitoring	
С	Construction	

	Risk Status	
RI	Risk identified	
PD	Plan being developed	
PE	Plan enacted but effectiveness not yet known	
EE	Plan enacted and effective	
M	Issue mitigated and being monitored	

	1		RISK ASSESSMENT							RISK TRACKING					
				-	Unmit	igated Risk				1				Curren	t Risk
Star = mportant Vatch Level	Risk Number	Initial Unmitigated Risk Identification	Risk Description	Cast	Probability	Delay	Unmitigated Risk Prioritization	Type of Mitigation Strategy	Individual Risk Mitigation Plan	Completed Actions	Next Steps	Risk Status	Cost	Probability	Urgency
	t	Public Involvement	Project will be very interesting to a wide spectrum of the public. Critical that an effective public involvement plan is developed and implemented. King County Landmarks Commission Process	3	3	3	'n	PI	Development and implementation of an effective public involvement plan. Strong coordination between project team and PI team. Conduct Public open house events. Develop a quarterly newsletter. Engage e a PI team to develop a risks mitigation plan. Engage PI team with stakeholders to develop a list of risks. Have PI plan approved by the Oversight Committee. PI plan includes a separate PI risk register.			RI			

Page 1 of 12

			RISK ASSESSMENT							RISK TRACKING					
				11	Unmit	tigated Risk		-	1			1	-	Currer	t Risk
Star = mportant atch Level	Risk Number	Initial Unmitigated Risk Identification	Risk Description	Cost	Probability	Delay	Unmitigated Risk Priorifization	Type of Mitigation Strategy	Individual Risk Mitigation Plan	Completed Actions	Next Steps	Risk Status	Cast	Probability	Urgency
	2	King County Landmarks commission process takes longer than anticipated.	The Landmarks commission process is extended because of multiple updates and rejected designs.	2	1	2	Mit	D/PI	Early and continuous involvement during design process.			RI			
	3	Utilities, other infrastructure inadequate or in very poor condition to service revitalized facility.	Unknown if water (potable and fire), sewer, storm water, data, phone, etc. will need to be upgraded. Off site improvements have not yet been defined. Service entrances for water, fire water systems, electrical, and voice/data, and sewer outflow conditions all are unknown.	3	3	-1-		Ŭ	County has made preliminary Investigations and repair of south potable water main entrance and fond the pipe almost completely blocked. Farly investigation planning should include review of the services entrance conditions, and identify needed sizes of facilities, and any repairs or upgrades required:			RI			
	4	Building stakeholder labor groups working condition changes may delay design and construction.	Replacement of the building systems may cause working conditions to be temporarily outside of the stakeholder labor groups agreed upon level of comfort or service .	1	2	1	L	D	Working with each of the stakeholder labor groups during the planning phase to better understand their operational needs and ensure that these needs are disrupted for as short a time as possible during construction.			RI			
	5	Difficulty of finding adequate lease space for stakeholder group moved from building.	With the current real estate market in Seattle finding an adequate space near the existing courthouse could be difficult and more expensive than planned or budgeted.	2	2	2	M	D	Begin process for identifying needs and securing space during the design phase so that space is available when construction contract awarded.			BI			
	6	Dis-continuity of KC government functions during construction.	With the stakeholder groups being relocated for the phased construction work the chance of interrupted KC government functions increases.	1	2	1	L	D	Work with stakeholder groups and develop contingency plans for uninterrupted communications.		- 	Rj			
	7	Redundant/unused pipe/conduit/ducting	Cost to identify and remove unused and redundant piping, conduit, ducting in building as phased construction proceeds.	2	2	2	M	D	Use of accurate as-built information in the design phase to allow efficient removal of unused piping/conduit/duct during construction.			RJ			
	8	Impact of upgrade on Historic elements of building	Upgrading courthouse to current codes degrades/destroys historical elements and conditions.	1	2	2	M-L	D	Through cataloging of historical elements so that these elements can factor into the design and phasing work.			RI			

Page 2 of 12

			RISK ASSESSMENT							RISK TRACKING					
-				11	Unmit	tigated Risk		-	Ť Ť			1	-	Currer	nt Risk
Star = mportant atch Level	Risk Number	Initial Unmitigated Risk Identification	Risk Description	Cost	Probability	Delav	Unmitigated Risk Prioritization	Type of Mitigation Strategy	Individual Risk Mitigation Plan	Completed Actions	Next Steps	Risk Status	Cost	Propability	Urgency
	â	Seismic upgrade of non-structural hollow clay infili walis	The invasiveness of work to perform the seismic work will require a significant amount of destructive rework to the existing drywall exterior walls.	1	3	1	L	D	Provide review of required work to all stakeholder groups to ensure that scope of work required to be performed is understood.		-	RI			
	10	Construction of new electrical room.	Inability to coordinate space requirements for construction of new bus ducts and electrical rooms with stakeholder groups.	2	2	3	M	D	Involvement of stakeholder groups in planning phase.			RI			
	11	Group relocation during phased work.	Difficulty of moving mixed groups out of and into renovated spaces during phased renovation work.	2	2	2	M	D	Involve Courthouse stakeholder groups during planning phase to insure continuity of internal and intergroup function.			Ri			_
	12	SEPA process	SEPA is predecessor to many critical permits for the project. SEPA process has public comment periods and is a typical risk on large projects.	3	з	1		D	Close coordination between the SEPA team and the rest of the project team. Hire expert consultants to assist with SEPA process. Coordinate SEPA risks from stakeholder engagement sessions with SEPA team.			RI			
	13	Permitting process expands scope of work due to requirements from the AHJ, or from non conforming existing conditions	Through interaction with the AHJ, scope is developed into procurement documents that does not fully meet the requirements for the AHJ, particularly with respect to existing concealed and unknown conditions, creating inconsistencies, and missing scope in the procurement documents	3	3	Ţ	.0	D	Thorough forensic examination of existing conditions documented by design team. Existing conditions to be compared to code requirements, Pre- permit application meetings with all AHJ agencies to determine scope requirements and decisions required. Extensive design review by independent experts for constructability,			RI			
	14	Budget	Budget is inadequate to mitigate failing building components.	3	3	3	.90	D	Modify scope according to priority			RI			

Page 3 of 12

	1		RISK ASSESSMENT							RISK TRACKING						
_				1	Unmit	igated Risk	-	-	1		1	1	1	Curre	ent Risk	
Star = important /atch Level	Risk Number	Initial Unmitigated Risk Identification	Risk Description	Cost	Probability	Delay	Unmitigated Risk Prioritzation	Type of Mitigation Strategy	Individual Risk Mitigation Plan	Completed Actions	Next Steps	Risk Status	Cast	Rrobability	Urgency	Accessed which will define the
	15	Earthquake greater than 6.5 (Nisqually Quake)	Risk to the building elements that were not upgraded at the time of the structural seismic, upgrade. Exterior masonry, interior HVAC equipment, piping systems, lighting, ceilings were not seismically upgraded and will be damagee/destroyed in an earthquake of greater magnitude than the 2001 Nisqually earthquake event.	2	1	1	L	D	Develop and implement plan to upgrade non structural components.			RI				
	16	Domestic water system	Difficulty of updating existing system with courthouse being continuously occupied.	2	2	1	M-1.	D	Use of accurate as-built information in the design phase and planned redundancy during phased construction.			RI				
	17	Inferior building systems, materials, and components.	Low quality materials and equipment installed resulting in higher maintenance costs. Delayed occupancy due to failure to meet commissioning requirements.	Э	3		H	D/P	Develop standards for building materials and building systems to be included in the Owners project requirements. Use integrated Design to produce Owner Project Requirements. Conduct collaborative design review meetings that engage Building Services and stakeholder occupants in development of all Owners Project Requirements and in Programming Documents for key areas related to Building Services. Gather feedback during design to confirm Building Services risks identified by the Stakeholders were addressed in their element of the produrement documents. Provided lists of Building Services risks to be mitigated by their element. Address Building Services concerns regarding quality in the produrement documents.			RI				
	18	Design procurement - Designer defaults during design and must be replaced during process.	The A/E either defaults during the design phase or is determined to be deficient in their ability to complete the design task.	3	1	2	1	р	Specific requirements detailed in RFP and through vetting of all submitted proposals.			RI				

			RISK ASSESSMENT							RISK TRACKING					
				1	Unmit	tigated Risk	c	72					-	Current	Risk
Star = nportant atch Level	Risk Number	Initial Unmitigated Risk Identification	Risk Description	Cost	Probability	Delay	Unmitigated Risk Prioritzatio	Type of Mitigation Strate	Individual Risk Mitigation Plan	Completed Actions	Next Steps	Risk Status	Cost	Probability	Urgency
	19	Design selection process protest	After selection of A/E designer through REP process one or more of the teams not selected files a protest and the resolution of the protest delays the start of design	1	2	1	L	P	Through vetting of RFP and strict adherence to review and interview guidelines.			RI			
	20	Need for as-built drawings	Difficulty of providing accurate as-built drawings for designer delays the design schedule and reduces the accuracy of the intormation provided potential bidders in the Contract Documents.	2	2	1	Nr.L	p.	Prior to procurement of designer compile all existing as-built documents on Courthouse to Identify missing information and secure/create documents that complete building as- built.			RI			
	21	Engaging an unqualified contractor for work.	If the procurement of the construction contract occurs during a period of high contractor demand and if the selection criteria for the contractor is solely based on the contractor's low bid then the potential for an unqualified contractor increases. This scenario could lead to both poor project management and sub standard quality of work.	2	1	2	M-L	P	Explore alternative delivery methods for construction procurement that give King County flexibility in setting selection criteria that rely on factors other than Just pricing.			Bi			
	22	Complexity of project makes construction procurement and management difficult and carries higher risk than new construction	The difficulty of planning and implementing the phased replacement of the various building systems while the majority of the building is still in use increases the risk of extended construction procurement due to questions and addendum and construction delay caused by unknown/unforeseen conditions.	1	2	2	Mit	p	Rigoraus Division 1 requirements, Pre- Construction coordination.			RI			

Page 5 of 12

2015-16 Ordinance 18239 Section 41 Proviso P5 Response

99 | P a g e

			RISK ASSESSMENT							RISK TRACKING						
			1	1	Unmiti	igated Risk			Ť Ť		1		-	Curre	ent Risk	
Star = nportant tch Level	Risk Number	Initial Unmitigated Risk Identification	Risk Description	Cost	Probability	þelay	amitigated Risk Prioritization	Type of Mitigation Strategy	Individual Risk Mitigation Plan	Completed Actions	Nest Steps	Risk Status	Cost	Probability	Urgency	
	23	County's risk mitigation strategies for the project at final design completion are not adequately captured in the procurement documents.	The County legal agreement with the Contracting team will be embodied in large part in the documents that will be developed in future as part of the design process. For the purpose of this risk assessment these documents are referred to as procurement documents. This risk is a breakdown in what was wanted and what was communicated as existing conditions in procurement documents.	3	3	1		P	Careful preparation of conformed as built drawings is essential and a first priority task. Coordination between project management team/procurement/legal is of upmost importance between now and when the contract is signed between Contractor and King County. Detailed risk matrix indicates areas where coordination is needed. Weekly coordination meetings with the project management team and the design team will occur between now and the time the Contractor is under contract.			RI				
	24	Inadéquate funds are provided for the project to be fully implemented	The County attempts to perform the project over many years using 3421 funds or some other inadequate funding mechanism resulting in many phases over many years. Project delivery costs skyrocket as a result. Constant building operational disruptions occur due to services being interrupted during the course of work (cooling, heating, electrical service, voice and data etc.) Multiple contracting entities create confusing warranty responsibilities.	3	3	.1	-10	p	Develop a funding mechanism that allows a continuous method of project delivery using a single contract entity.		Work with PSB to develop strategies for funding the project	PD				
	25	County's needs during construction are not adequately captured in the procurement documents	These needs include but are not limited to determining how access to the work for the contractor would be provided, while maintaining integrity of remaining building operations, traffic control, hours of work, phasing of the Job, noise control, outdoor security. Issue with Superior Court operations during construction and DAID 24/7 operations, confidentiality issues with agencies, among many others.	з	3	1		P	These needs will primarily be described in Div 1 of the contract with input from occupant representatives. Detailed items need to be developed with stakeholders and listed in the detailed risk matrix and will be folded into the Div 1 regulirements.		develop design to adequately capture all County requirements through design reviews & design submittals.	PD				

Page 6 of 12

			RISK ASSESSMENT							RISK TRACKIN	G		_		
		1		-	Unmiti	gated Risk		-	T				-	Current	t Risk
Star = nportant atch Level	Risk Number	Initial Unmiti <mark>g</mark> ated Risk Identification	Risk Description	Cost	Propability	belay	Jamítigatéd Risk Prioritization	Type of Mitigation Strategy	Individual Risk Mitigation Plan	Completed Actions	Next Steps	Risk Status	Cast	Probability	Urgency
	26	Concern that the specific detailed needs of the user groups will not get fully incorporated into the project.	Temporary swing space relocations do not meet requirements of the user groups.	3	3	1	"	P	User groups are represented in many of the decision making committees and focus will be given to user needs by the project management committee. User groups will participate in development of performance specifications, Contractor selection, programming, and collaborative design review meetings.		approve charter and PMP, set up user group committee	ΡQ			
	27	Concern that the decision making process in the County may be too slow to keep pace with a project of this magnitude,	Policy level decisions are likely to be needed throughout the project. Larger concern is that currently prescribed methodology for use of contingency is cumbersome and slow and will not keep pace with the project as the project progresses and issues arise. Council budgeting process could cause delays, expenses, and unnecessary phasing of the project.	з	3	1	n	P	Policy level decisions need to be identified early and resolved quickly. Recommend revisit of contingency policy in PMP as project progresses towards construction. County to develop clear decision making process identified in the PMP, including stand in decision makers for any decision maker absences. Contract documents will state how long the Contractor can expect for a decision to be made,		Confirm PMP, decision making authority, and contingency use process	PD			
	28	Concealed conditions that are non contorming to current code, or are mandated for repair/replacement (out of scope) by the AHI during field inspections after contract award.	This can be in the form of existing mechanical, electrical, architectural, or structural conditions, and other materials, and cultural items.	3	3	1	0	þ	Forensic investigation along with destructive investigation to be conducted during the scoping phase by the County. Development of a conformed set of as constructed drawings.		complete RFP process, develop work scope for design team	PD			

Page 7 of 12

2015-16 Ordinance 18239 Section 41 Proviso P5 Response

101 | P a g e

11			RISK ASSESSMENT							RISK TRACKIN	G		_			_
_			Constant of the second s	-	Unmit	igated Risk	-	-	Ť		1	T	T	Curren	nt Risk	_
Star = mportant atch Level	Risk Number	Initial Unmitigated Risk Identification	Risk Description	Cost	Probability	Delay	Jamitigated Risk Prioritization	Type of Mitigation Strategy	Individual Risk Mitigation Plan	Completed Actions	Next Steps	Risk Status	Cost	Probability	Urgency	Second State State Second
	29	There could be issues where the County included a requirement in the Specifications, or Performance Standards but the Contractor does not meet the Specification/Standard.	Once a County need is identified, and a specification or performance standard is developed, thought needs to be given to how compliance with each performance standard will be tested. Tolerances need to be developed and definition of defective work needs to be developed.	3	3	1		ρ	Key items for the successful outcome of the project are to be identified. Specifications and/or Performance Standards developed and also referenced in contract. Methods to test or measure the product against the Specification and/or performance standard will be developed as part of quality control implementation. Correction of defective work will be required in the contract. Use of commissioning by independent experts will be utilized. Detailed quality control plans will be required to address the Qualitative an Quantitative control methodology. Dispute resolution methodology to be identified in the contract. Review of elements during design.			RI				
	30	construction related permits can cause delays.	This includes but is not limited to the permits- issued by City of Seattle including but not limited to general building permits, electrical permits, and plumbing permits issued by the State.	3	3	1	-01	p	County should independently understand the permit sequence and durations so that the County can monitor progress during the project. County to transfer risk to obtain and comply with permits to contractor when possible.		engage investigation and evaluation team	RI				
		to support security during construction. Inadequate design to support security	It is very important to have adequate input from the groups that are responsible for safety. (KCSO, DAID, FMD, Seattle Police Department)	3	3	1	.0	р	Create a safety and security review team of combined user groups to achieve a cohesive review.			RI				
	32	Changes in decision makers and other critical team members	Could be at elected level, King County staff level, consultant level.	3	2	2	M	P	Decision tools to record decisions. For example approval of the programming documents.			RI			-	Ī

Page 8 of 12

			RISK ASSESSMENT							RISK TRACKIN	G				
	1				Unmiti	gated Risk			1		1		-	Curren	nt Risk
Star = Important Watch Level	Risk Number	Initial Unmitigated Risk Identification	Risk Description	Gost	Probability	þelay	nmitigated Risk Prioritzation	Type of Mitigation Strategy	Individual Risk Mitigation Plan	Completed Actions	Next Steps	Risk Status	Cast	Probability	Urgency
	33	Cost increase.	Cost of materials, labor, permits, permit requirements and mitigation requirements, supply line issues, sub-Contractor performance, owner changes, and owner decisions. Includes escalation of costs. Includes market increases, lack of competition.	3	3	3		P	Ongoing and multiple cost estimates during scoping and design phases. Develop contract language that ensures the Contract will require that the contractor be responsible for escalation. Develop highly detailed and comprehensive work scope. Develop comprehensive as built drawings and provide to contractor. Engage earned value practice during the project. Utilize cost loaded project schedules including during design phase. Contract management during the construction phase to ensure change orders are being reviewed and properly managed.			RI			
	34	Financial Management Structure	This includes controlling total project costs, meeting cash flow, having adequate contingency, and managing expectations for unspent contingency.	3	3	3	H	P	Financial management plan includes cost estimates at critical points on the project, contingency planning, a second look at decision process for using contingency. Development of priority list for unspent contingency. Prioritizing interest of stakeholders. Develop a comprehensive WBS structure for managing costs. Identify early on the methodology for measurement of earned value for all team members. Develop and issue monthly cost reports for the project.		As the project progresses it will become possible to know more about individual project risks. As more is known about the risks, and they can become better defined, potential planning level dollar amounts for specific key risk issues can be developed. This will support advance planning for possible use of contingency funds.	RI		1	
	35	Inadequate insurance provisions	Decisions need to be made about who will cover what liabilities with what level of insurance.	3	2	3	201	P	Coordination between Riss Management and Procurement.			BI			

Page 9 of 12

2015-16 Ordinance 18239 Section 41 Proviso P5 Response

103 | P a g e

			RISK ASSESSMENT							RISK TRACKING			~			
				11	Unmit	tigated Risk			Ť Ť			1	1	Curre	nt Risk	
Star = important (atch Level	Risk Number	Initial Unmitigated Risk Identification	Risk Description	Cost	Probability	Delay	Unm itigated Risk Prioritzation	Type of Mitigation Strategy	Individual Risk Mitigation Plan	Completed Actions	Next Steps	Risk Status	Cast	Probability	Urgency	Current Bick Beinritis stion
	36	Inadequate focus on team relationships	Includes weak relationships among user group and Contractor. This also includes relationships among the project team.	3	2	2		P	Partnering Session with Contracting team and County will be considered. Coordination with user groups will be required. Development of team culture and revisiting the PMP when nocessary.			RI				
	37	Procurement process protested.	Procurement protest could delay project. Inadequate selection criteria could result in the selection of a second tier team.	3	2	1	n	P	Team development of procurement documents. Team Includes: Procurement, FMD, Superior Court, DAID, and legal. Strong coordination among all entities. Develop a selection process based on qualifications and experience with similar projects.			RI				
		Failure to meet King County green building ordinance and US Green Building Council requirements.	King County has requirements for green building which includes meeting Gold LEED certification. During design and construction.	E	3.	1-	n	- p	Involvement of King County's green building team in development of program and performance standards. Bisk identification by King County's Program Manager for Green Tools Ongoing involvement of County Green Building team during the project.			RI				
	39	Labor disputes during construction	Labor disputes can cause delays on the project.	3:	3	1	.0	С	County to require contractor to Implement a PLA. Engage a mediator, arbitrator or negotiator depending on the issues that may arise			RI				-
	40	Metal window panels	Conditions behind the window panels are worse than anticipated.	Z	2.	2	Mł	G	Preconstruction investigation prior to removal of windows.			Bi		-		
	41	Switchover of electrical systems	failure of existing electrical system while phased installation of new system is on-going.	3	2	3	H-M	ç	Construct new bus ducts prior to the phased construction work so that if a failure occurs the redundancy is in place and the down time is reduced.			RI				

Page 10 of 12

			RISK ASSESSMENT							RISK TRACKING						
		1			Unmit	tigated Risk		-	T T			1	1	Curren	t Risk	
Star = Important Vatch Level	Risk Number	Initial Unmitigated Risk Identification	Risk Description	Cost	Propability	Delay	Unmitigated Risk Prioritzation	Type of Mitigation Strategy	Individual Risk Mitigation Plan	Completed Actions	Next Steps	Risk Status	Cast	Probability	Urgency	Ourrent Risk Prioritization
	42	Switchover of HVAC system	Failure of existing HVAC system while phased installation of new system is on-going	3	2	3	H-M	c	Instail new fan and cooling tower prior to the phased construction.			RI				
	43		One of the existing systems that is beyond the its recommended life cycle fails and the building cannot be used.	з	3	3		M	On-going periodic inspection of critical building systems and reccomendations for action			RI	1		-	
	44	Catastrophic failure of bus duct in electrical system	Failure of one or both of the existing bus ducts would cause shutdown of life safety systems in courthouse and cause the building to be unusable until the bus duct was repaired. Additionally the current bus duct configuration is out of compliance with the building code and may not be able to be repaired back to its former layout.	3	3	3	.0	Μ	On-going periodic inspection of buss duct system.			ŖI				
	45	main	Rupture of heating or chilled piping that would render the heating/cooling system inoperable and cause flooding and failure of other building systems. Cost to repair is minimal but potential cost of loss of building functionality is high.	1	1	1		М	On-going periodic inspection of hot and chilled water piping.			RI				
	46	Repair or replacement of existing building elements/systems hampered by lack of as-built information.	Because of a lack of up to date and accurate information on the current building systems when replacement or repair is required, additional time and cost are needed.	1	3	1	M	М	On-going inspection and documentation of existing and repaired/replaced building systems.			RI				
Ĩ	47	Steadily increasing cost of maintaining existing building.	Increased cost of maintenance and increased number of FTEs to maintain existing building and systems. The cost of money increases with time which then increases the cost of maintenance. The number of repairs increases as the age of the asset increases.	3	3	2	MŁ	М	Repair all system in a comprehensive project			RI				
	48	Biological hazards caused by water leaks.	Due to the age of the piping and the existing structure any water leaks caused by a system failure could result in biological hazards (mold).	2	2	1	м	M/R	Continue to monitor and replace current domestic water system to ensure that any leaks are identified early enough that hazardous situations are avoided.			RI			1	

Page 11 of 12

			RISK ASSESSMENT							RISK TRACKING					
					Unmit	igated Risk	_		1		E.	1		Current	Risk
Star = important /atch Level	Risk Number	Initial Unmitigated Risk Identification	Risk Description	Cost	Prosability	De lay	Unmitigated Risk Prioritzation	Type of Mitigation Strategy	Individual Risk Mitigation Plan	Completed Actions	Next Steps	Risk Status	Cast	Probability	Urgency
	49	action to correct known hazards of existing electrical system	The current bus duct is non compliant and past its service life. It is difficult finding electrical contractors willing to work on the bus duct system as it currently exist.	3	3	3		M/R	Identify and procure replacement parts for existing bus duct system. Develop and implement replacement project.			RI			
	50		With no action the lifecycle use of the building is significantly reduced.	2	3	1	M-L	M/R	Develop and implement plan to monitor and repair building systems as needed			RI			
-	51		With no action the lifecycle use of the building is significantly reduced.		1		L	M/R	Develop and implement plan to monitor and repair building systems as needed			RI	1		
	52	making. Lack of accurate conformed as- built information.	Decision and planning difficult without accurate information. Also lack of available resources to address issues that arise from lack of data.	1	3	1	Ļ	M/R	On-going inspection and documentation of existing and repaired/replaced building systems.			RI			

Page 12 of 12

2015-16 Ordinance 18239 Section 41 Proviso P5 Response

107 | P a g e

22 Appendix 8 Project Prioritization

	Criteria		Alt #1	Alt. # 2	Alt. # 3	Alt. #4	Alt. #5	Alt.#6	Alt #7	Alt. #8	Alt #9	Alt. #10	Alt. #11	Alt. #12	Alt #13	Alt. #14
	Life Cycle Cost Analysis	Priority	Replace buss duct	Replace Domestic Water	Repair Toilet Exhaust	Replace HCW Pipe	Replace HW pipe	Fire Protection System	In duction Heating System	Fan Floor Equipment	DDVAV Conversion	Aluminum Windows	Brick Cladding Attachment	DDC Controls Replacement	Lighting Replacement	ADA Jury Bathrooms
1	Impact on ongoing O and M Costs	2.20%	0.44	2.20	1.65	1.76	1.76	0.22	0.22	1.98	1.98	0.44	0.44	0.66	0.66	0.22
2	Scheduled replacement year	4.40%	4.40	4,40	4.40	4.40	4.40	2.20	0.44	4.40	4.40	4.40	4.40	4,40	4.40	4.40
3	Initial Cost NPV	2.50%	1.25	1.50	2.25	0.75	0.75	2.50	1.75	2.00	0.38	0.50	0.25	1.25	1.00	1.75
4	Timeline for implementation	2.20%	1.76	1.76	2.20	2.20	2.20	2.20	2.20	2.20	1.76	1.76	1.54	1.76	1.76	1.76
5	System Importance	19.70%	17.73	9.85	5.91	11.82	13.79	19.70	13.79	13.79	13.79	11.82	9.85	14.78	13.79	9.85
6	Operational Needs - Public	9.50%	9.50	3,80	1.90	1.90	1.90	9.50	1.90	4.75	5.70	2.85	7.13	6.65	4.75	9.50
7	Operational Needs - Secure (Courts)	14.60%	14.60	5.84	4.38	2.92	2.92	14.60	2.92	7.30	8.76	4.38	7.30	10.22	7.30	14.60
8	Operational Needs - Detention/DAID	30.20%	30.20	27.18	9.06	6.04	6.04	30.20	6.04	15.10	18.12	9.06	15.10	21.14	6.04	15.10
9	Risk of Catastrophic Failure	12.40%	9.92	8.68	2.48	0.23	4.96	3.72	1.24	8.68	3.72	2.48	6.20	2.48	2.48	1.24
10	Funding Options	2.30%	2.30	2.30	0.46	0.23	0.23	0.46	0.23	0.58	0.58	1.15	1.15	0.46	0.46	1.15
	Score		92.10	65.21	34.23	36.98	38.72	84.84	30.50	60.20	58.61	37.69	52.21	63.34	42.18	58.42

	Project	Score	Rank
1	Replace buss duct	92.10	1
2	Replace Domestic Water	65.21	3
3	Repair Toilet Exhaust	34.23	13
4	Replace HCW Pipe	36.98	12
5	Replace HW pipe	38.72	10
б	Fire Protection System	84.84	2
7	Induction Heating System	30.50	2 14
8	Fan Floor Equipment	60.20	5 6
9	DDVAV Conversion	58.61	6
10	Aluminum Windows	37.69	11
11	Brick Cladding Attachment	52.21	11 8 4
12	DDC Controls Replacement	63.34	4
13	Lighting Replacement	42.18	9
14	ADA Jury Bathrooms	58.42	7

		King Count	y Courthouse Re	vitalization			
			Project Criteria Table	57 m			
	Criteria	Most desired or likely					Least Desired or likel
	Life Cycle Cost Analysis	100	80	60	40	20	0
1	Impact on ongoing O and M Costs	Major Impact		1	in the second second		Minor Impact
2	Scheduled replacement year	now	5 years	10 years	15 years	20 years	25 years
3	Initial Cost NPV	1M\$			A COMPANY OF A DATA		10M\$
4	Timeline for implementation	1-3 years	3 - 5 years	5 - 7 years	7 - 10 years	10 - 12 years	12 -15 Years
5	System Importance	Life Safety	Occupancy	Program	Functional	Finishes	Cosmetic
6	Operational Needs - Public	Major Impact					No Impact
7	Operational Needs - Secure (Courts)	Major Impact			1		No Impact
8	Operational Needs - Detention/DAJD	Major Impact					No Impact
9	Risk of Catastrophic Failure	High					Low
10	Funding Options	Voter Approved Levy	Existing Operating Rental Budget	Municipal Leasing Act financed thru 63- 20	Developer financed	LTGO Bonds	MMRF Funded

Categ	ory	Priority	Rank
1	Impact on ongoing O and M Costs	2.20%	10
2	Scheduled replacement year	4.40%	6
3	Initial Cost NPV	2.50%	7
4	Timeline for implementation	2.20%	9
5	System Importance	19.70%	2
6	Operational Needs - Public	9.50%	5
7	Operational Needs - Secure (Courts)	14.60%	3
8	Operational Needs - Detention/DAJD	30.20%	1.
9	Risk of Catastrophic Failure	12.40%	4

1
з
5
7
9

	Criteria Life Cycle Cost Analysis	Weight	Score	Total
1	Impact on ongoing O and M Costs	2.20%	20	0.44
2	Scheduled replacement year	4.40%	100	4.4
3	Initial Cost NPV	2.50%	50	1.25
4	Timeline for implementation	2.20%	80	1,76
5	System Importance	19.70%	90	17.73
6	Operational Needs - Public	9.50%	100	9.5
7	Operational Needs - Secure (Courts)	14.60%	100	14.6
8	Operational Needs - Detention/DAJD	30.20%	100	30.2
9	Risk of Catastrophic Failure	12.40%	80	9.92
0	Funding Options	2.30%	100	2.3
				92.1
	Pros	Cons		
	Long term solution	requires flo	orspace for	otprint fr
	permanent fix	Requires co	mplex con	tingency

disruptive to tenants

Alternative #2

Replace Domestic Water

	Criteria Life Cycle Cost Analysis	Weight	Score	Total
1	Impact on ongoing O and M Costs	2.20%	100	2,2
2	Scheduled replacement year	4.40%	100	4.4
3	Initial Cost NPV	2.50%	-60	1.5
4	Timeline for implementation	2.20%	80	1.76
5	System Importance	19.70%	.50	9.85
6	Operational Needs - Public	9.50%	40	3.8
7	Operational Needs - Secure (Courts)	14.60%	40	5.84
8	Operational Needs - Detention/DAJD	30.20%	90	27.18
9	Risk of Catastrophic Failure	12.40%	70	8,68
10	Funding Options	2.30%	100	2.3
				65.21

Pros

Cons

Long term solution permanent fix 1.00000

lack of funding strategy Disruptive to tenants

lte	ernative # 3	Repair Toilet Exhaust			
	Criteria Life Cycle Cost Analysis	Weight	Score	Total	
1	Impact on ongoing O and M Costs	2.20%	75	1.65	
2	Scheduled replacement year	4.40%	100	4.4	
3	Initial Cost NPV	2.50%	90	2.25	
4	Timeline for implementation	2.20%	100	2.2	
5	System Importance	19.70%	30	5.91	
б	Operational Needs - Public	9.50%	20	1.9	
7	Operational Needs - Secure (Courts)	14.60%	30	4.38	
8	Operational Needs - Detention/DAJD	30.20%	30	9.06	
9	Risk of Catastrophic Failure	12.40%	20	2,48	
10	Funding Options	2,30%	20	0.46	
				34.23	

Pros

Cons

Solves code compliance issue Allows proper air balancing of building Long term solution permanent fix

Alte	ernative # 4	Replace HCW Pipe			
	Criteria Life Cycle Cost Analysis	Weight	Score	Total	
1	Impact on ongoing O and M Costs	2.20%	80	1.76	
2	Scheduled replacement year	4.40%	100	4.4	
3	Initial Cost NPV	2.50%	30	0.75	
4	Timeline for implementation	2,20%	100	2.2	
5	System Importance	19.70%	60	11.82	
6	Operational Needs - Public	9.50%	20	1,9	
7	Operational Needs - Secure (Courts)	14.60%	20	2.92	
8	Operational Needs - Detention/DAJD	30.20%	20	6.04	
9	Risk of Catastrophic Failure	12.40%	40	4.96	
10	Funding Options	2.30%	10	0.23	
				36.98	

Pros

Long term solution Long term solution permanent fix Cons High initial cost lack of funding strategy Short term operational disprutions

	Criteria Life Cycle Cost Analysis	Weight	Score	Total
1	Impact on ongoing O and M Costs	2.20%	80	1.76
2	Scheduled replacement year	4.40%	100	4.4
3	Initial Cost NPV	2,50%	30	0.75
4	Timeline for implementation	2.20%	100	2.2
5	System Importance	19.70%	70	13.79
6	Operational Needs - Public	9.50%	20	1.9
7	Operational Needs - Secure (Courts)	14.60%	20	2.92
8	Operational Needs - Detention/DAJD	30.20%	20	6.04
9	Risk of Catastrophic Failure	12.40%	40	4.96
10	Funding Options	2.30%	10	0.23
				38.72

Long term solution permanent fix

High initial cost lack of funding strategy Short term operational disprutions

	Criteria Life Cycle Cost Analysis	Weight	Score	Total
1	Impact on ongoing O and M Costs	2.20%	10	0.22
2	Scheduled replacement year	4.40%	50	2.2
3	Initial Cost NPV	2.50%	100	2.5
4	Timeline for implementation	2.20%	100	2.2
5	System Importance	19.70%	100	19.7
6	Operational Needs - Public	9.50%	100	9.5
7	Operational Needs - Secure (Courts)	14.60%	100	14.6
8	Operational Needs - Detention/DAJD	30.20%	100	30.2
9	Risk of Catastrophic Failure	12.40%	30	3.72
10	Funding Options	2.30%	20	0.46
		100		84.84
	Pros	Cons		

Improves life safety Long term solution permanent fix

Alternative #7

Induction Heating System

	Criteria Life Cycle Cost Analysis	Weight	Score	Total
1	Impact on ongoing O and M Costs	2.20%	10	0.22
2	Scheduled replacement year	4.40%	10	0.44
3	Initial Cost NPV	2.50%	70	1.75
4	Timeline for implementation	2.20%	100	2.2
5	System Importance	19.70%	70	13.79
6	Operational Needs - Public	9.50%	20	1,9
7	Operational Needs - Secure (Courts)	14.60%	20	2.92
8	Operational Needs - Detention/DAJD	30.20%	20	6.04
9	Risk of Catastrophic Failure	12.40%	10	1,24
10	Funding Options	2.30%	10	0.23
				30.5

Cons

Pros

Solves code compliance issue

Allows proper air balancing of building Long term solution

Ite	ernative # 8	Fan I	Floor Equ	uipment	
	Criteria Life Cycle Cost Analysis	Weight	Score	Total	
1	Impact on ongoing O and M Costs	2.20%	90	1.98	
2	Scheduled replacement year	4.40%	100	4.4	
3	Initial Cost NPV	2.50%	80	2	
4	Timeline for implementation	2.20%	100	2.2	
5	System Importance	19.70%	70	13.79	
6	Operational Needs - Public	9.50%	50	4.75	
7	Operational Needs - Secure (Courts)	14.60%	50	7.3	
8	Operational Needs - Detention/DAJD	30.20%	50	15.1	
9	Risk of Catastrophic Failure	12.40%	70	8.68	
10	Funding Options	2.30%	25	0.575	
				60.2	

Cons

Pros

Solves code compliance issue Allows proper air balancing of building Allows long term use of building

lite	ernative # 9	DDVAV Conversion			
	Criteria Life Cycle Cost Analysis	Weight	Score	Tota	
1	Impact on ongoing O and M Costs	2.20%	90	1.98	
2	Scheduled replacement year	4.40%	100	4.4	
3	Initial Cost NPV	2.50%	15	0.375	
4	Timeline for implementation	2.20%	80	1.76	
5	System Importance	19.70%	70	13.79	
6	Operational Needs - Public	9.50%	60	5,7	
7	Operational Needs - Secure (Courts)	14.60%	60	8.76	
8	Operational Needs - Detention/DAJD	30.20%	60	18.17	
9	Risk of Catastrophic Failure	12.40%	30	3,72	
10	Funding Options	2.30%	25	0.575	
				58,60	

Pros

Solves code compliance issue Allows proper air balancing of building Allows long term use of building

Alternative #10

Aluminum Windows

	Criteria Life Cycle Cost Analysis	Weight	Score	Total
1	Impact on ongoing O and M Costs	2.20%	20	0.44
2	Scheduled replacement year	4.40%	100	4.4
3	Initial Cost NPV	2.50%	20	0.5
4	Timeline for implementation	2.20%	BO	1.76
5	System Importance	19.70%	60	11.82
6	Operational Needs - Public	9.50%	30	2.85
7	Operational Needs - Secure (Courts)	14.60%	30	4.38
8	Operational Needs - Detention/DAJD	30.20%	30	9.06
9	Risk of Catastrophic Failure	12.40%	20	2,48
0	Funding Options	2.30%	50	1.15
				37.69

Cons

Pros

Solves code compliance issue Allows proper air balancing of building Allows long term use of building

Alternative #10

Brick Cladding Attachment

	Criteria Life Cycle Cost Analysis	Weight	Score	Total
1	Impact on ongoing O and M Costs	2.20%	20	0.44
2	Scheduled replacement year	4.40%	100	4.4
3	Initial Cost NPV	2.50%	10	0.25
1	Timeline for implementation	2:20%	70	1.54
5	System Importance	19.70%	50	9.85
5	Operational Needs - Public	9.50%	75	7,125
7	Operational Needs - Secure (Courts)	14.60%	50	7.3
3	Operational Needs - Detention/DAJD	30.20%	50	15.1
)	Risk of Catastrophic Failure	12.40%	50	6.2
0	Funding Options	2.30%	50	1.15
				52.205

Cons

Pros

Solves code compliance issue

Solves Non Structural Earthquake risks to public Allows long term use of building

alows long territ use of boliding

Alternative #12

DDC Controls Replacement

	Criteria Life Cycle Cost Analysis	Weight	Score	Total
1	Impact on ongoing O and M Costs	2.20%	30	0.66
2	Scheduled replacement year	4.40%	100	4.4
3	Initial Cost NPV	2.50%	50	1.25
4	Timeline for implementation	2.20%	80	1.76
5	System Importance	19.70%	75	14.775
5	Operational Needs - Public	9.50%	.70	6.65
7	Operational Needs - Secure (Courts)	14.60%	70	10.22
8	Operational Needs - Detention/DAJD	30.20%	70	21,14
9	Risk of Catastrophic Failure	12.40%	20	2,48
0	Funding Options	2.30%	20	0,46
-				63,335

Cons

Pros Allows proper air balancing of the building Potential for reduced Q & M costs

Long term solution

Alternative #13

Lighting Replacement

	Criteria Life Cycle Cost Analysis	Weight	Score	Total
1	Impact on ongoing O and M Costs	2.20%	30	0.66
2	Scheduled replacement year	4.40%	100	4.4
3	Initial Cost NPV	2.50%	40	1
à	Timeline for implementation	2.20%	80	1.76
5	System Importance	19.70%	70	13.79
б	Operational Needs - Public	9.50%	50	4.75
7	Operational Needs - Secure (Courts)	14.60%	50	7.3
8	Operational Needs - Detention/DAJD	30.20%	20	6.04
9	Risk of Catastrophic Failure	12.40%	20	2.48
10	Funding Options	2.30%	20	0.46
				42.18

Cons

Pros

Allows proper air balancing of the building Potential for reduced Q & M costs

Long term solution

Alternative #13

ADA Jury Bathrooms

	Criteria Life Cycle Cost Analysis	Weight	Score	Total
1	Impact on ongoing O and M Costs	2.20%	10	0.22
2	Scheduled replacement year	4.40%	100	4.4
3	Initial Cost NPV	2.50%	70	1.75
à.	Timeline for implementation	2.20%	80	1.76
5	System Importance	19.70%	50	9.85
б	Operational Needs - Public	9.50%	100	9,5
7	Operational Needs - Secure (Courts)	14.60%	100	14.6
8	Operational Needs - Detention/DAJD	30.20%	50	15.1
9	Risk of Catastrophic Failure	12.40%	10	1,24
10	Funding Options	2.30%	50	1.15
-				58.42

Cons

Pros

Allows proper air balancing of the building Potential for reduced Q & M costs

Long term solution

BPMSG AHP priority calculator

Priorities

Category	Criteria	Priority	Rank
1	Ongoing O & M cost	2,20%	10
2	Scheduled replacement year	4,40%	6
з	Initial cost NPV	2.50%	7
4	Timeline for Implementation	2,20%	9
5	System Importance	19.70%	2
6	Operational Needs - Public	9.50%	5
7	Operational Needs - Secure (Court)	14.60%	В
8	Operational Needs - Detention/DAID	30.20%	1
9	Probability of Emergency Repairs	12.40%	4
10	Funding Options	2,30%	8

Decision Matrix

The resulting weights are based on the principal eigenvector of the decision matrix -1 1 4 0,2 1 5 0.12 1.4 $\pi 1$ 1 934 0.14 64) v s.t: s.t: 1 7 1914 1

Bibliography

Clark Design Group. (2016). *KIng County Courthouse Revitalization: Proviso Response*. Seattle: Clark Design Group.

DLR Group. (2013). King County Courthouse Systems Analysis. Seattle.

MENG Analysis. (2014). *KIng County Facilities Management Division Facility Condition Assessment*. Seattle: MENG Analysis.

EXHIBIT A:

KING COUNTY COURTHOUSE REVITALIZATION PROJECT PROVISO REPORT

"CLARK REPORT"

PROVISO REPORT TO THE KING COUNTY COUNCIL

Issue Dates:

01 July 2016 22 July 2016 Draft For King County Review Proviso P5 Response



King County Courthouse under construction, circa 1930. Courtesy of King County Archives.

KING COUNTY COURTHOUSE Ordinance 18189 | Project No. 1124472 Proviso P5 Response









- 3
- 4
- 5
- ... 9
- 31
- 166
- 190
- 206
- 230
- 242
- 245
- 280
- 286



PROJECT TEAM

Project:		King County Courthouse Revitalization Phase 1 Design Services King County Project Number: 1124472 King County Contract Number: E003700E15	Project Scheduling and Risk Management Consultant:	McMILLEN JACOBS ASSOCIATES	McMillen Jacob • Henry J. Spiek • Kenneth Spark
Client:	😵 King County	Facilities Management Division, Department of Executive Services	Structural Engineering Consultant:	COUGHLIN PORTER LUNDEEN	Coughlin Porter • Bryan Zagars, Principal
		 David Brossard, PMP DBIA, Special Projects Manager 	Elevator Consultant:	ARCHITECTURAL ELEVATOR CONSULTING, LLC	Architectural El • Bob Nicholsor • Eric Holman, G
Architect & Prime Consultant:	CLARK DESIGN GROUP PLLC	 Clark Design Group, PLLC W. Scott Clark, Partner Adam Alsobrook, Project Manager/ Historic Preservation Specialist Johnathon Cave, Designer Beth Miller; Writer and Editor Kim Simonoff, Bookkeeper 	Fire Protection Consultant:	VIKING	Viking Automat • Dwight Bickler • Dan McLuen,
Legal Counsel:	McCullough Hill Leary, ps	McCullough Hill Leary, PSJessica M. Clawson	Acknowledgements:		
	Land use law Real estate law Business law			o thank the following King tance during the preparat	
Mechanical, Electrical, Plumbing, & Low Voltage/ Telecommunications Consultant:	GLUMAC	 Glumac Scott Vollmoeller, P.E., Managing Principal Dana Troy, P.E., LEED AP, Associate Adam Bernardo, Mechanical Designer Brien Bliatout, P.E., Project Engineer – Electrical Georginna Lucas, P.E., LEED AP BD+C, Electrical Engineer, Associate Jon Hunt, P.E., Technology Integration Designer 	 David Brossard, Special Eddie Shahwan, Enginee Joe Lagonoy, Electrical F Scott Kohler, Lead Plum Shane Williams, Operat Phillip Kinsley, Network Roger Kaiser, King Coun 	Projects Manager er Foreman ber ing Engineer Engineering ty Department of Informa	
Project Cost Estimating Consultant:	RLB Rider Levett Bucknall	 Rider Levett Bucknall Steve Kelly, MRICS, Associate Principal Sal Martinez, Senior Cost Manager – MEP 	Shon Hong, Unifier Adm	acilities Security Specialis	

KING COUNTY COURTHOUSE Ordinance 18189 | Project No. 1124472 Proviso P5 Response



22 July 2016

McMillen Jacobs Associates

- Henry J. Spieker, Principal
- Kenneth Sparks, PSP, Associate

Coughlin Porter Lundeen

• Bryan Zagars, P.E., S.E., Structural Associate Principal

RAL

Architectural Elevator Consulting, LLC

- Bob Nicholson, President
- Eric Holman, Consultant

Viking Automatic Sprinkler Company

- Dwight Bickler, Project Manager
- Dan McLuen, P.E.

ng King County employees for providing their eparation of this report:



SITE & CONTEXT

Area Map (Google Earth Image, 2015)

- 1) Seattle City Hall
- 2) Seattle Police Department Headquarters and Seattle Municipal Court
- 3) King County Administration Building
- 4) King County Correctional Facility Seattle
- 5) King County Chinook Building
- 6) King County Goat Hill Site
- 7) King County Yesler Building







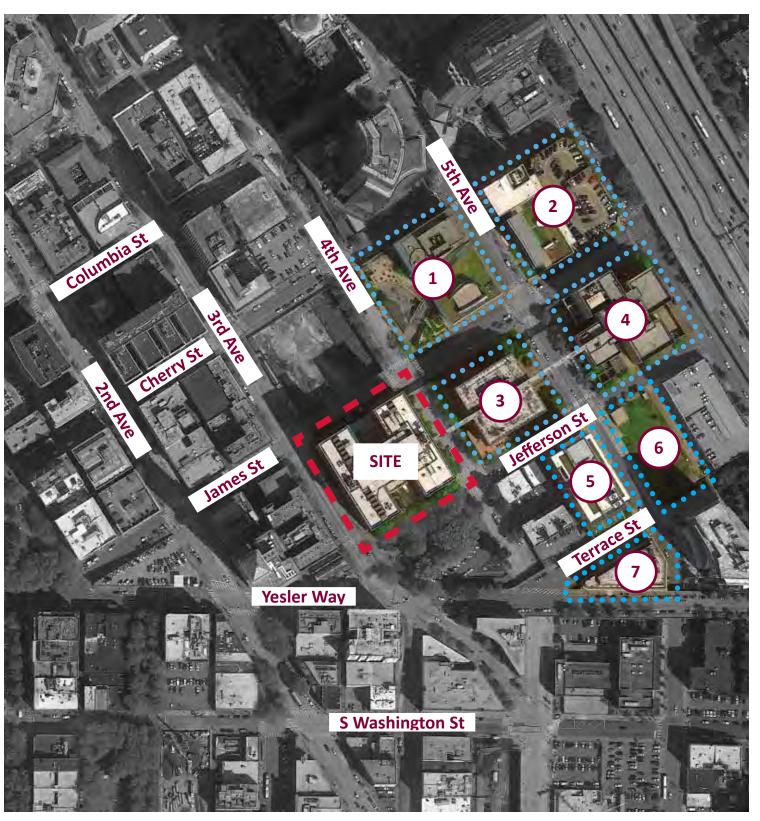
KING COUNTY COURTHOUSE Ordinance 18189 | Project No. 1124472 Proviso P5 Response











SITE PLAN

😵 King County





INTRODUCTION

In 2015, the King County Council directed the King County Facilities Management Division to report on the existing conditions of the building systems at the 100 year old historic King County Courthouse. In addition to the building systems analysis, the Council requested the report also identify alternatives to a major building repair project.

The information requested in King County Council Proviso P5 has been organized into numbered chapters with titles that correspond with the Council proviso. In particular, the study addresses the following tasks listed in the Proviso report:

- Chapter 1 contains an analysis of the building alternatives.
- Chapter 2 takes an in-depth look at the possible building systems and architectural projects • that would be involved in a building revitalization.
- Chapter 3 presents the preliminary cost estimates for the building revitalization projects and • new construction alternatives.
- Chapter 4 contains project risk assessment and mitigation.
- Chapter 5 lists the prioritization of projects.
- Chapter 6 presents project delivery timelines.
- Chapter 7 discusses the availability and importance of conformed as-built documentation of the building.
- Chapter 8 explores the historic significance and landmark designation of the Courthouse.
- Chapter 9 contains information on sources of project funding.

This study is a comprehensive assessment of the condition of the King County Courthouse, identification of what repairs are required, and provides building alternatives to a major building repair project. The design team was directed to study the condition of the existing building systems, identify building systems beyond their service life, and make recommendations for repairing, upgrading, or replacing the building systems. The goal of this effort was to examine the building systems in a comprehensive manner and to make recommendations of specific projects required to revitalize the Courthouse.

METHODOLOGY

This 5 month long study was performed by a design team including: architects; a historic preservation specialist; HVAC, electrical, low voltage, plumbing, fire protection, structural, and elevator engineers; a cost estimating consultant; a scheduling and risk assessment consultant; and a land use attorney. The full project team is listed on page 3 of this report.

The methodology of the Courthouse revitalization study included: a thorough review of all previous studies, documents, and reports from over the past 30 years; an in-depth review of hundreds of pages of existing drawings; preparation of schematic building plans and elevations based upon documents prepared for the seismic upgrade in 2003-2004; field observations and photographic documentation of the building and systems; building code review; and several tours of the building with facility personnel.

The deliverables for the assessment of the existing building includes:

- Analysis of the interior conditions of the building. ٠
- •
- Analysis of the passenger and freight elevators. •
- Analysis of the fire protection system.
- Identification of hazardous materials that may be present in the building. •
- A preliminary energy efficiency analysis. •
- Building system upgrades, repairs, or replacements recommendations. •
- Phasing concepts to complete the work.
- Cost estimates for identified projects. •
- Risk assessment and risk register.
- building revitalization.
- Project delivery schedules. •
- Review of available as-built documentation. •
- Confirmation of the historic significance of the building. ٠
- Identification of building historic preservation projects.
- •
- Identification of project funding and financing sources.



22 July 2016

Analysis of the mechanical, electrical, plumbing, and low voltage systems in the building. Building code analysis, including occupancy, exiting and egress, and plumbing fixture counts.

Prioritization of projects, including identification of short-term and long-term repairs, and full

Determination of the impact that repairs or revitalization would have on historic features.



The methodology of the Courthouse alternative study included: review of the available King County properties and buildings that make up the downtown 'campus;' zoning review of the available properties with an assessment of allowable building area; review of zoning amendments that could allow more building area; preparation of drawing concepts and building descriptions for estimating and scheduling.

The deliverables for the building alternatives include:

- Zoning and building massing studies for new buildings.
- Specified building descriptions, including shoring, structural requirements, vertical transportation requirements, exterior cladding and building materials, and MEP systems. Legal commentary on redevelopment alternatives.
- Cost estimates of new building alternatives.
- Delivery schedules for implementation of new building alternatives.

BUILDING ALTERNATIVES ANALYSIS OVERVIEW

In general, if the Courthouse is to remain, there are three alternatives, as follows:

No Action

This alternative has the highest risk, continues the buildings operational inefficiencies well into the future, and potentially has the highest cost. The risks include the possibility of building system failure which could trigger the following: suspension of legally required operations; emergency security conditions; urgent and highest cost relocation of affected departments; highest cost emergency repair work; and the possibility of initiating an unplanned and higher cost version of the repair or revitalization alternatives.

These risks are well known and are documented in many of the previous studies. The electrical distribution system, in particular, poses a very high life safety risk to anyone performing maintenance operations and to building occupants. This alternative is postponing the inevitable, eventually the systems will fail, and one of the other building alternatives will be required.

Short-Term Repairs, Long-Term Repairs, or Revitalization

These alternatives have lower risk, reduce the Courthouse operational inefficiencies sooner, and are the lowest cost. The repair, revitalization, and personnel relocation costs can be phased with the construction activities so that the County can manage the investments incrementally over time.

Given the existing condition and historic designation it may be difficult to profitably sell the Courthouse or renovate it for another use. The building was specially designed for judicial and administrative uses. The elevator lobbies, corridors, and eighteen courtrooms are designated historic and must remain intact. Furthermore, the floor plan and designated historic spaces would make redevelopment of the building into market-rate office space, apartments, or a hotel very challenging. Finally, relocating the work release housing to another location in downtown Seattle may be very difficult, due to zoning restrictions. You would also lose the cost-effective bridge connection between the King County Correctional Facility (KCCF) and the Courthouse used for the transfer of prisoners.

Based on the professional judgement and extensive personal experience of both the project architect and historic preservation consultant, it would be difficult or impossible to demolish the building. If King County seeks to demolish the building, local and state historic preservation advocacy organizations would likely seek court injunctions to halt the destruction of the building.

Prioritization of Repair and Revitalization Projects

Short-term repairs, long-term repairs, and comprehensive revitalization projects are identified in Section 5.1 of the report as 'Priority 5' through 'Priority 1,' and consistent with the County's risk register, 'Priority 5' projects are the most urgent. These listed priorities can be used by the County to schedule and plan the work that is necessary to improve the safety of the building, while keeping the building occupied.

KING COUNTY COURTHOUSE Ordinance 18189 | Project No. 1124472 Proviso P5 Response





Short-Term Repair Projects

- Mechanical/HVAC
 - o Installation of elevator machine room cooling
 - o Provide adequate cooling in all telecommunications rooms
- Electrical
 - o Planning, design, and implementation for replacement of the vertical electrical distribution system, including replacement of the 2 electrical bus ducts
 - o Replacement of all 120/208 volt electrical distribution panels (only about 60% are funded for replacement at this time according to KCFMD).
 - o Provide labels for all unlabeled electrical equipment
 - o Arc flash analysis and electrical equipment labeling
- Plumbing
 - o Replacement of domestic water system, including replacement of main domestic water service
 - o Replacement of plumbing fixtures throughout building
 - o Installation of safe work platforms in plumbing chases
 - o Installation of work area lighting in plumbing chases
- Elevators
 - o Miscellaneous elevator repairs

Further information on the short-term repair projects, including a summary of preliminary cost estimates and delivery timelines is located in Section 1.1 of this report.

Long-Term Repair Projects

The long-term repair projects would include the short-term repair projects listed above, and would also include the upgrades to the heating, ventilation, and air conditioning (HVAC) system, cleaning and fire-rating the vertical HVAC riser shafts and chases, replacement of the motor control centers, and ADA upgrades to public and jury deliberation room restrooms.

Revitalization Projects

The revitalization of the Courthouse would include all the projects necessary to repair or replace building systems; improve indoor air quality, energy performance, and water conservation; and bring the building into code-compliance, while reducing maintenance costs.

The scope of work as defined in this report provides for upgrades to mechanical, electrical, plumbing, and other systems, and was derived from three sources: the 2011 MENG Facility Condition report, the Courthouse Systems analysis performed by the DLR Group in 2013, and the current Courthouse Revitalization Proviso Response report prepared by Clark Design Group in 2016. However, this scope of work does not address programmatic changes to the building. For the revitalization to be successful, the programmatic requirements of the building occupants would need to be thoroughly analyzed and documented as part of the project planning.

KING COUNTY COURTHOUSE Ordinance 18189 | Project No. 1124472 Proviso P5 Response



Relocation to New Facility

This alternative is high risk, perpetuates the existing building operational inefficiencies for at least another 6 to 7 years, and has the highest cost. Similar to the no-action alternative, time will work against this alternative. The time necessary to plan, design, permit, fund and secure the political commitment is a minimum of 6 1/2 years. This period of time includes 12-24 months to obtain land use approvals (or longer, depending on method used), procurement of the design team, permitting, construction contract award, and construction. During that time, construction costs will increase, personnel will change and with it project knowledge and skills. The political landscape will also change. Furthermore, during this period, all of the risks identified in the no-action alternative continue.

A long political process is needed to achieve the necessary commitments, and permitting may require Seattle City Council approval. Other challenges include limited, cost-effective options for the transfer of prisoners; zoning approval for the work release center; loss of investment in the Courthouse building and loss of appraised value; payment of the remaining debt on the building; and funding of the new building prior to construction starting.

This alternative creates the complication of what to do with the existing historic building. Either the County maintains ownership and finds another use for the building at high cost, or it is sold. If it were sold, it will be difficult to find a buyer for a historic building this size. The building is so large that the most likely approach would be a mixed-use development. This approach makes the development more difficult and higher risk, since the project would need a developer who specializes in multiple uses or can successfully enter into a partnership, or has the capital to master develop the project and find a suitable tenant.

Furthermore, the Courthouse doesn't have any parking, is located in a challenged, transitional neighborhood, and the building floor plates are not ideally suited for residential or hospitality uses. Office use could work, however, any of these uses will be challenged by the building size, circulation inefficiencies, historic limitations, and market value. Redevelopment of the building for new uses would still require the same revitalization upgrades, if not more. The county may find its only option would be to give the building away. The building has the greatest value to the County.

The other sale possibility would be to demolish the building and sell the land. However, as discussed above, considering the historic significance of the building and the cultural loss, and the difficulty of proving that the building cannot be renovated for continued use, this may be politically challenging. Furthermore, after adding the cost of the provided demolition estimate to the underlying debt, the sale proceeds may not be significant.

The estimated cost of new construction alternatives on parcels owned by King County range from \$492 to \$619 per square foot, while the estimates to revitalize the existing building are just over \$243 per square foot. Based on the construction estimates of the proposed projects to renovate the existing building and upgrade the building systems, the revitalization of the existing building would cost approximately half, at a minimum, the cost of constructing a new building.



EXECUTIVE SUMMARY

CONCLUSION

The Courthouse represents a tremendous capital investment. Between 1903 and 1970, King County spent approximately \$148,524,786 (in 2016 dollars) on purchasing the Courthouse site, constructing the original building, expanding the building, and substantially remodeling it. From 2000 until today, the County has spent approximately \$165,195,576 on capital projects, including a major seismic upgrade after the 2001 Nisqually earthquake. To date, in 2016 dollars, the County has spent over \$313,720,362 on the building. The county already owns the building and land, which is an incredible advantage given the scarcity and steep cost of real estate in Seattle's downtown core. If the county chooses to abandon or sell the building, this investment would be lost.

By revitalizing the building, the County would take advantage of this investment. However, it is important to note that one of the major obstacles for a successful revitalization are the programmatic needs of the many groups occupying the Courthouse and the lack of as-built building drawings. A program must be prepared as part of the planning for the revitalization of the building. This would ensure that the building is utilized as efficiently as possible. Furthermore, accurate and up-to-date as-built drawings of the building will provide the necessary background for any improvements to the building.

In conclusion, this report studies the various alternatives available to the County, including; repair or revitalization of the Courthouse, construction of a new replacement building on County property, or going to the market to lease or purchase needed space.





CHAPTER 1

Building Alternative Analysis



KING COUNTY COURTHOUSE Ordinance 18189 | Project No. 1124472 Proviso P5 Response



22 July 2016



9

INTRODUCTION

Proviso P5 mandated that "a building alternatives analysis" be included in the Executive's Proviso response to Council regarding the Courthouse Revitalization project. Since the "building alternatives" request for information was not defined in the proviso, the project team tried to interpret what the request for information was trying to accomplish, meeting with Council staff and the King County Auditor several times to discuss this issue.

The alternatives presented in this report are only suggested in the context of repair or replacement of the Courthouse. These alternatives are not intended to address wider campus planning issues, which are the subject of another separate study.

Any consideration of alternatives to this project must include consideration of the fundamental issues regarding the Courthouse location, occupants and uses, zoning and land use, and its proximity to other County buildings, particularly the King County Correctional Facility (KCCF) and its functions. A significant problem with building a replacement courthouse or moving its functions to a new location is the location itself. A few of the obstacles related to the re-location of the Courthouse function to a new site include:

CONSIDERATIONS FOR BUILDING ALTERNATIVES

Connection to the KCCF: The cost of transporting prisoners to any new Courthouse site if the KCCF is not directly connected to the courthouse would be very expensive and create a potentially large, long-term operating expense impact. During planning of the King County Maleng Regional Justice Center (MRJC) in Kent, the project team demonstrated the added costs associated with detention not being directly connected to courts, courts not connected to King County Prosecuting Attorney's Office, etc. That is the reason those services are collocated together regionally in the MRJC and at other sites. For comparison, some recent examples of collocation of detention and justice functions include the King County Children and Family Justice Center and the Vista Detention Facility in San Diego County, California.

Relocation of Work and Educational Release (WER): Work and Educational Release is currently located on the 10th and 11th floors of the Courthouse. City of Seattle zoning rules for work release centers are very prohibitive. The County has a very old agreement with the City for temporary use of the 10th and 11th floors for WER. Currently, City legislation allows only 50 beds in a single location and a certain number of miles between each location. The current Courthouse population is approximately 75 individuals. It continues to be extremely difficult to relocate work release anywhere in downtown Seattle or throughout King County.

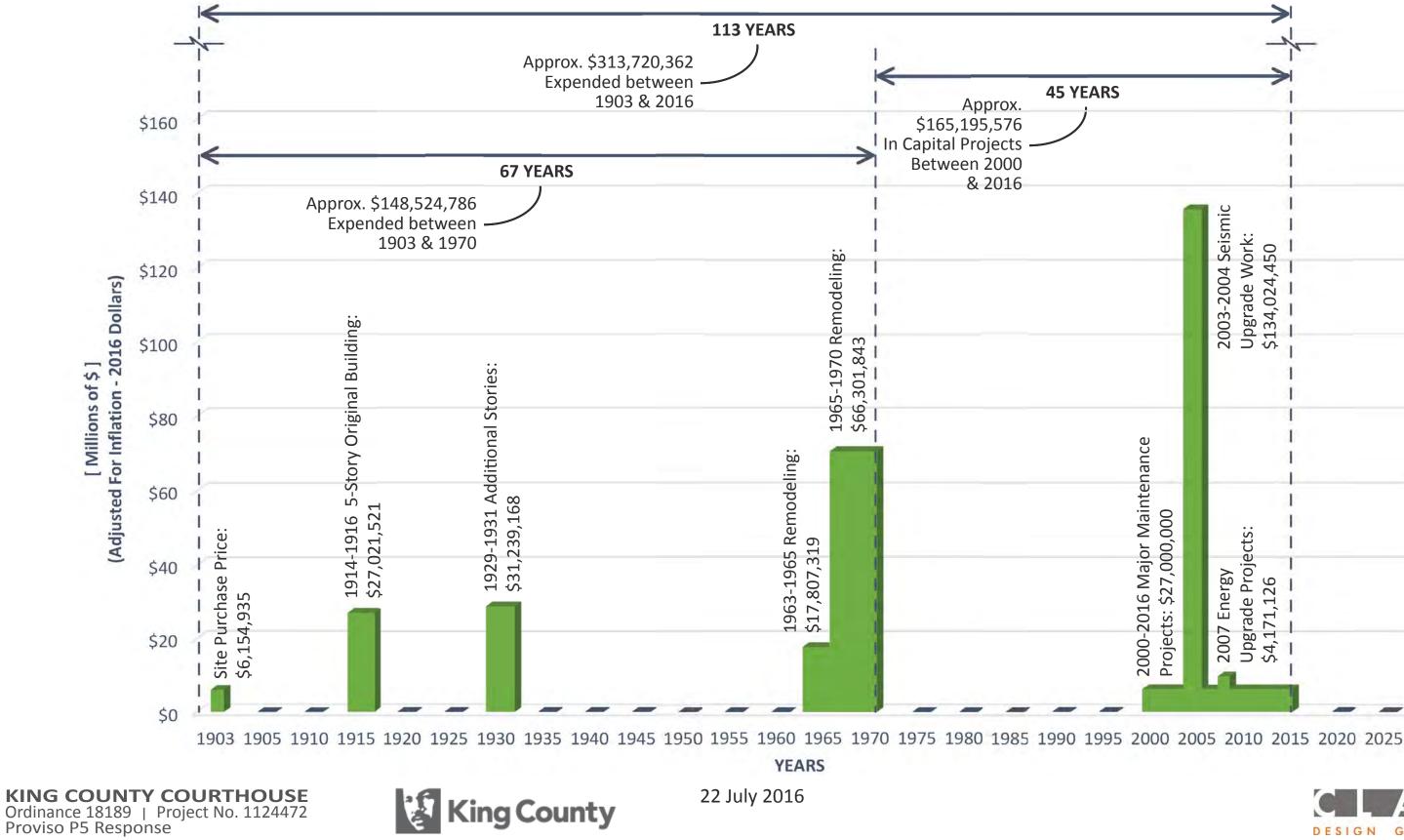
Limited Resale Value: The King County Courthouse is historic, the exterior and interior of the building is landmarked, and the building needs extensive repair, particularly the mechanical, electrical, plumbing (MEP) systems and exterior envelope. The courthouse is extremely inefficient compared to its size and shape and with floor to floor heights that were specifically planned for use as courts and court related activities. These features do not translate well for other types of commercial office, hospitality or residential uses. The market would likely be quite limited. A detailed property appraisal should be conducted prior to any decision being made. The property may be more valuable as raw land.

Prior and Recent Investments (Sunk Costs): Since construction of the original Courthouse in 1914-1916, the County has invested approximately \$313,720,362 (in 2016 inflation adjusted dollars) on the Courthouse and its various major capital projects. The Major Maintenance and Reserve Fund has spent over \$27,000,000 (in 2016 inflation adjusted dollars) since 2000 on major maintenance projects on this building. In 2003-2004, the Courthouse Seismic Project spent approximately \$134,024,450 (in 2016 inflation adjusted dollars) to upgrade the structure. In 2007 the ESCO projects spent \$4,171,125 (in 2016 inflation adjusted dollars) for energy upgrades at the KCCH and KCCF. Comparing the Courthouse System Revitalization current Rough Order of Magnitude (ROM) cost at \$170 million for maintaining operational use for the long term versus the cost of gaining the same amount of new replacement space at peak market conditions at an estimated total cost of \$383 million, along with abandoning over \$313 million in sunk costs, is a difficult economic argument. In addition, factoring in \$49 million in existing Courthouse debt makes the economic case for a replacement building weak at best.

KING COUNTY COURTHOUSE Ordinance 18189 | Project No. 1124472 Proviso P5 Response







PAST BUILDING CAMPAIGNS & REMODELING PROJECTS



2007 Energy Upgrade Projects: \$4,171,126 	Projects: \$27,000,000		
	2007 Energy Upgrade Projects: \$4,171,126	2003-2004 Seismic Upgrade Work: \$134,024,450	

King County Courthouse Historic Construction Costs Analysis: 1903 - 2007

Adjusted for Inflation to 2016 U.S. Dollars

Construction costs from 1903 to 1970 were obtained from the King County Landmark Nomination document for the King County Courthouse.

Post-1970 construction prices, MMRF, and costs of outstanding debt were provided by the King County Facilities Management Division (KCFMD).

		Historic Cost and	d Year	Cost	in 2016 U.S. Dollars
Original Site Purchase		235,000	1903	\$	6,154,935.00
Original Building Construction 1914-191	6 \$	1,160,563.00	1914	\$	27,880,901.29
	\$	1,160,563.00	1915	\$	27,604,852.76
	\$	1,160,563.00	1916	\$	25,578,808.52
			High	\$	27,880,901.29
			Low	\$	25,578,808.52
			Mean	\$	27,021,520.86
Additional Stories Added 1929-1931	\$	2,118,423.00	1929	\$	29,761,489.35
	\$	2,118,423.00	1930	\$	30,474,339.39
	\$	2,118,423.00	1931		33,481,675.52
			High	\$	33,481,675.52
			Low	\$	29,761,489.35
			Mean	\$	31,239,168.09
Phase 1 Renovation/Remodeling 1963-:	L 965 \$	2,300,000.00	1963	\$	18,056,954.25
	\$	2,300,000.00	1964	\$	17,823,961.29
	\$	2,300,000.00	1965	\$	17,541,041.27
			High	\$	18,056,954.25
			Low	\$	17,541,041.27
			Mean	\$	17,807,318.94
Phase 2 Renovation/Remodeling 1965-:		9,500,000.00	1965	\$	72,452,126.98
	\$	9,500,000.00	1966	\$	70,439,567.10
	\$	9,500,000.00	1967	\$	68,330,598.80
	\$ \$ \$	9,500,000.00	1968	\$	65,581,666.67
	\$	9,500,000.00	1969	\$	62,186,430.52
	\$	9,500,000.00	1970	\$	58,820,670.10
			High	\$	72,452,126.98
			Low	\$	58,820,670.10
			Mean	\$	66,301,843.36
Seismic Upgrade Project 2003-2004	\$	104,000,000.00	2003	\$	135,785,565.00
Including approx. \$49M in outstanding	debt) \$	104,000,000.00	2004	\$	132,263,335.00
			High	\$	135,785,565.00
			Low	\$	132,263,335.00
			Mean	\$	134,024,450.00
ESCO Energy Upgrade Projects	\$	3,600,000.00	2007	\$	4,171,125.97
				\$	4,171,125.97
Major Maintenance and Reserve Fund (MMRF) 2000-2016		2000-2016	\$	27,000,000.00
				\$	27,000,000.00
	ESTIMATED SUNI	K COSTS: 1903 - 1970) High	\$	158,026,593.04
	ESTIMATED SUNI	K COSTS: 1903 - 1970	Low	\$	137,856,944.24
	ESTIMATED SUNI	K COSTS: 1903 - 1970	Mean	\$	148,524,786.24
	ESTIMATED SUNI	K COSTS: 2000 - 2016	High		166,956,690.97
	ESTIMATED SUNI	K COSTS: 2000 - 2016	Low	\$ \$	163,434,460.97
	ESTIMATED SUNI	K COSTS: 2000 - 2016	Mean	\$	165,195,575.97
	ESTIMATED TOTAL SUNK	COSTS: 1903 - 2016	High	\$	324,983,284.01
	ESTIMATED TOTAL SUNK	COSTS: 1903 - 2016	Low	\$	301,291,405.21
	ESTIMATED TOTAL SUNK	COSTS 1002 2010	Maan	\$	313,720,362.21

Using Bureau of Labor Statistics Consumer Price Index Inflation Calculator:

http://www.bls.gov/data/inflation_calculator.htm

Accessed July 13, 2016

KING COUNTY COURTHOUSE Ordinance 18189 | Project No. 1124472 Proviso P5 Response





Cost of a new Structure: A Rough Order of Magnitude (ROM) cost estimate prepared by Rider Levett Bucknall for a new building of approximately the same square footage as currently exists in the courthouse is described later in this chapter as \$619.83 per square foot. Based on recent similar new construction projects including the now-cancelled Snohomish County Courthouse replacement project, this figure would not provide for purchase of a site, the cost of the required underground parking structure that would be required, demolition and/or mothballing of the existing Courthouse building, and other allied costs that would be very significant. In 1998 the Courthouse Seismic Project (CSP) project team estimated a replacement courthouse located on Goat Hill at \$219 million which in 2016 dollars amounts to over \$323 million. This would not include tunnel or connection costs to the KCCF, or an anticipated underground parking garage. Another recent example is the U.S. General Services Administration (GSA) managed Federal Courthouse on Stewart Street which is a 600,000 square foot high rise building. The Maximum Allowable Construction Cost (MACC) for this project in 2004 was \$200 million, inflated to 2016 would be over \$255 million. Again, this cost does not include site costs, parking mitigation costs, design fees, or other allied costs.

Site Selection, Major Institution Master Planning, Zoning & Environmental Impact Statement: The City of Seattle has a process in place for major institutions to craft unique zoning regulations for their campuses by creating a Major Institution Master Plan (MIMP). Any new building construction in this area would trigger site selection zoning, MIMP, and State Environmental Policy Act (SEPA) Environmental Impact Statement (EIS) determination processes. This makes the delivery schedule for any new building action substantially longer than a repair/upgrade project, such as the work currently identified in the King County Courthouse Revitalization Project.

Other siting and zoning risks associated with this type of approach include trying to relocate the Work and Educational Release (WER) program and finding a location for the Facilities Management Division (FMD) shops. This could be a significant zoning and permit risk similar to the King County Community Corrections Division (CCD) situation with the Yesler Redevelopment. Another limiting regulatory factor is the glide slope ceiling created by Northwest Air Ambulance Service onto the Harborview Parking Structure. This limits heights of buildings on the Goat Hill site, and adjacent sites whose height could potentially impact the aircraft glide slope to the Helipad at Harborview Hospital. These potential impacts on building height are shown later in this chapter.

Availability of Adjacent Land: There is little available land to locate a new Courthouse where a cost effective connection to the existing King County Correctional Facility (KCCF) could be made. The only reasonable candidate is the property immediately south of the KCCF (called Goat Hill). Development of that property makes no sense unless King County addresses current and future needs of the KCCF.

Cultural Importance: Within a five block radius of the Courthouse there are several projects underway or completed that are restoring and upgrading systems in buildings of the same vintage and cultural importance as the courthouse. These projects include:

- National Register of Historic Places.
- ٠ building. City of Seattle Landmark.
- 2010. Listed in the National Register of Historic Places.
- seismic upgrades. City of Seattle Landmark.

The County could have a difficult time proving that it is too burdensome for the County to save this building. Especially given all of the other issues above.

Furthermore, there are other cultural aspects to the King County Courthouse that should also be considered. King County residents get married there, civil disputes are settled there. The public serves on juries in this building, and people sometimes lose their liberty in this building.

Logistics: If the County were to build a new building, ideally when the project was complete, staff would relocate from the existing Courthouse into the new building. When relocation was complete. repurposing of the old building could occur. This would avoid temporary relocation altogether. These issues were presented in August 1998 to the Seismic Upgrade Project oversight committee. At that time, the committee felt that it was not productive to carry this line of thought beyond comparing the cost of the proposed Seismic Standalone project to a replacement on Goat Hill. They also thought it was not very logical to rebuild on the same spot. Costs would be further compounded by relocating the occupants, tripping an EIS, paying 4-5 years of rent, demolishing the courthouse, rebuilding it on the same spot, and then moving the occupants back onto the same site.

KING COUNTY COURTHOUSE Ordinance 18189 | Project No. 1124472 Proviso P5 Response



22 July 2016

Arctic Building (1913-1917): nine-story, 83,964 square foot office building designed by architect A. Warren Gould, the same architect as the original 1914-1916 County-City Building, rehabilitated and converted into a hotel in 2008. City of Seattle Landmark and listed in the

Dexter Horton Building (1921-1924): fifteen-story, 336,355 square foot office building designed by architect John Graham, Sr., rehabilitated in 2001 and still in use as an office

Alaska Building (1903-1904): fifteen-story, 163,984 square foot office building, designed by St. Louis architects Eames and Young, rehabilitated and converted into a 262-room hotel in

Exchange Building (1929-1931): twenty-two story, 295,515 square foot office building designed by architect John Graham, Sr., currently being rehabilitated, including voluntary



ALTERNATIVES ANALYSIS

Working with the King County Facilities Management Division (KCFMD) personnel, the project team has identified nine potential alternatives for either repairing, revitalizing, or replacing the existing King County Courthouse (KCCH) which are as follows:

Alternative 1: No Action Alternative 2: Short-Term Repair Strategy Alternative 3: Long-Term Repair Strategy Alternative 4: Repairs/Upgrades/Alterations to the Existing KCCH Alternative 5: Vacate and Mothball KCCH and Lease Space Elsewhere Alternative 6: Vacate and Mothball KCCH and Purchase New or Existing Building Alternative 7: Vacate and Mothball KCCH and Replace with New Building (Build-to-Suit) Alternative 8: Demolish the KCCH and Replace with New Building on Existing Site Alternative 9: Sell the KCCH and Construct New KCCH on New Site

Alternative 1: No Action

The 'No Action' alternative would cause deferred and backlog maintenance levels to increase above already high levels. Costs are already beyond the Major Maintenance and Repair Fund (MMRF) ability to pay. Some systems in the building are reaching a point where emergency repairs would probably be required at some point in the near future, disrupting County operations. With some systems now far beyond industry standard replacement cycles, a failure of any of these systems would require total replacement on an emergency replacement basis. This will be expensive, as the County will lose its market leverage under this scenario, with the result that the facility may be out of service for an extended period. Under this alternative, risks continue to increase.

Estimated Budget: Current rate of Major Maintenance and Reserve Fund (MMRF) expenditures, approximately \$1,687,500 or more per year over the past sixteen years, though this amount could fluctuate.

Estimated Timeline for Implementation: From present until indefinitely

Alternative 2: Short-Term Repair Strategy

A short term strategy would involve repairs to the facility on a smaller scale. The highest priority repairs would be undertaken first. King County Facilities Management Division (KCFMD) personnel has indicated to the project team that some projects are already partially funded by Council through the Major Maintenance and Repair Fund (MMRF). However, KCFMD advised the project team that most projects are only partially funded and are incomplete due to lack of funding. A short term strategy would continue these projects under the current scenario and could include other potential projects as well.

including:

- Mechanical/HVAC •
 - Installation of elevator machine room cooling (Priority 4: reference Section 5.1 of this 0 report)
 - Provide adequate cooling in all telecommunications rooms (Priority 4: reference 0 Section 5.1 of this report)
- Electrical •
 - Planning, design, and implementation for replacement of the vertical electrical 0 distribution system, including replacement of the 2 electrical bus duct (Priority 5: reference Section 5.1 of this report)
 - Replacement of the all 120/208 volt electrical distribution panels (only about 60% are 0 funded for replacement at this time according to KCFMD). (Priority 5: reference Section 5.1 of this report)
 - Provide labels for all unlabeled electrical equipment (Priority 5: reference Section 5.1 0 of this report)
 - Arc flash analysis and electrical equipment labeling (Priority 5: reference Section 5.1 of 0 this report)
- Plumbing
 - Replacement of domestic water system, including replacement of water main domestic 0 water service and fire suppression (Priority 4: reference Section 5.1 of this report) Replacement of plumbing fixtures throughout building (Priority 2: reference Section
 - 0 5.1 of this report)
 - Installation of safe work platforms in plumbing chases (Priority 4: reference Section 5.1 0 of this report)
 - Installation of work area lighting in plumbing chases (Priority 4: reference Section 5.1 0 of this report)
- **Elevators** .
 - Miscellaneous elevator repairs (Priority 4: reference Section 5.1 of this report) 0

Magnitude (ROM) cost estimate of June 2016, reference Section 3.1 of this report]

McMillen Jacobs Associates schedules in Section 6.1 of this report]

- **Design Procurement:** 180 days
- Design:
- 200 davs 180 days
- **Const. Procurement:** . Construction: .
- 250-365 davs

KING COUNTY COURTHOUSE Ordinance 18189 | Project No. 1124472 Proviso P5 Response



22 July 2016

In the immediate short term it is recommended that several important projects be completed

- Estimated Budget: Approximately \$14,781,790.00 [per Rider Levett Bucknall Rough Order of
- **Estimated Timeline for Implementation:** Some repair projects are currently in design phase, and the following is an estimate for design, procurement, and construction of the projects described above. The construction duration is given as a range, dependent upon the final phasing plan. [Reference



Alternative 3: Long-Term Repair Strategy

A longer term repair strategy would require Council to accept more risk of catastrophic failure of a critical system; the consequence of disruption of County operations; a significant increase in the cost of repairs; and the potential for long term disruption of the use of the building. Taking a long term view of the problem would also require a steadily increasing and ongoing maintenance investment to keep the physical plant operational as systems are only replaced when failed, rather than as they become due for replacement.

Of greatest concern are the systems dating back to the 1960s renovation that are already more than 50 years old. These include the main electrical distribution system, heating and cooling systems, and the domestic water system and fixtures. For these systems, the risk of catastrophic failure is increasing with age. Some of these systems, such as the electrical bus duct (there are two such vertical distribution systems in the building) and major piping systems, are beyond their normal useful life by 2 times. Section 2.2 of this report contains an analysis and recommendations for the heating, ventilation, and air conditioning (HVAC) system in the building, and Section 2.3 of this report goes into greater detail about the electrical bus ducts and electrical distribution system.

Courthouse major building systems were evaluated in 2011 and an updated evaluation conducted again in 2014. Remaining system useful life was updated into a King County Facilities Management Division (KCFMD) database. In addition to the Observed Deficiencies and Cyclical Renewals noted in the MENG Facilities Condition Assessment (FCA), there are numerous code compliance issues both with building code and Americans with Disabilities Act (ADA) that need correction, as well as significant energy inefficiencies. A long term repair strategy should include projects to correct Observed Deficiencies and implement Cyclical Renewals of major building systems. This strategy should also repair remaining Observed Deficiencies noted the MENG survey.

In addition to the priority repair projects identified under Alternative 2 above, the potential longterm repairs could also include the upgrades to the heating, ventilation, and air conditioning (HVAC) system, cleaning and fire-rating the vertical HVAC riser shafts and chases, replacement of the motor control centers, and Americans with Disabilities Act (ADA) upgrades to public restrooms and the jury deliberation room restrooms.

According to the King County Facilities Management Division (KCFMD), at present levels of funding, the Major Maintenance and Repair Fund (MMRF) is not adequate to accomplish the required system replacements and renewals unless another source of funding is located, or a revitalization project is undertaken.

Estimated Budget: Approximately \$58,459,267.00 [per Rider Levett Bucknall Rough Order of Magnitude (ROM) cost estimate of June 2016, reference Section 3.1 of this report]

Estimated Timeline for Implementation: The following is an estimate for design, procurement, and construction of the project described above. The construction duration is given as a range, dependent upon the final phasing plan. [Reference McMillen Jacobs Associates schedules in Section 6.1 of this report]

• Design Procurement: 1	.80 days
-------------------------	----------

- 180 davs Design:
- Const. Procurement: 180 days •
- Construction:

•

600-820 days

Alternative 4: Repairs/Upgrades/Alterations to the Existing KCCH This option contemplates revitalization of the Courthouse. The intent of this option is to identify for repair or replacement aged building systems, improve energy performance and water conservation, upgrade code compliance triggered by a "Substantial Alteration" improvement project, and address indoor air quality issues, all while reducing ongoing long term high cost maintenance inputs. This proposed work scope does not and would not address programmatic changes to the building. The scope of work as defined in this report provides for upgrades to mechanical, electrical, plumbing, and other systems, and was derived from three sources: the 2011 MENG Facility Condition report, the Courthouse Systems analysis performed by the DLR Group in 2013, and the Courthouse Revitalization Proviso Response report prepared by Clark Design Group in 2016.

The 2016 Clark Design Group report identifies in greater detail, proposed work scope for this project, schedules for execution, and opinions regarding probable cost. The intent of the work scope identified in this option is to identify repairs necessary to provide for the long term viability of the Courthouse.

It should be noted that the building is a robust facility and has the potential to last many years, with an investment by Council. All three consultants noted that the facility, with investment, can continue to serve the Public interest for many years.

Impact to the County's operations, duration of the work, and probable cost would be minimized if the revitalization project is completed as a single project. The impact, duration, and cost would be maximized if done as discreet individual projects over many years. A series of partially funded projects would substantially increase probable project cost and is difficult to predict with certainty.

A revitalization project would also examine the non-structural seismic risk to building occupants from materials and equipment falling from the building both inside and outside of the building. This hazard represents significant risk to occupants and the public and needs to be addressed. More information on non-structural seismic risk is located in a later chapter of this report.





In order to execute a project of this work scope, relocations would need to occur similar to those experienced in the Courthouse Seismic Project. Relocation of a large block of occupants could occur into the Yesler Building, which would serve as the "empty chair" for the revitalization project. With 66,000 square feet of space available in Yesler, a significant portion of the Courthouse could be made available for upgrades at any one time. By making more of the building available to contractors, this approach would decrease project risk and schedule.

A project of this type would be considered by the City of Seattle (the Authority Having Jurisdiction, or AHJ) as a "Substantial Alteration" and trigger code upgrades for the building. The 2016 Clark Design Group report studied the Courthouse for compliance with current Building Codes including life safety, mechanical, electrical, fire protection systems and identified those systems that would require updating to meet current code. The 2016 Clark Design Group report listed specific improvements to those systems to meet code. These preliminary recommendations are located in Chapter 2 of this report.

Estimated Budget: Approximately \$170,623,839.00 [per Rider Levett Bucknall Rough Order of Magnitude (ROM) cost estimate of June 2016, reference Section 3.1 of this report]

Estimated Timeline for Implementation: The following is an estimate for design, procurement, and construction of the project described above. The construction duration is given as a range, dependent upon the final phasing plan. [Reference McMillen Jacobs Associates schedules in Section 6.1 of this report]

- **Design Procurement:** 200 days 365 days
- Design:
- Permitting:
- Const. Procurement: Construction:
 - 320 days 900-1085 days

440 days

Alternative 5: Vacate and Mothball KCCH and Lease Space Elsewhere

Any option that contemplates relocation of the Courthouse should be carefully examined for zoning risk. Recent experience with King County Community Corrections Division (CCD) illustrates the difficulty of siting Work and Educational Release (WER) and similar functions in locations other than in the Courthouse where they currently are located.

With this option, a facility would be leased elsewhere. This approach requires active participation of the private sector to develop suitable facilities. Without new construction (beyond currently planned projects in the area) to support a lease, there are few, if any, contiguous 450,000 to 550,000 square foot office complexes available; no institutional options; none that offer the amenities and cultural significance of the Courthouse; and none that are proximal to the King County Correctional Facility (KCCF). A Request for Proposals (RFP) may identify opportunities in the marketplace for this option, although results for this type of approach for the King County Children and Family Justice Center were not successful. An RFP for market interest in leasing a facility of this type is beyond the scope of the currently authorized project.

KING COUNTY COURTHOUSE Ordinance 18189 | Project No. 1124472 Proviso P5 Response



The Courthouse is a facility with unique occupancy and use. Several current Courthouse tenants, such as Work and Educational Release (WER) and the Facilities Management Division (FMD) shops, would not fit well into typical triple-A office lease space currently available in the immediate area. Both these current Courthouse tenants would have to be relocated elsewhere. Work and Educational Release would be very difficult to relocate, and siting issues with King County Community Corrections Division (CCD) were a major obstacle for the Yesler Redevelopment Project. In addition, transfer of in-custody prisoners into and out of a leased, shared public building would be unacceptable from many points of view.

Leasing would also run contrary to the King County Real Asset Management Plan (RAMP) which promotes use of County-owned buildings. Another issue is the movement of large amounts of County revenue out of the County, such as rents paid to landlords versus rents paid back to the County, which would further strain cash flow and already badly underfunded General Fund resources.

Estimated Budget: The scope of work and cost estimate to mothball the existing King County Courthouse needs further study. The cost of renting space in another building is dependent on many factors and would need further study.

Estimated Timeline for Implementation: The following is an estimate for procurement and vacation/ mothballing of the existing KCCH as described above. The construction duration is given as a range, dependent upon the final phasing plan.

- Lease space/tenant improvements: •
- Mothball Process of Existing KCCH:

Alternative 6: Vacate and Mothball KCCH and Purchase New or Existing Building

In this option the building would be prepared for mothballing, and a new building either existing or built purchased to replace the Courthouse. Purchase of an existing facility presents many problems, some of which are mentioned above. There are no Courthouse buildings readily available nearby the current King County Correctional Facility (KCCF) for purchase. According to CBRE, a national real estate firm, recent purchase prices for triple-A office space in Seattle are exceeding \$560 per square foot. Locating and closing a real estate transaction for an appropriate site for such a specialized function is unlikely, especially given the siting restraints required by proximity to the King County Correctional Facility (KCCF).

A major issue with this option is the inability of the County to benefit from the economic value of the Courthouse property if it was mothballed.

The economic value on the property could be used to defease the existing bond debt carried from the Courthouse seismic project. The ongoing cost of a mothballed Courthouse would add expense to the operating budget of the County for ongoing security. Compared to the cost of revitalizing the Courthouse, this option is not economically viable.

22 July 2016

200 days 365 davs



Estimated Budget: The scope of work and cost estimate to mothball the existing King County Courthouse needs further study. The cost of purchasing a new or existing building is dependent on many factors and would need further study.

Estimated Timeline for Implementation: The following is an estimate for procurement and vacation/ mothballing of the existing KCCH as described above. The construction duration is given as a range, dependent upon the final phasing plan.

- Building procurement/tenant improvements: 280 davs
- Mothball Process of Existing KCCH: 365 days

Alternative 7: Vacate and Mothball KCCH and Replace with New Building (Build-to-Suit)

Replacing the Courthouse on another site would have to address high replacement cost, parking requirements, satisfy severely restricted collocation criteria; be sited on currently available property in the local market; and preferably be located on existing County property. There would be several ways to deliver this type of project: a developer-delivered 63-20 lease-leaseback transaction such as the Chinook Building, a build to suit project using design-build delivery, a GCCM delivery done under RCW 39.10 Alternative Public Works, or a design-bid-build project.

The Goat Hill site immediately adjacent to the King County Correctional Facility (KCCF) could potentially house this type of facility.

Regardless of the delivery method selected by Council, any replacement project contemplated would have to go through Major Institutional Master Planning (MIMP) process or a Planned Community Development (PCD) planning process, Master Use Permitting (MUP), Environmental Impact Statement (EIS) reporting, and other lengthy administrative processes to address demolition and relocation of the Courthouse. The project team engaged the law firm of McCullough Hill Leary to outline the permitting time line for this option. Permitting this option is up to a 5 year process from the start of planning. The preliminary legal advice from McCullough Hill Leary is located in Section 1.3 of this chapter.

There would be two possible locations that could potentially best address the siting issues regarding proximity to the King County Correctional Facility (KCCF): the Goat Hill property and/or the vacant parcel east of the Martin Selig Building on 5th Avenue, or a combination of both.

The zoning analysis and building massing studies for the potential new construction scenarios are included in Section 1.2 of this report for reference. Legal advice on the potential redevelopment scenarios is included in Section 1.3 of this report for reference.

Estimated Budget: Approximately \$383,313,505.00-702,324,707.00, depending on site and size of building [per Rider Levett Bucknall Rough Order of Magnitude (ROM) cost estimate of June 2016, reference Section 3.3 and 3.4 of this report]. The scope of work and cost estimate to mothball the existing King County Courthouse needs further study.

Estimated Timeline for Implementation: The following is an estimate for design and construction of new courthouse building and the vacation/mothballing of the existing King County Courthouse. The construction duration is given as a range, dependent upon the final phasing plan. [Reference McMillen Jacobs Associates schedules in Section 6.1 of this report]

- Site Rezone: 540-730 days
- Land Use Amendment: 365-540 days •
- PCD Process: ٠
- Unknown • **Design Procurement:** 200 davs
- Design:
- - Const. Procurement: 365 days
- 840 1000 days Construction: 120 davs
- Mothball Process:

Alternative 8: Demolish the KCCH and Replace with New Building on Existing Site

The Courthouse is the seat of King County Government and a designated historical building with both exterior and interior building features designated as historically significant. Demolition of this facility would be highly controversial and likely legally contested. Lawsuits or injunctions could delay this option by several years.

Replacement of the building on its current site does not make sense economically. Rental/lease cost for temporary location would make this option too expensive, and it would make no sense to move everyone out to a new location, only to move them all back into the same site. This option was studied during the Courthouse Seismic Project (CSP) and rejected as unworkable by the executive project oversight committee at that time.

The zoning analysis and building massing studies for the potential new construction scenarios are included in Section 1.2 of this report for reference. Legal advice on the potential redevelopment scenarios is included in Section 1.3 of this report for reference.

Estimated Budget: Approximately \$689,060,135.00 [per Rider Levett Bucknall Rough Order of Magnitude (ROM) cost estimate of June 2016, reference Section 3.2 of this report]

Estimated Timeline for Implementation: The following is an estimate for design and construction of new courthouse building and the vacation/demolition of the existing King County Courthouse. The construction duration is given as a range, dependent upon the final phasing plan. [Reference McMillen Jacobs Associates schedules in Section 6.1 of this report]

- **Design Procurement:** 200 days ٠
- Design:
- Const. Procurement:
- Lease Space/TIs:
- Existing KCCH Demo: 180 days • •
 - Construction: 840 – 1000 days

365 davs

365 days

200 davs

KING COUNTY COURTHOUSE Ordinance 18189 | Project No. 1124472 Proviso P5 Response



22 July 2016

365 davs



Alternative 9: Sell the KCCH and Construct New KCCH on New Site

Selling the existing Courthouse would be expensive for the County. The marketability and re-use of the Courthouse building is extremely limited due to historic landmarked status of the building; hazardous material issues; lack of any parking; odd floor to floor heights which makes the building very inefficient; access problems on the upper floors; actual construction of the upper floors, particularly the old King County Jail portion; major code compliance issues; and an uphill battle to obtain a re-zone or change in use, especially given the lack of parking. There is also the impact of the current use of City Hall park, which would affect commercial marketability of a private sector re-use of the Courthouse.

Before any decision is made a full property appraisal should be performed. An appraisal may indicate that the raw land would be worth more than the land with the building.

The zoning analysis and building massing studies for the potential new construction scenarios are included in Section 1.2 of this report for reference. Legal advice on the potential redevelopment scenarios is included in Section 1.3 of this report for reference.

Estimated Budget: Approximately \$383,313,505.00-702,324,707.00, depending on site and size of building [per Rider Levett Bucknall Rough Order of Magnitude (ROM) cost estimate of June 2016, reference Section 3.3 and 3.4 of this report]. The scope of work and cost estimate to mothball the existing King County Courthouse needs further study.

Estimated Timeline for Implementation: The following is an estimate for design and construction of new courthouse building and vacation of the existing King County Courthouse. The construction duration is given as a range, dependent upon the final phasing plan. [Reference McMillen Jacobs Associates schedules in Section 6.1 of this report]

- Site Rezone: 540-730 days
- Land Use Amendment: 365-540 days
- PCD Process: Unknown
- Design Procurement: 200 days
- Design:
- Const. Procurement: 365 days
- Construction: 840 1000 days

365 days

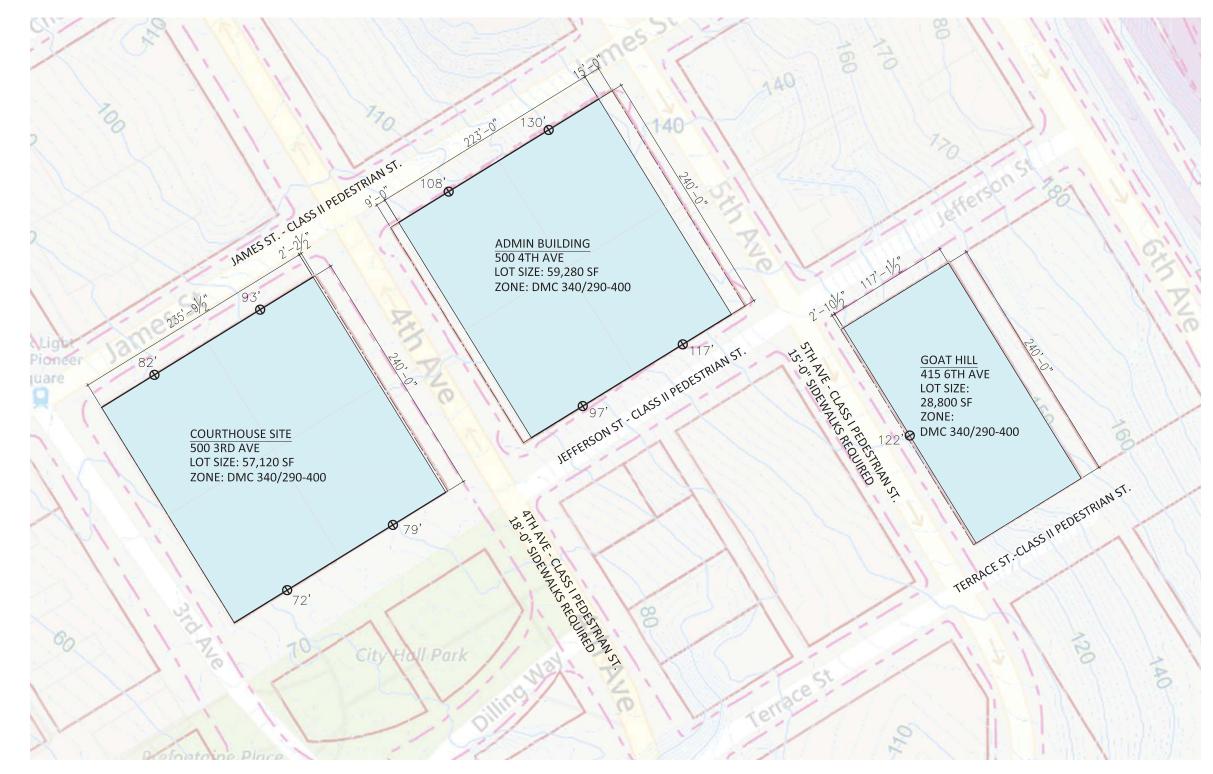
• Mothball Process: 120 days

KING COUNTY COURTHOUSE Ordinance 18189 | Project No. 1124472 Proviso P5 Response





- All sites located within DMC 340/290-400 zone. 340' is the limit for non-residential uses.
- Buildable area has been revised to accomodate required sidewalk widths.
- Base FAR-5 & Max FAR-10 (Max FAR available through bonuses)
- Average grade plane shown per 23.86.006.E.3.b





KING COUNTY COURTHOUSE Ordinance 18189 | Project No. 1124472 Proviso P5 Response





OPTION 1: MAX FAR

- Utilizes max FAR of 10
- Ground floor commercial not included in FAR
- 20 sf of open space required for 1,000 sf of gross office floor area if 85,000 or more. The open space is shown as reference and location may change
- All structures unaffected by helipath

FAR - 10 SITE AREA - 57,120 OFFICE AREA (FAR)- 571,200 COMMERCIAL AT GRADE- 56,640 OPEN SPACE REQUIRED- 11,424

FAR - 10 SITE AREA - 59,280 OFFICE AREA (FAR)- 592,800 COMMERCIAL AT GRADE- 53,520 OPEN SPACE REQUIRED- 11,856

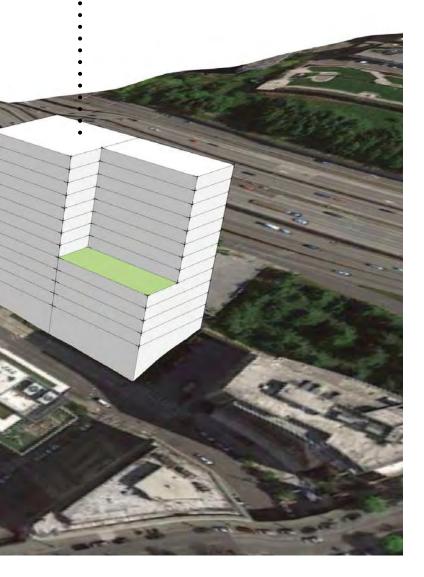
FAR - 10

KING COUNTY COURTHOUSE Ordinance 18189 | Project No. 1124472 Proviso P5 Response



22 July 2016

SITE AREA - 28,800 OFFICE AREA (FAR)- 288,000 COMMERCIAL AT GRADE- 28,080 OPEN SPACE REQUIRED- 5,760





OPTION 2: MAX BUILDING HEIGHTS

FAR - 18.6 SITE AREA - 57,120 OFFICE AREA (FAR)- 1,066,835 COMMERCIAL AT GRADE- 56,640 **OPEN SPACE REQUIRED- 21,336**

FAR - 16.5 SITE AREA - 59,280 OFFICE AREA (FAR)- 977,121 COMMERCIAL AT GRADE- 53,520 **OPEN SPACE REQUIRED- 19,542**

2 LEVELS AFFECTED

..

FAR - 19.7

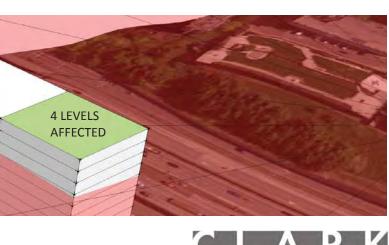
- Buildings shown at max building heights of 340'-0" above average grade plane.
- Exceeds maximum FAR. Utilizes Planned Community Development (PCD) to achieve greater FAR.
- Ground floor commercial not included in FAR
- Width & depth exceeding 200' require max facade above 240' to be 145' along North/South axis
- 20 sf of open space required for 1,000sf of gross office floor area if 85,000 or more.

HELIPATH (RED) AFFECTS UPPER LEVELS • • •

KING COUNTY COURTHOUSE Ordinance 18189 | Project No. 1124472 Proviso P5 Response King County

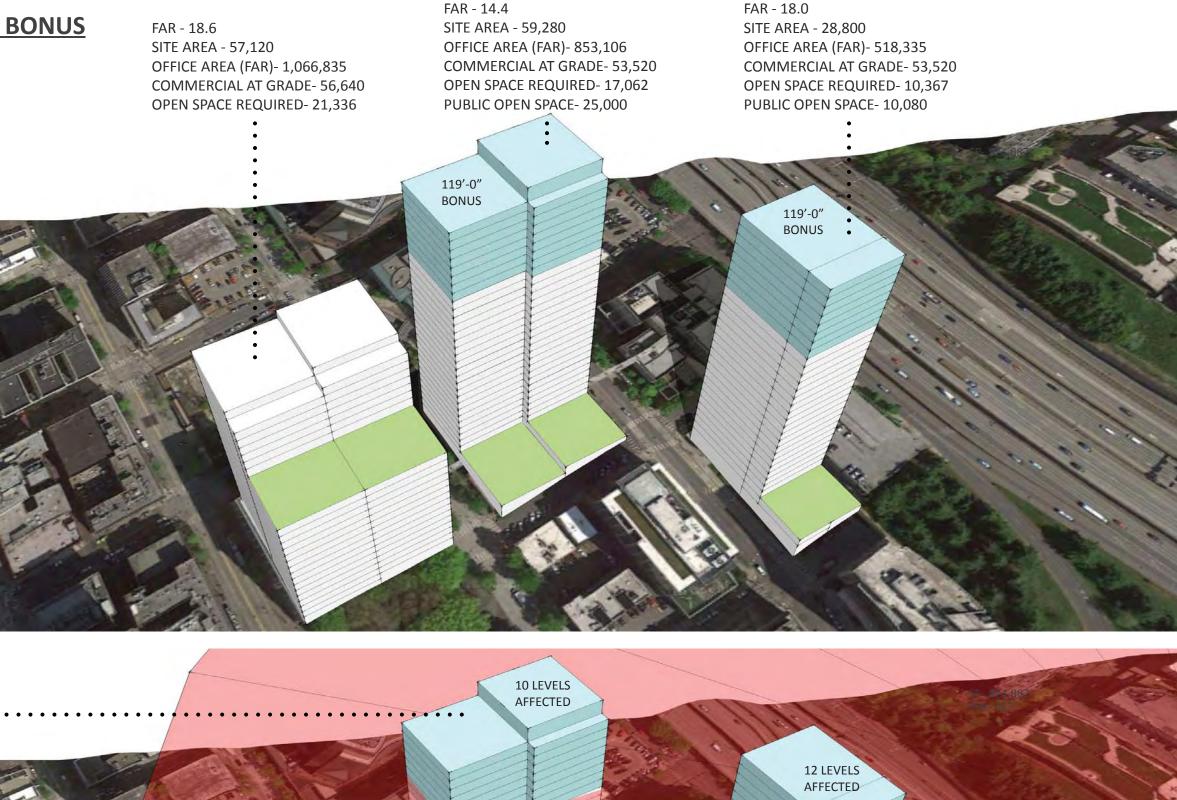
22 July 2016

SITE AREA - 28,800 OFFICE AREA (FAR)- 569,227 COMMERCIAL AT GRADE- 53,520 **OPEN SPACE REQUIRED- 11,384**






OPTION 3: OPEN SPACE HEIGHT BONUS



- Structure in DMC 340/290-400 that abuts a DOC1 zone can gain an additional 35% above 340' height if comply with bonus-35% of lot area or 25,00 sf is public open space
- Exceeds maximum FAR. Utilizes **Planned Community Development** (PCD) to achieve greater FAR.
- Ground floor commercial not included in FAR
- Width & depth exceeding 200' require max facade above 240' to be 145' along North/South axis
- 20 sf of open space required for 1,000sf of gross office floor area if 85,000 or more.

HELIPATH (RED) AFFECTS UPPER LEVELS • • •

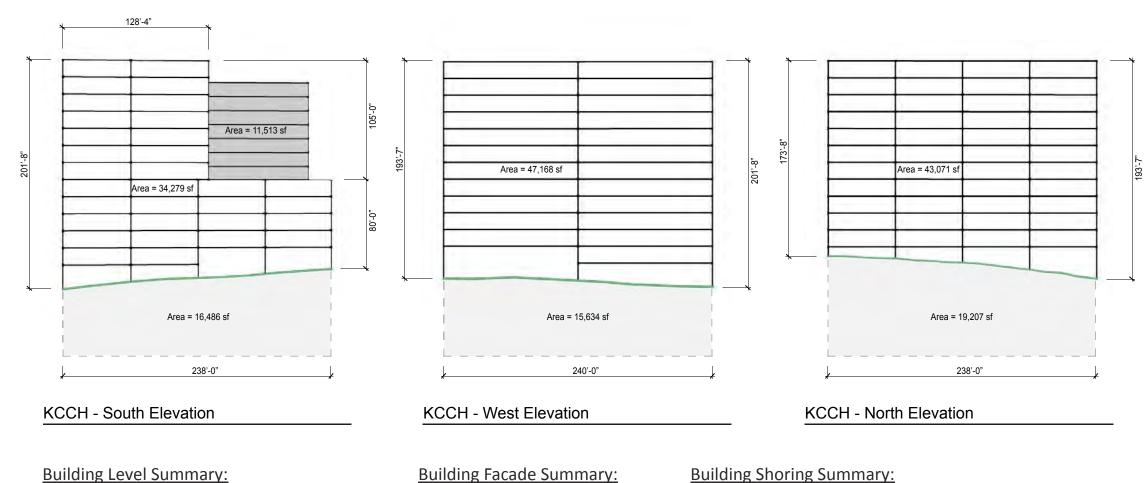


KING COUNTY COURTHOUSE Ordinance 18189 | Project No. 1124472 Proviso P5 Response





OPTION 1: MAX FAR - KING COUNTY COURTHOUSE (KCCH)



45,792 sf

47,168 sf

43,071 sf

42,975 sf

179,006 sf

<u>Building Level Summary:</u>	
Level P1-P4 (garage below grade):	228,480 sf
Level 1 (commercial at grade):	56,640 sf
Level 2-3 (garage above grade):	114,240 sf
Level 4-6:	171,360 sf
Level 7-13:	317,487 sf
Open Space:	11,765 sf
Roof Area:	45,356 sf
Total =	945,328 sf

KING COUNTY COURTHOUSE Ordinance 18189 | Project No. 1124472 Proviso P5 Response



South Facade:

West Facade:

North Facade:

East Facade:

Total =

22 July 2016

South Facade:

West Facade:

North Facade:

East Facade:

Total =


16,486 sf

15,634 sf

19,207 sf

19,826 sf


71,153 sf



KCCH - East Elevation




OPTION 1: MAX FAR - KING COUNTY ADMINISTRATION BUILDING (KCAB)



KCAB - South Elevation

<u>Building Level Summary:</u>	
Level P1-P4 (garage below grade):	219,322 si
Level 1 (commercial at grade):	53,520 si
Level 2-3 (garage above grade):	109,661 si
Level 4-6:	219,322 si
Level 7-13:	438,644 sf
Open Space:	13,653 si
Roof Area:	41,178 sf
Total =	1,095,300 sf

KING COUNTY COURTHOUSE Ordinance 18189 | Project No. 1124472 Proviso P5 Response



KCAB - West Elevation

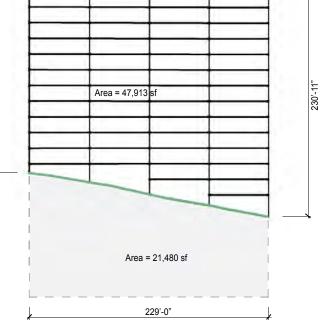
120'-3"

Building Facade Summary:	
South Facade:	50,520 sf
West Facade:	56,689 sf
North Facade:	47,913 sf
East Facade:	46,777 sf
Total =	201,899 sf


Building Shoring Summary:		
South Facade:	18,570 sf	
West Facade:	16,027 sf	
North Facade:	21,480 sf	
East Facade:	25,949 sf	
Total =	82,026 sf	



22 July 2016



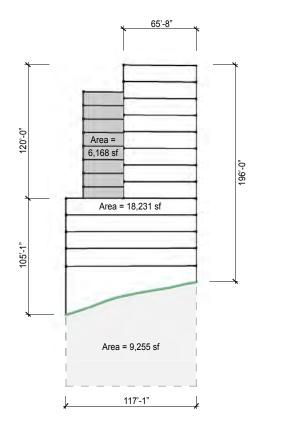
KCAB - North Elevation



KCAB - East Elevation



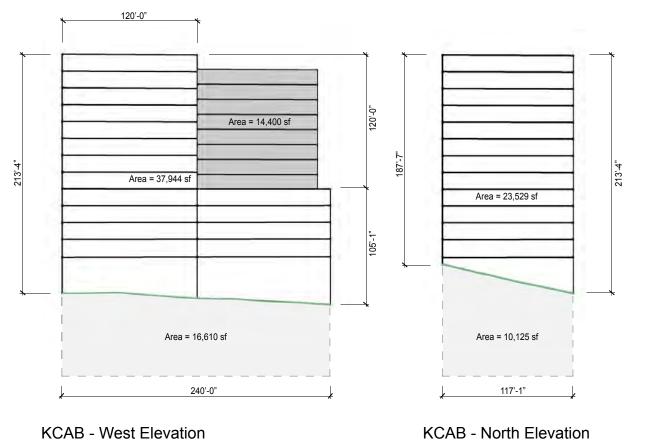
OPTION 1: MAX FAR - GOAT HILL BUILDING (GHB)



KCAB - South Elevation

Building Level Summary:	
Level P1-P4 (garage below grade):	112,440 sf
Level 1 (commercial at grade):	28,080 sf
Level 2-3 (garage above grade):	56,220 sf
Level 4-6:	84,330 sf
Level 7-14:	175,540 sf
Open Space:	6,168 sf
Roof Area:	21,943 sf
Total =	484,721 sf

KING COUNTY COURTHOUSE Ordinance 18189 | Project No. 1124472 Proviso P5 Response




KCAB - West Elevation

Building Facade Summary:	
South Facade:	24,399 sf
West Facade:	52,344 sf
North Facade:	23,529 sf
East Facade:	45,822 sf
Total =	146,094 sf

Building Shoring Summary:	
South Facade:	9,255 sf
West Facade:	16,610 sf
North Facade:	10,125 sf
East Facade:	23,137 sf
Total =	59,127 sf



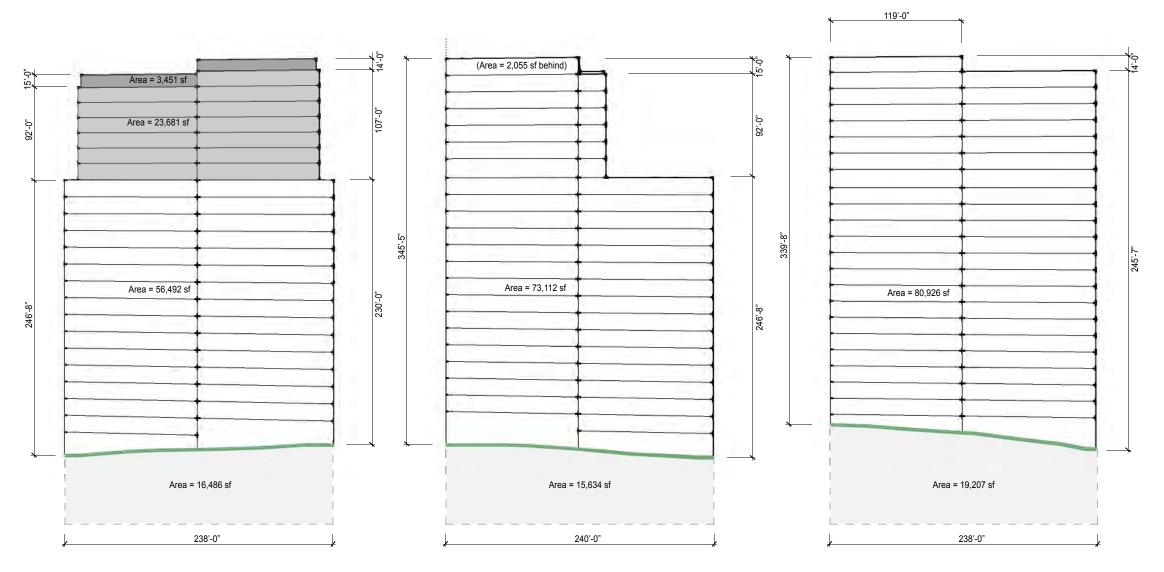
22 July 2016



KCAB - East Elevation



OPTION 2: MAX BUILDING HEIGHTS - KING COUNTY COURTHOUSE (KCCH)



KCCH - South Elevation

Building Level Summary:

Level P1-P4 (garage below grade):	226,560 sf
Level 1 (commercial at grade):	56,640 sf
Level 2-3 (garage above grade):	113,280 sf
Level 4-16:	736,320 sf
Level 17-22:	204,180 sf
Level 23:	31,055 sf
Level 24:	14,280 sf
Open Space:	22,610 sf
Roof Area:	34,030 sf
Total =	1,438,955 sf

KING COUNTY COURTHOUSE Ordinance 18189 | Project No. 1124472 Proviso P5 Response

KCCH - West Elevation

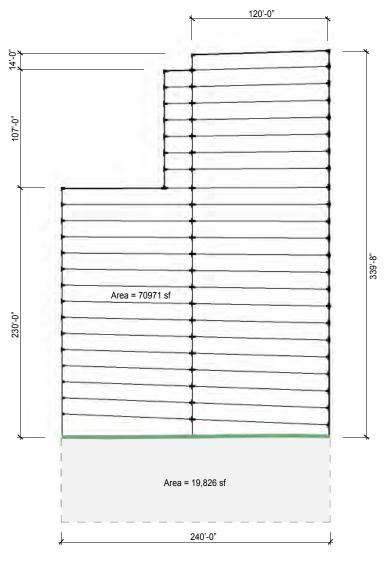
Building Facade Summary:		
South Facade:	83,624 sf	
West Facade:	75,167 sf	
North Facade:	80,926 sf	
East Facade:	70,971 sf	
Total =	310,688 sf	

KCCH - North Elevation

Building Shoring Summary:		
South Facade:	16,486 sf	
West Facade:	15,634 sf	
North Facade:	19,207 sf	
East Facade:	19,826 sf	
Total =	71,153 sf	

King County

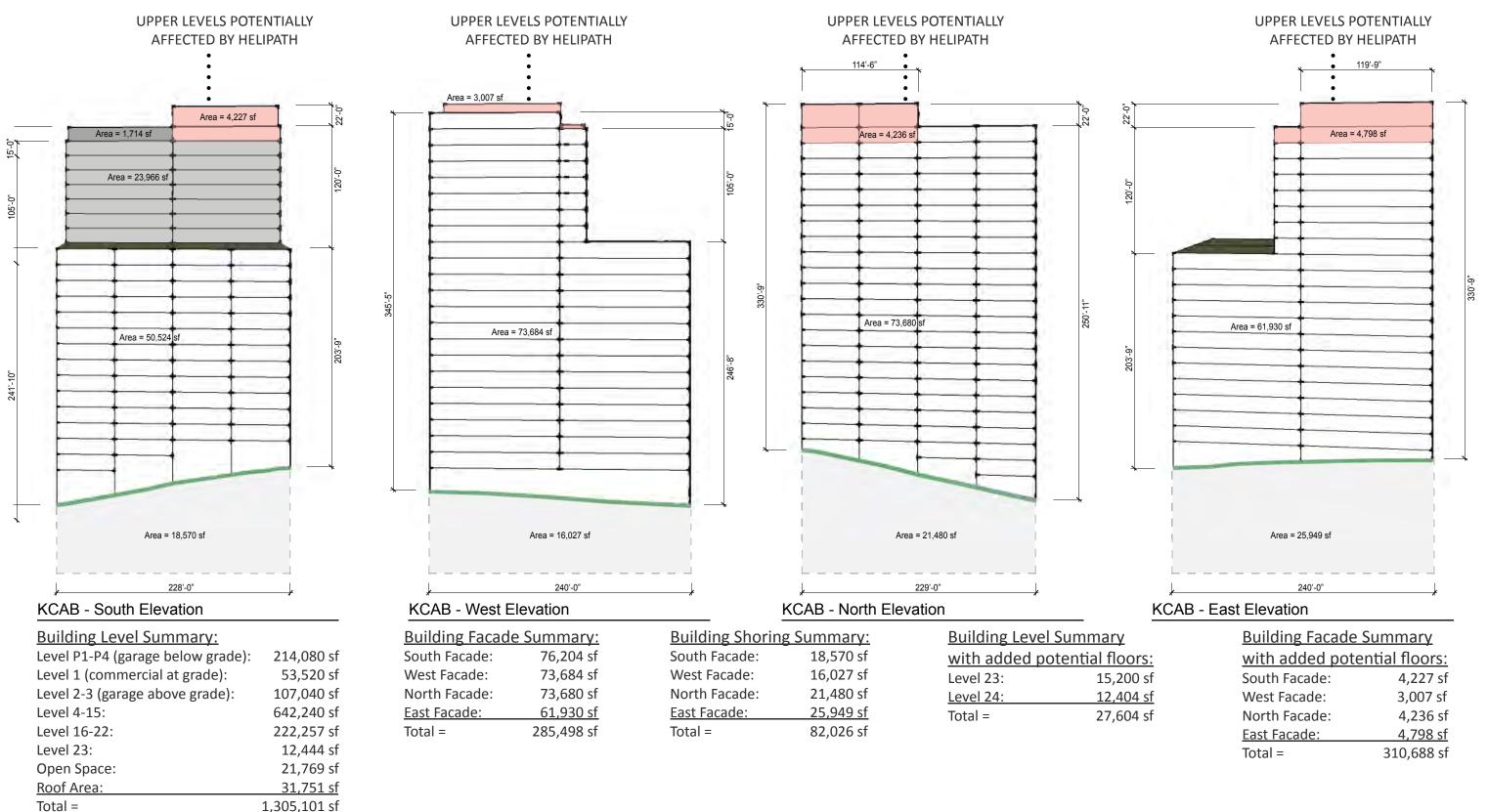
22 July 2016



KCCH - East Elevation



OPTION 2: MAX BUILDING HEIGHTS - KING COUNTY ADMINISTRATION BUILDING (KCAB)



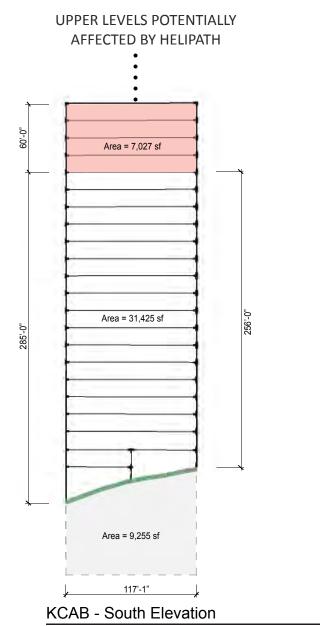
KING COUNTY COURTHOUSE Ordinance 18189 | Project No. 1124472 Proviso P5 Response

King County



0-.0%

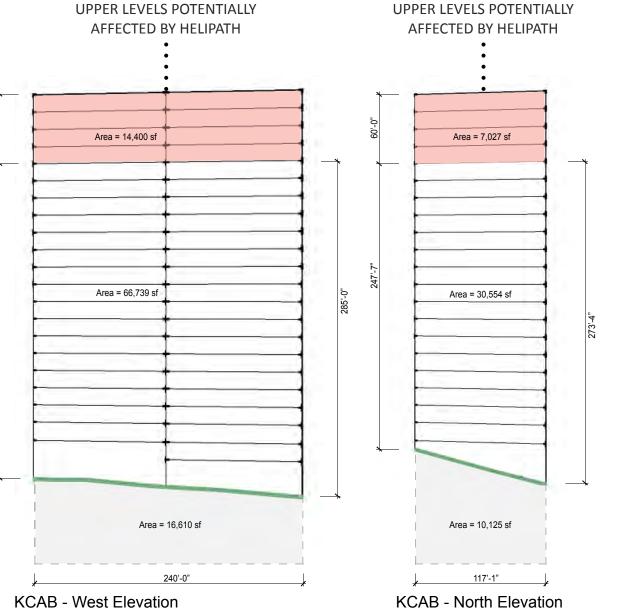
OPTION 2: MAX BUILDING HEIGHTS - GOAT HILL BUILDING (GHB)



Building Level Summary:	
Level P1-P4 (garage below grade):	112,440 sf
Level 1 (commercial at grade):	28,110 sf
Level 2-3 (garage above grade):	56,220 sf
Level 4-18:	421,650 sf
Open Space:	14,055 sf
Roof Area:	14,055 sf
Total =	646,530 sf

KING COUNTY COURTHOUSE

Ordinance 18189 | Project No. 1124472 Proviso P5 Response



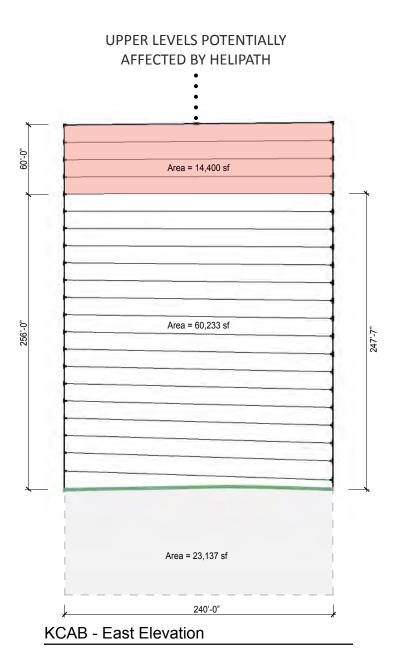
KCAB - West Elevation

Building Facade Summary:		
South Facade:	31,425sf	
West Facade:	66,739 sf	
North Facade:	30,554 sf	
East Facade:	60,233 sf	
Total =	188,951 sf	

Building Shoring Summary: South Facade: 9,255 sf West Facade: 16,610 sf 10,125 sf North Facade: 23,137 sf East Facade: 59,127 sf Total =

Building Level Summary with added potential floors: <u>Leve</u>l 19-22: 112,440 sf 112,440 sf Total =





Building Facade Summary			
with added potential floors:			
South Facade: 7,027 st			
West Facade: 14,400 sf			
North Facade: 7,027 st			
East Facade: 14,400 st			
Total = 42,854 st			



SECTION 1.3: LEGAL ADVICE ON THE POTENTIAL REDEVELOPMENT SCENARIOS

McCullough Hill Leary, PS

MEMORANDUM

TO:	Scott Clark
FROM:	Jessie Clawson
DATE:	June 28, 2016
RE:	King County Courthouse redevelopment Zoning and Entitlement Review

Clark Design Group has been asked to review potential options associated with replacement ore rebuild of the King County Courthouse. Clark has been aked to look at potential redevelopment on one of three County-owned sites:1) the Administration Building (500 4th Avenue), 2) the Courthouse Building (516 3rd Avenue), and 3) the Goat Hill building (425 5th Avenue) (together, the "Properties"). The memorandum is based on a general review of the Properties and the City of Seattle land use code. It is also based on a review of the massing options and zoning analysis prepared by Clark Design Group.

The Properties.

Zoning and Allowed Uses Analysis. The Properties are zoned DMC 340/290-400. The maximum height for commercial uses, which would include the courthouse use, is 340 feet. The base FAR is 5, the maximum FAR is 10. In order to obtain the maximum FAR of 10, the FAR between 5 and 10 must be "purchased" through the payment of a combination of affordable housing incentive zoning fees, Transferable Development Rights, and Regional Development Credits. SMC 23.49.011.A. Automobile parking is not required for any use downtown. SMC 23.49.019. Street level uses (retail, restaurant, etc) will be required on some of the street frontages, depending on the applicable street.

Obtaining Additional FAR. It is our understanding that in order to obtain the amount of floor area necessary to accommodate courthouse functions, the FAR for the Project would need to exceed the 10 maximum FAR permitted under the Land Use Code in the DMC 390/290-400 zone. Clark has asked us to provide information related to options as to how the FAR limits could be expanded to accommpdate the needed courthouse FAR. The following options may allow additional FAR on the site:

Site Specific Rezone. Two zones allow more height and FAR than the currently applicable • zone on the Properties. The DOC1 zone allows unlimited height and a base FAR of 6, maximum FAR of 20. The DOC2 zone allows a height limit of 600 feet and a base FAR of 5, maximum FAR of 14. SMC 23.49.011 Table A. The rezone process would likely be associated with a Contract Rezone, which would review the specific project through the Master Use Permit process, and the City Council would act at the end of the process to

KING COUNTY COURTHOUSE Ordinance 18189 | Project No. 1124472 Proviso P5 Response



June 30, 2016 Page 2 of 3

approve the zoning and the project. Timing for a contract rezone can vary, but generally takes 18-24 months. Contract rezones involve a high degree of risk due to a) much money is spent on design and Master Use Permit review and no certainty regarding the rezone may be had until the end; b) a contract rezone is a quasi-judicial proceeding and therefore the City Council cannot be lobbied; c) although the Council may not be lobbied related to their decision, this will certainly be a very politicized project.

- PCD review and approval are:
 - the determination regarding the need for additional DRB review.
 - prepared for individual buildings.

MCCULLOUGH HILL LEARY, PS LAND USE LAW | REAL ESTATE LAW | BUSINESS LAW

22 July 2016

CONFIDENTIAL

• <u>A Land Use Code Amendment.</u> A Land Use Code amendment could be obtained to amend the existing zoning to allow for a courthouse use to be exempt from FAR limitations (thereby allowing the courthouse to fit within the 340' height limit with no FAR limit). The Land Use Code amendment is a legislative decision made by the City Council. As a legislative decision, the City Council may be lobbied. A Land Use Code amendment can occur fairly quickly when consensus has been reached between the Mayor and the Council, although a public hearing will need to be held. SEPA review of the amendment would also need to be completed. Once the code amendment was passed, the Project would undergo typical Master Use Permit/Design Review which can last approximately 12-18 months.

Planned Community Development (PCD): PCD's are authorized under the downtown code. The PCD process is intended to provide longer-term entitlement for larger projects designed to be developed on a phased basis. Portions of a project may exceed the floor area ratio permitted in the zone or zones in which the PCD is located, but the maximum chargeable floor area allowed for the PCD as a whole shall meet the requirements of the zone or zones in which it is located—thus, the three sites could be combined into one to allow for one site to maximize its FAR potential. PCD approval is purely administrative, and does not require any special public review or City Council action. No PCD has been approved in the last 20 years (since design review commenced or the new code was adopted). However, a PCD is currently under review by SDCI for Urban Visions' "S" Development in the Staidum East area of South Downtown. The practical components of

o <u>Design Review</u>. The Design Review Board (DRB) would review the PCD. The result of this review would be preparation of a "design handbook" for the PCD (rather than approval of individual buildings). Future master use permits (MUPs) for individual buildings would be reviewed by SDCI staff against the criteria of the design handbook. As long as the individual project was consistent with the design handbook, no additional DRB review of that project would be required. If the individual building did not conform to the design handbook in some fashion, then DRB review of that individual project would be required. DPD staff would make

o <u>SEPA Review</u>: An environmental impact statement (EIS) would be prepared for the PCD. Following PCD approval, as long as individual building proposals were consistent with the project EIS, no further SEPA review would be required. In some cases, an EIS addendum – which is an expedited review process – may be



SECTION 1.3: LEGAL ADVICE ON THE POTENTIAL REDEVELOPMENT SCENARIOS

June 30, 2016 Page 3 of 3

- <u>*Project Mitigation*</u>: The PCD approval process would also identify, by phase, the necessary mitigation for the overall project. Absent changed conditions in the future, this mitigation assessment should provide predictability for the life of the PCD.
- <u>Exceptions to Development Standards</u>. A PCD approval allows the applicant to vary certain development standards in the Code, thus allowing greater flexibility in design. Most important, allowable FAR may be determined based upon the entire PCD area (ignoring intervening streets and alleys), rather than on a site-by-site basis. This mechanism effectively allows the transfer of density from block to block within a PCD, without the need to satisfy other Code requirements for transfer of development rights.
- <u>Extended Vesting</u>: MUP approvals are only valid for a maximum of 5 years. PCD approval provides the opportunity to establish a longer vesting period, up to 15 or 20 years or more.
- Construction Permitting: Under the PCD process, individual building projects assuming they are consistent with the design handbook and the EIS would not require additional design review or SEPA review. As such, they are eligible for a "Type I" MUP approval, which: (i) requires no public notice; (ii) does not require posting of the "large white sign"; (iii) has no comment period; and (iv) is not appealable to the Hearing Examiner. Type I MUP approval can occur as part of construction permit approval, meaning that once PCD approval is obtained individual buildings can go directly to construction permitting (assuming they are consistent with the design handbook and the EIS). This provides a several-month time advantage over competing projects that are required to undergo the normal "Type II" MUP review (i.e., large white sign, public notice, comment period, appeal period).
- <u>Public Benefits</u>. A PCD must adequately provide three or more "public benefits" from a list provided in the Code, as determined by DPD. A public meeting is held at the outset of the PCD review process, for the purpose of taking input on the prioritization of public benefits for the PCD. The list of "public benefits" is set forth in SMC 23.49.016.F.1:
 - a. low-income housing,
 - b. townhouse development,
 - c. historic preservation,
 - d. public open space,
 - e. implementation of adopted neighborhood plans,
 - f. improvements in pedestrian circulation,
 - g. improvements in urban form,
 - h. improvements in transit facilities, and/or
 - i. other elements that further an adopted City policy and provide a demonstrable public benefit.

KING COUNTY COURTHOUSE Ordinance 18189 | Project No. 1124472 Proviso P5 Response



22 July 2016

CONFIDENTIAL





CHAPTER 2

List of Possible Projects



KING COUNTY COURTHOUSE Ordinance 18189 | Project No. 1124472 Proviso P5 Response









View of ducts and piping inside vertical mechanical, electrical, and plumbing shaft. CDG photo, March 31, 2016.



View of space inside vertical mechanical, electrical, and plumbing shaft. CDG photo, May 31, 2016.

KING COUNTY COURTHOUSE Ordinance 18189 | Project No. 1124472 Proviso P5 Response

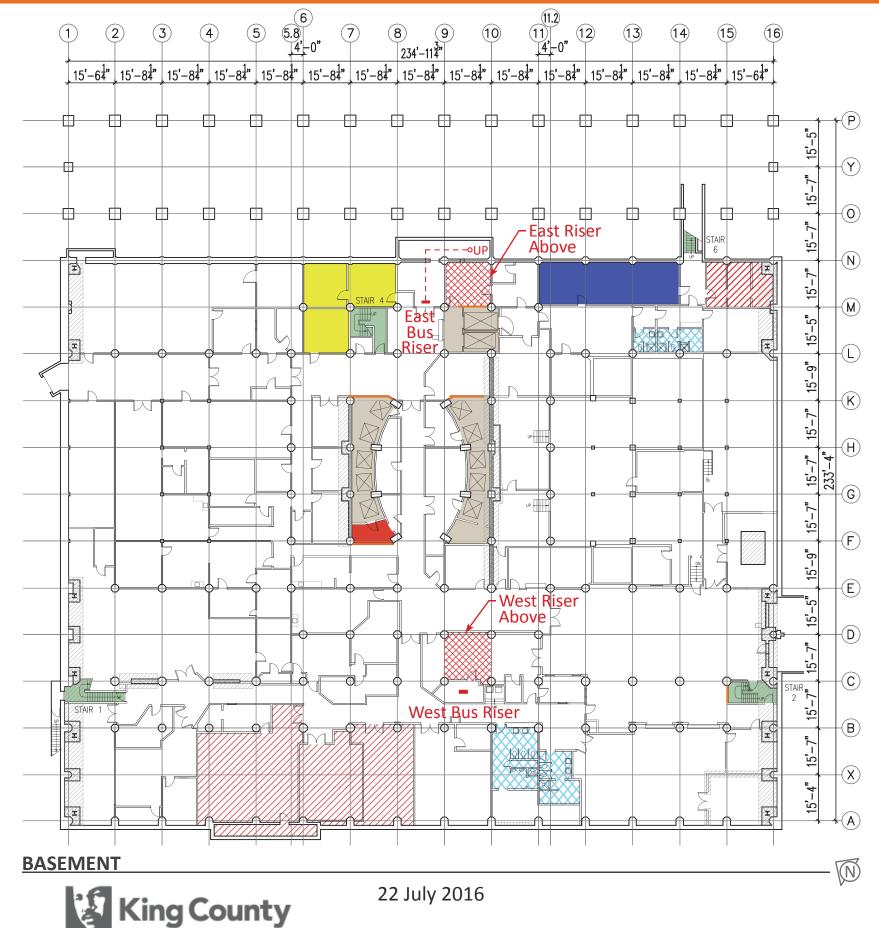


PLAN DIAGRAMS OF EXISTING INTERIOR CONDITIONS:

The plan diagrams on the following pages illustrate the locations of existing mechanical, electrical, plumbing, and low voltage telecommunications equipment, including ducting, piping, vertical risers, and plumbing chases.

These plan diagrams are intended to help familiarize the reader with the locations of existing mechanical, electrical, plumbing, and telecommunications services within the King County Courthouse.





KING COUNTY COURTHOUSE Ordinance 18189 | Project No. 1124472 Proviso P5 Response





Vertical MEP shaft / chase

////, Electrical distribution / rooms

Elevator hoistway

Stairs



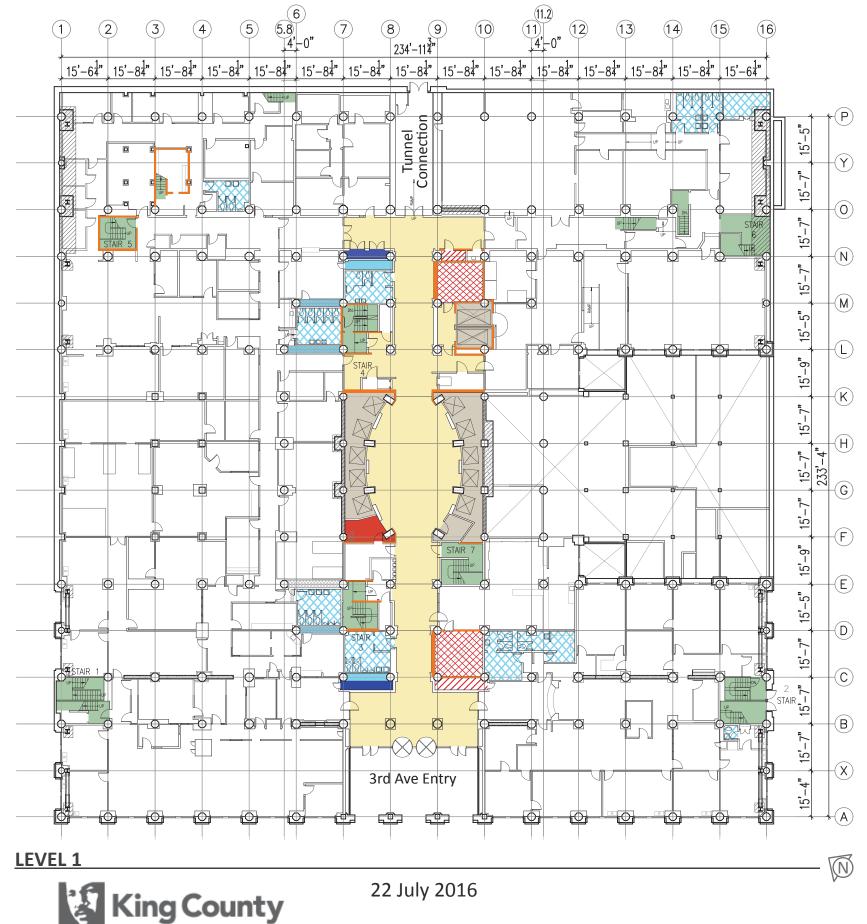
Restrooms

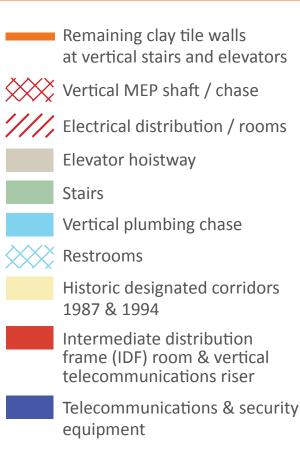
Intermediate distribution frame (IDF) room & vertical telecommunications riser

Telecommunications & security equipment


Basement telecommunications room and telecommunications connection to King County Administration Building

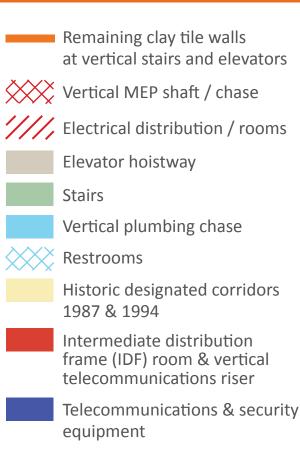




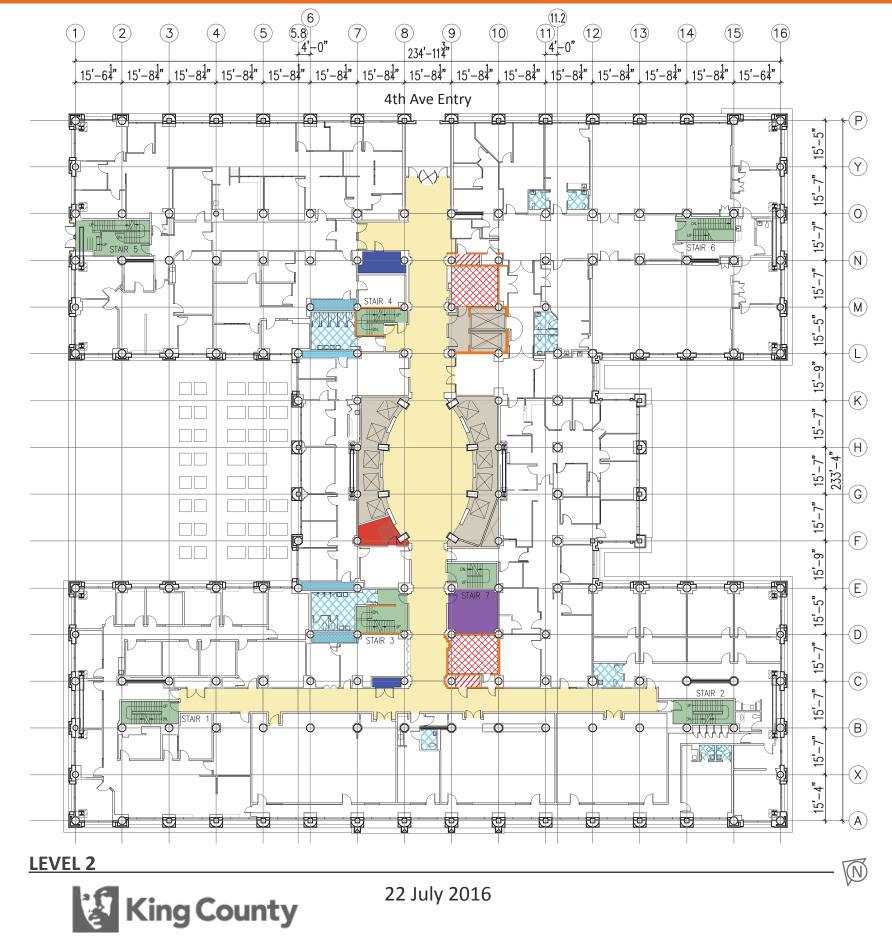






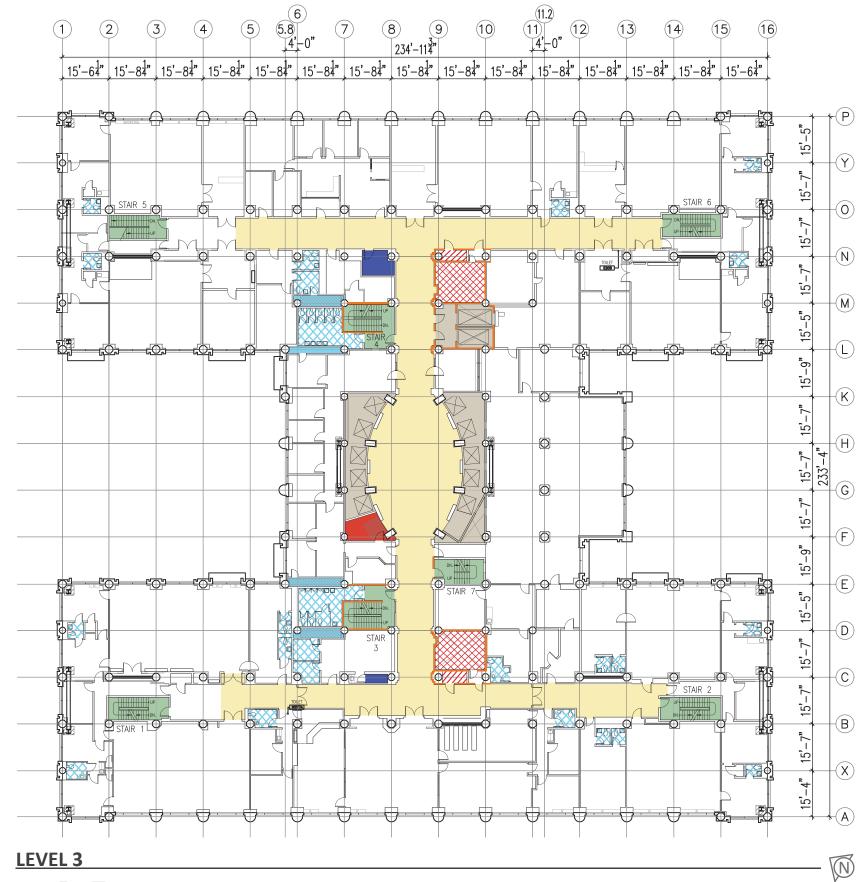











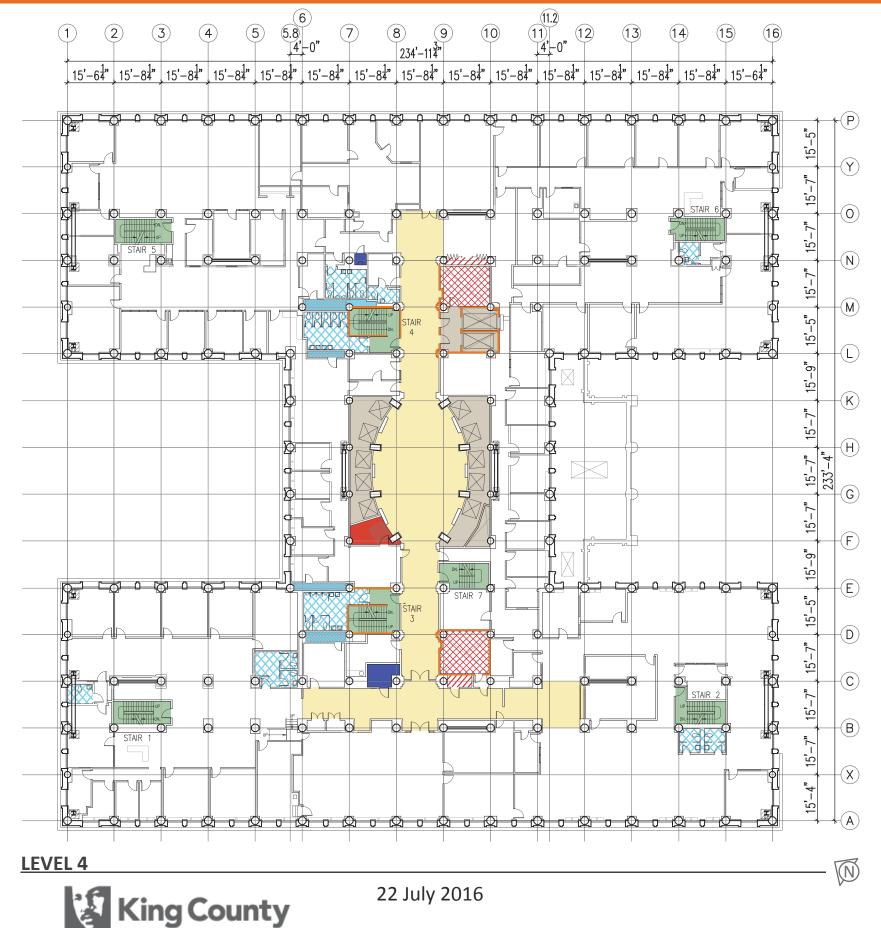



KING COUNTY COURTHOUSE Ordinance 18189 | Project No. 1124472 Proviso P5 Response



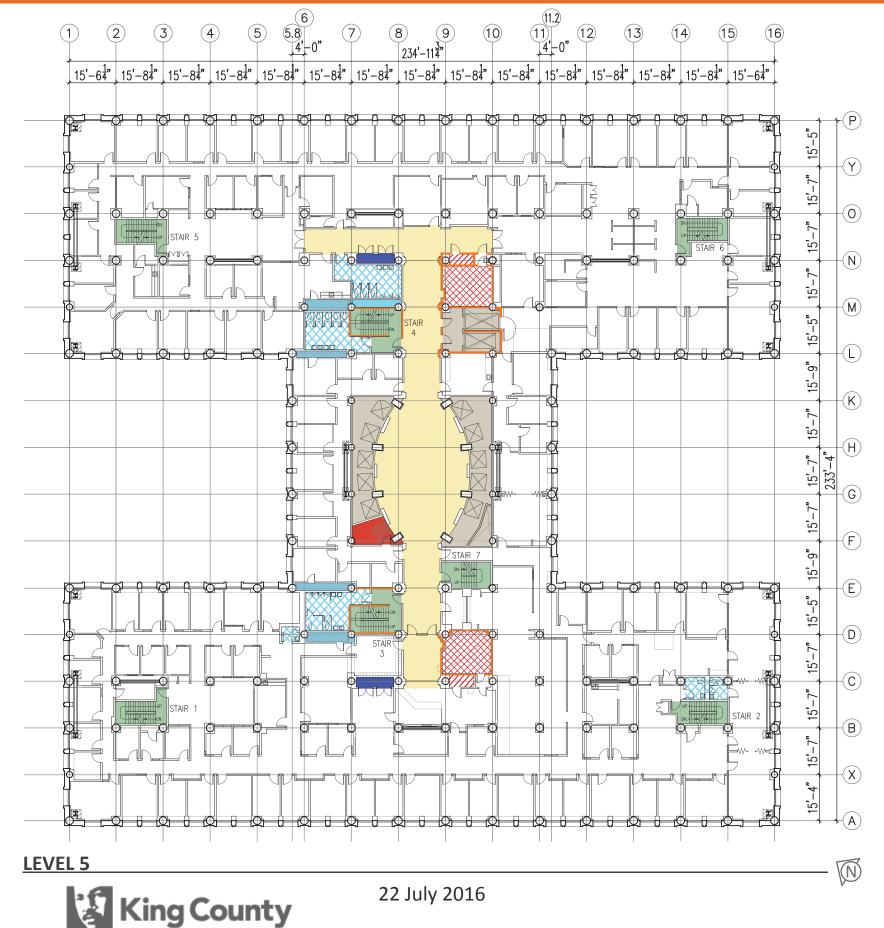


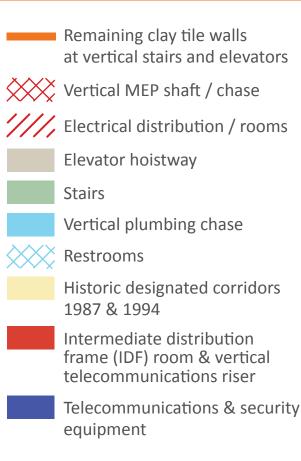




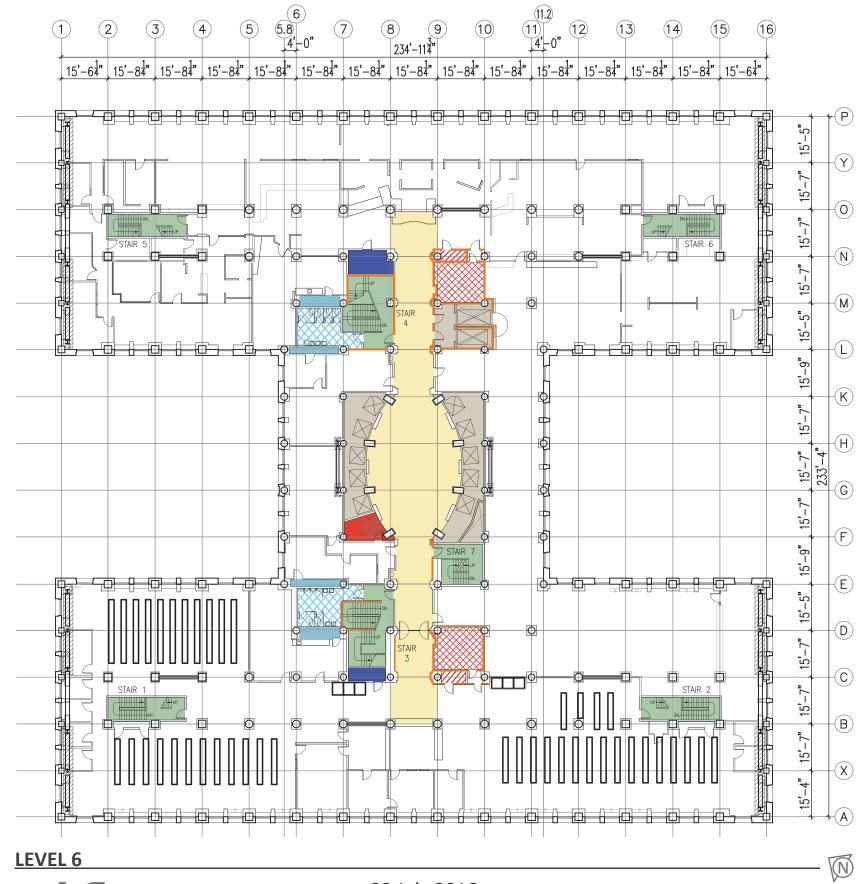






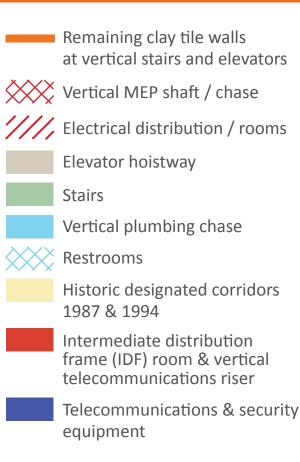




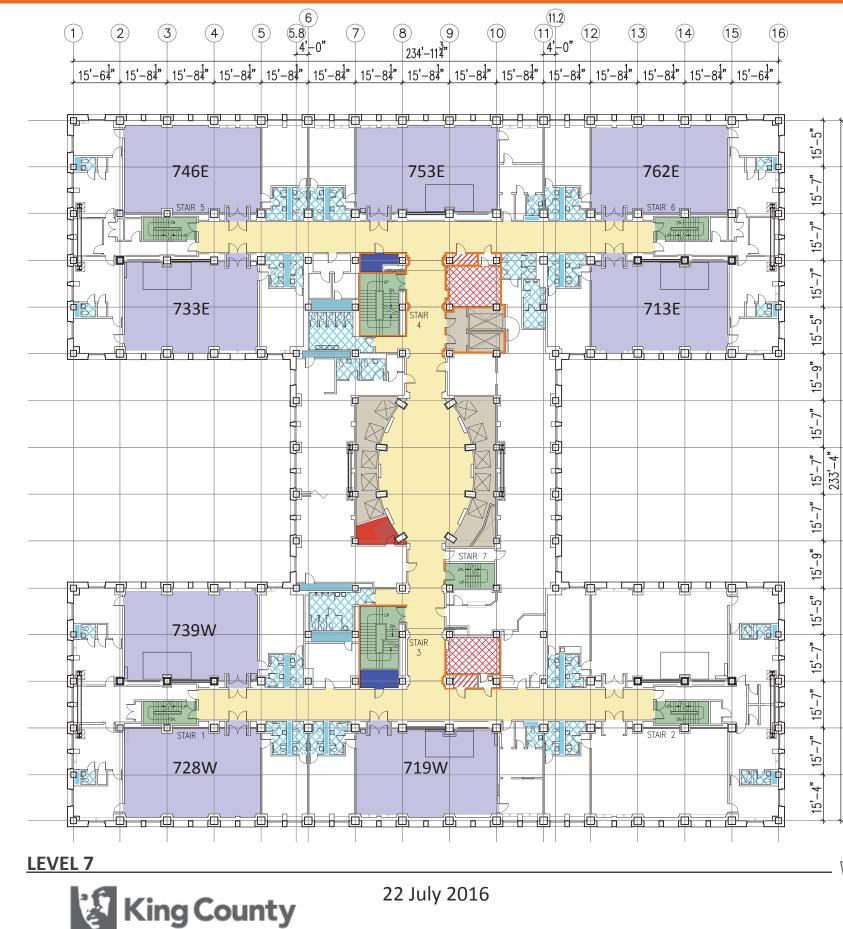


KING COUNTY COURTHOUSE Ordinance 18189 | Project No. 1124472 Proviso P5 Response









KING COUNTY COURTHOUSE Ordinance 18189 | Project No. 1124472 Proviso P5 Response

	Remaining clay tile walls at vertical stairs and elevators
$\bigotimes\!\!\!\!\!\bigotimes$	Vertical MEP shaft / chase
////	Electrical distribution / rooms
	Elevator hoistway
	Stairs
	Vertical plumbing chase
\times	Restrooms
	Historic designated corridors 1987 & 1994
	Historic court rooms <u>Courtrooms:</u> 713E: "Traditional Dark" 719W: "Traditional Light" 720W: "Traditional Light" 733E: "Traditional Dark" 739W: "Traditional Light" 746E: "Traditional Dark" 753E: "Traditional Dark" 762E: "Traditional Dark" 762E: "Traditional Dark" Note: This refers to the color of the wood stain in the courtroom, as described in the historic designation memorandum of understanding.
	Intermediate distribution frame (IDF) room & vertical telecommunications riser
	Telecommunications & security equipment

t P

-(Y)

 \bigcirc

 \overline{N}

-(M)

(L)

K

-(H)

G

(F)

(E)

 \bigcirc

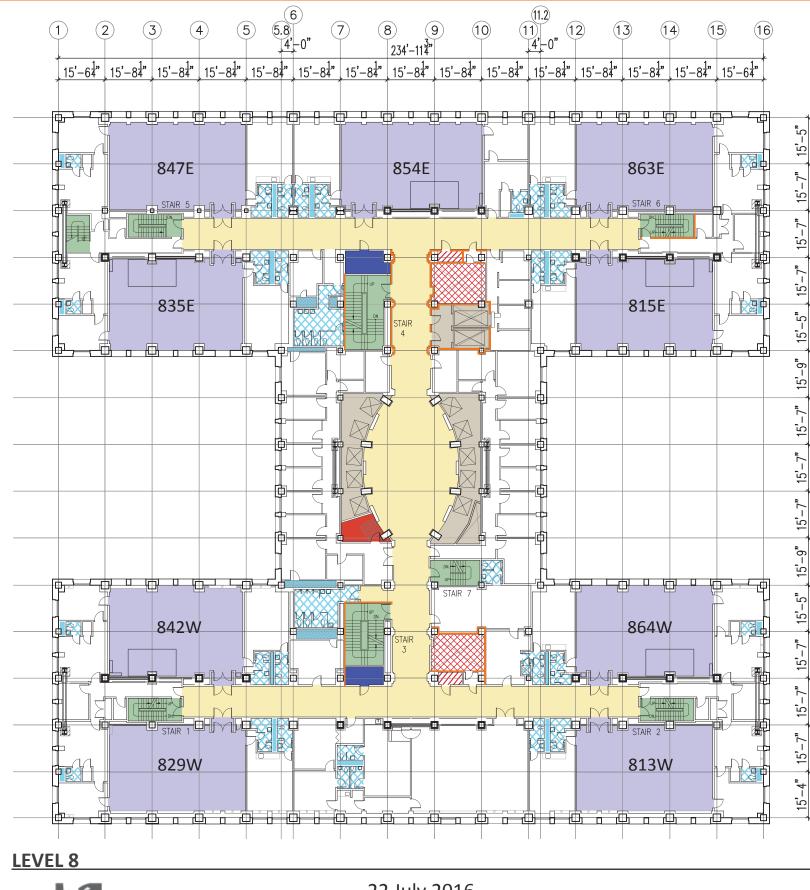
 \bigcirc

 (B)

 (\mathbf{X})

+(A)





KING COUNTY COURTHOUSE Ordinance 18189 | Project No. 1124472 Proviso P5 Response



22 July 2016

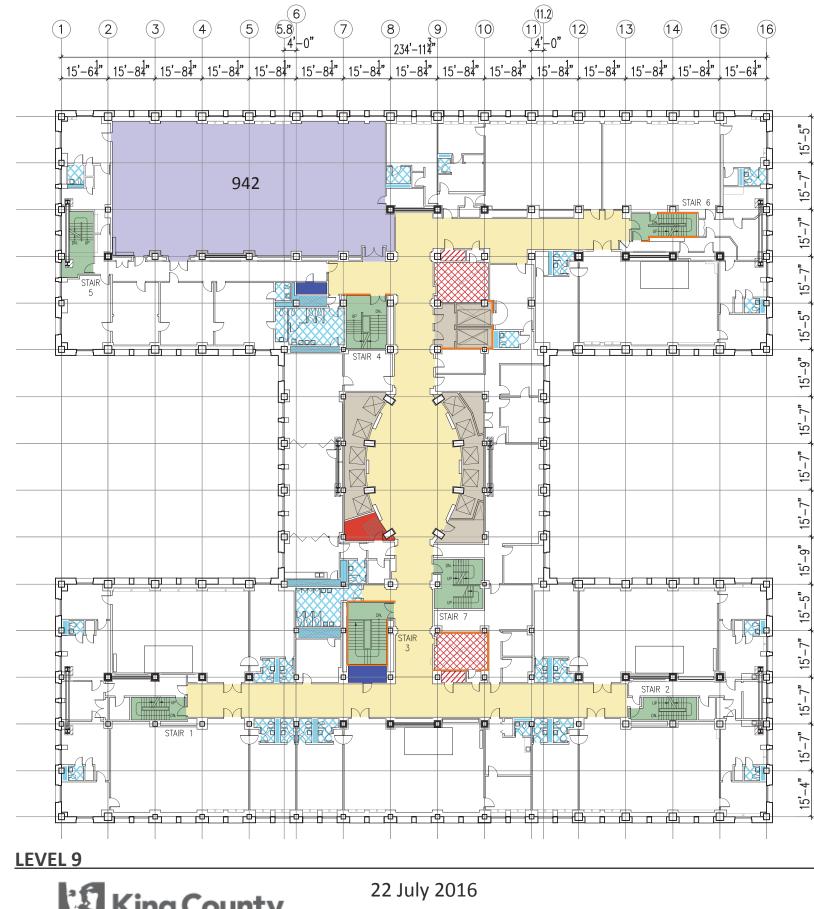
	Remaining clay tile walls at vertical stairs and elevators			
\times	Vertical MEP shaft / chase			
////	Electrical distribution / rooms			
	Elevator ho	Elevator hoistway		
	Stairs	Stairs		
	Vertical plu	mbing chase		
$\times\!\!\times\!\!\times$	Restrooms			
	Historic des 1987 & 199	signated corridors 94		
	Historic court rooms			
	wood stain as describe	"Traditional Dark" "Traditional Dark" "Traditional Dark" "Traditional Dark" "Traditional Dark" "Traditional Dark" "Traditional Dark" "Traditional Dark" "Traditional Dark" to the color of the in the courtroom, d in the historic memorandum of		

Intermediate distribution frame (IDF) room & vertical telecommunications riser

Telecommunications & security equipment

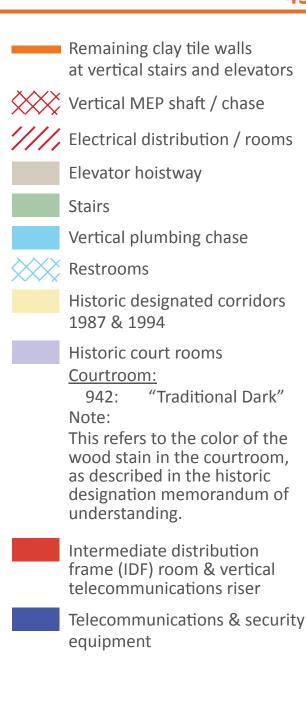






KING COUNTY COURTHOUSE Ordinance 18189 | Project No. 1124472 Proviso P5 Response

King County



†P

 (\mathbf{Y})

0

-(N)

(M)

(L)

(K)

-(H)

 \bigcirc

(F)

(E)

(D)

(C)


(B)

 (\mathbf{X})

-(A)

233'-





KING COUNTY COURTHOUSE Ordinance 18189 | Project No. 1124472 Proviso P5 Response



Remaining clay tile walls at vertical stairs and elevators

Vertical MEP shaft / chase


Levator equipment room

Elevator hoistway

Stairs

Vertical plumbing chase





KING COUNTY COURTHOUSE Ordinance 18189 | Project No. 1124472 Proviso P5 Response Remaining clay tile walls at vertical stairs and elevators



Electrical distribution / rooms

Elevator hoistway

Stairs


Vertical plumbing chase



Restrooms

Intermediate distribution frame (IDF) room & vertical telecommunications riser





KING COUNTY COURTHOUSE Ordinance 18189 | Project No. 1124472 Proviso P5 Response Remaining clay tile walls at vertical stairs and elevators



Electrical distribution / rooms

Elevator hoistway

Stairs

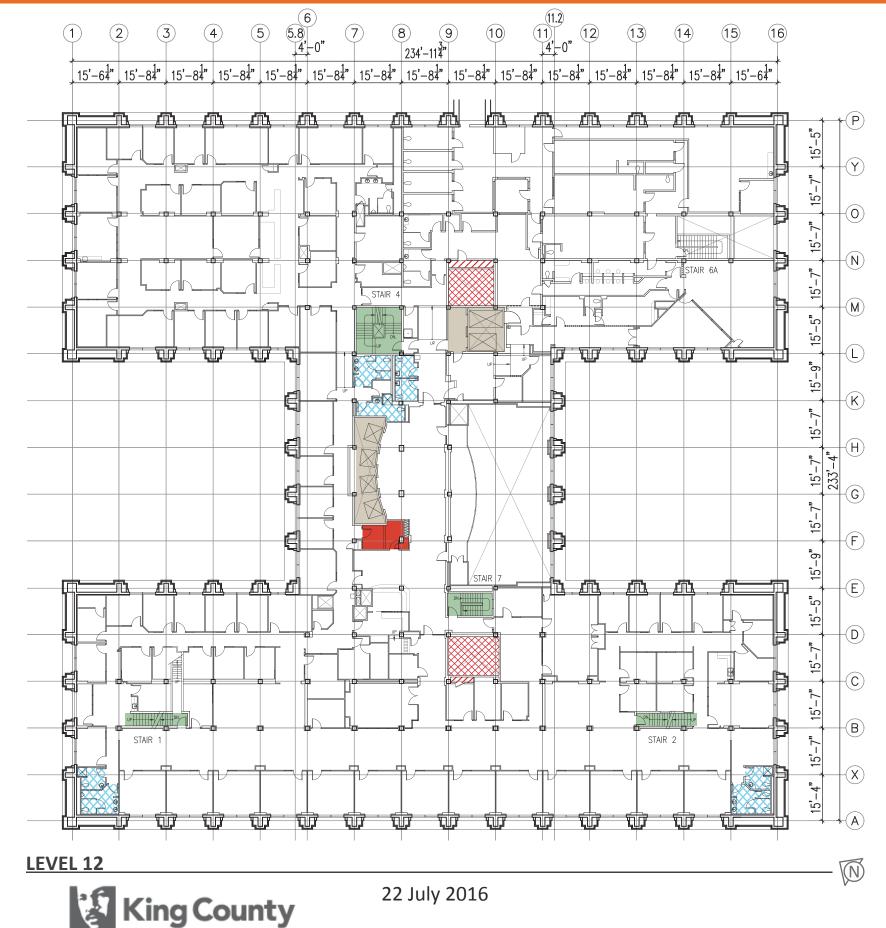
Vertical plumbing chase



Restrooms

Intermediate distribution frame (IDF) room & vertical telecommunications riser





KING COUNTY COURTHOUSE Ordinance 18189 | Project No. 1124472 Proviso P5 Response Remaining clay tile walls at vertical stairs and elevators



Electrical distribution / rooms

Elevator hoistway

Stairs

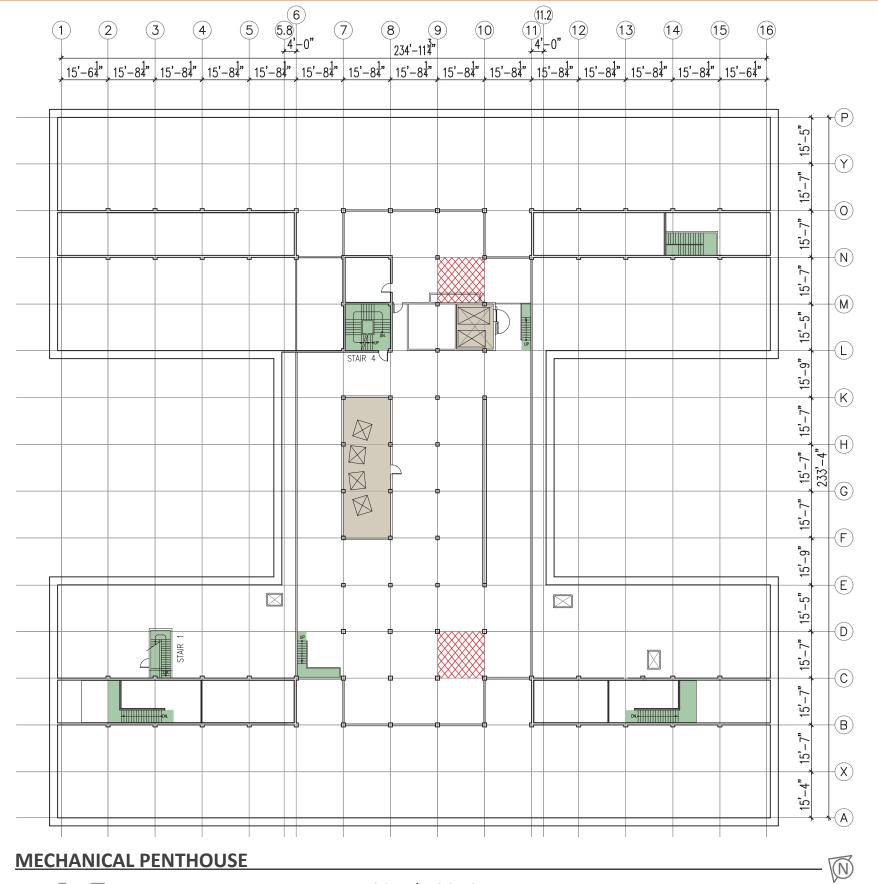
Vertical plumbing chase



Restrooms

Intermediate distribution frame (IDF) room & vertical telecommunications riser





KING COUNTY COURTHOUSE Ordinance 18189 | Project No. 1124472 Proviso P5 Response



22 July 2016



Vertical MEP shaft / chase

Elevator hoistway

Stairs



Section Contents

1

Heatin	g, Ventilation, and Air Conditioning (HVAC) Systems
	rent Systems
	em Deficiencies
,	ommended Upgrades
	led Water System
1.4.1	Chillers
1.4.1	Cooling Towers
1.4.2	Chilled and Condenser Water Pumps
1.4.3	Chilled and Condenser Water Piping
1.4.4	Chilled Water Controls
	iting Hot Water System
-	g Hot Water System Summary
1.5.1	Boilers
1.5.2	Heat Exchangers
1.5.3	Heating Hot Water Piping
1.5.4	Heating Hot Water Controls
	Distribution Systems
	ribution Systems Summary
1.6.1	Outside Air Intakes
1.6.2	Perimeter Zone Air Handling Unit
1.6.3	Fan Coil Units
1.6.4	Interior Zone Air Handling Units
1.6.5	Dual Duct Terminal Units
1.6.6	Basement Zone Air Handling Unit
1.6.7	Work Release Air Handling Units
1.6.8	Work Release Exhaust
1.6.9	IT Room Cooling
	Toilet Exhaust System
	Level 9 and Fan Room Elevator Machine Rooms Cooling
	Vertical Ductwork Risers
1.6.13	Airside Controls
1.7 Life	Safety
Life Safe	ety System Summary
1.7.2	Rooftop Smoke Hatches
1.8 LEE	D SUMMARY



22 July 2016





•••••

•••••

•••••

49

1.1 CURRENT SYSTEMS

There are two major components to the existing HVAC system in the King County Courthouse: air-side and wet-side. A brief description of these systems is provided within this section, and each system component is addressed in detail in the following sections of this chapter.

The building isometric to the right illustrates the approximate locations of major system components within the courthouse building. There is a central utility plant located in the basement that houses chillers, chilled water pumps, condenser water pumps, variable frequency drive (VFD) controls, and an air handling unit (AHU) that serves the basement zone.

Two (2) core utility shafts are utilized to route air-side and wet-side distribution vertically through the building and to the rooftop.

There is a Fan Floor above Level 12 that houses air handling units and fans serving all spaces within the building, including interior and perimeter zones

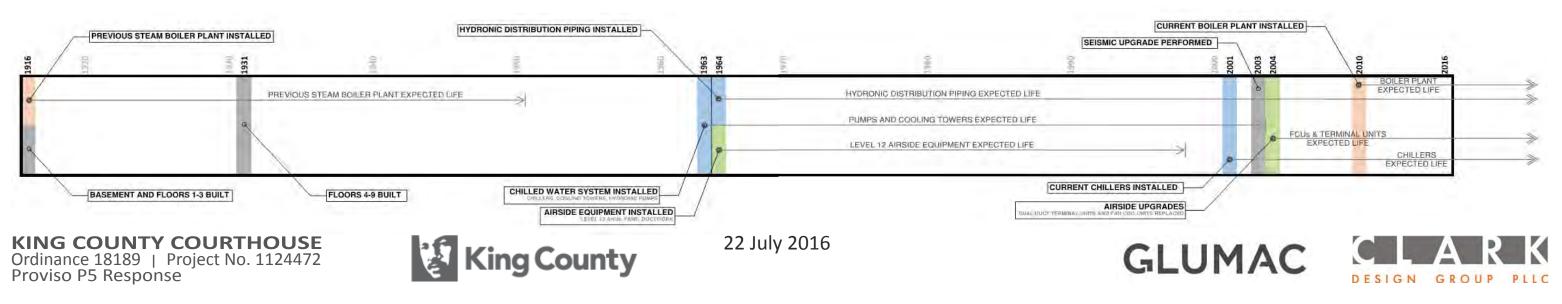
The rooftop of the building houses the hot water boiler plant as well as cooling towers that are connected to the chilled water plant with condenser water piping routed through the core utility shafts.

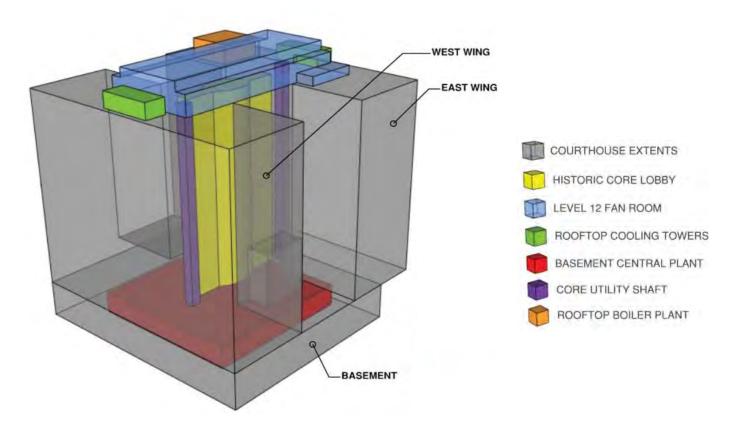
The wet-side system consists of three (3) chillers, five (5) chilled water pumps, and two (2) condenser water pumps located in the basement central plant as well as two (2) cooling towers

located on the roof. 58°F chilled water is created in each of the chillers by exchanging heat with the condenser water loop. This chilled water is run through the chilled water pumps in the basement central plant and supplied to the airside components through chilled water distribution piping. The warm condenser water is run through the condenser water pumps in the basement and taken to the cooling towers on the roof, where heat is rejected to the atmosphere.

The air-side system consists of four (4) air handling units located on the Fan Floor. Two (2) of these units are dual-duct air handling units that deliver separate streams of hot and cold air to terminal units serving the interior zones of the building. The other two (2) air handling units are standard variable air volume (VAV) units that deliver conditioned outside air to fan coil units serving the perimeter zones of the building. In addition, there is a standard variable air volume air handling unit in the basement central plant that serves the basement zone.

The timeline below illustrates when each phase of the building was constructed, when the current and previous heating, ventilation, and air conditioning systems were installed, and an indication of estimated service life for equipment installed before the year 2000.





1.2 SYSTEM DEFICIENCIES

The following sections of this chapter describe in depth the current operation and potential deficiencies of each existing system that are summarized below.

Air Handling Units: All air handling units (AHUs) are past serviceable life, leaky, and energy inefficient. In addition, the dual-duct units that serve the interior zones utilize simultaneous heating and cooling, which is extremely energy inefficient and not allowed by current state and city energy codes.

Hydronic Pumps: All chilled water and condenser water pumps are past serviceable life and are wearing out.

Cooling Towers: Cooling towers are past serviceable life and energy inefficient.

Fan Coil Units: Proper drainage of condensate off of chilled water cooling coils has not been addressed; neither drip pans nor condensate drain piping has been installed for these units.

Chilled Water System: Due to condensate drainage not being addressed for the fan coil units, the chilled water system cannot operate at optimal temperature. The supply chilled water temperature was raised to 58°F to avoid condensation on those coils, and subsequently the chillers are operating very inefficiently and the chilled water pumps have to supply a greater volume of higher temperature chilled water, which is a waste of pumping energy.

Ductwork: Much of the distribution ductwork is leaky and/or uninsulated, though the sheet metal itself is in good condition.

Hydronic Piping: Portions of the distribution piping is uninsulated or wearing thin, though the distribution system as a whole is in acceptable condition.

Controls: Though much of the controls hardware is in good condition, the control system's current sequence of operations does not allow the systems to operate at full potential or efficiency. This greatly affects the day-to-day operation of the building, including energy use, maintenance cost. equipment life, and occupant comfort.

1.3 RECOMMENDED UPGRADES

The following sections of this chapter describe in depth the recommended upgrades for each system that are summarized below.

Air Handling Units: It is recommended that all AHUs be replaced with new units. For all four (4) AHUs on the Fan Floor, these new units should be selected for identical heating, cooling, and ventilation airflow capacity as the AHU that is being replaced. The AHU in the Basement Central Plant that serves the basement zone will need to be upsized, as the internal heating, cooling, and ventilation load in this zone has increased since the original unit was installed.

KING COUNTY COURTHOUSE Ordinance 18189 | Project No. 1124472 Proviso P5 Response



pump that is being replaced.

Cooling Towers: It is recommended that both cooling towers be replaced with new towers that are selected for identical heat rejection capacity with identical configuration as the cooling tower that is being replaced.

Fan Coil Units: It is recommended that drip pans and sloped condensate drainage be installed for all fan coil units throughout the building. This will allow the chilled water system to operate at proper and efficient temperatures without the threat of cooling coil condensation causing property damage.

Chilled Water System: It is recommended that, following the recommended upgrades to the fan coil units, the chilled water system begin operating at a 44°F supply chilled water temperature. The existing chillers are to be maintained at this operating set-point.

Ductwork: It is recommended that all ductwork sheet metal be cleaned, the seams resealed, and all required sections insulated. Following these upgrades, all ductwork shall be pressure and leak tested to ensure proper operation.

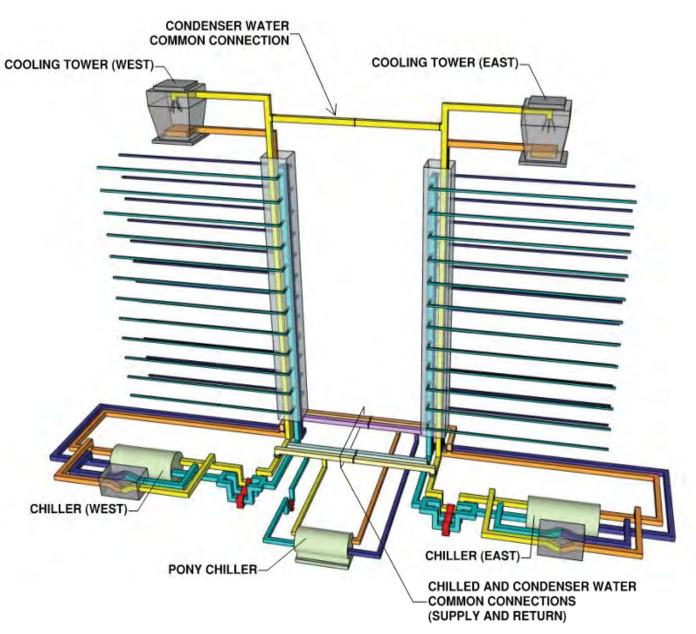
Hydronic Piping: It is required that all uninsulated chilled water, heating hot water, and condenser water piping be insulated throughout the building.

Controls: It is recommended that the controls sequence of operations be re-written to ensure proper working condition of all mechanical and plumbing equipment as system upgrades are performed. The extent of this upgrade to the sequence of operations will be dependent on the upgrades made to the systems and equipment within the Courthouse.

1.4 CHILLED WATER SYSTEM

An overall schematic of the chilled water system is shown on the following page. The current condition, remaining equipment life, upgrade recommendations, benefits, and cost impact for each component of this system is described in detail in the following report sections.

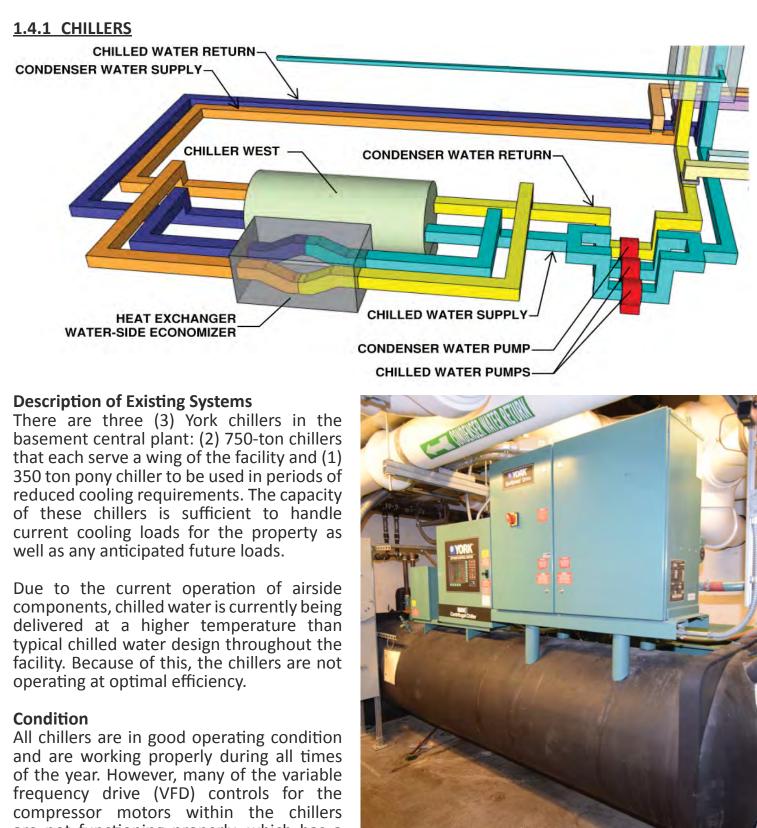




System Component	Condition	Remaining Equipment Life	Extent of Recommended Upgrades	Upgrade Cost Estimate Range
Chillers	Good	20-25 Years	Minimal	\$316,058
Cooling Towers	Poor	0 Years	Substantial	\$1,831,218
CHW/CW Pumps	Poor	0 Years	Substantial	\$1,282,044
CHW/CW Piping	Fair	25-50 Years	Minimal	\$183,888
CHW Controls	Fair	0-5 Years	Moderate	\$402,765

KING COUNTY COURTHOUSE Ordinance 18189 | Project No. 1124472 Proviso P5 Response





are not functioning properly, which has a negative impact on the chiller efficiencies.

22 July 2016



Chiller



Equipment Life

Each chiller has approximately 25 years of remaining usable equipment life.

Recommendation

It is recommended that the current chillers not be replaced and remain to service the building. Since the current equipment is operating properly and has substantial equipment life remaining, the cost of implementing new chillers, as well as required operational downtime, cannot be justified.

It is recommended that the variable frequency drive controls for the compressor motors be replaced, as this is a comparatively low-cost and simple solution that will yield significant energy efficiency benefits.

If airside systems are modified such that higher chilled water temperatures (58°F) are no longer required, these chillers are anticipated to be able to handle this new operating condition. There may need to be updates to control logic in this scenario.

Benefits

The existing chillers are in proper operating condition, have substantial equipment life remaining, and have ample capacity to handle the cooling loads for the entire facility in peak cooling conditions. Chillers tend to be one of the more expensive components of the chilled water system, and the cost savings associated with not replacing these components is substantial.

Code

There are no code implications to continuing to operate the existing chillers or to the recommended controls upgrade of the existing chillers.

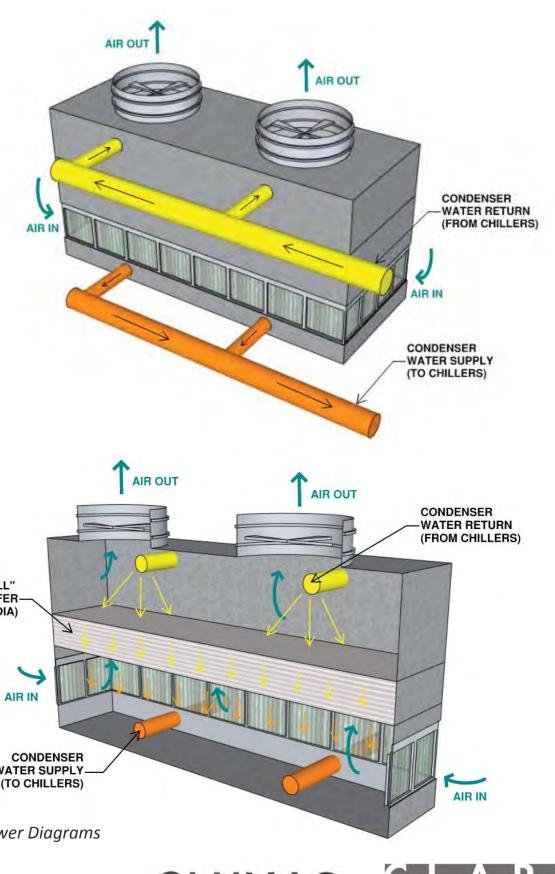
Cost

Rough Order of Magnitude (ROM) project cost of \$316,058 per Rider Levett Bucknall preliminary cost estimate of June 2016, which is located in Section 3.1 of this report.

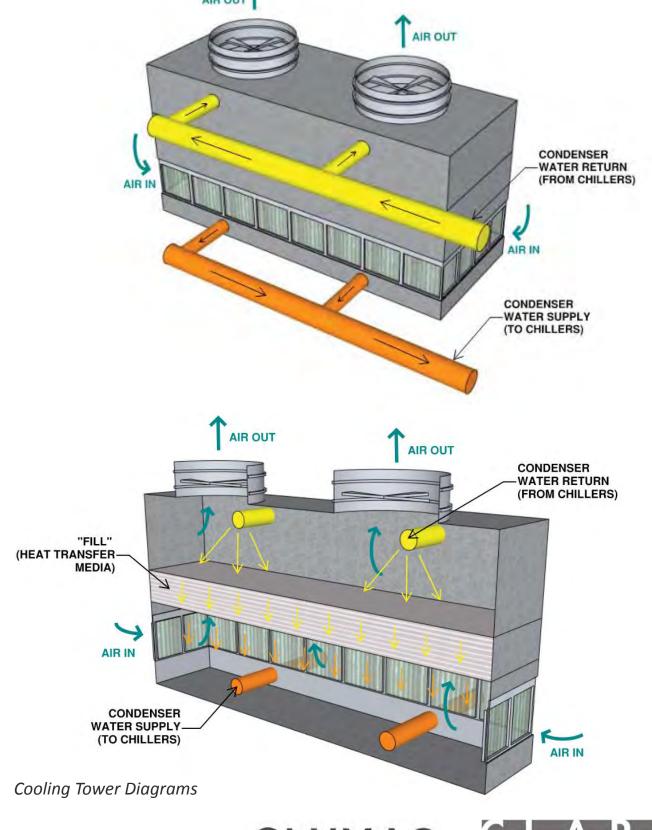
1.4.2 COOLING TOWERS

Description of Existing Systems

There are two (2) Evapco induced draft, counter-flow cooling towers located on the roof. These cooling towers are used to provide a means of heat rejection from the condenser water loop to the atmosphere. Once the condenser water is run through the cooling tower, it returns to the chillers to absorb the excess heat in the chilled water system, thereby creating the proper temperature of chilled water to distribute throughout the building.



DESIGN GROUP



KING COUNTY COURTHOUSE Ordinance 18189 | Project No. 1124472 Proviso P5 Response



Condition

Both cooling towers are past serviceable equipment life and are in poor operating condition. Each tower shows significant signs of the typical wear and tear for cooling towers over 40 years old. There is significant corrosion of pipes and cooling tower components, which could cause complete system failure if left untreated. There is also substantial scaling, or calcium and magnesium deposits, on the heat transfer media. Scaling dramatically reduces the efficacy of the heat transfer and results in higher energy and operating costs.





Cooling Tower

Cooling Tower close-up

Equipment Life

Both cooling towers are past the recommended equipment life, are operating inefficiently, and are subject to partial or complete failure at any time.

Recommendation

It is recommended that both cooling towers be replaced with new towers that are selected for identical heat rejection capacity with identical configuration (induced draft, counter-flow) as the current cooling towers. The current cooling towers are past the recommended equipment life, inefficient, and suffering from corrosion, scaling, and microbial growth. Replacing these towers will increase the energy efficiency of the chilled water system as well as lower the operating cost for this system. In addition, replacement of these towers will significantly reduce the risk of a complete shut-down of the building cooling system due to cooling tower failure.

KING COUNTY COURTHOUSE Ordinance 18189 | Project No. 1124472 Proviso P5 Response



Benefits

Though the existing cooling towers are past the expected equipment life and could be subject to failure, the risk of complete failure is mitigated by having two cooling towers that are piped together. If there is a failure in one tower, the remaining tower can be relied upon in most operating conditions to serve the condenser water load while the failed cooling tower is replaced. However, it is still strongly recommended that both cooling towers be replaced before a potential failure.

Code

There are no code implications to continuing to operate the existing cooling towers or to the recommended cooling tower replacement and controls upgrade.

Cost

Rough Order of Magnitude (ROM) project cost of \$1,831,218 per Rider Levett Bucknall preliminary cost estimate of June 2016, which is located in Section 3.1 of this report.


1.4.3 CHILLED AND CONDENSER WATER PUMPS

Description of Existing Systems

There are a total of seven (7) chilled water and condenser water pumps located in the basement central plant. Each pump is arranged in a base-mounted, in-line configuration with variable frequency drive (VFD) controls for energy optimization.

Condition

Each of the pumps appear to have been serviced most recently in 2013. There are indications on various pumps that motor bearings were sealed in October of 2013 and some motors appear to have been completely rebuilt in February of 2013. However, through conversations with the operating engineers, it is apparent that many of the pumps are wearing out and all will need to be replaced. The motor bearings have been sealed, meaning that these bearing cannot be frequently lubricated. In addition, variable frequency drive and pump controls in general are not operating properly.



Water Pumps





Equipment Life

Each of the pumps are past the recommended equipment life, are operating inefficiently, and are subject to failure at any time.

Recommendation

It is recommended that all chilled water and condenser water pumps be replaced with new pumps that are selected for identical flow volume and available head pressure as the pump that is being replaced. Replacing these pumps will increase the energy efficiency of the chilled water system as well as lower the operating cost for this system. In addition, replacement of these pumps will significantly reduce the risk of a complete shut-down of the building cooling system due to chilled water pump or condenser water pump failure.

Code

There are no code implications to continuing to operate the existing chilled and condenser water pumps or to the recommended replacement and upgrade of the pumps. The electric motor efficiency of the new pumps will need to meet the minimum values as dictated by the current code.

Cost

Rough Order of Magnitude (ROM) project cost of \$1,282,044 per Rider Levett Bucknall preliminary cost estimate of June 2016, which is located in Section 3.1 of this report.

1.4.4 CHILLED AND CONDENSER WATER PIPING

Description of Existing Systems

Chilled and condenser water is distributed vertically through the building within the two (2) core utility shafts. Chilled water supply and return piping is stubbed out to each floor of the building and distributed horizontally as required by the fan coil unit locations. Chilled water is also supplied to the air handling units on the Fan Floor. Condenser water is expressed directly to the roof, where it is run through the cooling towers and returned to the chillers in the basement.



Water Piping Example

KING COUNTY COURTHOUSE Ordinance 18189 | Project No. 1124472 Proviso P5 Response



Condition

Much of the chilled water distribution piping is in fair condition and at a low risk for pipe bursts or leaks. There are portions of the chilled water piping that is uninsulated, which is both energy inefficient and a code violation.

Equipment Life

The chilled and condenser water distribution system likely has at least 25 years of remaining service life.

Recommendation

It is recommended that all chilled water and condenser water piping be tested for signs of severe corrosion or thin walls. If there are sections of piping that appear to be at significant risk for failure, these sections should be replaced. All piping (existing and new) will need to be properly insulated.

Benefits

The existing chilled and condenser water piping appears to be in fair condition and should not require extensive upgrades in the near future.

Code

Any uninsulated chilled or condenser water piping is a code violation and will need to be insulated to bring these systems up to current energy code.

Cost

Rough Order of Magnitude (ROM) project cost of \$183,888 per Rider Levett Bucknall preliminary cost estimate of June 2016, which is located in Section 3.1 of this report.

1.4.5 CHILLED WATER CONTROLS

Description of Existing Systems

Chilled water system operation is controlled by a building-wide direct digital control (DDC) system. This control structure dictates the operation of chilled water system components such as chillers, pumps, cooling tower fans, and coil control valves. This type of control structure is intended to allow the chilled water system to operate automatically, though the system can be overridden and controlled manually by operations when required for maintenance or parts replacement.

The chillers are currently sequenced such that the smallest (pony) chiller is energized first, and the other larger chillers are brought on when additional demand for cooling occurs. When the larger chillers are energized, the pony chiller is de-energized. In the past few years, maintenance personnel have adjusted the chiller sequencing so that this change-over occurs smoothly and cooling operation is not suspended at any point during change-over.





Condition

The control systems are not functioning to full potential, and the current sequence of operations is disjointed and flawed. This greatly affects the day-to-day operation of the building, including energy use, maintenance cost, chilled water equipment life, and occupant comfort.

Recommendation

The control programming for all systems needs to be cleaned up, and a new sequence of operations written. Specific to the chilled water system, the sequencing must address a smoother operational transition of chillers, chiller optimization to improve cooling energy efficiency, refrigerant monitoring in the chiller room, cooling tower bypass control, re-calibration of cooling coil control valves for all air handling and fan coil units, and any other operational concerns of maintenance personnel.

Benefits

The hardware and control infrastructure has been recently replaced and upgraded and is in good condition. The only upgrades required for the controls are re-programming and re-sequencing.

Cost

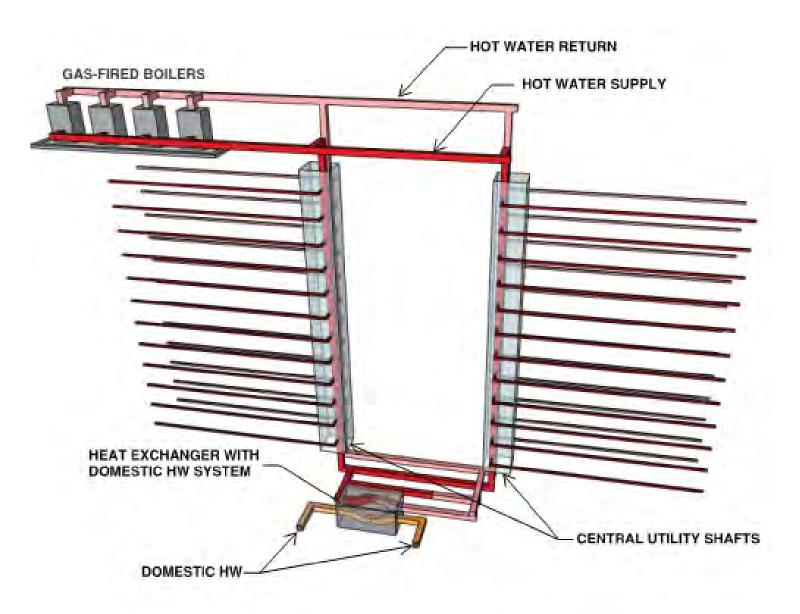
Rough Order of Magnitude (ROM) project cost of \$402,765 per Rider Levett Bucknall preliminary cost estimate of June 2016, which is located in Section 3.1 of this report.

1.5 HEATING HOT WATER SYSTEM

An overall schematic of the heating hot water system is shown on the right. The current condition, remaining equipment life, upgrade recommendations, benefits, and cost impact for each component of this system is described in detail in the following report sections.

Heating Hot Water System Summary

System Component	Condition	Remaining Equipment Life	Extent of Recommended Upgrades	Upgrade Cost Estimate Range
Boilers	Good	20-25 Years	Minimal	\$20,772
Heat Exchangers	Good	25-30 Years	None	\$0
HHW Piping	Fair	25-50 Years	Minimal	\$183,888
Controls	Fair	0 Years	Moderate	\$402,765



Heating Hot Water System Diagram

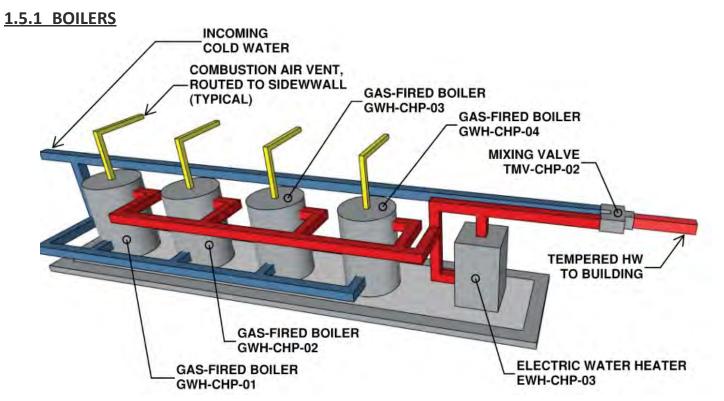
KING COUNTY COURTHOUSE Ordinance 18189 | Project No. 1124472 Proviso P5 Response











Description of Existing Systems

The boiler plant located on the roof houses three (3) A.O. Smith gas-fired boilers for primary hot water heating and one (1) A.O. Smith electric water heater used for supplemental water heating and storage.



Boilers

KING COUNTY COURTHOUSE Ordinance 18189 | Project No. 1124472 Proviso P5 Response



22 July 2016

Condition

The boilers and associated piping, controls, and pumps were installed in 2010 and are in very good operating condition.

Equipment Life

There is approximately 20-25 years of service life left for each of the boilers located in the rooftop boiler plant room.

Recommendation

No upgrades or component replacements are recommended for the rooftop boiler plant, as this scope of upgrade was recently performed in 2010.

Benefits

The current heating hot water system is efficient, practical, appropriately-sized, and in very good operating condition. This system will continue to operate effectively and efficiently, which will have a great cost-saving impact when compared to boiler systems in similar buildings.

Code

To meet the current Energy Code, isolation valves must be installed on the existing piping into and out of the boilers. Other than that, there are no code implications to continuing to operate the existing boilers, pumps, or associated valves and fittings.

Cost

Rough Order of Magnitude (ROM) project cost of \$20,772 per Rider Levett Bucknall preliminary cost estimate of June 2016, which is located in Section 3.1 of this report.

1.5.2 HEAT EXCHANGERS

Hydronic heat exchangers are used in conjunction with the two electric water heaters in the basement in order to heat the domestic hot water system. The heat exchangers are the primary heating source of the domestic hot water system. These heat exchangers were upgraded from the previous steam heat exchangers in 2009.



Heat Exchangers









Condition

The current heat exchangers are in good operating condition, and there have been no indication of issues, complaints, or deficiencies with this system.

Equipment Life

The heat exchangers are under a decade old and have significant remaining useful equipment life.

Recommendation

It is recommended that the current heat exchanger configuration continue to be used.

Cost

\$O

1.5.3 HEATING HOT WATER PIPING

Description of Existing Systems

Heating hot water is distributed vertically down through the building within the two (2) core utility shafts. Hot water supply and return piping is stubbed out to each floor of the building and distributed horizontally as required by the fan coil unit locations. Hot water is also supplied to the air handling units on the Fan Floor, the basement zone air handling unit, as well as the domestic hot water heat exchangers in the basement central plant.

Condition

Much of the hot water distribution piping is in fair condition and at a low risk for pipe bursts or leaks. There are portions of the hot water piping that is uninsulated, which is both energy inefficient and a code violation.

Equipment Life

The hot water distribution system likely has at least 25 years of remaining service life.

Recommendation

It is recommended that all hot water piping be tested for signs of severe corrosion or thin walls. If there are sections of piping that appear to be at significant risk for failure, these sections should be replaced. All piping (existing and new) will need to be properly insulated.

Benefits

The existing heating hot water piping appears to be in fair condition and should not require extensive upgrades in the near future.

Code

Any uninsulated heating hot water piping is a code violation and will need to be insulated to bring these systems up to current energy code.

cost estimate of June 2016, which is located in Section 3.1 of this report.

1.5.4 HEATING HOT WATER CONTROLS

Description of Existing Systems

Heating hot water system operation is controlled by a building-wide direct digital control (DDC) system. This control structure dictates the operation of hot water system components such as boilers, pumps, heat exchangers, and coil control valves. This type of control structure is intended to allow the hot water system to operate automatically, though the system can be overridden and controlled manually by operations when required for maintenance or parts replacement.

Condition

Cost

The control systems are not functioning to full potential, and the current sequence of operations is disjointed and flawed. This greatly affects the day-to-day operation of the building, including energy use, maintenance cost, hot water equipment life, and occupant comfort.

Recommendation

The control programming for all systems needs to be cleaned up, and a new sequence of operations written. Specific to the hot water system, the sequencing must address boiler optimization to improve heating energy efficiency, re-calibration of heating coil control valves for all air handling and fan coil units, and any other operational concerns of maintenance personnel.

Benefits

The hardware and control infrastructure has been recently replaced and upgraded and is in good condition. The only upgrades required for the controls are re-programming and re-sequencing.

Cost

Rough Order of Magnitude (ROM) project cost of \$183,888 per Rider Levett Bucknall preliminary cost estimate of June 2016, which is located in Section 3.1 of this report.



Rough Order of Magnitude (ROM) project cost of \$183,888 per Rider Levett Bucknall preliminary



1.6 AIR DISTRIBUTION SYSTEMS

System Component	Condition	Remaining Equipment Life	Extent of Recommended Upgrades	Upgrade Cost Estimate Range
Outside Air Intakes	Poor	0 Years	Major	\$89,278
Perimeter Zone Air Handling Units	Poor	0 Years	Total Replacement	\$503 <i>,</i> 393
Fan Coil Units	Good	25 Years	Drain Pans Only	\$3,401,736
Interior Zone Air Handling Units	Poor	0 Years	Total Replacement	\$7,586,060
Dual Duct Terminal Units	Good	25+ Years	Controls Only	\$4,060,753
Basement Zone Air Handling Unit	Poor	0 Years	Total Replacement	\$766,200
Work Release Air Handling Units	Good	0-5 Years	Total Replacement	\$1,436,625
Work Release Exhaust System	Good	0-5	Total Replacement	\$241,353
IT Room Cooling	Fair	10+ Years	Increased Cooling	\$262,604
Toilet Exhaust System (Fans)	Good	20+ Years	None	-
Toilet Exhaust System (Ductwork)	Poor	0 Years	Total Replacement	\$277,748
Elevator Machine Rooms Cooling	-	-	Addition of Cooling	\$439,607
Vertical Ductwork Risers	Fair	25 Years	Substantial	\$7,987,304
Airside Controls	Poor	-	Reprogramming	\$335,638

Air Distribution Systems Summary

1.6.1 OUTSIDE AIR INTAKES

Description of Existing Systems

Outside air for ventilation is brought into the building through louvers on the side of a plenum room located at the Fan Floor. The fresh, outside air is then ducted to the Fan Floor air handling units, mixed with return air where applicable, and delivered to the fan coil units or dual duct terminal units as required.

In all operation modes, at least the code-required minimum outside air levels are being supplied to each interior and perimeter space. However, the outside air dampers for the interior zone air handling units are barely open, meaning that ventilation to these units, and thus to the dual duct terminal units, cannot be appropriately increased. This increase of outside air delivery in periods where the outside air temperature is appropriate to provide free cooling is called airside economizer mode and is required by the Washington State and Seattle Energy Codes. This is not being met by the current outside air damper design for the interior zones.



Outside Air Intakes

KING COUNTY COURTHOUSE Ordinance 18189 | Project No. 1124472 Proviso P5 Response







FAN ROOM

PLENUM

LOUVER-

INTAKE AIR

Condition

The louvers on the façade of the plenum room are in fair condition, but likely need to be cleaned. The dampers that control the amount of outside air to each unit are in fair condition, but are in fixed position and are not able to be adjusted properly. In general, the outside air intake is sized appropriately and located in an acceptable position on the roof.

Equipment Life

As the outside air intake consists of mainly louvers, ductwork, and dampers, there is sufficient equipment life remaining in these elements to continue operating as they currently are. However, in order to function properly, these elements will need to be cleaned, pressure tested, and in some cases replaced.

Recommendation

It is recommended that the outside air louvers be cleaned, pressure-tested, and re-balanced to ensure the proper design outside air flow. The dampers that control the flow to each

ductwork path are to be replaced and balanced to the appropriate airflow for the corresponding system. These upgrades will allow the systems to operate in airside economizer mode, which is both code compliant and energy efficient.

Benefits

The size, location, and configuration of the outside air intake system is sufficient for this building, and a major redesign of this system is not required. Performing only the small upgrades as recommended is a cost-effective and practical solution to solving any ventilation issues within the building. The recommended upgrades listed above will allow the systems to operate in airside economizer mode, which is both code-compliant and energy efficient. In addition, this will ensure to a greater accuracy that proper ventilation is being supplied to each space, which is imperative for occupant health and wellness.

Code

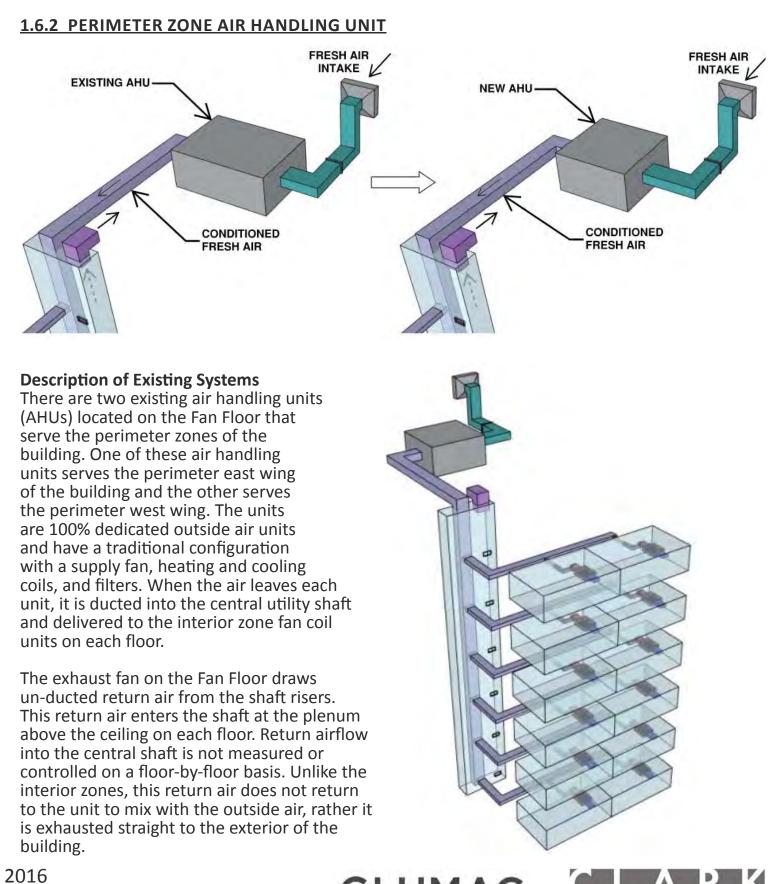
The current configuration of the interior zone outside air dampers does not allow for airside economizer mode, which is required by Washington State and Seattle Energy Codes. The recommended upgrades will need to allow for all zones to have the ability to operate in full airside economizer mode.

Cost

Rough Order of Magnitude (ROM) project cost of \$89,278 per Rider Levett Bucknall preliminary cost estimate of June 2016, which is located in Section 3.1 of this report.

KING COUNTY COURTHOUSE Ordinance 18189 | Project No. 1124472 Proviso P5 Response











Air Handling Unit

Condition

These units are in poor condition due to age. The supply fan drives are worn and the fan, and the fan casings have cracked and been welded back into place. The motor bearings have likely never been replaced and are at risk of failure. Failure of these components could result in significant portions of the building not being conditioned or ventilated.

The sheet metal casing for the air handling units is no longer sealed properly and is extremely leaky. This accounts for a significant increase in the energy and cost required to supply the required airflow to each floor and zone.

Equipment Life

These units are past the recommended equipment life and could be subject to complete failure at any time. There is no service life left in these air handling units.

Recommendation

It is recommended that these air handling units be completely replaced with new units selected for the same heating capacity, cooling capacity, and airflow volume. Similar to the current units, each new air handling unit will be a 100% dedicated outside air unit with a supply fan, heating and cooling coils, and filters. The existing ductwork and fittings shall be reused as described in the following sections of this report.

Benefits

There is ample space on the Fan Floor for the replacement of these air handling units, and the distribution ductwork is in acceptable condition. Replacing just the air handling unit and not the entire ductwork system is a cost-effective and energy efficient solution to upgrading this system.

KING COUNTY COURTHOUSE

Ordinance 18189 | Project No. 1124472 Proviso P5 Response



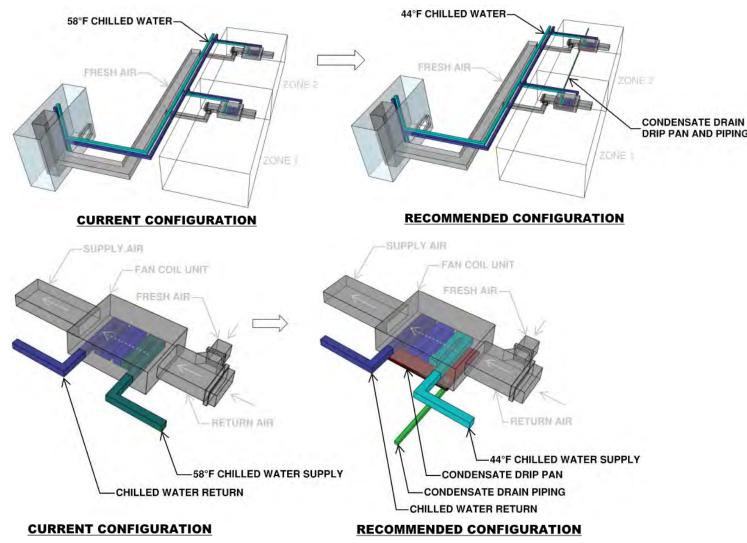
Code

Newly installed equipment will need to conform to the fan power, motor efficiency, filtration, and ventilation requirements set forth by Washington State and Seattle Energy Codes.

Cost

Rough Order of Magnitude (ROM) project cost of \$503,393 per Rider Levett Bucknall preliminary cost estimate of June 2016, which is located in Section 3.1 of this report.

1.6.3 FAN COIL UNITS



Description of Existing Systems

Fan coil terminal units (FCUs) are used to cool and heat the perimeter spaces in the building. Each fan coil unit is supplied with ventilation air via the perimeter zone air handling unit described above, and utilizes chilled and hot water to cool and heat each space. Condensate drip pans and associated condensate drain piping have not been installed on many of the fan coil units.







Because there is no condensate drainage for many of the fan coil units, chilled water is supplied to the fan coil units at 58°F, thereby eliminating condensation on the cooling coils and preventing excess moisture from damaging the ceiling and nearby property. However, the cooling coils cannot properly dehumidify the space in this configuration, which can cause significant occupant discomfort as well as potential property damage in historic or otherwise sensitive spaces. These types of units are designed to utilize chilled water around 44°F and operate most efficiently with entering chilled water in that temperature range.



Fan Coil Terminal Units

Condition

Fan coil units throughout the property were replaced within the past decade, and are currently in excellent operating condition. However, they are not able to be operated properly due to the condensate drainage issue outlined above. In the spaces surveyed, there is ample plenum space above the ceiling to run condensate drainage.

Equipment Life

Fan coil units replaced or installed in 2004 have approximately 20-25 years of usable equipment life remaining. However, these units are no longer supported by the manufacturer, so any upgrades that occur to these units will involve rebuilding each box in-house as opposed to using replacing parts ordered from the manufacturer.

Recommendation

In order for the fan coil units to function properly and for occupant comfort to be satisfied, low temperature chilled water (44°F) should be supplied to the coils, and condensate drainage from these coils needs to be addressed. The fan coil units will operate much more efficiently, occupant discomfort will be minimized in these spaces, and historical elements in these spaces will not be subject to excess moisture.

KING COUNTY COURTHOUSE Ordinance 18189 | Project No. 1124472

Proviso P5 Response



Benefits

The fan coil units themselves have been recently replaced and are in good operating condition. The units themselves will not need to be replaced, which results in saving significant money and time. Additionally, there is adequate space to run sloped condensate drain piping in the ceiling plenums, which will reduce the amount of coordination required HOT DUCT with other equipment and disciplines. COLD DUC

Cost

Rough Order of Magnitude (ROM) project cost of \$3,401,736 per Rider Levett Bucknall preliminary cost estimate of June 2016, which is located in Section 3.1 of this report.

1.6.4 INTERIOR ZONE AIR HANDLING UNITS

Description of Existing Systems

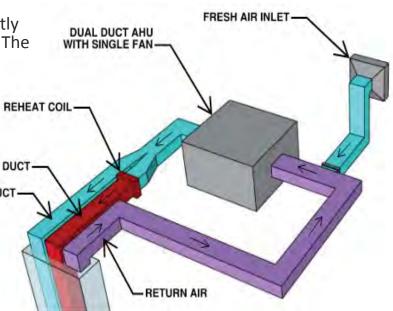
There are two existing air handling units (AHUs) located on the Fan Floor that serve the interior of the building. One of these air handling units serves the interior east wing of the building and the other serves the interior west wing. The units are variable air volume (VAV) units and have a traditional configuration with a supply fan, return fan with airside economizer, heating and cooling coils, and filters. When the air leaves each unit, it is split into two (2) paths: a cold duct and a hot duct. The Whot duct has a reheat coil.

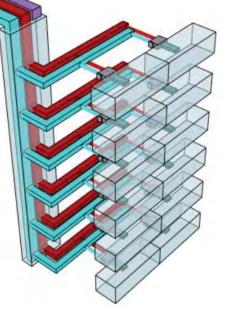
The return fan draws un-ducted return air from the shaft risers. This return air enters the shaft at the plenum above the ceiling on each floor. Return airflow into the central shaft is not measured or controlled on a floor-by-floor basis.

Condition

These units are in poor condition due to age. The supply fan drives are worn and the fan casings have cracked and been welded back into place. The motor bearings have likely never been replaced and are at risk of failure. Failure of these components could result in significant portions of the building not being conditioned or ventilated.









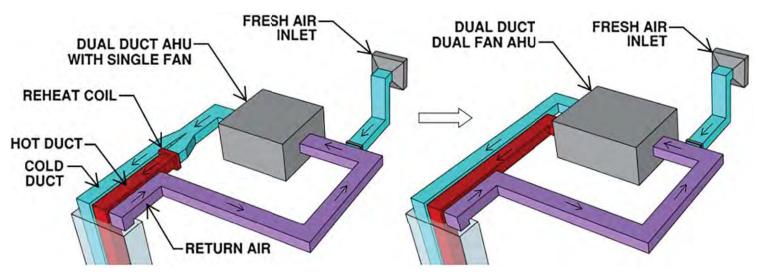
The sheet metal casing for the air handling units is no longer sealed properly and is extremely leaky. This accounts for a significant increase in energy and cost required to supply the required airflow to each floor and zone.

Equipment Life

These units are past the recommended equipment life and could be subject to complete failure at any time. There is no service life left in these air handling units.

Recommendation

It is recommended that the systems serving the interior zones be converted to dual-duct/dualfan systems. In this configuration, these units are to be replaced with new variable air volume air handling units of the same available capacity. Each unit will have two supply fans: one (1) fan serving the hot duct and one (1) fan serving the cold duct. This will eliminate the simultaneous heating and cooling associated with the existing system.



The existing ductwork will be utilized to deliver hot and cold air to the dual duct terminal units on each floor. This ductwork and sheet metal will need to be cleaned, re-sealed, re-insulated, and pressure-tested prior to connection to the new air handling units.

Benefits

Conversion to the dual-duct/dual-fan system will eliminate simultaneous heating and cooling, thus bringing the system up to energy code standards, improving energy efficiency, and lowering energy costs. In addition, installing new air handling units will vastly increase the available equipment life and reduce concerns of equipment failure.

By converting to a dual-duct/dual fan system rather than a typical variable air volume system, the King County Courthouse will be able to reuse the existing ductwork infrastructure and dual duct terminal units, thus minimizing the cost to upgrade this system.

KING COUNTY COURTHOUSE Ordinance 18189 | Project No. 1124472 Proviso P5 Response



Code

The recommended system will eliminate simultaneous heating and cooling, thus bringing this system up to the Seattle Energy Code.

Cost

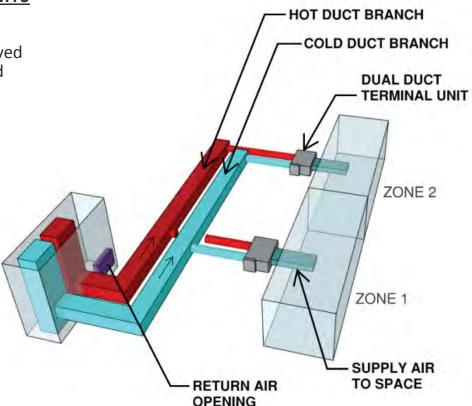
Rough Order of Magnitude (ROM) project cost of \$7,586,060 per Rider Levett Bucknall preliminary cost estimate of June 2016, which is located in Section 3.1 of this report.

1.6.5 DUAL DUCT TERMINAL UNITS

Description of Existing Systems

Each dual duct terminal unit is served by two (2) ducts: a hot air duct and a cold air duct, each originating at a Fan Floor interior zone air handling unit.

The two ducts are distributed through the plenum above the ceiling on each floor, and connected to the mixing box within each terminal unit, where the airstreams are mixed to create air at the temperature to properly condition the zone. This is a form of simultaneous heating and cooling, which is energy inefficient and a violation of the energy code.



Condition

The individual terminal units were recently replaced in 2010 during a seismic upgrade and are in good operating condition. The existing branch ductwork appears to be in acceptable operating condition, but this should be field-verified while performing work in all areas.

Equipment Life

There is significant service life (25+ years) remaining in the individual terminal units and ductwork. There is no immediate requirement to replace this equipment.

Recommendation

It is recommended that the existing infrastructure (ductwork and terminal units) be re-used in the dual-duct/dual-fan configuration described in the previous section of this report. This will require re-programming of the controls on each individual terminal unit and a new sequence of operation to be written to appropriately control space comfort.







Benefits

Conversion to the dual-duct/dual-fan system will eliminate simultaneous heating and cooling, thus bringing the system up to energy code standards, improving energy efficiency, and lowering energy costs. In addition, reusing the existing ductwork infrastructure and dual duct terminal units, will minimize the cost to upgrade this system.

Code

The recommended system will eliminate simultaneous heating and cooling, thus bringing this system up to the Seattle Energy Code.

Cost

Rough Order of Magnitude (ROM) project cost of \$4,060,753 per Rider Levett Bucknall preliminary cost estimate of June 2016, which is located in Section 3.1 of this report.

1.6.6 BASEMENT ZONE AIR HANDLING UNIT

Description of Existing System

The air handling unit located in the basement central plant serves the basement of the courthouse building. The air handling unit has a multi-zone configuration, which requires the mixing of hot and cold air to the proportions required for proper zone temperatures. This configuration is typically very energy inefficient, as a lot of heating and cooling energy is wasted in the process of mixing the airstreams.

This unit previously utilized steam heating coils, but heating and chilled water coils were installed in a retrofit when the steam system was removed from the building.

The basement zone air handling unit is currently undersized and cannot handle the peak cooling loads that are seen in the basement. This is due to the increased cooling load associated with many of the shops with high cooling requirements moving into the basement where there was previously storage with low cooling requirements.

Condition

The current air handling is in fair condition and operating properly, though the unit does not have the available cooling or heating capacity required to serve the basement zone.

Recommendation

It is recommended that the current basement multi-zone air handling unit be replaced with a variable air volume (VAV) air handling unit that is appropriately sized to serve the basement zone. This unit shall utilize chilled and heating hot water coils as well as MERV 13 filters (Minimum Efficiency Reporting Value of 13) for outside air and return air. The new unit shall be capable of operating with 100% airside economizer as dictated by the current Washington State and Seattle Energy Codes.

KING COUNTY COURTHOUSE Ordinance 18189 | Project No. 1124472 Proviso P5 Response



Benefits

Upgrading to a properly-sized variable air volume air handling unit will ensure that the basement zone is provided with the appropriate amount of cooling, heating, and ventilation. This system configuration also allows this system to be brought up to Washington State and Seattle Energy Codes.

Code

The new unit shall be selected and designed to comply with all applicable codes. This includes fan power requirements, motor horsepower requirements, and airside economizer operation.

Cost

Rough Order of Magnitude (ROM) project cost of \$766,200 per Rider Levett Bucknall preliminary cost estimate of June 2016, which is located in Section 3.1 of this report.

1.6.7 WORK RELEASE AIR HANDLING UNITS

Description of Existing Systems

There are two (2) air handling units (AHUs) located on the rooftop that serve the work release portion of the facility. Each of these units is a 100% outside air unit, where all of the heating or cooling air supplied to the space is fresh ventilation air. Air from the space is exhausted to the atmosphere; no air is returned to the unit to mix with the outside air like a traditional air handling unit system, and no energy recovery is utilized in these units.

Within the spaces, there are fan-powered terminal boxes that control the amount of air being delivered at a given time. These boxes also have hot water coils for reheat capability. These terminal units have been recently refurbished and are in proper operating condition.

Condition

Although the current units are not very energy efficient, the existing air handling units are in good operating condition and are functioning as intended. The terminal boxes at space level are operating properly.

Equipment Life

These air handling units were installed after the units on the Fan Floor, so the current units have equipment life remaining, but it is unclear how many years are remaining on the recommended installed life of this equipment.

Recommendation

Glumac recommends that these air handling units be completely replaced with new units. The new units shall also be 100% outside air units sized and selected for the identical heating, cooling, and airflow capacities as the current air handling units. However, it is recommended that the new systems utilize some sort of air-to-air energy recovery. In this configuration, the incoming fresh air would pass through a heat exchanger and be either preheated in the winter or pre-cooled in the summer, thus reducing energy costs.





Cost

Rough Order of Magnitude (ROM) project cost of \$1,436,625 per Rider Levett Bucknall preliminary cost estimate of June 2016, which is located in Section 3.1 of this report.

1.6.8 WORK RELEASE EXHAUST SYSTEM

Description of Existing System

There is a separate exhaust system in use for the Work Release portion of the building. The system is comprised of multiple roof-mounted upblast exhaust fans and connected exhaust ductwork risers. Horizontal taps come off each riser at each floor level and are used to exhaust air from each space.

Condition

The existing exhaust fans and ductwork are in good operating condition and are functioning as intended.

Equipment Life

The current fans have equipment life remaining, but it is unclear how many years are remaining on the recommended installed life of this equipment.

Recommendation

Glumac recommends that these up-blast fans be replaced with centrifugal, in-line fans that deliver exhaust air back to the Work Release Air Handling Unit for use in air-to-air energy recovery as described above.

The new fans should be selected to be able to adequately handle the required amount of exhaust air from the Work Release spaces and fan motors sized to handle the required fan static pressure to exhaust air from the space and send this air through the air-to-air heat exchanger. The fans can be separate from or integral to the Work Release Air Handling Unit.

Cost

Rough Order of Magnitude (ROM) project cost of \$241,353 per Rider Levett Bucknall preliminary cost estimate of June 2016, which is located in Section 3.1 of this report.

1.6.9 IT ROOM COOLING

Description of Existing Systems

Many of the IDF (Intermediate Distribution Frame) and MDF (Main Distribution Frame) rooms throughout the facility are operating at temperatures that are much higher than recommended for these types of spaces. In the rooms where this occurs, there is significant risk of equipment overheating and failure as well as property damage.

Room W259 is utilizing spot cooling, or a strategy in which only certain areas have been provided with adequate cooling.

KING COUNTY COURTHOUSE Ordinance 18189 | Project No. 1124472 Proviso P5 Response



Recommendation

Glumac recommends that two-pipe, cooling only fan coil units (FCUs) be installed to cool all Intermediate Distribution Frame, Main Distribution Frame, and Telecom rooms throughout the facility where they are not already installed. These fan coil units should be sized and selected to handle the peak cooling load based on the heat output of all equipment within the room. These units should operate with 44°F incoming chilled water as recommended by the manufacturer to ensure proper cooling of these spaces. In order to achieve this, the chilled water system must be switched over to operate at this fluid temperature supply set-point, which will require the upgrades outlined in the Fan Coil section of this report.

Any chilled water piping routed to the fan coil unit should not interfere with existing equipment or be routed in any way that could cause damage to the equipment in the event of excess condensation on the pipe or a potential pipe burst.

Code

All electrical and telecom rooms must be provided with some sort of permanent cooling method by the mechanical code. Code issues will be eliminated if the recommendation above is implemented.

Cost

Rough Order of Magnitude (ROM) project cost of \$262,604 per Rider Levett Bucknall preliminary cost estimate of June 2016, which is located in Section 3.1 of this report.

1.6.10 TOILET EXHAUST SYSTEM

Description of Existing Systems

There are two separate toilet exhaust systems in use at the King County Courthouse building. One system serves the toilet rooms in the west wing, and the other system serves the toilet rooms in the east wing. Each system is comprised of a roof-mounted upblast exhaust fan and a connected exhaust ductwork riser. Horizontal taps come off each riser at each floor level and are used to exhaust air from each toilet room location.





Condition

There are portions of both systems that have been severely damaged by previous construction renovations or upgrades. It appears that this damage has been repaired in the east system but not in the west system. In the west toilet room exhaust system, there are gaps spanning several vertical feet in the ductwork shaft. These gaps have been repaired in the east toilet room exhaust system.

These gaps in the west exhaust shaft eliminate the ability to exhaust odorous air from any toilet room below the gap, which is both a code violation and an occupant health concern.

Equipment Life

The rooftop exhaust fans and the ductwork that exists in the vertical shafts are in good condition and can be used moving forward.

Recommendation

Glumac recommends that the west exhaust ductwork be repaired and the branches balanced to the correct airflows. This upgrade has already been done to the east exhaust system.

Benefits

The existing exhaust fans are in good operating condition, and the toilet exhaust on the east side of the building is functioning properly. Installing ductwork where gaps exist and re-balancing branch ductwork is a relatively inexpensive upgrade to bring this system up to code compliance and proper operation.

Code

The existing configuration of the west toilet room exhaust system is a violation of current codes; each toilet room must have an adequate amount of exhaust air. Completing the recommendation described above will bring this system up to code and improve occupant health and comfort for a relatively small cost.

Cost

Rough Order of Magnitude (ROM) project cost of \$277,748 per Rider Levett Bucknall preliminary cost estimate of June 2016, which is located in Section 3.1 of this report.

1.6.11 LEVEL 9 AND FAN ROOM ELEVATOR MACHINE ROOMS COOLING

Description of Existing Systems

Two of the current elevator machine rooms (EMRs) do not have a cooling system in place, only supply and exhaust air. These elevator machine rooms are located on Level 9.5 and in the Fan Room. Space temperatures in these rooms are higher than the recommended temperature set point range for this type of room. The elevator machine room that serves the Service Elevator has proper cooling in place.

Recommendation

Glumac recommends that a two-pipe, cooling only fan coil unit be installed to cool the Level 9.5 and Fan Room elevator machine rooms. These fan coil units should be sized and selected to handle the peak cooling load based on the heat output of all equipment within the elevator machine rooms. Any chilled water piping routed to the fan coil unit should not interfere with existing equipment or be routed in any way that could cause damage to the equipment in the event of excess condensation on the pipe or a potential pipe burst.

Cost

Rough Order of Magnitude (ROM) project cost of \$439,607 per Rider Levett Bucknall preliminary cost estimate of June 2016, which is located in Section 3.1 of this report.

1.6.12 VERTICAL DUCTWORK RISERS

Description of Existing System

Ductwork is distributed vertically through the building via two (2) main utility shafts on either side of the elevator core. Each shaft consists of supply ductwork from the air handling units located on the Fan Floor. This shaft also has openings to the plenum on each floor that allows return air to enter the shaft and travel back up to the Fan Floor.

The existing shafts do not meet fire rating requirements. In addition, there appears to be a significant amount of abandoned ductwork and/or piping in these shafts that are not currently being used.

Condition

Much of the vertical ductwork is uninsulated, and the inside of the shafts are extremely cluttered and dirty. Overall, the ductwork is in moderately good condition and the shafts are in poor operating condition.

Equipment Life

The vertical ductwork has significant equipment life remaining. Estimates indicate that there is at least 25-30 years of usable life remaining in this ductwork.

Recommendation

It is recommended that all abandoned in place ductwork and piping be removed from these shafts, and the interior of the two (2) vertical shafts be completely cleaned and any excess materials removed. The ductwork within these shafts should also be cleaned, insulated where applicable, and pressure-tested.

It is required that the shafts then be upgraded to meet the 2-hour fire rating requirement.

Benefits

The shafts are fairly large, and there is sufficient space for all services, insulation, and clearances that are required to serve the building. This should make upgrading these shafts fairly easy from a constructibility standpoint.









Code

Where they are not, the ductwork risers will need to be insulated to meet current code. In addition, the shafts that these ducts run in will need to be fire-rated as described above.

Cost

Rough Order of Magnitude (ROM) project cost of \$7,987,304 per Rider Levett Bucknall preliminary cost estimate of June 2016, which is located in Section 3.1 of this report.

1.6.13 AIRSIDE CONTROLS

Description of Existing Systems

Airside system operation is controlled by a building-wide digital data control (DDC) system. This control structure dictates the operation of airside system components such as air handling units, fan coil units, dual duct terminal units, fans, dampers, and temperature set-points that dictate the operation of wet-side control systems. While this type of control structure is intended to allow the various airside systems to operate automatically, the system is often overridden and controlled manually by operations.

Condition

The control systems are not functioning to full potential, and the current sequence of operations is disjointed and flawed. This greatly affects the day-to-day operation of the building, including energy use, maintenance cost, airside equipment life, and occupant comfort.

Recommendation

The control programming for all systems needs to be cleaned up, and a new sequence of operations written. Specific to the airside systems, the sequencing must address operation of the dual-duct, dual-fan system, economizer operation for all applicable systems, temperature and humidity setpoints in all spaces, and any other operational concerns of maintenance personnel.

Benefits

The hardware and control infrastructure has been recently replaced and upgraded and is in good condition. The only upgrades required for the controls are re-programming and re-sequencing.

Cost

Rough Order of Magnitude (ROM) project cost of \$335,638 per Rider Levett Bucknall preliminary cost estimate of June 2016, which is located in Section 3.1 of this report.

1.7 LIFE SAFETY

System Component	Condition	Remaining Equipment Life	Extent of Recommended Upgrades	Upgrade Cost Estimate Range
Rooftop Smoke Hatches	Poor	0 Years	Total Replacement	\$1,081,874
Fire Smoke Dampers	Poor / Absent	0 Years	Total Replacement / Addition	\$2,267,339

1.7.1 ROOFTOP SMOKE HATCHES

Description of Existing System

Rooftop smoke hatches are provided on Levels 1A and Level 3 rooftops for use in post-fire smoke removal from the building. These hatches are the means by which smoke is able to exit the building in the event of a fire and are required by the life safety code.

Condition

The existing roof hatch openings are very old and not operating properly. These hatches will fail open in the case of an event, as required, but cannot latch back into place.

Equipment Life

There is no remaining equipment life available for the rooftop smoke hatches.

Recommendation

These hatches should be completely replaced with new systems. The new smoke hatches should be designed and specified to the airflow and control strategy required for a fully-functional life safety system.

Cost

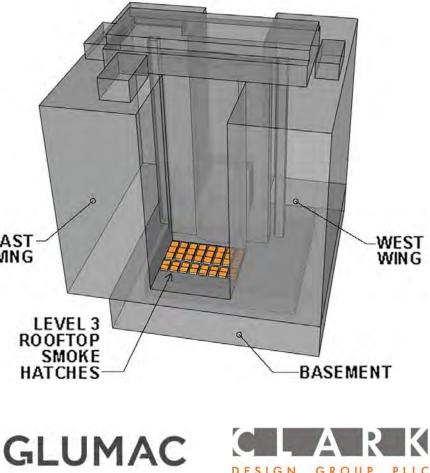
Rough Order of Magnitude (ROM) project cost of \$1,081,874 per Rider Levett Bucknall preliminary cost estimate of June 2016, which is located in Section 3.1 of this report.

EAST WING

KING COUNTY COURTHOUSE Ordinance 18189 | Project No. 1124472 Proviso P5 Response



Life Safety System Summary



1.7.2 FIRE-SMOKE DAMPERS

Description of Existing System

Fire-smoke dampers are required where ductwork crosses a fire-smoke rated partition within the facility. It is unclear if this occurs everywhere an intersection with a rated partition occurs.

Recommendation

Where an intersection between ductwork and a rated partition occurs, the appropriate damper will need to be installed within that ductwork. There will need to be additional rated partitions added to the building, particularly surrounding the central utility shafts, and any ductwork that crosses newly installed rated partitions will also need to have a fire-smoke damper installed.

Cost

Rough Order of Magnitude (ROM) project cost of \$2,267,339 per Rider Levett Bucknall preliminary cost estimate of June 2016, which is located in Section 3.1 of this report.

1.8 LEED SUMMARY

With all recommended upgrades, the King County Courthouse will need to comply with standards set forth by Leadership in Energy and Environmental Design (LEED) 2009 guidelines. There are several paths to LEED certification, so the impacts on system upgrades will vary depending on which credits are attempted by the project. At a minimum, the following actions must be taken to gain LEED certification:

- energy and water usage data.
- sizing pumps appropriately to minimize pumping energy.
- Ensure that minimum fresh air requirements are met for all inhabited spaces. •

The LEED design, documentation, and certification process is multi-faceted and will rely on coordination between all disciplines, including architecture, electrical, lighting, mechanical, plumbing, controls, and construction.



The control structure within the Courthouse will need to be upgraded to be more robust and will need to be used in conjunction with energy meters to monitor whole-building

Energy-saving measures will need to be taken to ensure a minimum energy performance when compared to baseline systems for the same building. This could include fan power limitation in air handling units, energy recovery within air-side and wet-side systems, and





Section Contents

4	Ela -	trian land Linkting Custome
1		trical and Lighting Systems
	1.1 C	urrent Systems
	1.1.1	High Level Overview
	1.1.2	480V Power
	1.1.3	208V Power
	1.1.4	Motor Control Centers
	1.1.5	Electrical Equipment Clearances
	1.1.6	
	1.1.7	
	1.2 R	ecommended Upgrades
		480V Power
		208V Power
		Motor Control Centers
		Labels
		Lighting
		lectrical System
	1.3.1	Electrical System Summary
		480V Power Panels
		480V Bus Duct
		208V Power
		208V Motor Control Centers
	1.5.5	Lighting
	1.3.0	



•••••





1.1 CURRENT SYSTEMS

1.1.1 HIGH LEVEL OVERVIEW

The existing electrical distribution system is typical, in that 480V power is provided from a local utility vault into the Main Electrical Room in the basement, where a Main Switchboard is located. The Main Switchboard distributes 480V power to the rest of the building. Where necessary on the individual floors, dry-type transformers are provided to step the 480V power down to 208V power. See *Figure 1* for a high level conceptual sketch illustrating this.



Main switchboard photo

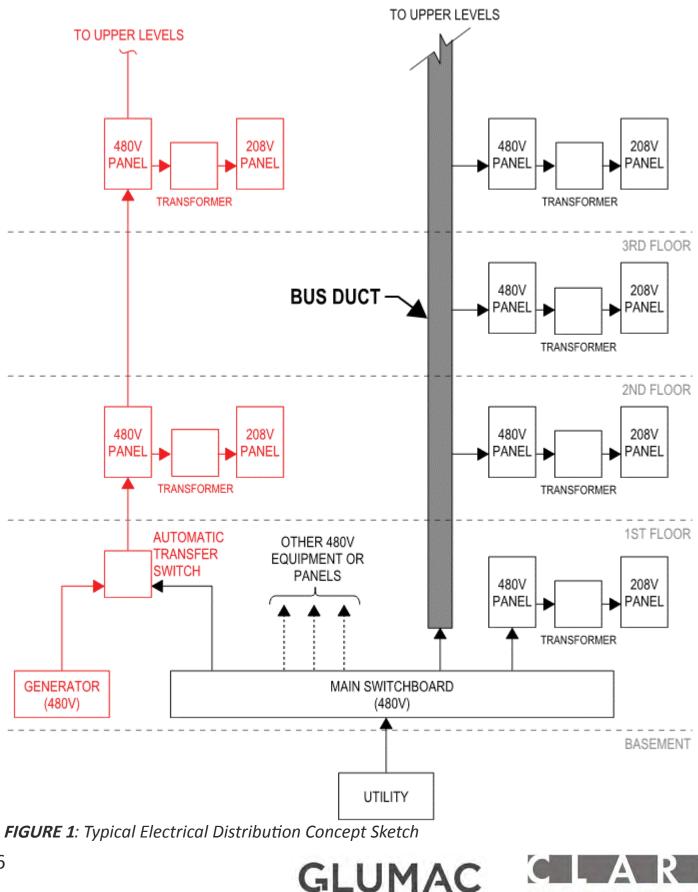
Similar to Figure 1, the Courthouse has 480V and 208V panels on each level, and normal power is provided to upper levels of the building through a large power trunk called a bus duct. Each side of the Courthouse (the west and the east) has its own dedicated bus duct and associated panels that tap off of it.



Bus duct photo

KING COUNTY COURTHOUSE Ordinance 18189 | Project No. 1124472 Proviso P5 Response





22 July 2016



DESIGN GROUP PLLC

1.1.2 **480V POWER**

480V power is one of two typical types of power that a building uses, as illustrated in *Figure 1*. It typically serves lighting, and other systems that require a large amount of power (for example, elevators).

480V power panels are located on each level of the Courthouse, and appear to be fed directly from the Main Switchboard, or indirectly through one of the two bus ducts described in Section 1.1.1.

The Main Switchboard and 480V power panels appear to be in good condition, having been replaced in 2006. In contrast, the 480V bus ducts are dangerously old, with the potential of creating explosions and/or fires. Injury and death are possible results.

Supplemental Notes

As electrical equipment ages, the insulation inside of it becomes brittle. Any motion or 1. contact with the equipment can cause brittle insulation to break, which allows for electrical arcing (sparking) to occur, which ultimately can lead to explosions and/or fires.

While life expectancy of insulation ranges based on the ambient temperature, 30-40 years is a typical life expectancy (Siemens is a major electrical equipment manufacturer, and they design products with a 30 year expectancy under normal conditions).

While no one can say exactly when catastrophic failure will (if ever) occur, no known authority can indicate that the bus duct is reasonably safe, as the bus duct is older than the expected 30-40 year life expectancy.

2. In conversation with facilities personnel, it is Glumac's understanding that the local electrician Electro Mechanical and the local electrical testing firm Sigma Six has refused to conduct work with the existing 480V bus duct due to the safety concerns listed above.

1.1.3 208V POWER

208V power is the second of the two typical types of power that the building uses, as illustrated in *Figure 1.* It generally serves smaller systems and devices (for example, power outlets and control panels).

Similar to the bus duct discussed in Section 1.1.2, the 208V panels and associated transformers are dangerously old, with the potential of creating explosions and/or fires. Injury and death are possible results.



208V circuit breakers Supplemental Notes

- 1. (the previous report from DLR Group concurs).
- 2. automatically as intended. This can potentially cause fires. Similar to the transformers noted above, the previous DLR group report concurs.



Transformers have the potential to explode and generate fires for the same reasons as the existing 480V bus duct (old insulation), as described in <u>Section 1.1.2 Supplemental Notes</u>. Existing transformers appear to be older than the 30-40 year life expectancy of equipment

Panels are at risk of generating fires because old circuit breakers tend to get fused in an "on" position and are no longer capable of breaking into an "off" position when a problem occurs. Without this fail-safe, electrical issues (such as overheating) won't be addressed



1.1.4 MOTOR CONTROL CENTERS

Motor control centers are a subcategory of power panels. They are panels specifically designed to provide power and control to various mechanical systems.

Existing 208V motor control centers are located in the basement and provide power and controls to equipment in the chiller room. They are older, and portions of them are marked as no longer functional.

One of the existing motor control centers is located beneath an existing waterline as well. A water leak could potentially occur and cause the motor control center to malfunction.



One of the existing motor control centers

Due to age, there is a danger of explosions and fires for the same reasons as 208V power panels (described in *Section 1.1.3 Supplemental Notes*). **Injury** and **death** are possible results.

Furthermore, a simple failure could bring down a mechanical device that may be necessary for the courthouse to function properly, and due to the age of the control centers, replacement parts are no longer available for repairs.

1.1.5 ELECTRICAL EQUIPMENT CLEARANCES

The National Electric Code (NEC) requires a certain amount of working space around electrical equipment (described in National Electrical Code Section 110.26) for both the practicality of working on the equipment, and for the safety of the electricians who do the work. Clearance requirements range from 36" to 48" in the front of equipment, and 72" above equipment.

Many of the electrical closets on the upper levels do not provide the appropriate working clearances for electrical equipment. Electricians who have to work on them may be forced to stretch and contort their bodies in abnormal and unsafe ways to accomplish a task, which can cause pulled muscles, and joint and/or back injuries, and potentially be the cause of falls. A worse-case scenario could be that improper work space causes an electrician to drop a tool into a piece of equipment, which could create a fault and ultimately cause the equipment to burn up and/or explode, causing injury or death.

1.1.6 ELECTRICAL EQUIPMENT ANALYSIS AND LABELS

The existing electrical equipment often lacks name labels and arc flash labels.

The lack of name labels increases maintenance difficulty, as an electrician would be required to trace conduits/ wires from point-to-point to confirm he/she is working on the correct piece of electrical equipment.

The lack of arc flash labels is a safety hazard for electricians. These labels inform an electrician of the proper safety equipment to wear when working on a piece of equipment. It is possible that an uninformed electrician may not wear the appropriate level of protection, and if an incident occurred, he may be seriously **injured** or **killed**.

KING COUNTY COURTHOUSE Ordinance 18189 | Project No. 1124472 Proviso P5 Response







Electrical closet on upper level



Supplemental Notes

Arc Flash ratings inform electricians 1. of specific types of required safety equipment to wear in the event a fault occurs in a piece of equipment while the electrician is present. Faults can directly electrocute a person, or cause explosions, or generate fires. It is possible for an electrician to be shocked, burned, or receive damage from an explosion by a fault if he/she is not wearing the correct level of safety equipment.

1.1.7 LIGHTING

Existing lighting is primarily fluorescent. Automated controls are provided for corridor spaces (via Square D power panels with controlled breakers), where the Building Management System is



Arc flash label

programmed to turn them on and off based on a schedule. Controls in other spaces appear to be manual, with on/off switches only, and no occupancy sensors or daylight sensors to help automatically turn off or lower lighting levels when they are not needed.



projects allow, as T12 type lamps are significantly less energy efficient than T8 type lamps.

It has been noted by Joseph Lagonoy (with the King County Court House facilities group) that T12 lamps are still being utilized at all elevators, and that only authorized Elevator Contractors are allowed to replace these lamps when replacement is necessary. There is a desire to minimize the quantity of service calls for lamp replacement.

1.2 RECOMMENDED UPGRADES

1.2.1 480V POWER

Glumac recommends the existing 480V bus ducts are replaced due to the dangers noted in Section 1.1.2 Supplemental Notes. It is likely that the wires and conduit that connect the bottom of the bus ducts to the Main Switch Board are as old as the bus ducts, as if so, it is also recommended that these be replaced as well.

To elaborate, it is possible that someone working one of the bus ducts could get injured, or die by absorbing explosive forces, burning, or from being penetrated with shrapnel. While human safety is the primary concern, should an injury or death occur, it is likely that a large amount of money would have to be spent on legal expenses as well.

Furthermore, should a bus duct have a catastrophic failure, significant portions of the building would experience electrical down time. For example, if the west bus duct stopped working, the west side of most upper levels would lose most and/or all of its normal power. This may cause critical areas and functions to stop until a construction effort to provide new power has been completed.

Glumac recommends that new bus ducts be constructed while the existing bus ducts remain in use. If and when the new bus ducts are fully constructed, all the downstream panels can be disconnected from the old bus ducts and reconnected to the new bus ducts in one construction effort, minimizing electrical down time for areas that are served by the bus ducts.

Fluorescent lighting in typical corridor

KING COUNTY COURTHOUSE Ordinance 18189 | Project No. 1124472 Proviso P5 Response





<u>Supplemental Notes</u>

1. When a device is disconnected from a bus duct, the bus duct should be de-energized (turned off) for safety. If there was a desire to shift only a few devices from the existing bus ducts over to the new bus ducts at a time, each effort would require the bus ducts to be turned off and cause loss of power.

Areas requiring 24/7 power will have to temporarily be relocated during each of these efforts. If it is possible to install the entirety of the new bus ducts, and shift all devices connected to the existing bus ducts over to the new bus ducts in one effort, there will only be one instance of downtime that needs to be considered.

It should be noted that it is possible to avoid the use of bus duct, but not recommended. Individual feeders could be routed from the Main Switchboard to each 480V panel that currently is fed from one of the bus ducts, in the same way basement panels are connected to the Main Switchboard. However, due to the quantity of individual feeders required, this option is typically less cost effective than bus duct on buildings with more than several levels. Additional square footage of floor space would also be required, as multiple feeders would take more area to route up the building than the bus ducts.

A foreseen challenge in replacing the bus ducts is that the new bus ducts will require a significant amount of new space throughout upper floors. Similar to the existing bus ducts, the new ones will require an accessible electrical closet on each floor they run through, and current code clearances (2014 National Electrical Code 110.26) will be required in these new spaces, which the existing closets do not provide. Glumac estimates each of these closets may need to be approximately 6'x10' in size, as conceptually illustrated in *Figure 2*. Mechanical cooling will also be required in these closets. While the space requirement is significant, providing a larger space for electrical equipment will help to resolve the safety issues identified in *Section 1.1.5*.

It is recommended that new electrical closets are stacked vertically, being located at the same place on each level of the building, which minimizes construction effort and is more cost effective than having bus ducts that make many turns.

1.2.2 208V POWER

Glumac recommends that the existing 208V panels and associated transformers be replaced due to the dangers noted in <u>Section 1.1.3 Supplemental Notes</u>. It appears that a replacement project may be occurring that addresses these concerns.

It should be noted that if a panel or its associated transformer goes down, it will require immediate replacement in order to restore functionality to the areas they serve.

208V power panels and transformers may be replaced one at a time, and during off hours where applicable. If certain spaces have a 24/7 up-time requirement, the functions of these spaces may need to be relocated during the duration of the construction areas related to those spaces.

KING COUNTY COURTHOUSE Ordinance 18189 | Project No. 1124472 Proviso P5 Response



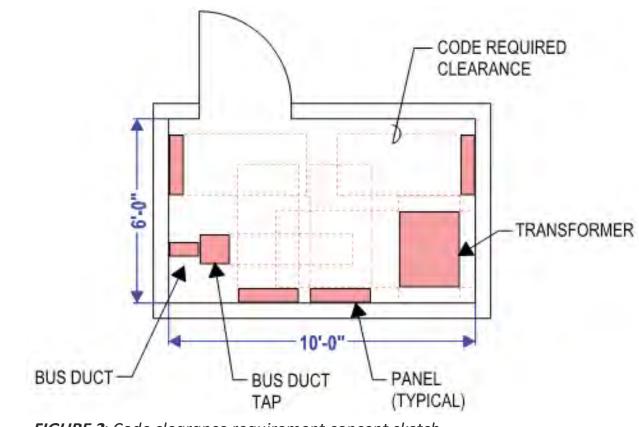


FIGURE 2: Code clearance requirement concept sketch

For levels above the basement, the recommended 480V bus duct replacement effort should be conducted first (refer to <u>Section 1.2.1</u>). The adjustment of the 208V systems could potentially wear down the 480V bus duct to the point of catastrophic failure.

1.2.3 MOTOR CONTROL CENTERS

Glumac recommends that the existing 208V motor control center sections that are still in use be replaced due to the dangers noted in <u>Section 1.1.4</u>, and also because replacement parts for the existing motor control centers are no longer available, which prevents basic maintenance. For sections no longer in use, it is recommended that they be removed entirely. It is also recommended that the motor control center located under a water line should either be relocated, or precautions should be made to prevent a water leak from causing the control center to get wet (for example, a drip pan could be installed above the motor control center).

As the motor control centers control working mechanical systems, these mechanical systems may need to be provided with temporary power and controls (discrete circuit breakers and discrete control devices) while the existing motor control centers are removed and replaced.

It is also recommended that any related efforts be made during the winter months, when cooling requirements for the building are at a minimum. In this way, any resulting electrical disruptions would have minimal effect.





1.2.4 LABELS

Glumac recommends that all electrical equipment missing name labels are provided with name labels. This will result in more efficient maintenance of the electrical system, as less time will be required to properly identify equipment. The effort will require electricians to explore the building and trace circuits and conduits to confirm equipment names.

Glumac also recommends that arc flash labels are provided to help protect electricians per Section 1.1.5 Supplemental Notes. To provide this, a full electrical system survey is required in order to develop an up-to-date electrical single-line diagram. Equipment data is required to be collected as well, on all elements in the electrical system. There may be a research effort required if the required data is not shown on the existing equipment. This effort is expected to be significant, requiring electricians walk, climb ladders, gain access to ceiling spaces and shafts, turn circuit breakers on and off to confirm electrical connectivity, etcetera...

Arc flash calculations should also be conducted after any replacement efforts have been determined, as such efforts will change the calculations.

Cost

Rough Order of Magnitude (ROM) project cost of \$134,255 per Rider Levett Bucknall preliminary cost estimate of June 2016, which is located in Section 3.1 of this report.

1.2.5 LIGHTING

Glumac recommends that existing lighting is replaced with Light-Emitting Diode (LED) lighting. There are not currently any issues with the existing system, but it is less energy efficient than modern day lighting systems are. By switching to light-emitting diode lighting, lighting energy usage may be reduced by up to 30%.

Glumac also recommends that areas without automatic control be provided with automated controls where these controls would not negatively affect the functionality of individual spaces. There are not currently any issues with the existing system, but it does not meet current code requirements, and does not provide the energy savings that modern systems do. The typical recommended case would be to provide rooms with a light switch, an occupancy sensor, and a daylight sensor. A user would then be required to manually turn on lights, but when he or she leaves, the occupancy sensor will automatically turn off the lights. The daylight sensor will also automatically dim the lights (if they are on) if enough daylight is being provided through a window or skylight. These automatic controls save energy by turning lights off when they are no longer needed, or dimming them when day light is sufficient.

Supplemental Notes

- 1. savings percentage. The 30% savings listed above may not apply in all instances.
- 2. jurisdiction in applicable renovated spaces.

1.3 ELECTRICAL SYSTEM

1.3.1 ELECTRICAL SYSTEM SUMMARY

System Component	Condition	Remaining	Extent of Recommended	Upgrade Cost
System Component	Condition	Equipment Life	Upgrades	Estimate Range
480V Power Panels	Good	20-30 Years	None	NA
480V Bus Duct	Poor	NA	Substantial	\$3,061,670
208V Power	Poor	NA	Substantial	\$706,694
208V Motor Control	Poor	ΝΑ	Substantial	\$222,198
Centers	FUUI	NA	Substantial	<i>Ş</i> ZZZ,130
Lighting	Fair	10-20 Years	Substantial	\$5,847,111

1.3.2 480V POWER PANELS

Description

Power panels serving lighting and larger loads (for example, elevators). Refer to <u>Section1.1.2</u> and Section 1.2.1 for more information.

Condition

480V power panels are in good condition, appearing to have been replaced in 2006.

Equipment Life 20-30 Years

Recommendation

NA

KING COUNTY COURTHOUSE Ordinance 18189 | Project No. 1124472 Proviso P5 Response



22 July 2016

Glumac has compared a standard two T8 lamp light fixture (~62 Watts) with typical equivalent light-emitting diode replacements (~42 Watts) when estimating an energy

The recommended lighting controls are typically code required controls per modern day standards. These requirements will likely be enforced by the local authorities having



1.3.3 480V BUS DUCT

Description

Large trunks of power that rise from the basement and into the upper floors. Electrical panels on upper levels obtain their power by tapping off of these bus ducts.

Condition

Poor. No reasonable guarantee can be provided that catastrophic failure will not occur. Property damage and life safety are both concerns.

Equipment Life

End of life. The bus ducts have exceeded the typical 30-40 year life expectancy of bus duct.

Recommendation

Replace. It is recommended that new bus ducts be constructed while the existing ones remain in use. When the new bus ducts are ready to take over, downstream equipment can be disconnected from the old bus ducts and reconnected to the new. There are significant spatial challenges though, as discussed in <u>Section 1.2.1</u>.

Benefits

Replaces the dangerously old bus duct with new and safe bus duct. Will reduce the likelihood of catastrophic failure, which can result in electrical down time, building damage by fire and explosion, and injury or death.

Code

Existing electrical closets housing the bus ducts are not compliant with current code (2014 National Electrical Code 110.26). New bus duct and associated equipment will require new space, with proper code clearances as discussed in <u>Section 1.2.1</u>.

Cost

Rough Order of Magnitude (ROM) project cost of \$3,061,670 per Rider Levett Bucknall preliminary cost estimate of June 2016, which is located in Section 3.1 of this report.

1.3.4 208V POWER

Description

Power panels serving receptacles and smaller loads (for example, control panels). Refer to <u>Section 1.1.3</u> and <u>Section 1.2.2</u> for more information.

Condition

Poor. No reasonable guarantee can be provided that catastrophic failure will not occur. Property damage and life safety are both concerns.

Equipment Life

End of life. The panels have exceeded the typical 30-40 year life expectancy of electrical equipment.

KING COUNTY COURTHOUSE

Ordinance 18189 | Project No. 1124472 Proviso P5 Response



Recommendation

Replace. Panels and associated transformers may be replaced one at a time, during off hours. Refer to <u>Section 1.2.2</u> for more information. It's recommended this should occur after the 480V Bus Duct replacement.

Benefits

Replaces dangerously old panel-boards and transformers with new and safe equipment. Will reduce the likelihood of catastrophic failure, which can result in electrical down time, building damage by fire and explosion, and injury or death. This would also allow for code-required clearances to be provided at the equipment, better protecting worker safety.

Code

Existing electrical closets housing the 208V panels and transformers are not compliant with current code (2014 National Electrical Code 110.26). In creating a new room for a new 480V bus duct, we can create a code-compliant space for the installation of eventual new 208V panels and step-down transformers, resulting in a safer work environment for workers.

Cost

Rough Order of Magnitude (ROM) project cost of \$706,694 per Rider Levett Bucknall preliminary cost estimate of June 2016, which is located in Section 3.1 of this report.

1.3.5 208V MOTOR CONTROL CENTERS

Description

Sub-category of panels that are specific to providing power and controls to mechanical systems. Refer to <u>Section 1.1.4</u> and <u>Section 1.2.3</u> for more information.

Condition

Poor, and in some cases not functioning. No reasonable guarantee can be provided that catastrophic failure will not occur. Property damage and life safety are both concerns.

Equipment Life

End of life. The 208V motor control centers have exceeded the typical 30-40 year life expectancy of electrical equipment.

Recommendation

Replace.

Benefits Same as 208V Power (refer to <u>Section 1.3.4</u>).

Code Not Applicable

Cost

Rough Order of Magnitude (ROM) project cost of \$222,198 per Rider Levett Bucknall preliminary cost estimate of June 2016, which is located in Section 3.1 of this report.





1.3.6 LIGHTING

Description

General lighting system for the Courthouse. Primarily fluorescent T8 lamp fixtures throughout building, with some legacy T12 lamp light fixtures.

Lighting controls are automatic and schedule based in the corridors. Elsewhere they appear to be manual.

Condition

Fair. There is no critical need to update the existing lighting or lighting control systems, though it is recommended for energy efficiency.

Equipment Life

10-20 years. The lighting is older, but will likely last for some years.

Recommendation

Replace existing fluorescent lighting with light-emitting diode light fixtures. Estimated energy savings of 30%.

Provide modern automatic controls in areas where practical. Lighting in these areas would then automatically turn off when they are not needed, and automatically dim when less electrical light is needed, saving energy.

Benefits

Energy expenses would be reduced, and the building's lighting controls system would comply with current day codes.

Code

The existing lighting and lighting controls do not meet current codes, but are allowed to remain as long as no design adjustments/renovations affect the existing lights and their existing controls. However, as any area is significantly renovated, at a minimum, those areas will require any existing T12 lamped fixtures to be replaced, and code-compliant automated lighting controls will need to be provided.

Cost

Rough Order of Magnitude (ROM) project cost of \$5,847,111 per Rider Levett Bucknall preliminary cost estimate of June 2016, which is located in Section 3.1 of this report.

KING COUNTY COURTHOUSE Ordinance 18189 | Project No. 1124472 Proviso P5 Response







SECTION 2.4: PLUMBING SYSTEMS - ANALYSIS AND RECOMMENDATIONS

Section Contents

1	D	lumhi	ng Systems
т			
	1.1	Curr	ent Plumbing Systems
	1.2	Syste	em Deficiencies
	1.3	Reco	ommended Upgrades
	1.4	Dom	estic Cold Water System
	1.	4.1	Domestic Cold Water Booster Pumps
	1.	4.2	Domestic Cold Water Piping
	1.	4.3	Fixtures
	1.5		nestic Hot Water System
	1.		omestic Hot Water System Summary
			omestic Hot Water Booster Pumps
			omestic Hot Water Heat Exchangers
			omestic Hot Water Piping
	1.6		te and Vent System
	-		/aste and Vent System Summary
			anitary Waste Piping
	1.	0.3 VE	ent Piping



•••••	
•••••	





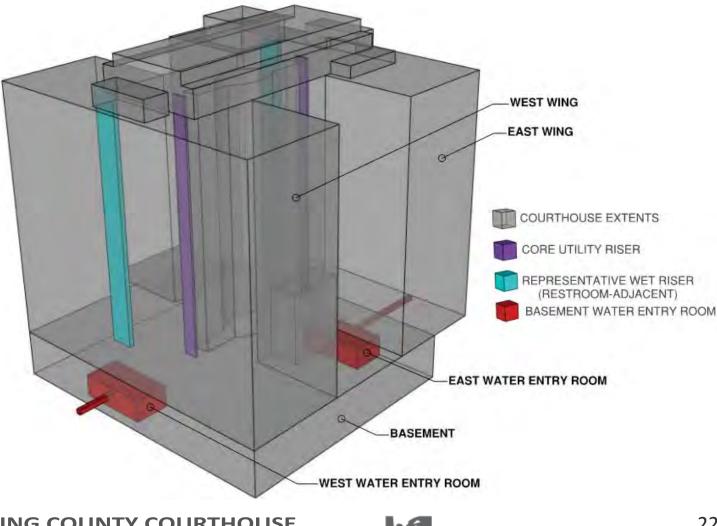
SECTION 2.4: PLUMBING SYSTEMS - ANALYSIS AND RECOMMENDATIONS

1.1 CURRENT PLUMBING SYSTEMS

The two major components to the existing plumbing system in the King County Courthouse are the domestic water system and the waste and vent system. The domestic water system consists of domestic cold water as well as domestic hot water. A brief description of these systems is provided within this section, and each system component is addressed in detail in the following sections of this chapter.

The building isometric below illustrates the approximate locations of major plumbing system components within the courthouse building. There are two water entry rooms located in the basement where city water is delivered into the building and that house the domestic water pumps. In addition, there are heat exchangers located within the basement central plant that also houses a majority of the mechanical equipment.

Two (2) core utility shafts, in addition to various wet risers adjacent to restrooms, are utilized to route domestic water piping and waste piping vertically through the building. Piping is then distributed horizontally at each floor.



1.2 SYSTEM DEFICIENCIES

The following sections of this chapter describe in depth the current operation and potential deficiencies of each existing system that are summarized below.

Domestic Hot and Cold Water Piping: Much of the domestic water piping is past recommended serviceable life. Certain areas of piping have substantial mineral deposits (also known as scaling) on the inside of the pipes, which restricts flow and requires increased pumping energy. There are spots within the piping distribution system where the pipe wall is thinning, creating concern for pipe bursts and ensuing property damage.

Fixtures: Though many fixtures were replaced as recently as 2002, the current fixtures are inefficient and waste a significant portion of water. The current toilets use substantially more water per flush than toilets commonly used in new construction. In addition, the current lavatory sinks have a significantly higher water flow rate than lavatory faucets commonly used in new construction.

1.3 RECOMMENDED UPGRADES

The following sections of this chapter describe in depth the recommended upgrades for each system that are summarized below.

Domestic Hot and Cold Water Piping: It is recommended that all domestic hot and cold water distribution piping be replaced completely.

Fixtures: It is recommended that all toilets, sinks, and lavatories be replaced with low-flow, efficient fixtures and fittings.

1.4 DOMESTIC COLD WATER SYSTEM

The building's two (2) domestic water mains come in at basement level. A 4" water main entering on the west side of the building was installed in 1920, and a 6" water main entering on the east side of the building was replaced in 2014.

System Component	Condition	Remaining Equipment Life	Extent of Recommended Upgrades	Upgrade Cost Estimate Range
Booster Pumps	Fair Condition, Sizing Issues	20+ Years	Total Replacement	\$99,400
Piping	Varies	0 Years	Total Replacement	\$2,215,209
Fixtures	Fair	Varies	Partial Replacement	\$2,013,915

KING COUNTY COURTHOUSE Ordinance 18189 | Project No. 1124472 Proviso P5 Response



22 July 2016



Chilled Water System Summary




1.4.1 DOMESTIC COLD WATER BOOSTER PUMPS

Description of Existing System

Booster pumps, reduced pressure backflow preventers, and pressure reducing valve (PRV) assemblies are located in the basement. This system was replaced in 2006, so it has significant equipment life remaining. However, it appears as though the pumps are not sized appropriately, so they should not be used in this application.

Condition

The booster pumps and associated fixtures and fittings appear to be in fair operating condition but are not delivering water appropriately throughout the building.



Domestic Cold Water Booster Pumps

Recommendation

It is recommended that the booster pumps and associated fixtures and fittings be completely replaced. Pumps should be sized for the appropriate flow rate and available head pressure to deliver domestic water to all fixtures at all levels of the building.

Cost

Rough Order of Magnitude (ROM) project cost of \$99,400 per Rider Levett Bucknall preliminary cost estimate of June 2016, which is located in Section 3.1 of this report.

KING COUNTY COURTHOUSE Ordinance 18189 | Project No. 1124472 Proviso P5 Response



1.4.2 DOMESTIC COLD WATER PIPING

Description of Existing System

Copper and galvanized cold water piping is distributed throughout the entire facility. In particular, the private judge's chambers and jury rooms utilize the bulk of the galvanize piping. Multiple cold water mains travel up through utility shafts, and branch piping is distributed horizontally to fixtures on each floor. Grooved couplings are utilized.

Condition

Much of the galvanized piping has substantial mineral deposits (scaling) on the inside of the pipes, which restricts flow and requires increased pumping energy. There are spots within the piping distribution system where the pipe wall is thinning, creating concern for pipe bursts and resulting

property damage. More detailed information can be found in the Ultrasound Pipe Testing and Analysis Report prepared in 2001 by East Coast Industries, Inc.

Equipment Life

All domestic water piping is past recommended serviceable life and subject to partial or total failure.

Recommendation

It is recommended that all domestic cold water piping, fixtures, and fittings be replaced with new piping that is plumbing code-compliant.

Code

New piping must conform to the 2015 Seattle Plumbing Code. Common materials that are accepted by this code include copper, CPVC (chlorinated polyvinyl chloride), and PEX (cross-linked polymer material).

Cost

22 July 2016

Rough Order of Magnitude (ROM) project cost of \$2,215,209 per Rider Levett Bucknall preliminary cost estimate of June 2016, which is located in Section 3.1 of this report.

Piping Example









1.4.3 FIXTURES

Description of Existing Systems

Fixtures installed throughout the facility have varying ages and are in varying degrees of disrepair.

Many restroom areas do not comply with guidelines set forth by the Americans with Disabilities Act (ADA), and there are some areas of the building where the number of existing plumbing fixtures is less than the number of fixtures required by current building code. The architect has performed a preliminary analysis of the existing plumbing fixtures at public restrooms as part of the current predesign planning effort. This information is contained in another section of the proviso report to the King County Council.

Condition

The current fixtures themselves are in fairly good operating condition. There is concern with hot water delivery times that falls on the domestic water piping configuration and not the fixtures themselves.



Typical Plumbing Fixture Examples

Recommendation

It is required that fixtures be added to bring the facility up to the appropriate fixture counts and availability of fixtures compliant with the Americans with Disabilities Act (ADA). It is recommended that the following water closets be replaced with new, water efficient fixtures:

KING COUNTY COURTHOUSE Ordinance 18189 | Project No. 1124472 Proviso P5 Response



22 July 2016

- Judge's chamber restrooms, located throughout the courthouse
- Public restrooms on Levels 1-9

Additionally, it is recommended that the lavatories and sinks be replaced in these areas as well. Issues with hot water delivery and sufficient flow to faucets will likely be remedied within the repipe project, but replacing these fixtures will better ensure proper operation in the future. This will also help significantly reduce the water use and cost of the system as well as reduce the energy cost associated with domestic hot water heating. The proviso report to King County Council also contains additional detailed information on the ADA upgrades to the jury deliberation room restroom facilities.

Code

As mentioned above, fixtures will need to be added to bring the facility up to the proper fixture count. The exact number and location of fixtures will be determined through a code analysis and will be included in the final draft of this report.

Areas that require facilities compliant with the Americans with Disabilities Act will need to be upgraded to meet the requirements set forth by that guideline.

Cost

Rough Order of Magnitude (ROM) project cost of \$2,013,915 per Rider Levett Bucknall preliminary cost estimate of June 2016, which is located in Section 3.1 of this report.

1.5 DOMESTIC HOT WATER SYSTEM

The domestic hot water for the building is created through heat exchangers and electric water heaters located in the basement. In addition, the basement houses hot water storage tanks. This system is decoupled from the heating hot water system discussed in the Mechanical Chapter of this report.

1.5.1 DOMESTIC HOT WATER SYSTEM SUMMARY

System Component	Condition	Remaining Equipment Life	Extent of Recommended Upgrades	Upgrade Cost Estimate Range
Booster Pumps	Poor	0 Years	Total Replacement	\$99,400
Heat Exchangers	Good	25+ Years	None	\$330,998
Piping	Poor	0 Years	Total Replacement	\$2,215,209

GLUMAC



1.5.2 DOMESTIC HOT WATER BOOSTER PUMPS

Description of Existing System

Booster pumps, reduced pressure backflow preventers, and pressure reducing valve (PRV) assemblies are located in the basement.

Condition

The booster pumps and associated fixtures and fittings appear to be in poor operating condition and are not delivering hot water appropriately throughout the building.

Equipment Life

The basement domestic hot water booster pumps have little or no usable equipment life remaining, as they appear to be in poor operating condition and are not performing as required for proper hot water delivery to fixtures.

Recommendation

It is recommended that the booster pumps and associated fittings be completely replaced. Pumps should be sized for the appropriate flow rate and available head pressure to deliver domestic water to all fixtures at all levels of the building. It is recommended that all new booster pumps be located in the same basement water entry room as the current pumps. It is not recommended to relocate booster pumps to any other level or location.

Code

Adequate domestic hot water delivery for hand-washing is required in private and public fixtures per the 2012 Seattle Plumbing Code. There have been occupant complaints that certain fixtures are not delivering adequate hot water, so this system is not compliant with the plumbing code, and complete replacement of the domestic hot water booster pumps is required to bring this system up to code requirements.

Cost

Rough Order of Magnitude (ROM) project cost of \$99,400 per Rider Levett Bucknall preliminary cost estimate of June 2016, which is located in Section 3.1 of this report.

1.5.3 DOMESTIC HOT WATER HEAT EXCHANGERS

Description of Existing System

Hydronic heat exchangers are used in conjunction with the two electric water heaters in the basement. The heat exchangers are the primary heating source of the hydronic system, and the electric water heaters are used for backup only. These heat exchangers were upgraded from the previous indirect steam heat exchangers in 2009.

Condition

The current heat exchangers are in good operating condition, and there have been no indication of issues, complaints, or deficiencies with this system.

KING COUNTY COURTHOUSE Ordinance 18189 | Project No. 1124472 Proviso P5 Response



Equipment Life

The heat exchangers are under a decade old and have significant remaining useful equipment life.

Recommendation

It is recommended that the current heat exchanger configuration continue to be used.

Cost

Rough Order of Magnitude (ROM) project cost of \$330,998 per Rider Levett Bucknall preliminary cost estimate of June 2016, which is located in Section 3.1 of this report.



Heat Exchanger

1.5.4 DOMESTIC HOT WATER PIPING

Description of Existing System

Copper and galvanized hot water piping is distributed throughout the entire facility. Multiple hot water mains travel up through utility shafts, and branch piping is distributed horizontally to fixtures on each floor. Grooved couplings are utilized.

Condition

Much of the piping has substantial mineral deposits (scaling) on the inside of the pipes, which restricts flow and requires increased pumping energy. There are spots within the piping distribution system where the pipe wall is thinning, creating concern for pipe bursts and resulting property damage. More detailed information can be found in the Ultrasound Pipe Testing and Analysis Report prepared in 2001 by East Coast Industries, Inc.

Equipment Life

All domestic water piping is past recommended serviceable life and subject to partial or total failure.

Recommendation

It is recommended that all domestic hot water piping, fixtures, and fittings be replaced with new piping that is plumbing code-compliant.

Code

New piping must conform to the 2015 Seattle Plumbing Code. Common materials that are accepted by this code include copper, CPVC (chlorinated polyvinyl chloride), and PEX (cross-linked polymer material).







Cost

Rough Order of Magnitude (ROM) project cost of \$2,215,209 per Rider Levett Bucknall preliminary cost estimate of June 2016, which is located in Section 3.1 of this report.

1.6 WASTE AND VENT SYSTEM

The waste and vent system for the building consists of traditional separate waste pipe and ventilation pipe systems. The main vertical risers are located in the core utility shafts as well as the plumbing chases located adjacent to the stacked restrooms. Horizontal waste and vent piping is then routed in the ceiling plenum of the level below to each fixture.

1.6.1 WASTE AND VENT SYSTEM SUMMARY

System Component	Condition	Remaining Equipment Life	Extent of Recommended Upgrades	Upgrade Cost Estimate Range
Sanitary Waste Piping	Good	25+ Years	Minor	\$379,480
Vent Piping	Good	25+ Years	Minor	\$201,383

1.6.2 SANITARY WASTE PIPING

Description of Existing System

Cast-iron sanitary waste piping is distributed throughout the entire facility. Multiple drainage mains travel up through utility shafts, and branch piping is distributed horizontally to fixtures on each floor. Grooved couplings are utilized.



Cast-iron sanitary waste piping. CPL photo, February 13, 2001.

KING COUNTY COURTHOUSE Ordinance 18189 | Project No. 1124472 Proviso P5 Response



Condition

The sanitary waste piping appears to be in proper working condition, and no complaints or deficiencies have been identified.

Recommendation

It is recommended that all sanitary waste piping be tested for wall thickness and the joints sealed. The sanitary waste piping itself will not need to be replaced at this time.

Code

Any new piping must conform to the 2015 Seattle Plumbing Code. Cast-iron sanitary waste piping should be used to match the rest of the facility.

Cost

Rough Order of Magnitude (ROM) project cost of \$379,480 per Rider Levett Bucknall preliminary cost estimate of June 2016, which is located in Section 3.1 of this report.

1.6.3 VENT PIPING

Description of Existing System

Vent piping is distributed throughout the entire facility. Multiple vent mains travel up through utility shafts, and branch piping is distributed horizontally to vent locations in the sanitary system on each floor. Grooved couplings are utilized.

Condition

The vent piping appears to be in proper working condition, and no complaints or deficiencies have been identified.

Recommendation

It is recommended that all vent piping be tested for wall thickness and the joints sealed. The vent piping itself will not need to be replaced at this time.

Code

Any new piping must conform to the 2015 Seattle Plumbing Code. Cast-iron vent piping should be used to match the rest of the facility

Cost

22 July 2016

Rough Order of Magnitude (ROM) project cost of \$201,383 per Rider Levett Bucknall preliminary cost estimate of June 2016, which is located in Section 3.1 of this report.





SECTION 2.5: LOW VOLTAGE SYSTEMS - ANALYSIS AND RECOMMENDATIONS

Section Contents

1

Low	Voltage Systems
1.1 Cu	urrent Systems
1.1.1	Overview
1.1.2	Data
1.1.3	Voice
1.1.4	Security
1.2 Re	ecommended Upgrades
1.2.1	Repair Firestopping in Rated Floor/Wall Penetrations For Low Voltage Cabling
1.2.2	Remove Abandoned Communication Equipment
1.2.3	Remove Abandoned Communication Cabling
1.2.4	Provide Proper Support and Cable Management For Low Voltage Cabling
1.2.5	Low Voltage Systems Summary



•••••





1.1 CURRENT SYSTEMS

1.1.1 Overview

Data and voice systems underwent a major renovation with the 2004 building seismic upgrades and now follow, with some variation, a modern design scheme. Copper cabling for voice and optical fiber for data enter the building at their respective Main Points of Entry (MPOE) and are distributed from there to Intermediate Distribution Frames (IDF) off the central core lobby at each level (save for level 11). Individual devices (phone jacks and data outlets) on each level are served by the IDF on each respective level, save for level 11, which is served by the IDF on level 10. Reference FIGURE 1.

Video surveillance and access control systems were upgraded under the same 2004 building seismic upgrades project. The basic topology of the system mirrors that of the voice and data systems: headend equipment serving the entire building is located in a room in the basement, a control room is located on the first floor, and devices on all floors are connected to the headend via the old telephone closets in the east and west wings.

Though the cable plant and systems currently in place are relatively modern, multiple legacy systems and their associated cabling and equipment have been abandoned in place, including a Private Branch Exchange (PBX), voice-mail system, wallfields, (T1) equipment, Uninterruptable Power Supplies (UPS), etc.

1.1.2 Data

The data Main Point of Entry (MPOE) is located in room W259 on level 2. Optical fiber from the service provider and King County Wide Area Network (KCWAN) enters the building through the tunnel to the old Seattle Administrative building on the north side. From there it routes through corridor CB25 to Telephone Room CB41 in the basement, west down the central corridor and up through the core IDF stack to room W259. Data is distributed from there to fiber shelves in each IDF where it is converted to category cable and distributed to individual devices.

Room W259 also serves fiber to the adjacent King County Administration Building (KCAB). It is routed via the same path down the Intermediate Distribution Frame (IDF) stack to room CB41 and from there underneath 4th Ave to King County Administration Building (KCAB). Reference FIGURE 2.

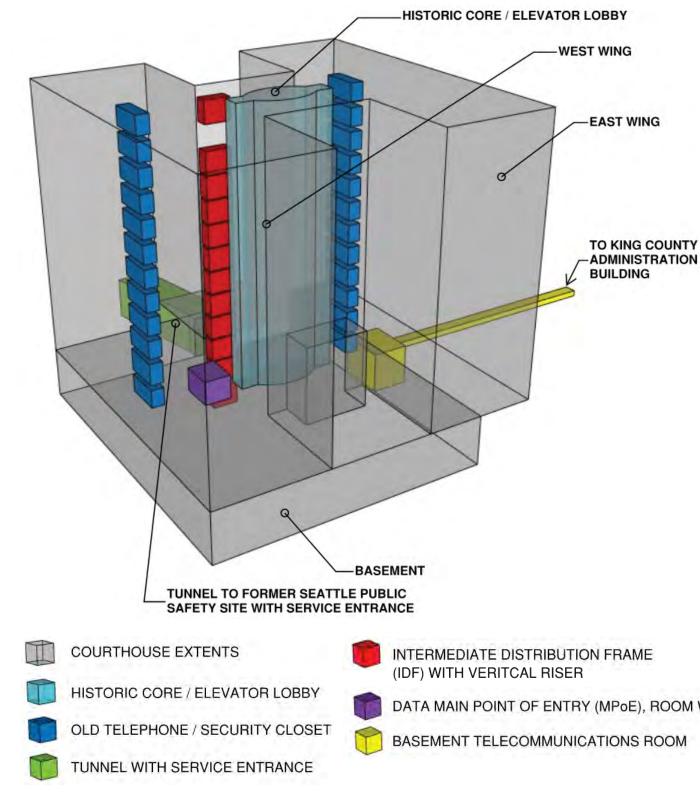


FIGURE 1 Major Locations For Low Voltage Systems

KING COUNTY COURTHOUSE Ordinance 18189 | Project No. 1124472 Proviso P5 Response



22 July 2016

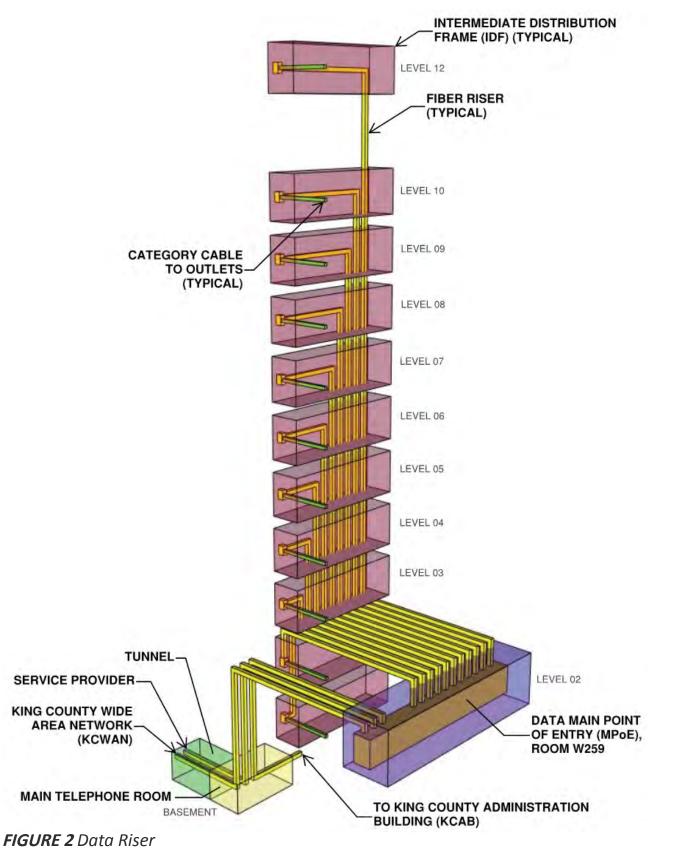


DATA MAIN POINT OF ENTRY (MPoE), ROOM W259





SECTION 2.5: LOW VOLTAGE SYSTEMS - ANALYSIS AND RECOMMENDATIONS



1.1.3 VOICE

STATION CABLE (TYPICAL).

The voice Main Point of Entry (MPOE) is located in basement room CB41. Large multi-pair copper cabling from the service provider enters the building through the tunnel to the former Seattle Public Safety site on the north side. From there it routes throughcorridorCB25toTelephone Room CB41. In room CB41, the large multi-pair cables from the service providers are spliced to smaller multi-pair cables, routed to lightning protection blocks and spliced over to punchdown blocks for vertical distribution. Much of this infrastructure supports old Publicly Switched Telephone Network (PSTN) lines that are no longer in use. Reference FIGURE 3.

A portion of the incoming copper lines are used for an analog telephone Private Branch Exchange (PBX) in the adjacent room CB41A. Current phone lines are supported by a Voice over Internet Protocol (VoIP) Private Branch Exchange (PBX).

> CABLES (TYPICAL) **Telephone Private Branch**

FIGURE 3 Voice Riser

KING COUNTY COURTHOUSE Ordinance 18189 | Project No. 1124472 Proviso P5 Response









SECTION 2.5: LOW VOLTAGE SYSTEMS - ANALYSIS AND RECOMMENDATIONS

1.1.4 SECURITY

Security systems in the courthouse include access control, video surveillance, and duress systems. Headend equipment for all three systems is located in equipment racks in basement room CB40. This room serves stacked closets on the east and west sides of the building - individual devices on each floor are wired to the nearest security closet and back to the basement. Control, video, and audio signals are then routed from the basement to Security Office E195 for monitoring and control.



FIGURE 4 Room CB40 - Feeds from security cameras are routed through Security Room CB40 in the basement before being fed up to Security Office E195

RECOMMENDED UPGRADES 1.2

1.2.1 REPAIR FIRESTOPPING IN RATED FLOOR/WALL PENETRATIONS FOR LOW VOLTAGE CABLING

Description of Existing Systems

The chief firestopping strategy currently in use for rated floor/wall communication penetrations is intumescent putty in and around the conduit/sleeves. The majority of the sleeves in guestion were installed in the Intermediate Distribution Frame (IDF) stack and security closet riser as a part of the seismic upgrades in 2004.

Condition

The penetrations in question are in varying conditions. Where intumescent firestopping putty is present and properly installed, it appears to be in good condition. However, there are multiple locations on site where no firestopping is present at all, due either to omission or past removal. There are other locations where the putty has been pulled back to adjust the cable installation and never re-filled. In order to maintain the Underwriter's Laboratory (UL) listing, firestopping material must be properly installed, which limits the amount of cabling that can go through a sleeve. Additionally, King County Information Technology (KCIT) standards limit conduit fill to 75%. Several sleeves are filled beyond rated capacity. Reference FIGURE 5.



FIGURE 5 Level 1 Intermediate Distribution Frame (IDF) - An example of typical floor penetrations. The two sleeves on the left have intumescent putty installed for firestopping. The sleeve on the right is missing firestopping on this level

KING COUNTY COURTHOUSE Ordinance 18189 | Project No. 1124472 Proviso P5 Response









Equipment Life

Different manufacturers of firestopping material use different chemical compounds in the manufacture of their products. Some of these products use synthetic rubber compounds with an infinite service life, while others are clay-based and prone to dry out and break down over time (generally 20-25 years), particularly as cables are moved and rearranged. Without documentation or labeling, it is difficult to know what products are in use and therefore what the remaining service life is.

Recommendation

It is recommended that firestopping be brought into compliance with local and international building codes. Where required, cabling and innerducts running through overfilled pathways should be re-distributed through spare pathways. If no spare pathways are present to accommodate the additional cable load, it is recommended that more be added in order to come into compliance. Where firestopping is absent or improperly installed, it is recommended that additional firestopping be applied to maintain rated walls. This task should be completed in coordination with the removal of abandoned cabling, recommended below. Removing abandoned cabling may forestall the need to provide additional pathways.

Benefits

When properly applied, firestopping can impede the propagation of a fire, as well as the circulation of smoke through a facility. In the event of a fire this can result in more time for occupant egress, as well as containing the potential damage from a fire event.

Code

National Electrical Code (2014), Article 800.26: "Installation of communications cables and communications raceways in hollow spaces, vertical shafts, and ventilation or air-handling ducts shall be made so that the possible spread of fire or products of combustion will not be substantially increased. Openings around penetrations of communications cables and communications raceways through fire-resistant-rated walls, partitions, floors, or ceilings shall be firestopped using approved methods to maintain the fire resistance rating."

International Building Code (2012), Section 714.3.2: "Through-penetrations firestop systems. Through penetrations shall be protected by an approved penetration firestop systems installed as tested in accordance with American Society for Testing and Materials (ASTM) E814 or Underwriter's Laboratory (UL) 1479, with a minimum positive pressure differential of 0.01 inch (2.49 Pa) of water and shall have an F Rating of not less than the required fire-resistance rating of the wall penetrated."

Cost

Rough Order of Magnitude (ROM) project cost of \$67,579 per Rider Levett Bucknall preliminary cost estimate of June 2016, which is located in Section 3.1 of this report.

1.2.2 REMOVE ABANDONED COMMUNICATION EQUIPMENT

Description of Existing Systems

There are many obsolete and/or abandoned systems and equipment in place around the facility, including Digital Subscriber Line (DSL) modems, (T1) entry equipment, analog telephone equipment, Uninterruptable Power Supplies (UPS), service provider entrance equipment, and enclosures.

Condition

In spite of their obsolescence, abandoned systems and equipment appear to be in operating condition. One exception are battery banks for outdated Uninterruptable Power Supplies which require regular testing and maintenance for reliable operation. Reference FIGURES 6 and 7.

Equipment Life

The nature of communications technology is such that equipment will often perform to its specifications long beyond the point when it is useful to do so. When that happens, as it has for many systems in this building, the equipment life is effectively over.

Recommendation

It is recommended that all equipment supporting abandoned communications systems be removed and recycled. With the exception of power equipment (Uninterruptable Power Supplies, power distribution equipment) and mounting equipment/enclosures (cabinets, racks, etc.), there is no conceivable future use for any of the equipment supporting obsolete Internet Service Provider (ISP) entry equipment, analog Private Branch Exchange (PBX) equipment and associated voice-mail servers. It may be possible to salvage power and mounting equipment for future use if the county has the capacity and desire to refurbish and store the equipment.



FIGURE 6 Obsolete voice-mail server terminal, consuming power and generating heat

22 July 2016



KING COUNTY COURTHOUSE Ordinance 18189 | Project No. 1124472 Proviso P5 Response









FIGURE 7 Out of use Uninterruptable Power Supply (UPS) system and associated battery stack

KING COUNTY COURTHOUSE Ordinance 18189 | Project No. 1124472 Proviso P5 Response



22 July 2016

Benefits

Removing unused and obsolete equipment will reclaim valuable floor and wall space for current and future upgrades and expansion. Additionally, much of the equipment in the space remains connected to power and energized - these unnecessary power loads waste energy and generate heat, requiring further energy to cool the spaces they occupy.

Code

There are no code implications related to storing and powering outdated equipment.

Cost

Rough Order of Magnitude (ROM) project cost of \$201,382 per Rider Levett Bucknall preliminary cost estimate of June 2016, which is located in Section 3.1 of this report. Refurbishment and storage of power distribution equipment that still has useful life will incur additional cost, as will disposal of hazardous material that may be present, particularly in batteries. Some of this cost may be reclaimed by recycling of material where possible.

1.2.3 REMOVE ABANDONED COMMUNICATION CABLING

Description of Existing Systems

Communication systems in this facility have evolved with the state of the art over the last 100 years. At various times, new cabling infrastructure has been installed to support new systems. Over time this has resulted in a buildup of abandoned cabling and appurtenances throughout the building.

Condition

There are thousands of feet of abandoned cabling in place in varying conditions, from fully functional to degrading, to fully severed. Reference FIGURES 8 and 9.

Equipment Life

Much like communications equipment, if a communications cable remains protected from weather or physical abuse, it will typically perform to its specification well beyond the point where such performance is still useful. Communications cabling that is protected from physical abuse can be expected to last as long as it is needed.

Recommendation

Due to the multiplicity of legacy systems, the volume of cabling and equipment left in place, and the tendency of newer systems to require lower cable counts than legacy systems, the actual amount of "abandoned" cabling is unclear.

In order for communication systems to remain operational while other building systems are under construction, it will be crucial to be able to identify which cables to protect and retain, and which can be removed.





Additionally, in order to demonstrate compliance to the National Electrical Code (NEC), abandoned cabling must be identified and tagged for future use or removed.

It is therefore recommended that a detailed survey be undertaken of the communication cabling through the building. There is much value to be captured with a survey of this nature: determining which cabling is still in use, removing that which is unused (while retaining/tagging a certain percentage for future growth), labeling existing cabling with the system, source, and destination, and producing an accurate, conformed set of as-built drawings. It is expected that a sizable percentage of existing cabling would be removed under this task.

Benefits

Abandoned cabling provides an unnecessary propagation path for fires and can, if routed through plenum spaces, unnecessarily restrict airflow. Additionally, pathways for communication cabling are a finite resource. Removing obsolete and unused cabling will reclaim pathway space for future expansion.



FIGURE 8 Communication cables have been severed and abandoned in place

KING COUNTY COURTHOUSE Ordinance 18189 | Project No. 1124472 Proviso P5 Response






FIGURE 9 Vertical cable run in mechanical chase. Abandoned and severed cables are run alongside operational functioning cables, along with construction debris. The National Electrical Code (NEC) requires removal of abandoned communications cabling





Code

National Electrical Code (NEC) article 800.25: "The accessible portion of abandoned communications cables shall be removed. Where cables are identified for future use with a tag, the tag shall be of sufficient durability to withstand the environment involved."

Abandoned and Accessible both have specific meanings in the code, noted below. In order for unused cabling to remain in place, it must be identified for future use and labeled thus, or terminated at equipment or a wallfield/jack at both ends. The detailed survey recommended above will be required in order to demonstrate compliance with this code.

From the National Electrical Code:

National Electrical Code (NEC) (2014) article 800.2, ABANDONED COMMUNICATIONS CABLE: "Installed communications cable that is not terminated at both ends at a connector or other equipment and not identified for future use with a tag"

National Electrical Code (NEC) (2014) article 100.1, ACCESSIBLE: "Capable of being removed or exposed without damaging the building structure or finish or not permanently closed in by the structure or finish of the building."

Cost

Rough Order of Magnitude (ROM) project cost of \$3,020,740 per Rider Levett Bucknall preliminary cost estimate of June 2016, which is located in Section 3.1 of this report.

1.2.4 PROVIDE PROPER SUPPORT AND CABLE MANAGEMENT FOR LOW VOLTAGE CABLING

Description of Existing Systems

As systems have been upgraded, expanded and re-worked, low-voltage cabling has ended up in unsuitable locations, using inappropriate support methods, including equipment and piping from other trades. These conditions are pervasive throughout the facility, but are especially apparent on the basement level, where the highest concentration of cables is found. Reference FIGURES 10 and 11. Additionally, communication rooms throughout the facility use a proprietary patching and cable management system in lieu of standard Registered Jack 45 (RJ-45) patchbays. Reference FIGURE 12.



FIGURE 10 Communication cables are supported by electrical conduit



FIGURE 11 A telephone cable splice is supported by cold water piping

In communication rooms the same process has led to un-workman-like installations, including excess unmanaged slack, insufficient clearances, insufficient cable management, and accumulations of debris piled up in corners. Reference FIGURES 12,13 and 14.

KING COUNTY COURTHOUSE Ordinance 18189 | Project No. 1124472 Proviso P5 Response










FIGURE 12 Proprietary low-density cable patching system. Debris from construction and maintenance has been allowed to accumulate in communication spaces

Condition

The equipment and cabling in question is currently functioning properly; detrimental effects from poor cable management are long-term and are often related to the operation of a facility. Though the systems are currently, functioning, FIGURES 12 and 13 illustrate the difficulty both in poor cable management and the proprietary patching system. The patching system currently in use takes up a greater amount of wall-space per outlet than standard Registered Jack 45 (RJ45) connections. Non-standard cable management equipment has created an unorganized installation. Negative outcomes from poor cable management include damage to cables from excess bending, movement or sharp edges, excess tangles of cable blocking access to spaces and equipment and restricting airflow, an increase in maintenance time as cables have to be traced and identified repeatedly, and increased difficulty tracing and identifying cables. Improper support and placement of cables can reduce the effective life of the cables for all the reasons listed above. Reference FIGURES 13 & 14.

KING COUNTY COURTHOUSE Ordinance 18189 | Project No. 1124472 Proviso P5 Response






FIGURE 13 Unmanaged cabling has been allowed to accumulate into a tangled mess, blocking access to equipment and increasing maintenance times










FIGURE 14 Unmanaged cabling has been allowed to accumulate into a tangled mess, blocking access to equipment and increasing maintenance times.

systems, more clear organization of cable runs, leading to shorter downtimes and less staff time wasted tracing cables, and better management of abandoned cabling. Additionally, when cables are supported properly by dedicated support apparatus, they need not be disrupted by work on other adjacent systems.

Equipment Life

Recommendation

It will become necessary to remove and reinstall cabling as electrical and mechanical upgrades are made, due to the fact that communication cabling is often found supported by electrical conduit and busways and mechanical piping through the facility. It is recommended that as cabling is reinstalled, it be done using proper support and cable management methods.

It is further recommended that communication rooms be restored to suitable conditions, including provision of standard Registered Jack (RJ45) patching solutions and new cable management equipment where required, rerouting of tangled cabling, proper storage of excess slack, and removal of debris and non-communication equipment stored in the spaces.

Benefits

There are many benefits to cable installation best practices, including properly securing cabling to avoid damage, better control over Electromagnetic Interference (EMI) and thermal interference, better access to equipment and

Code

National Electrical Code (NEC) (2014) article 800.21: "Access to electrical equipment shall not be denied by an accumulation of communications wires and cables that prevents removal of panels, including suspended ceiling panels."

National Electrical Code (NEC) (2014) article 800.24: "Communications circuits and equipment shall be installed in a neat and workmanlike manner. Cables installed exposed on the surface of ceilings and sidewalls shall be supported by the building structure in such a manner that the cable will not be damaged by normal building use. Such cables shall be secured by hardware, including straps, staples, cable ties, hangers, or similar fittings designed and installed so as not to damage the cable. The installation shall also conform to 300.4(D) and 300.11."

Cost

Rough Order of Magnitude (ROM) project cost of \$772,330 per Rider Levett Bucknall preliminary cost estimate of June 2016, which is located in Section 3.1 of this report. Much of this effort can be undertaken at the same time as that for the removal of abandoned communications cabling. Additionally, some of this work will be necessary in order to perform electrical or mechanical upgrades listed elsewhere in this report – it is difficult to separate the cost of this effort from the cost of those efforts.

1.2.5 LOW VOLTAGE SYSTEMS SUMMARY

System Component	Condition	Remaining Equipment Life	Extent of Recommended Upgrades	Upgrade Cost Estimate Range
Firestopping	Varies	N/A	Replace missing, repair improper installations	\$67,579
Abandoned equipment	Varies	N/A	Remove and recycle	\$201,382
Vertical cable plant	Acceptable	N/A	Remove unused, label existing, provide proper	\$1,510,370
			support methods	. , ,
Horizontal cable plant	Acceptable	N/A	Remove unused, label existing, provide proper support methods	\$1,510,370
Cable management and support in communication rooms	Varies	N/A	Provide proper hardware and installation to manage excess slack, secure cabling, and remove debris	\$772,330





SECTION 2.6: BUILDING CODE - ANALYSIS AND RECOMMENDATIONS



Photo of Stair 4 at level 10. A handrail would need to be added to the stair if the building is substantially altered. CDG photo, May 7, 2016.




Photo of Stair 4 at level 5. The existing handrail is non-code compliant and may need to be upgraded if the building is substantially altered. CDG photo, May 7, 2016.

BUILDING CODE CONSIDERATIONS:

The King County Courthouse was originally constructed in 1914-1916, expanded in 1929-1931, and extensively remodeled in the 1960s. Numerous building improvement projects have taken place over the past several decades since the last major alteration of the Courthouse in the 1960s. The most recent major capital project at the Courthouse was the seismic upgrade project in 2003-2004.

The existing life-safety systems in the Courthouse have been constructed under the various building codes in effect when they were constructed. For example, the vertical expansion of the Courthouse in 1929-1931 featured two metal fire escapes mounted on the exterior of the building inside the north-facing U-shaped courtyard space. External metal fire escapes are generally not allowed as egress devices under modern building codes. However, these fire escapes were removed during the 1960s, when internal fire-rated exit stairs were altered and expanded to their current configuration.

A major revitalization of the Courthouse may require upgrades to meet current building codes if the City of Seattle determines the project (or combination of projects) qualifies as a substantial alteration. As part of this pre-design report, the design team studied the existing current building occupancies, occupant loads of the existing spaces on each level of the building, egress paths of travel from all occupiable spaces to the exit stairs, and the exit stair discharge capacity. The design team also studied the total number of plumbing fixtures that would be required based on the current occupant loads of the building. For the purposes of these preliminary studies, the design team used the 2015 Seattle Existing Buildings Code and the 2015 Seattle Plumbing Code.

In general, the building is fully sprinklered, emergency evacuation routes are posted, exits are well-marked with lighted signs, and fire extinguishers are distributed throughout the building. Fire standpipes are located at five of the seven stairwells, and there are emergency telephones and firefighter telephone jacks throughout the stairwells. Additionally, the stairwells are pressurized, which is required by building code for high-rise buildings.

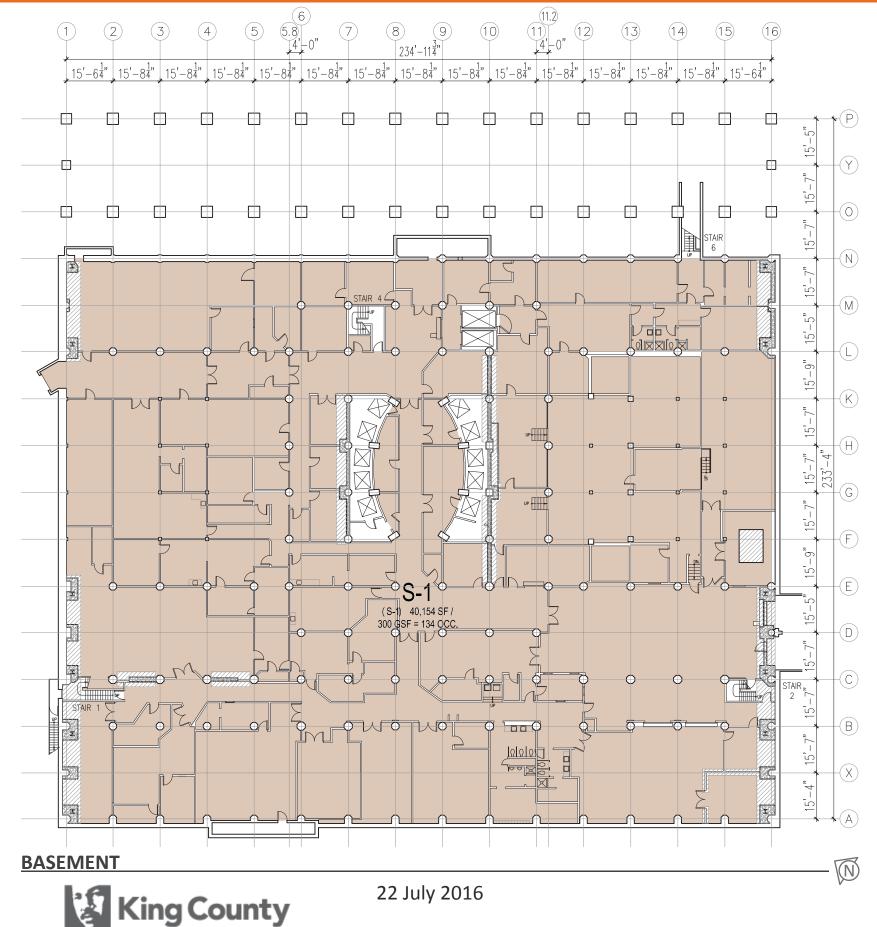
Occupancy Diagrams and Exit Path Diagrams:

The diagrams used to assess the occupancy loads and exit capacities are presented on the following pages. A few of the spaces in the building have existing exit paths of travel that are too long, which would need to be corrected if the building is substantially altered. Also, some of the exit door widths would need to be increased to meet the exit widths required under the current code. These potential issues are noted on the diagram page where these issues occur.

KING COUNTY COURTHOUSE Ordinance 18189 | Project No. 1124472 Proviso P5 Response





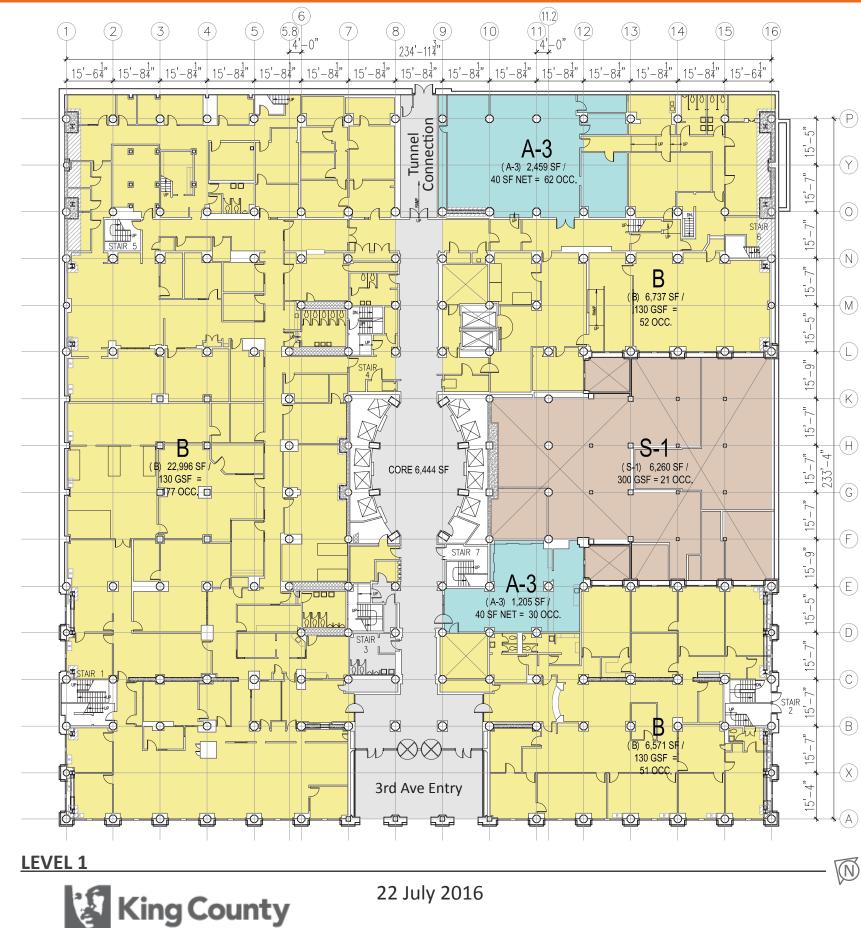


KING COUNTY COURTHOUSE Ordinance 18189 | Project No. 1124472 Proviso P5 Response (S-1) Storage Load Factor - 300 GSF = 134 Occupants

Total Floor Occupants: 134

(S-1) Storage = 40,154 sf
Non Rentable Area = 2,790 sf
Total Floor Area = 42,944 sf
Interior Net Area = 40,154 sf
Interior Gross Area = 42,944 sf





KING COUNTY COURTHOUSE Ordinance 18189 | Project No. 1124472 Proviso P5 Response

	(S-1) Storage Load Factor - 300 GSF 21 Occupants	=
	(B) Business Load Factor - 130 GSF = 280 Occupants	
	(A-3) Assembly Load Factor - 40 NET = 92 Occupants	
	<u>Total Floor Occupants:</u> 169	
	(S-1) Storage = (B) Business = (A-3) Assembly =	6,260 sf 36,304 sf 3,664 sf
	Core = Non Rentable Area = Total Floor Area =	6,444 sf 3,939 sf 56,611 sf
	Interior Net Area = Interior Gross Area =	

-(Y)

(0)

-(M)

-(L)

-(H)

(G)

F

(E)

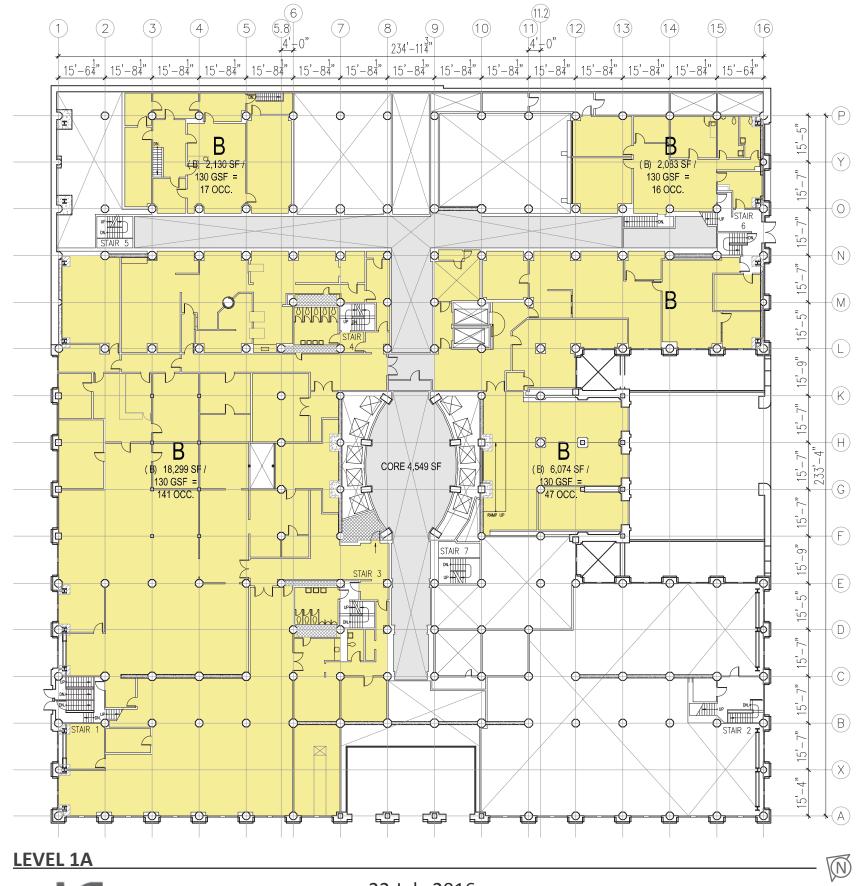
-(D)

-(C)

(B)

-(X)





KING COUNTY COURTHOUSE Ordinance 18189 | Project No. 1124472 Proviso P5 Response



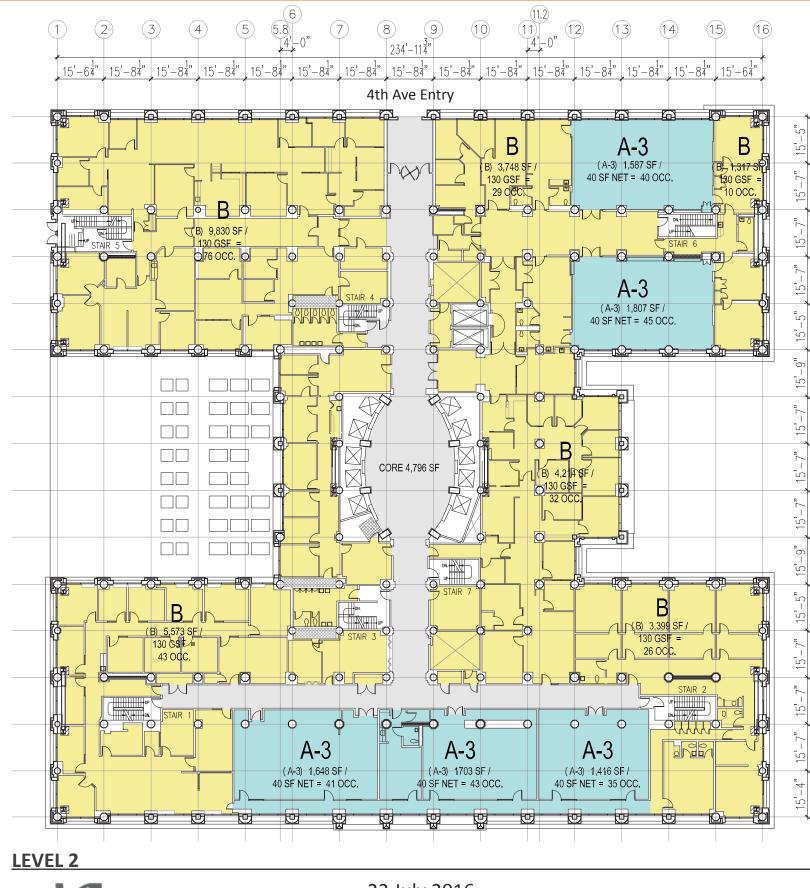
22 July 2016

(B) BusinessLoad Factor - 130 GSF =238 Occupants

Total Floor Occupants: 238

(B) Business = 28,586 sf
Core = 4,549 sf
Non Rentable Area = 3,306 sf
Total Floor Area = 36,441 sf
Interior Met Area = 33,135 sf
Interior Gross Area = 36,441 sf





KING COUNTY COURTHOUSE Ordinance 18189 | Project No. 1124472 Proviso P5 Response 😵 King County

22 July 2016

(B) Business Load Factor - 130 GSF 216 Occupants	=
(A-3) Assembly Load Factor - 40 NET = 204 Occupants	:
<u>Total Floor Occupants:</u> 420	
(B) Business = (A-3) Assembly =	28,081 sf 8,161 sf
Core = Non Rentable Area = Total Floor Area =	4,796 sf 3,647 sf 44,685 sf
Interior Net Area = Interior Gross Area =	

†P

-(Y)

(0)

+(N)

-(M)

(L)

-(K)

-(H)

(G)

F

(E)

-(D)

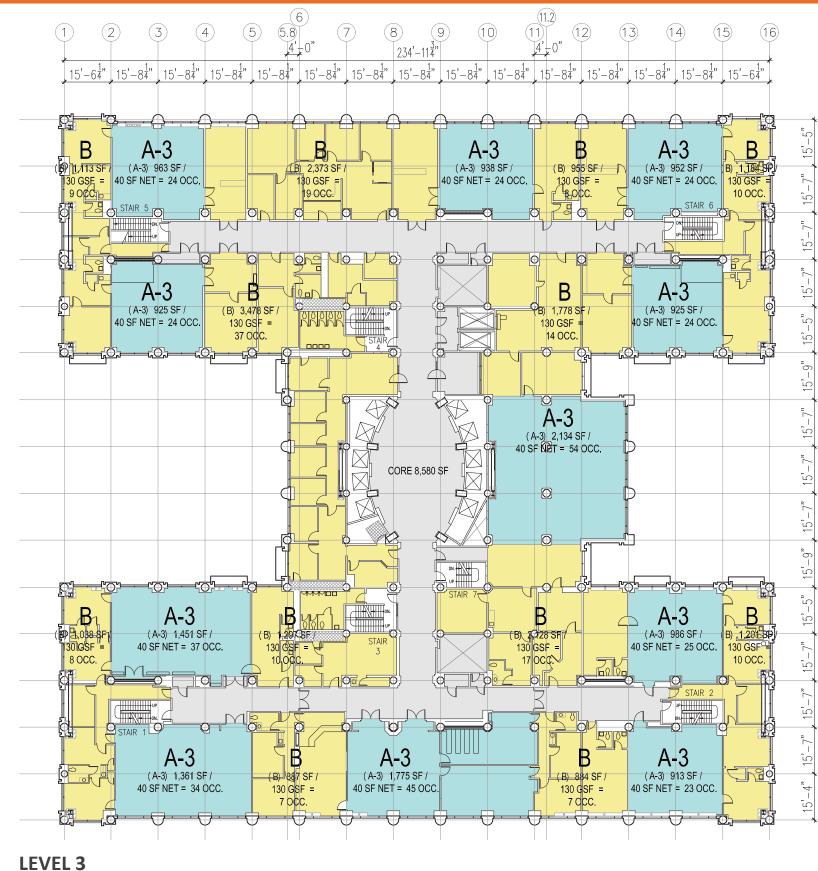
-(C)

(B)

-(X)

+A





KING COUNTY COURTHOUSE Ordinance 18189 | Project No. 1124472 Proviso P5 Response



22 July 2016

(B) Business Load Factor - 130 GSF 156 Occupants	=
(A-3) Assembly Load Factor - 40 NET = 338 Occupants	:
<u>Total Floor Occupants</u> 494	<u>.</u>
(B) Business = (A-3) Assembly =	18,316 sf 13,323 sf
Core = Non Rentable Area = Total Floor Area =	8,580 sf 3,543 sf 43,762 sf
Interior Net Area = Interior Gross Area =	,

†P

-(Y)

(0)

-(N)

-(M)

-(L)

-(K)

-(H)

(G)

F

(E)

-(D)

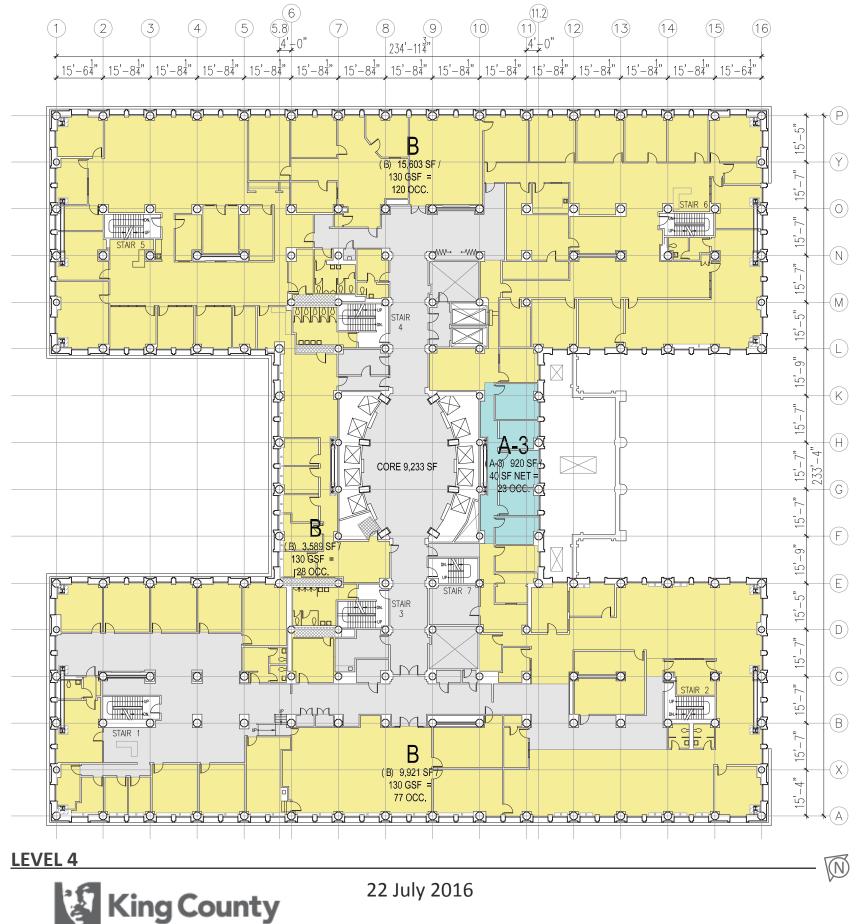
-(C)

(B)

-(X)

+(A)





KING COUNTY COURTHOUSE Ordinance 18189 | Project No. 1124472 Proviso P5 Response

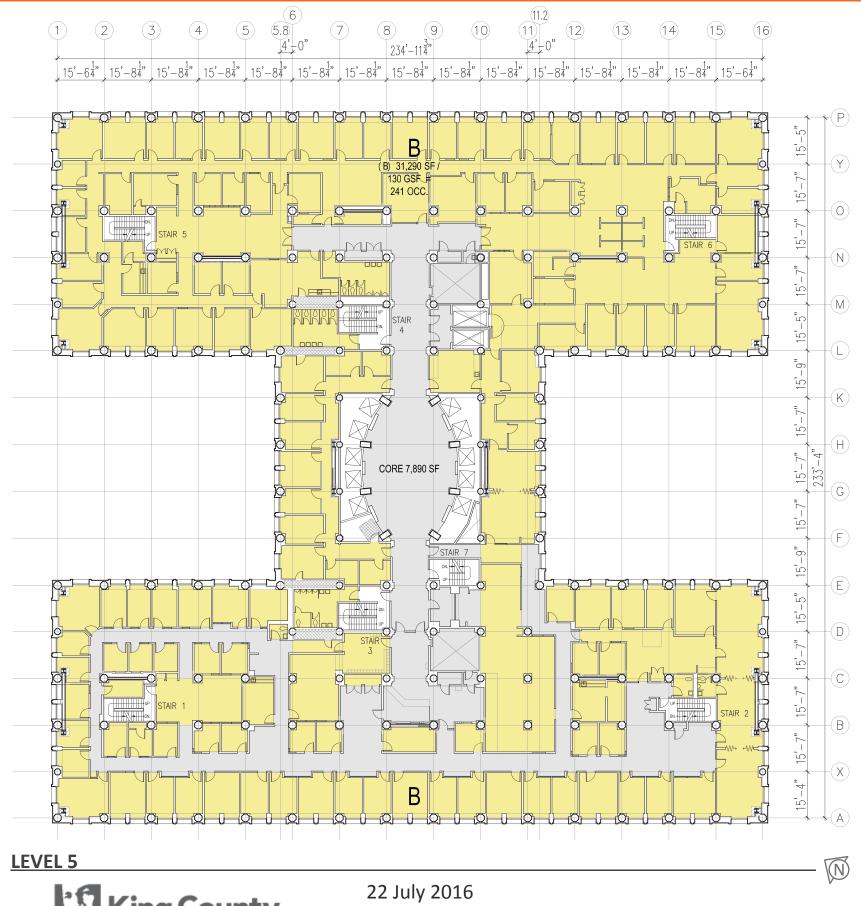
	100
(B) Business Load Factor - 130 GSF = 225 Occupants	
(A-3) Assembly Load Factor - 40 NET = 23 Occupants	
<u>Total Floor Occupants:</u> 248	

(B) Business =	29,113 sf
(A-3) Assembly =	920 sf

Core =	9,233 sf
Non Rentable Area = Total Floor Area =	3,412 sf 42,678 sf
Interior Net Area =	39,266 sf

	00)2000
Interior Gross Area =	42,678 sf





KING COUNTY COURTHOUSE Ordinance 18189 | Project No. 1124472 Proviso P5 Response



101

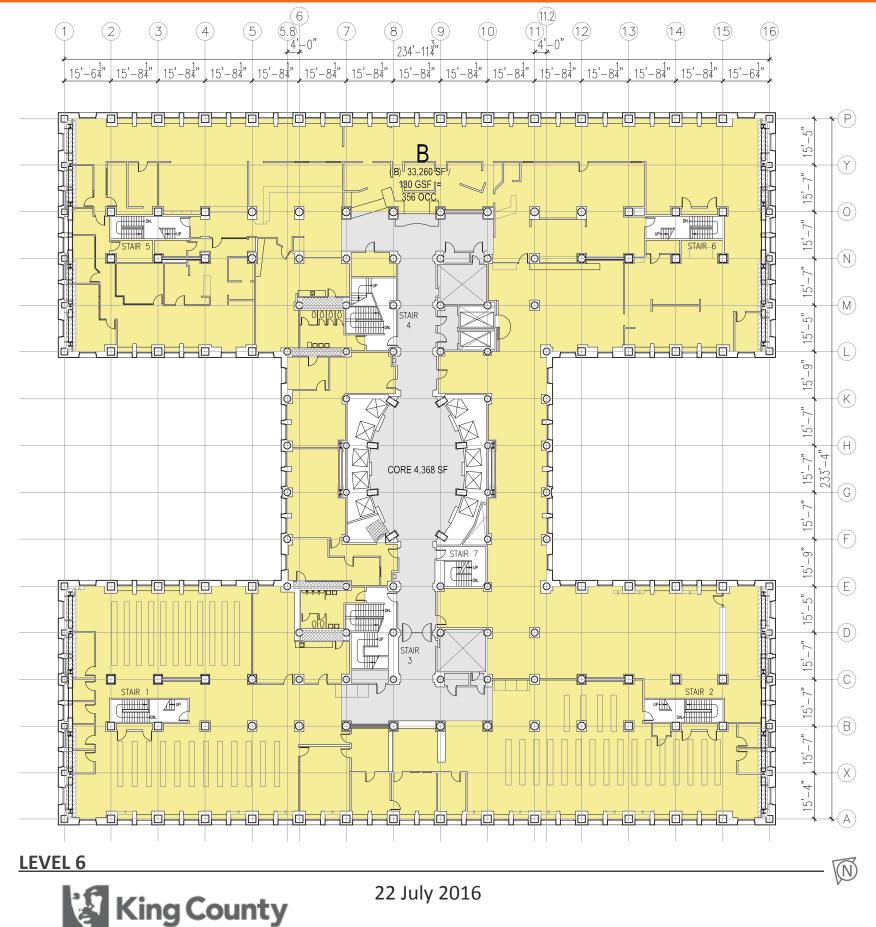
(B) BusinessLoad Factor - 130 GSF =241 Occupants

Total Floor Occupants: 241

(B) Business = 31,290 sf
Core = 7,890 sf
Non Rentable Area = 3,407 sf
Total Floor Area = 42,587 sf
Interior Net Area = 39,180 sf

Interior Gross Area = 42,587 sf





KING COUNTY COURTHOUSE Ordinance 18189 | Project No. 1124472 Proviso P5 Response

102

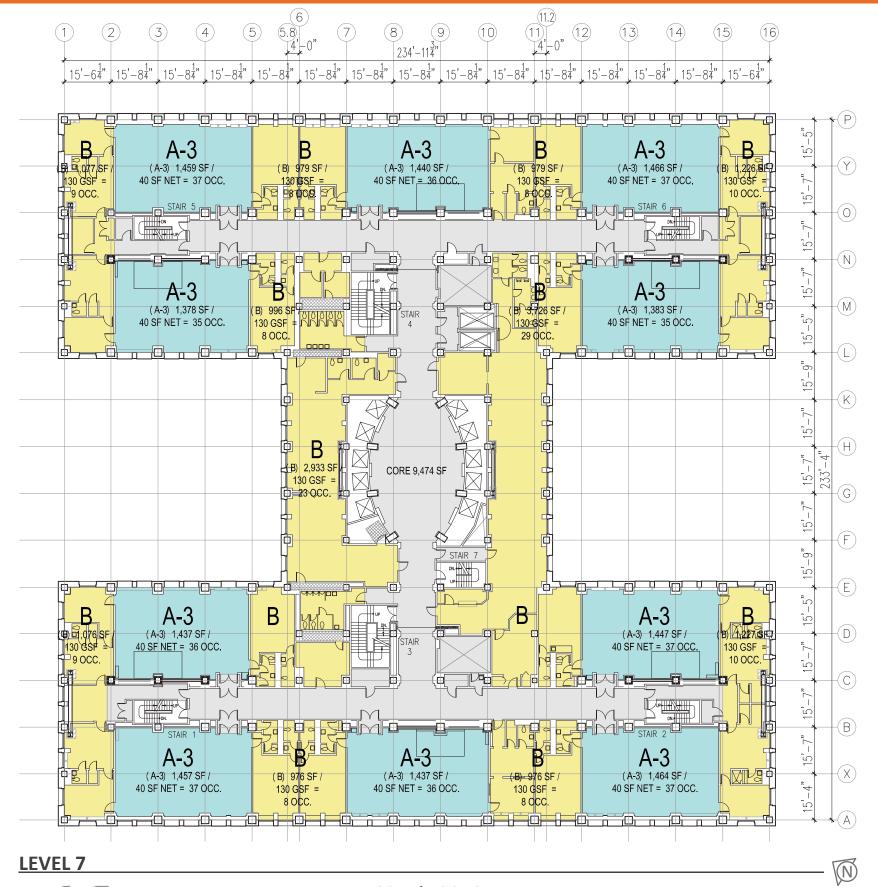
(B) BusinessLoad Factor - 130 GSF =356 Occupants

Total Floor Occupants: 356

(B) Business = 33,260 sf
Core = 4,369 sf
Non Rentable Area = 3,995 sf
Total Floor Area = 41,624 sf

Interior Net Area = 37,627 sf Interior Gross Area = 41,624 sf





KING COUNTY COURTHOUSE Ordinance 18189 | Project No. 1124472 Proviso P5 Response

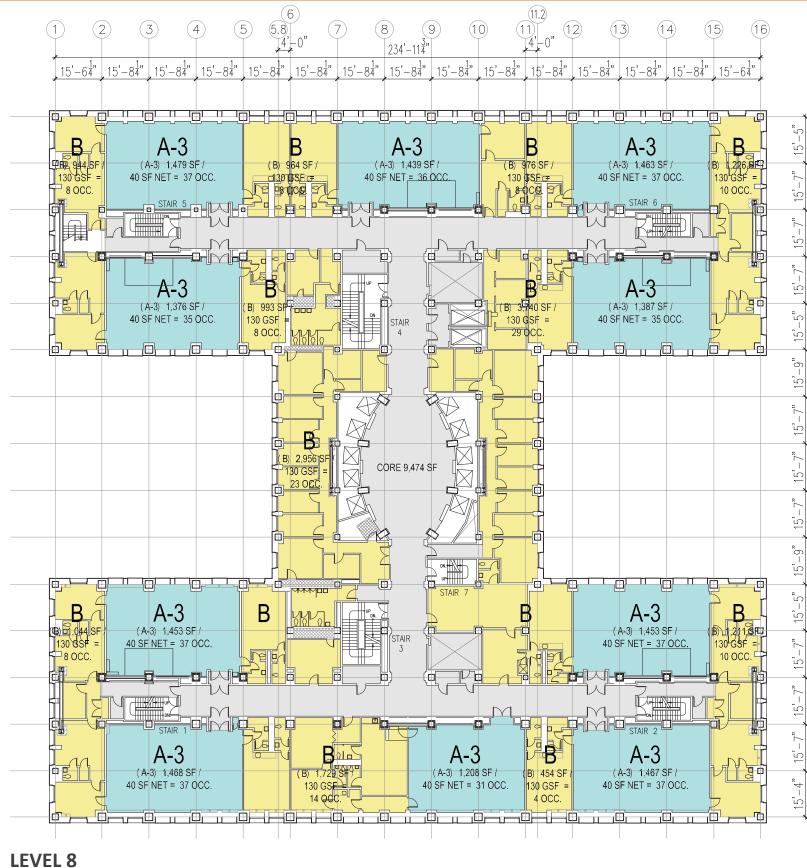


22 July 2016

(B) Business Load Factor - 130 GSF 130 Occupants	_
(A-3) Assembly Load Factor - 40 NET = 363 Occupants	
<u>Total Floor Occupants:</u> 493	
(B) Business = (A-3) Assembly =	16,171 sf 14,368 sf
Core = Non Rentable Area = Total Floor Area =	9,807 sf 3,254 sf 42,578 sf
ntorior Not Aroa -	28 001 cf

Interior Net Area	= 38,991 s	t
Interior Gross Are	ea = 42,578 s	f





KING COUNTY COURTHOUSE Ordinance 18189 | Project No. 1124472 Proviso P5 Response

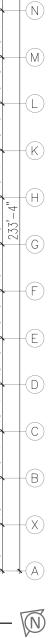


22 July 2016

1	Δ

	(B) BusinessLoad Factor - 130 GSF130 Occupants	=
)	(A-3) Assembly Load Factor - 40 NET = 359 Occupants	
)	Total Floor Occupants: 489	
)	(B) Business = (A-3) Assembly =	16,237 sf 14,193 sf
)	Core = Non Rentable Area = Total Floor Area =	8,357 sf 3,772 sf 42,559 sf
)	Interior Net Area = Interior Gross Area =	,
)		

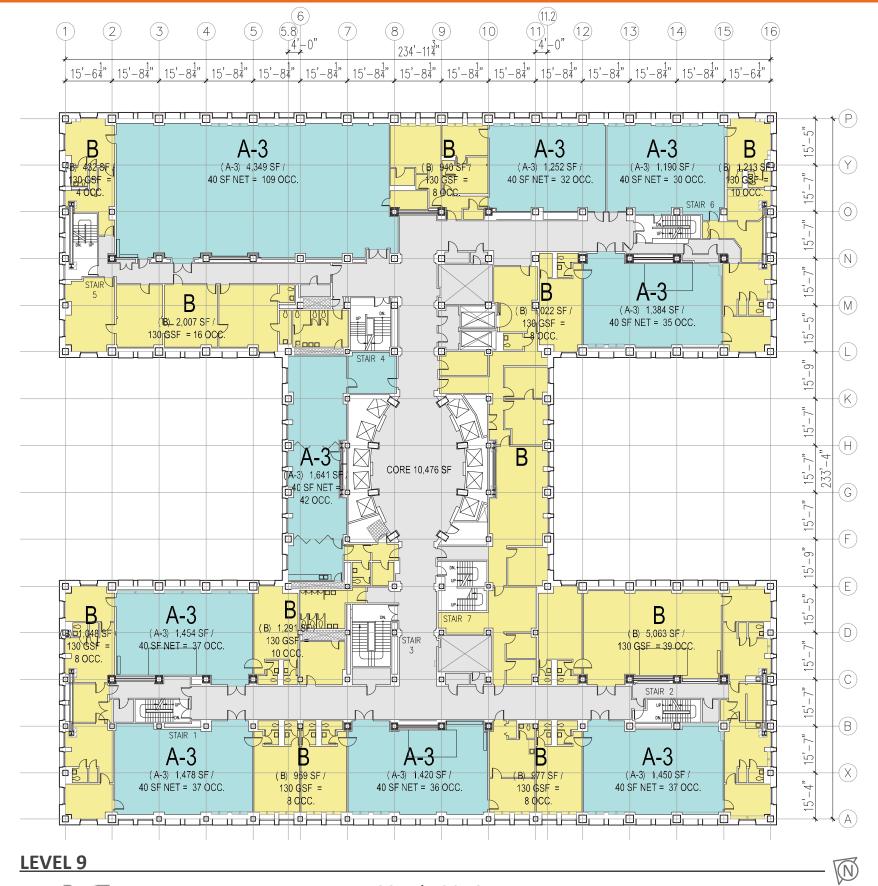




↑₽

-(Y)

-(0)



KING COUNTY COURTHOUSE Ordinance 18189 | Project No. 1124472 Proviso P5 Response



22 July 2016

	105
(B) Business Load Factor - 130 GSF = 119 Occupants	
(A-3) Assembly Load Factor - 40 NET = 395 Occupants	

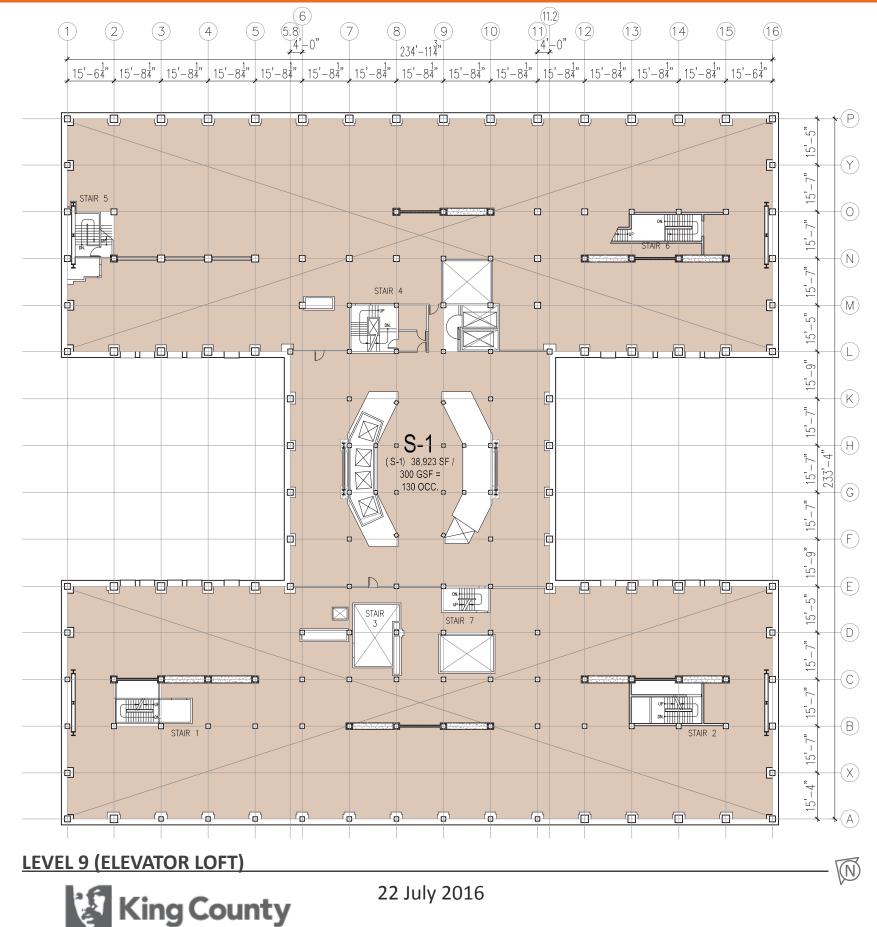
Total Floor Occupants: 514

(B) Business =	14,952 sf
(A-3) Assembly =	15,618 sf

Core =	8,483 sf
Non Rentable Area =	3,679 sf
Total Floor Area =	42,575 sf
Interior Net Area =	38.896 sf

	00,0000
Interior Gross Area =	42,575 sf



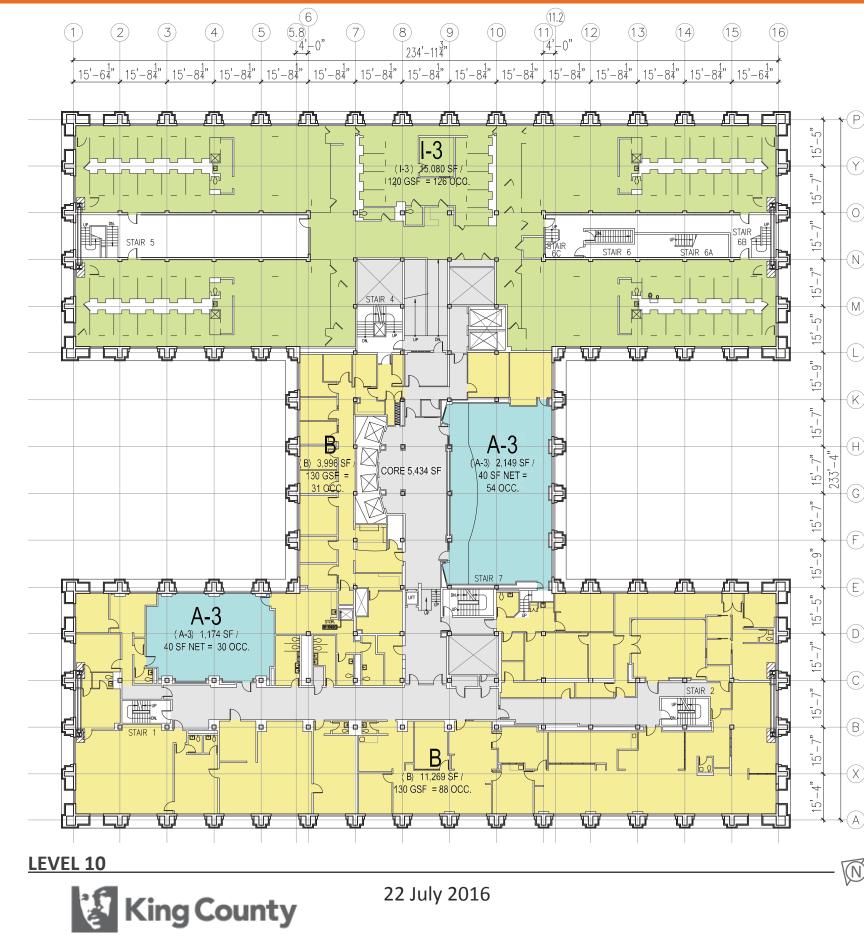


KING COUNTY COURTHOUSE Ordinance 18189 | Project No. 1124472 Proviso P5 Response (S-1) Storage Load Factor - 300 GSF = 130 Occupants

Total Floor Occupants: 130

(S-1) Storage = 38,923 sf
Non Rentable Area = 3,726 sf
Total Floor Area = 42,649 sf
Interior Net Area = 38,923 sf
Interior Gross Area = 42,649 sf





KING COUNTY COURTHOUSE Ordinance 18189 | Project No. 1124472 Proviso P5 Response

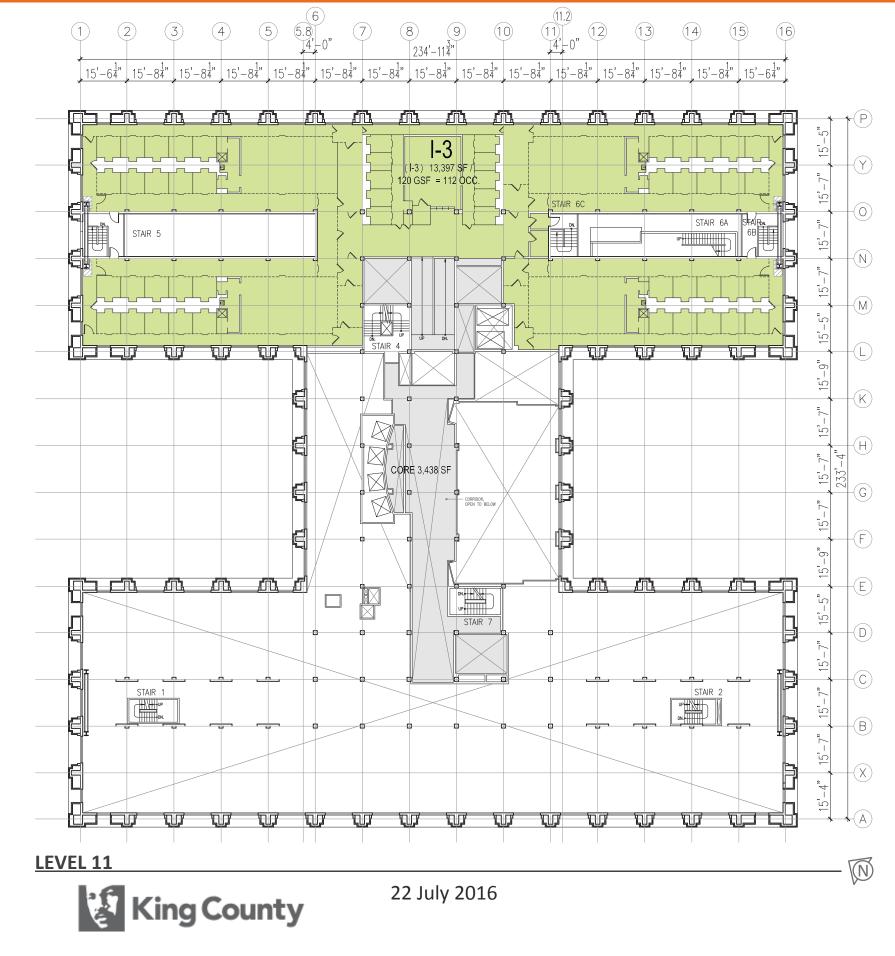
1	7
_	

	(B) BusinessLoad Factor - 130 GSF119 Occupants	=
* P	(A-3) Assembly Load Factor - 40 NET =	
	84 Occupants (I) Institutional	
N	Load Factor - 40 NET = 126 Occupants	
	Total Floor Occupants: 329	
K	(B) Business = (A-3) Assembly = (I) Institutional =	15,265 sf 3,323 sf 15,080 sf
H G	Core = Non Rentable Area = Total Floor Area =	5,434 sf 2,182 sf 41,284 sf
F	Interior Net Area = Interior Gross Area =	39,102 sf 41,284 sf
E		,
D		
-(C)		

+(B)

-(X)






KING COUNTY COURTHOUSE Ordinance 18189 | Project No. 1124472 Proviso P5 Response (I) InstitutionalLoad Factor - 40 NET =112 Occupants

Total Floor Occupants: 112

(I) Institutional =	13,397 sf
Core =	3,438 sf
Non Rentable Area =	3,460 sf
Total Floor Area =	20,295sf
Interior Net Area =	16,835 sf
Interior Gross Area =	20,295 sf





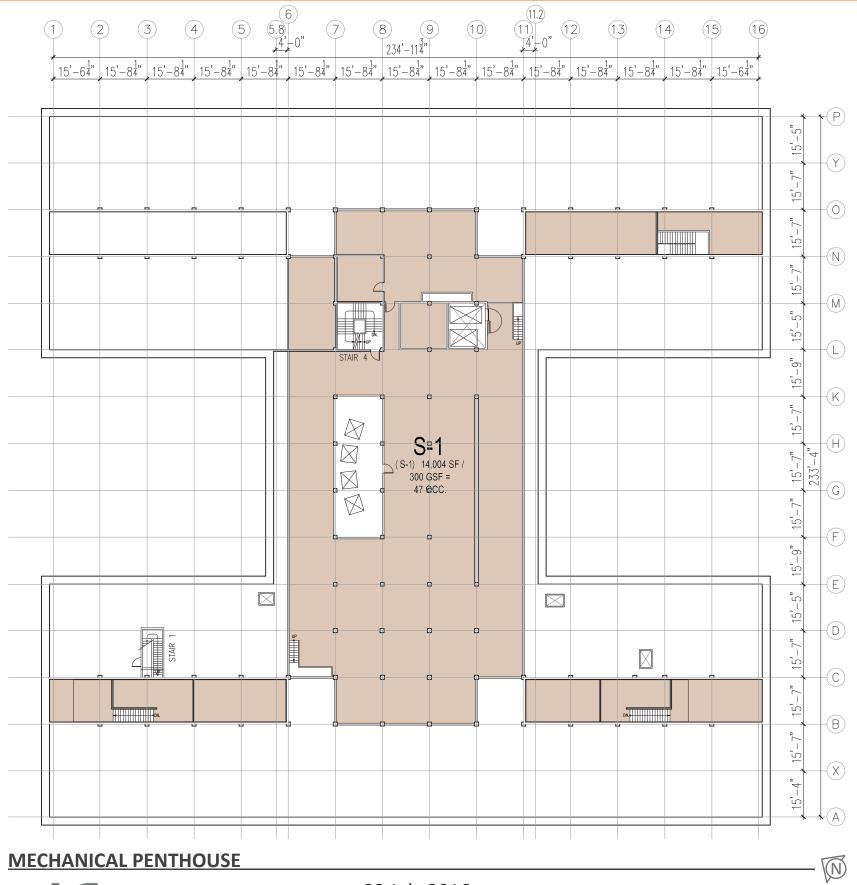
KING COUNTY COURTHOUSE Ordinance 18189 | Project No. 1124472 Proviso P5 Response

1	0	9

		(B) Business Load Factor - 130 GSF 183 Occupants	=
	← P - Y	(A-3) Assembly Load Factor - 40 NET = 38 Occupants	
	-0 -N	(I) InstitutionalLoad Factor - 40 NET =46 Occupants	
	-M	Total Floor Occupants: 267	
R- CI /- C	(K)	(B) Business = (A-3) Assembly = (I) Institutional =	23,775 sf 1,474 sf 5,473 sf
233'-4"	-H -G	Core = Non Rentable Area = Total Floor Area =	7,087 sf 1,679 sf 39,488 sf
	-(F) -(E)	Interior Net Area = Interior Gross Area =	,
	-D		
/- 01 /- 01	-C		
	-(B) -(X)		

A A





KING COUNTY COURTHOUSE Ordinance 18189 | Project No. 1124472 Proviso P5 Response



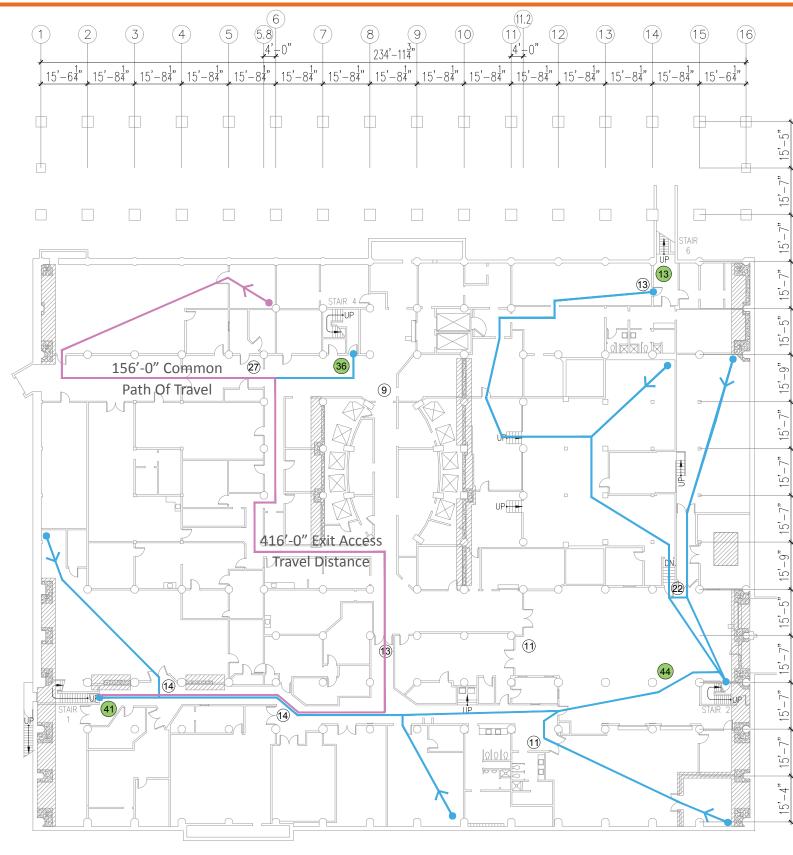
22 July 2016

(S-1) Storage Load Factor - 300 GSF = 47 Occupants

Total Floor Occupants: 47

(S-1) Storage =	14,004 sf
Non Rentable Area =	1,782 sf
Total Floor Area =	15,786 sf
Interior Net Area =	14,004 sf
Interior Gross Area =	15,786 sf





BASEMENT

KING COUNTY COURTHOUSE Ordinance 18189 | Project No. 1124472 Proviso P5 Response



22 July 2016



Cumulative Occupant Load By Zone



Total Occupant Load For Exit/ Stairs By Level

Common Path of Travel and Exit Access Travel Distances



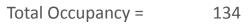
Non Compliant Exit Access Travel Distance

Note:

Maximum Common Path of Travel Distance Required For a Single Exit = 100'-0". Travel Distance Provided = 156'-0". Two Exits Are Required. Maximum Exit Access Travel Distance For Both Exits = 300'-0". Second Nearest Exit Travel Distance = 416'-0". Second Exit Does Not Comply. Further Review Required. (SBC: table 1014.3 & 1016.2)

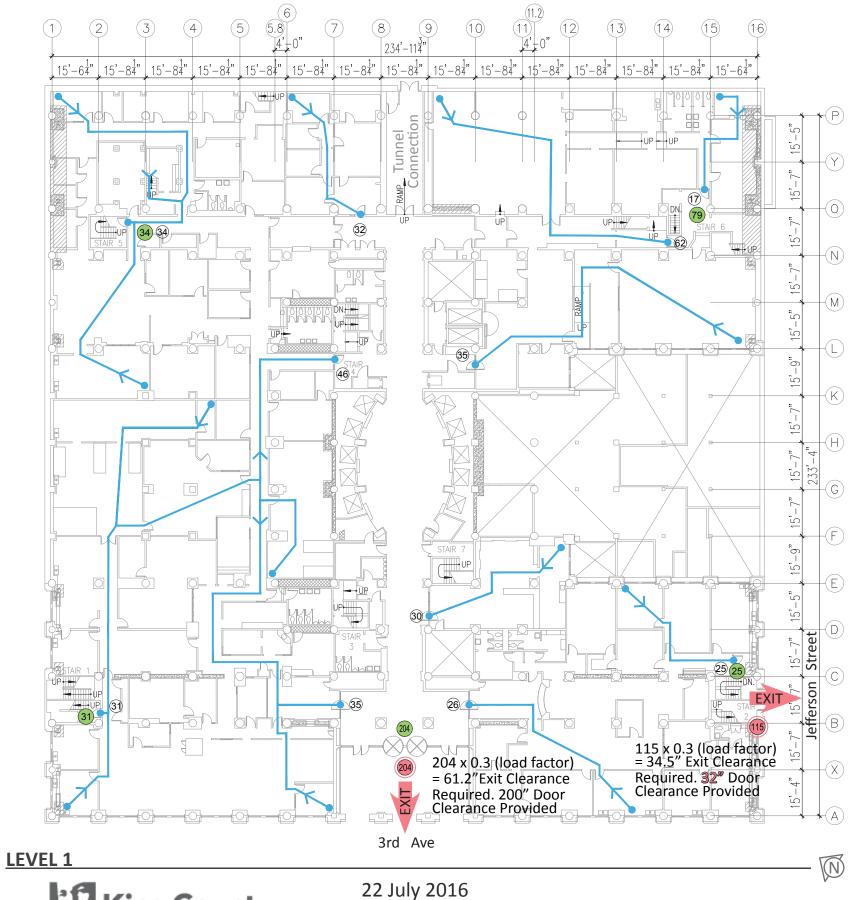
Occupant Load By Stair Basement:

Stair 1 - 41 Stair 2 - 44 Stair 3 - 0 Stair 4 - 36 Stair 5 - 0 Stair 6 - 13 Stair 7 - 0









KING COUNTY COURTHOUSE Ordinance 18189 | Project No. 1124472 Proviso P5 Response





Cumulative Occupant Load By Zone



Total Occupant Load For Exit/ Stairs By Level



Exit Discharge Location and Max Occupant Load



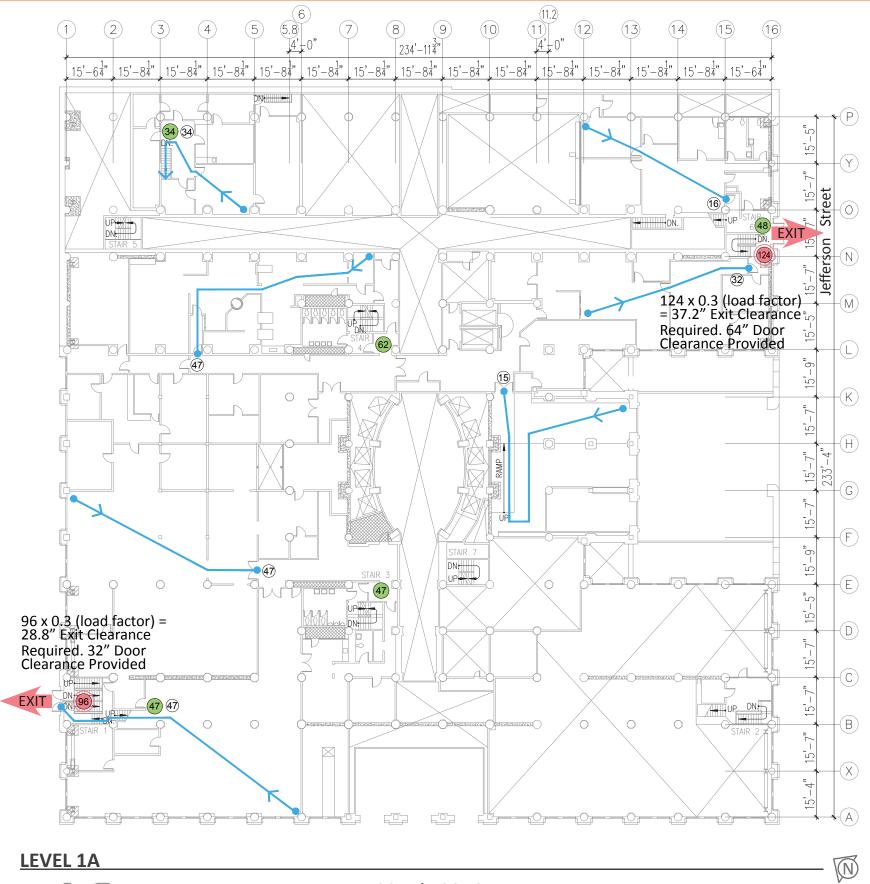
Common Path of Travel and Exit Access Travel Distances

Note:

Jefferson Street Exit Clearance Required = 34.5". Exit Door Clearance Provided = 32". New 3'-6" Wide Door Recommended. Further Review Required. (SBC: 1005.3.1)

Occupant Load By Stair Level 1:	
Stair 1 - 31 Stair 2 - 25 Stair 3 - 0 Stair 4 - 0 Stair 5 - 34 Stair 6 - 79 Stair 7 - 0	
Total Occupancy =	169





KING COUNTY COURTHOUSE Ordinance 18189 | Project No. 1124472 Proviso P5 Response

Street

James



22 July 2016



Cumulative Occupant Load By Zone



Total Occupant Load For Exit/ Stairs By Level



Exit Discharge Location and Max Occupant Load



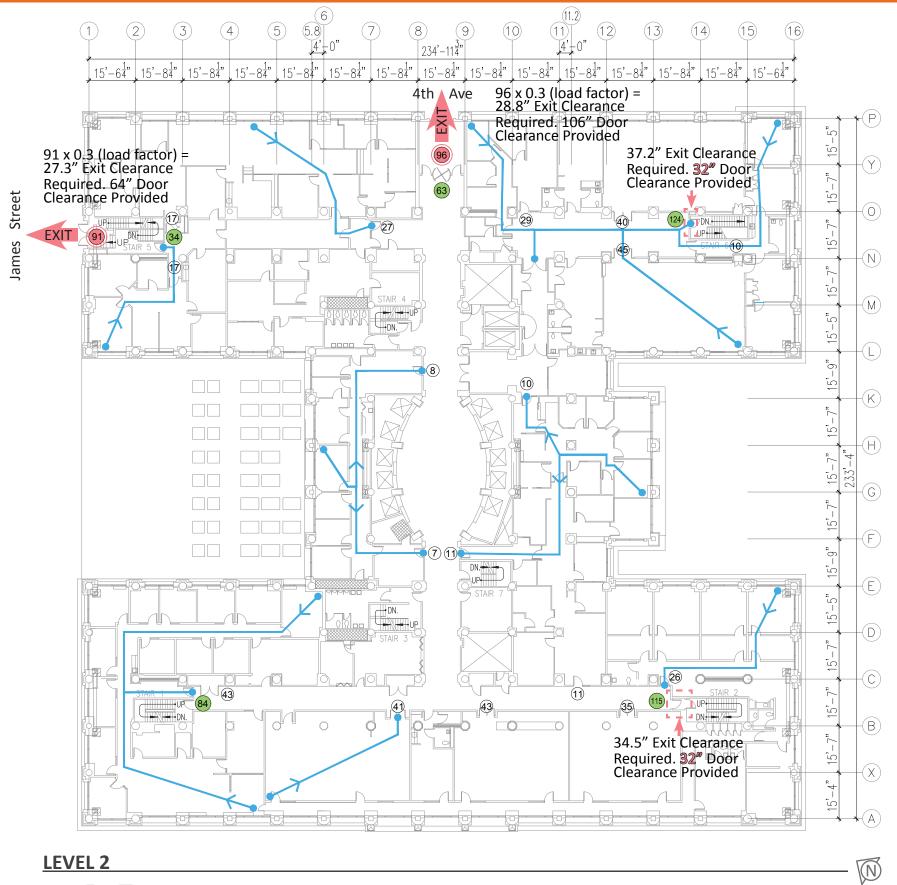
Common Path of Travel and Exit Access Travel Distances

Occupant Load By Stair Level 1A: Stair 1 - 47 Stair 2 - 0

- Stair 3 47 Stair 4 - 62
- Stair 5 34
- Stair 6 48
- Stair 7 0

Total Occupancy = 238





KING COUNTY COURTHOUSE Ordinance 18189 | Project No. 1124472 Proviso P5 Response



22 July 2016



Cumulative Occupant Load By Zone



Total Occupant Load For Exit/ Stairs By Level



Exit Discharge Location and Max Occupant Load



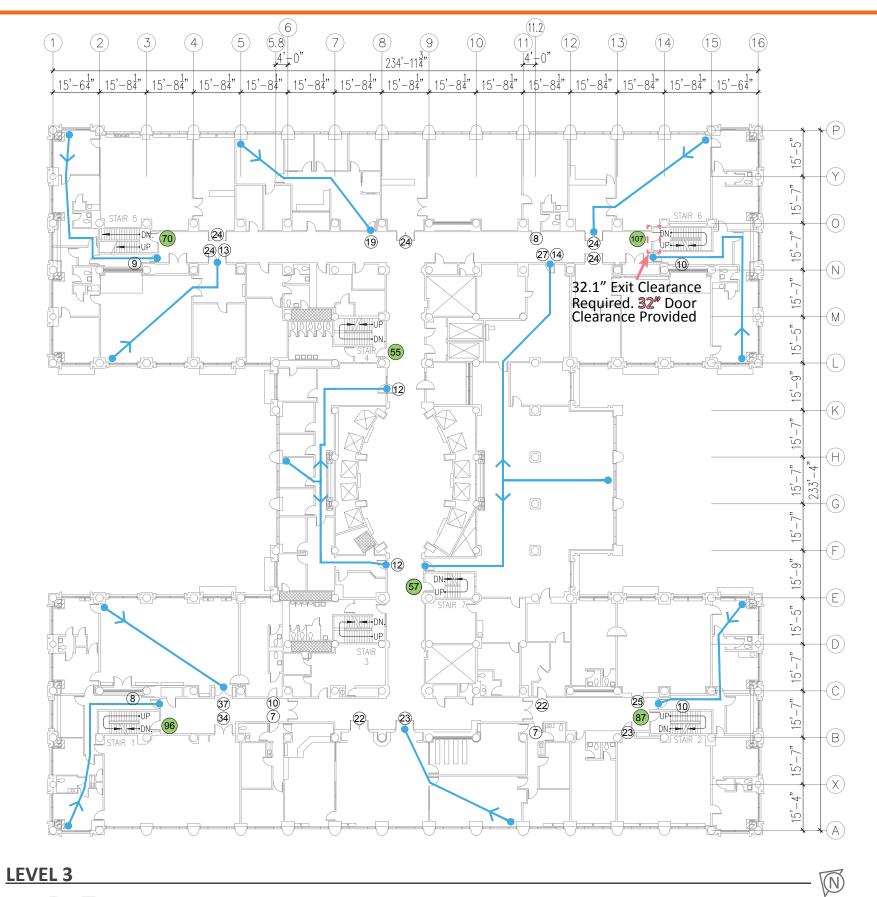
Common Path of Travel and Exit Access Travel Distances

Note:

Exit Clearance Required For Stair 2 = 34.5". Exit Door Clearance Provided = 32". Exit Clearance Required For Stair 6 = 37.2". Exit Door Clearance Provided = 32". New 3'-6" Wide Doors Recommended. Further Review Required. (SBC: 1005.3.1)

Occupant Load By Stair Level 2:	
Stair 1 - 84	
Stair 2 - 115	
Stair 3 - 0	
Stair 4 - 0	
Stair 5 - 34	
Stair 6 - 124	
Stair 7 - 0	
Total Occupancy =	357





KING COUNTY COURTHOUSE Ordinance 18189 | Project No. 1124472 Proviso P5 Response



22 July 2016



Cumulative Occupant Load By Zone



Total Occupant Load For Exit/ Stairs By Level

Common Path of Travel and Exit Access Travel Distances

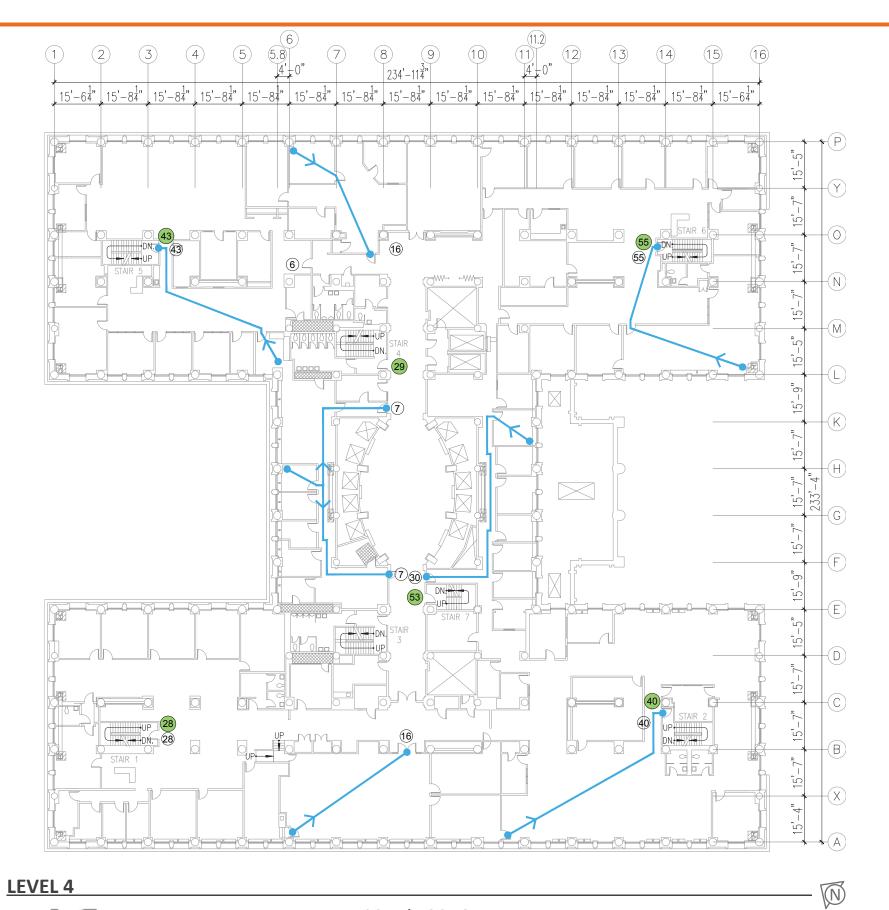
Note:

Exit Clearance Required For Stair 6 = 32.1". Exit Door Clearance Provided = 32". New 3'-6" Wide Door Recommended. Further Review Required. (SBC: 1005.3.1)

Occupant Load By Stair Level 3:
Stair 1 - 96 Stair 2 - 87 Stair 3 - 0 Stair 4 - 55 Stair 5 - 70 Stair 6 - 107 Stair 7 - 57

Total Occupancy = 472





KING COUNTY COURTHOUSE Ordinance 18189 | Project No. 1124472 Proviso P5 Response



22 July 2016



Cumulative Occupant Load By Zone



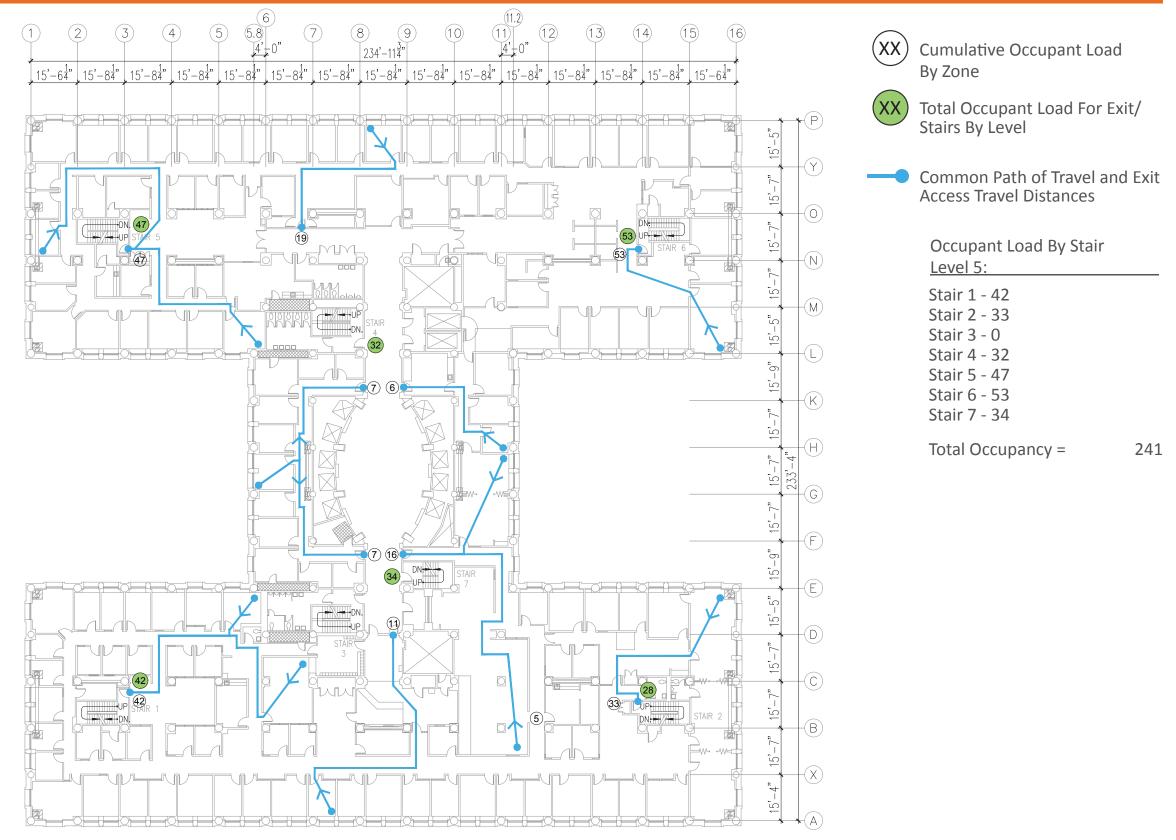
Total Occupant Load For Exit/ Stairs By Level

Common Path of Travel and Exit Access Travel Distances

Occupant Load By Stair Level 4:	
Stair 1 - 28	
Stair 2 - 40	
Stair 3 - 0	
Stair 4 - 29	
Stair 5 - 43	
Stair 6 - 55	
Stair 7 - 53	
Total Occupancy -	210

Total Occupancy = 248





KING COUNTY COURTHOUSE Ordinance 18189 | Project No. 1124472 Proviso P5 Response



LEVEL 5

22 July 2016





KING COUNTY COURTHOUSE Ordinance 18189 | Project No. 1124472 Proviso P5 Response





22 July 2016

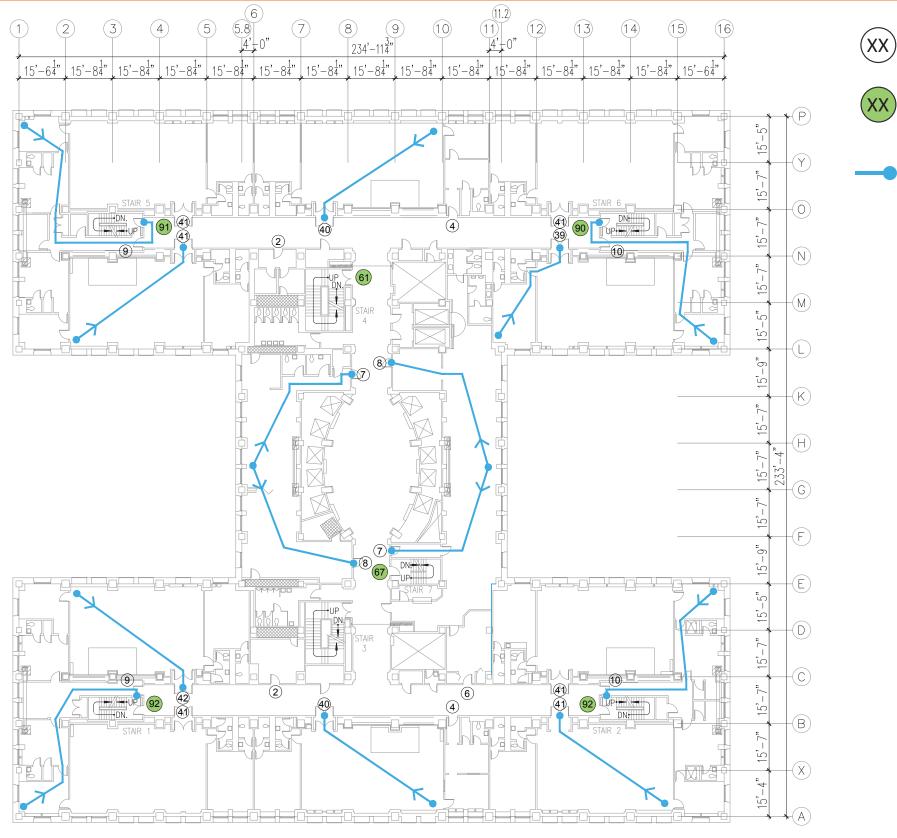


Total Occupant Load For Exit/ Stairs By Level

Common Path of Travel and Exit Access Travel Distances

Occupant Load By Stair Level 6:	
Stair 1 - 41 Stair 2 - 27 Stair 3 - 0 Stair 4 - 53 Stair 5 - 42 Stair 6 - 36 Stair 7 - 57	
Total Occupancy =	256

DESIGN GROUP PLLC



KING COUNTY COURTHOUSE Ordinance 18189 | Project No. 1124472 Proviso P5 Response



22 July 2016

493

X)	Cumulative Occupant Load By Zone
X	Total Occupant Load For Exit/ Stairs By Level
•	Common Path of Travel and Exit Access Travel Distances
	Occupant Load By Stair Level 7:
	Stair 1 - 92 Stair 2 - 92

Stair 3 - 0

Stair 4 - 61

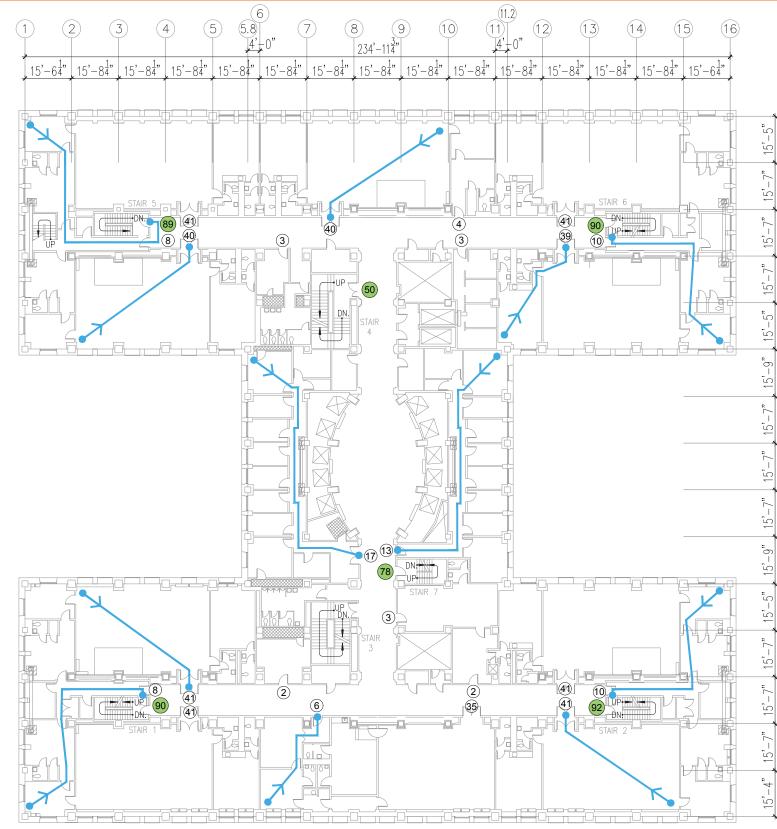
Stair 5 - 91

Stair 6 - 90

Stair 7 - 67

Total Occupancy =





KING COUNTY COURTHOUSE Ordinance 18189 | Project No. 1124472 Proviso P5 Response



22 July 2016



Cumulative Occupant Load By Zone



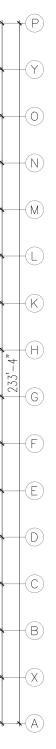
Total Occupant Load For Exit/ Stairs By Level

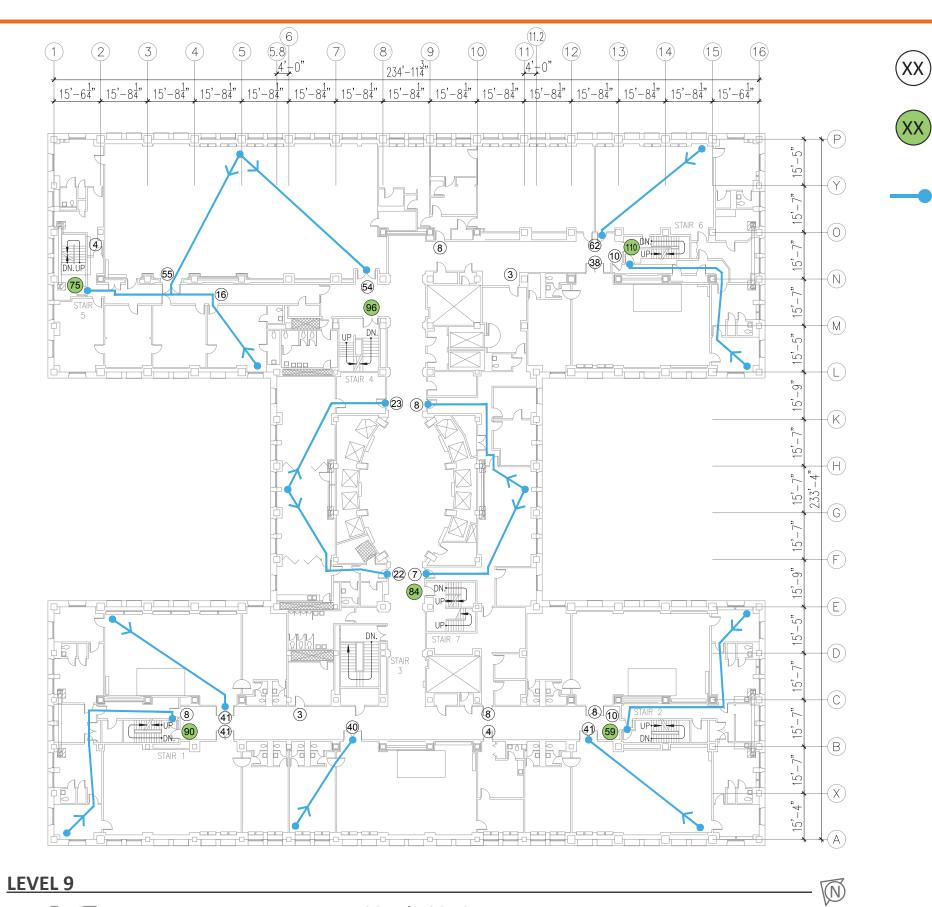
Common Path of Travel and Exit Access Travel Distances

Occupant Load By Stair Level 8:	
Stair 1 - 90	
Stair 2 - 92	
Stair 3 - 0	
Stair 4 - 50	
Stair 5 - 89	
Stair 6 - 90	
Stair 7 - 78	
Total Occurancy -	100

Total Occupancy = 489







KING COUNTY COURTHOUSE Ordinance 18189 | Project No. 1124472 Proviso P5 Response

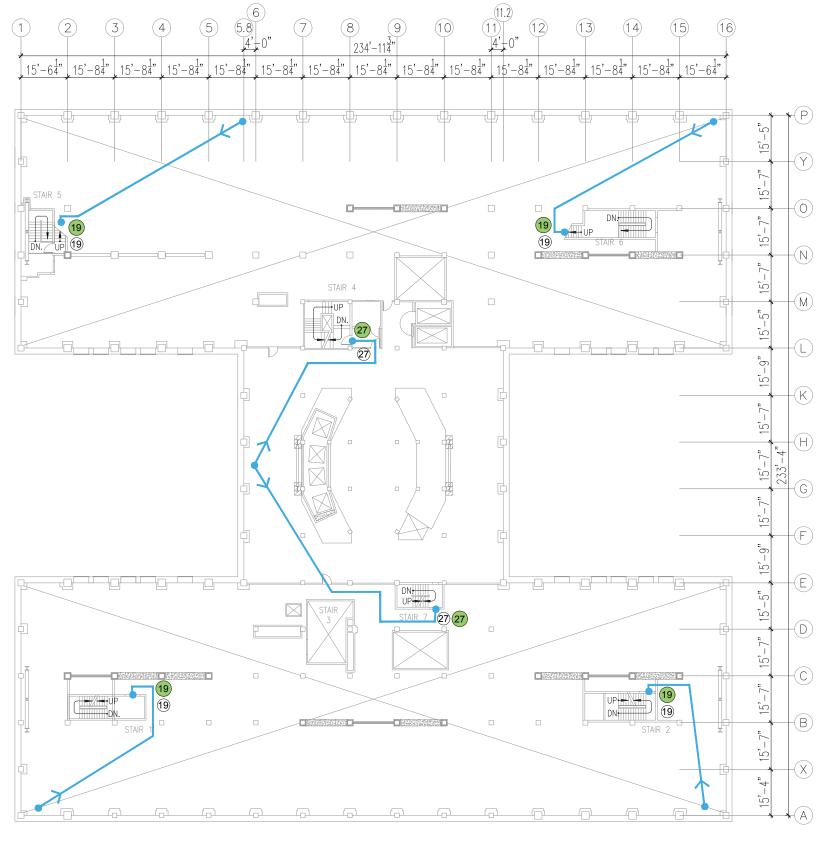


22 July 2016

Cumulative Occupant Load By Zone	
Total Occupant Load For Exi Stairs By Level	t/
Common Path of Travel and Access Travel Distances	Exit
Occupant Load By Stair Level 9:	
Stair 1 - 90 Stair 2 - 59 Stair 3 - 0 Stair 4 - 96 Stair 5 - 75 Stair 6 - 110 Stair 7 - 84	
Total Occupancy =	514

 \frown





LEVEL 9 (ELEVATOR LOFT)

KING COUNTY COURTHOUSE Ordinance 18189 | Project No. 1124472 Proviso P5 Response



22 July 2016



Cumulative Occupant Load By Zone



Total Occupant Load For Exit/ Stairs By Level

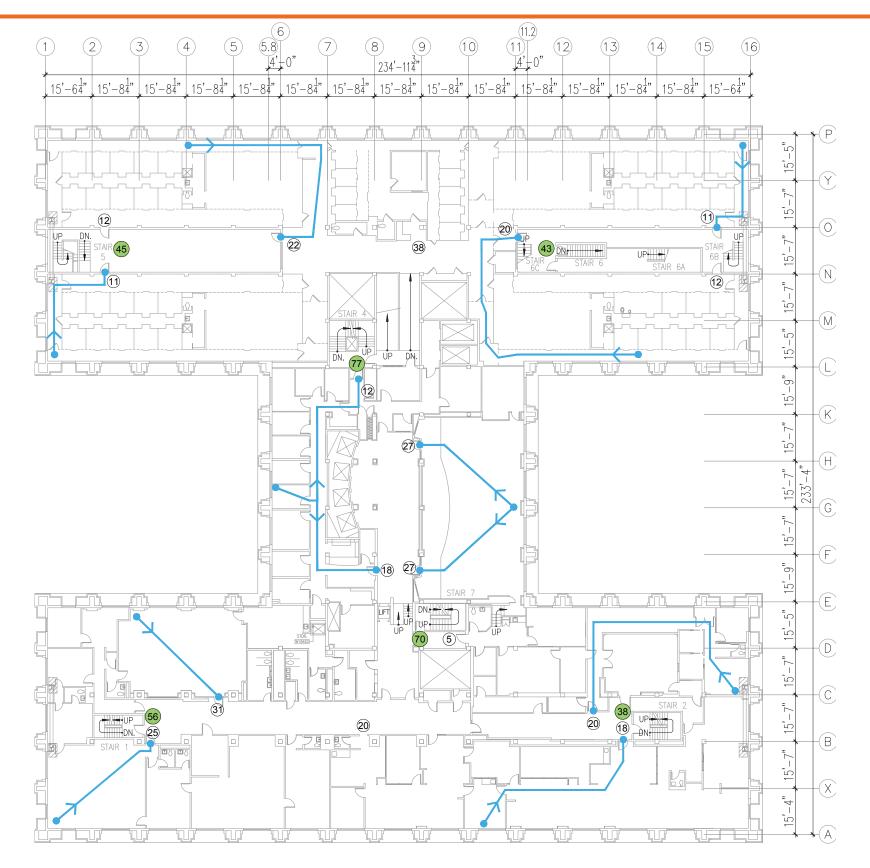
Common Path of Travel and Exit Access Travel Distances

Occupant Load By Stair Level 9 Elevator Loft:

- Stair 1 19 Stair 2 - 19 Stair 3 - 0 Stair 4 - 27 Stair 5 - 19 Stair 6 - 19
- Stair 7 27

Total Occupancy = 130

DESIGN GROUP PLLC



KING COUNTY COURTHOUSE Ordinance 18189 | Project No. 1124472 Proviso P5 Response

LEVEL 10



22 July 2016



Cumulative Occupant Load By Zone



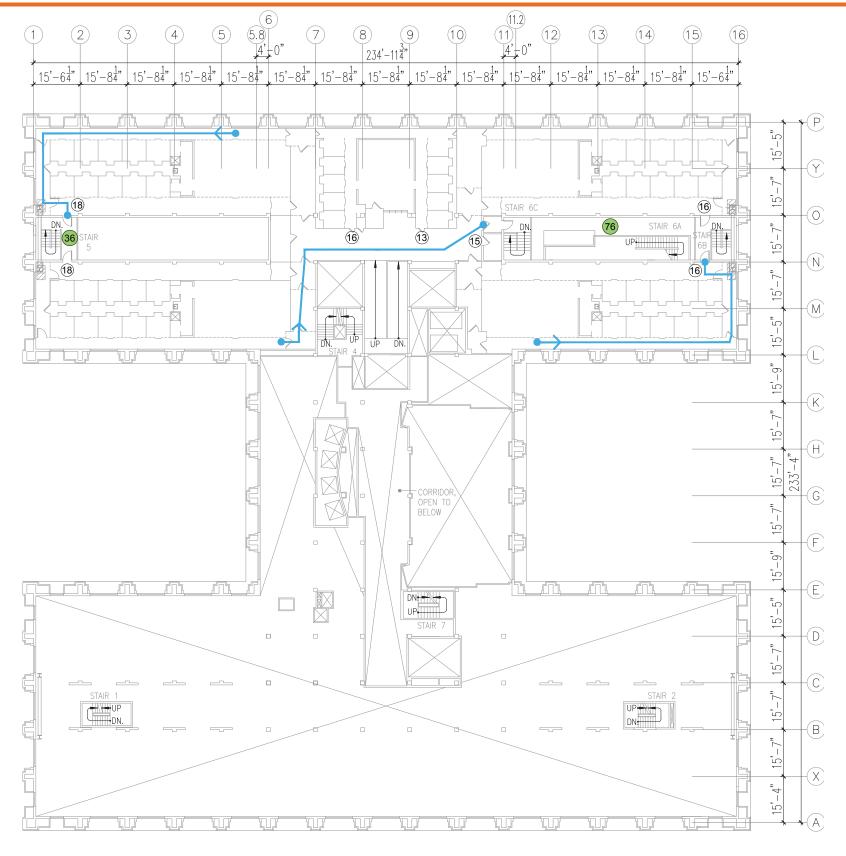
Total Occupant Load For Exit/ Stairs By Level

Common Path of Travel and Exit Access Travel Distances

Occupant Load By Stair Level 10:	
Stair 1 - 56	
Stair 2 - 38	
Stair 3 - 0	
Stair 4 - 77	
Stair 5 - 45	
Stair 6 - 43	
Stair 7 - 70	
T 0	220

Total Occupancy = 329





LEVEL 11

KING COUNTY COURTHOUSE Ordinance 18189 | Project No. 1124472 Proviso P5 Response



22 July 2016



Cumulative Occupant Load By Zone



Total Occupant Load For Exit/ Stairs By Level

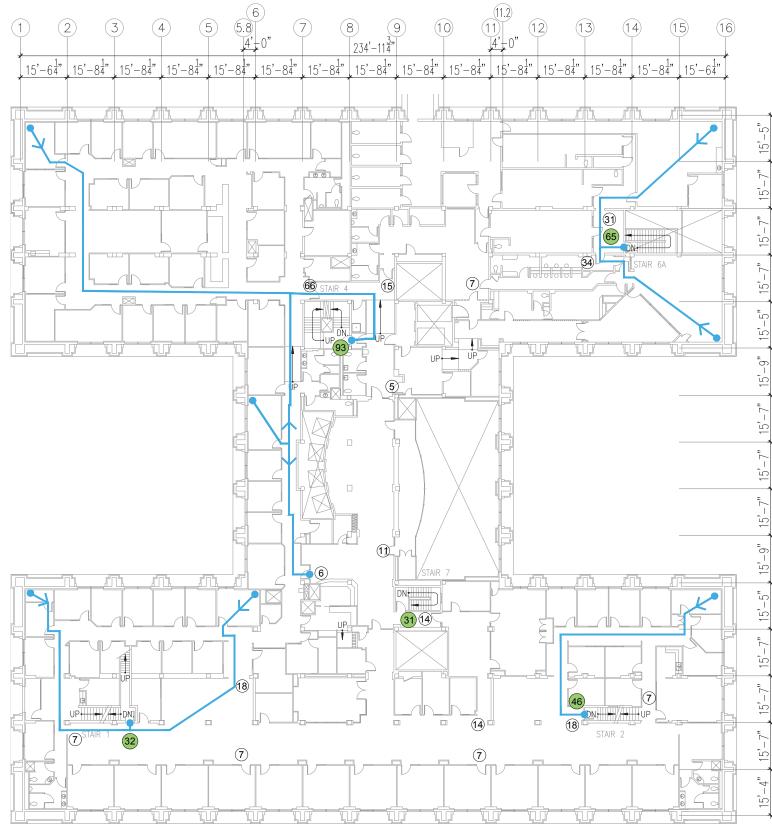
Common Path of Travel and Exit Access Travel Distances

Occupant Load By Stair Level 11: Stair 1 - 0 Stair 2 - 0 Stair 3 - 0 Stair 4 - 0 Stair 5 - 36 Stair 6 - 76 Stair 7 - 0

Total Occupancy = 112



SECTION 2.6: EXITING ANALYSIS



LEVEL 12

KING COUNTY COURTHOUSE Ordinance 18189 | Project No. 1124472 Proviso P5 Response



22 July 2016



Cumulative Occupant Load By Zone



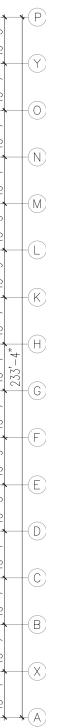
Total Occupant Load For Exit/ Stairs By Level

Common Path of Travel and Exit Access Travel Distances

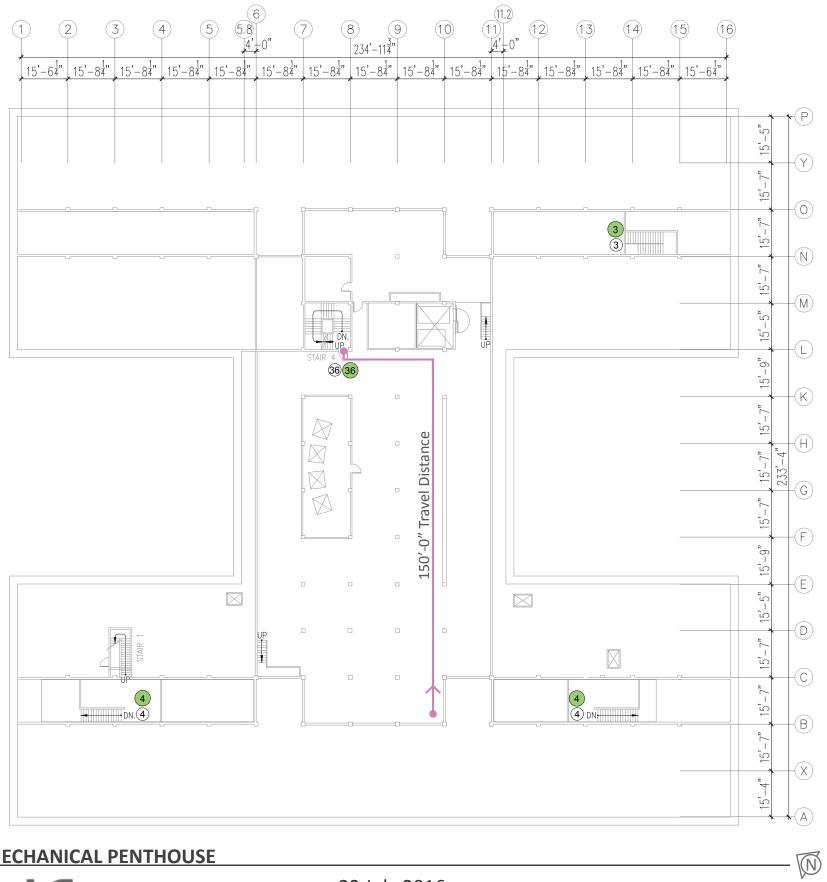
Occupant Load By Stair Level 12:	
Stair 1 - 32	
Stair 2 - 46	
Stair 3 - 0	
Stair 4 - 93	
Stair 5 - 0	
Stair 6 - 65	
Stair 7 - 31	
T + 10	267

Total Occupancy = 267





SECTION 2.6: EXITING ANALYSIS



MECHANICAL PENTHOUSE

KING COUNTY COURTHOUSE Ordinance 18189 | Project No. 1124472 Proviso P5 Response



22 July 2016



Cumulative Occupant Load By Zone



Total Occupant Load For Exit/ Stairs By Level



Non Compliant Common Path Of Travel

Note:

Maximum Common Path of Travel Distance Required For A single Exit = 100'-0''. Exit Distance Provided = 150'-0''. Two Exits Are Required. Further Review Required. (SBC: table 1014.3 & 1016.2)

> Occupant Load By Stair Basement: Stair 1 - 4 Stair 2 - 4 Stair 3 - 0 Stair 4 - 36 Stair 5 - 0 Stair 6 - 3 Stair 7 - 0

> Total Occupancy = 47



SECTION 2.6: EXITING AND WAYFINDING SIGNAGE

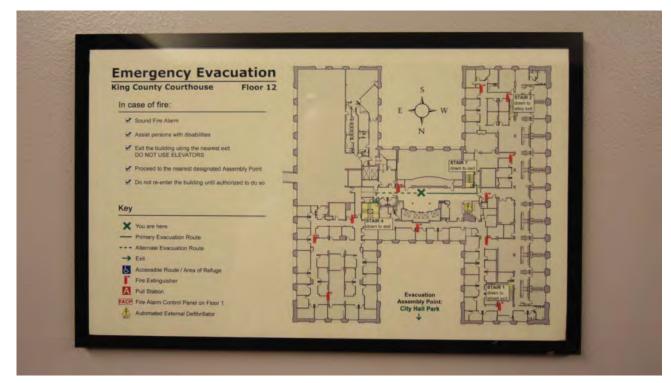


Photo of emergency evacuation sign. CDG photo, May 7, 2016.



Photo of emergency evacuation sign. CDG photo, May 7, 2016.

KING COUNTY COURTHOUSE Ordinance 18189 | Project No. 1124472 Proviso P5 Response



Photo of emergency evacuation sign. CDG photo, March 18, 2016.



WAYFINDING AND SIGNAGE:

A wide variety of signage exists in the building, including emergency evacuation signs, room number signs, and other directional signage. There are also legal notices and interactive informational signage located throughout the building. Clear and consistent wayfinding signage is very important since many of the visitors to this building have not been to this building before. Due to the nature of the business conducted in the King County Courthouse, visitors to the building are very likely stressed or distracted, and the lack of clear directional signage can result in even more stress for users of the building.

Furthermore, there are also Americans with Disabilities Act (ADA) requirements for signage. Both the overall consistency of the signage and ADA requirements could be addressed with a comprehensive architectural graphics and wayfinding project for the King County Courthouse. A specialized consultant with extensive experience in developing architectural graphics and wayfinding could be retained as part of the design team for an extensive revitalization project.





View of west corridor at level 9, looking south. Existing drinking fountain. CDG photo, May 7, 2016.



West corridor at level 9, looking north. Former location of drinking fountain. CDG photo, April 16, 2016.

KING COUNTY COURTHOUSE Ordinance 18189 | Project No. 1124472 Proviso P5 Response



PLUMBING FIXTURE COUNTS:

The number of plumbing fixtures available for public use would need to be addressed as part of a major revitalization project. As part of this pre-design report, the design team studied the total number of plumbing fixtures that would be required on each floor based on the current occupant loads of the building. For these preliminary studies, the design team used the 2015 Seattle Existing Buildings Code and the 2015 Seattle Plumbing Code, which are the codes that will be in effect when any future work on the building will be permitted.

This preliminary study focuses only on the public restrooms. The private restroom facilities in the judge's chambers, the jury deliberation room restrooms, and restrooms located in private office spaces not open to the public are not included in these total plumbing fixture counts. The total number of existing plumbing fixtures was tallied using the 2015 FSi Consulting Engineers schematic design drawings for the proposed domestic water supply replacement project.

Additional information on the Americans with Disabilities Act (ADA) accessibility upgrades at the jury deliberation room restrooms is discussed in greater detail in Chapter 7 of this report. The July 2007 Endelman & Associates ADA survey of the Courthouse goes into exhaustive detail of accessibility issues at the public restrooms. The King County Facilities Management Division has addressed many of these accessibility issues since the report was issued, and any alterations to existing public restrooms or new restroom construction would need to be fully ADA compliant and meet all current City of Seattle plumbing codes.

The additional plumbing fixtures identified in this preliminary study could potentially be added during the upgrades of the domestic water supply system in the building. It would make sense to make these improvements in fixture counts during the water supply system upgrade projects to minimize service disruption and construction time at each public restroom.



				BASEMENT	(NOT ACCE	SSIBLE TO TH	IE PUBLIC)					
	Space			Water Closets				Lavatories			Drinking	Service
Use	Area	Occupancy	Load	Ratio	Male	Ratio	Female	Ratio	Male	Female	Fountain	Sink
(S-1) Storage	40154	300	134	1 Per 100	0.67	1 per 100	0.67	1 Per 100	0.67	0.67	1 for the first 150 and then 1 for each additional 500	1 per floor
Subtotals	40154	300	134		0.67		0.67		0.67	0.67	134	1
Required Totals					1		1		1	1	1	1

Urinals	Male W/C	Female W/C	Male Lav	Female Lav	Fountains	S Sink
0.00	1.00	1.00	1.00	1.00	1.00	1.00

Provided Totals	2	3	2	2	2	0	1
Deficiencies	0	0	0	0	0	1	0

Note: This plumbing fixture count is based on schematic design drawings prepared by FSi Consulting Engineers dated March 18, 201!

					LE	VEL 1						
	Space				Wate	r Closets		L	avatories	-	Drinking	
Use	Area	Occupancy	Load	Ratio	Male	Ratio	Female	Ratio	Male	Female	Fountain	Service Sink
(B) Business	36304	130	279	1 Per 25 for the first 50 and 1 per 50 for the remainder exceeding 50	3.79	1 Per 25 for the first 50 and 1 per 50 for the remainder exceeding 50	3.79	1 Per 40 for the first 80 and 1 per 80 for the remainder exceeding 80	2.75	2.75		
(A-3) Assembly	3664	40	92	1 Per 125	0.37	1 per 65	0.70	1 Per 200	0.23	0.23	1 for the first 150 and then 1 for each additional 500	1 per floor
(S-1) Storage	6260	300	21	1 Per 100	0.10	1 per 100	0.10	1 Per 100	0.10	0.10		
Subtotals	46228	470	392		4.26		4.60		3.08	3.08	392	1
Required Totals					5		5		4	4	2	1

Required totals with urinal	Urinals	Male W/C	Female W/C	Male Lav	Female Lav	Fountains	S Sink
substitution: Water closets may be substituted for urinals, so long as minimum specified water closets are not reduced to less than one quarter (25%)	2.00	3.00	5.00	4.00	4.00	2.00	1.00

Provided Totals	5	5	7	5	5	4	1
Deficiencies	0	0	0	0	0	0	0

Note: This plumbing fixture count is based on schematic design drawings prepared by FSi Consulting Engineers dated March 18, 201!

KING COUNTY COURTHOUSE Ordinance 18189 | Project No. 1124472 Proviso P5 Response





					LEV	'EL 1a						
	Space				Wate	r Closets		L	avatories		Drinking	Service
Use	Area	Occupancy	Load	Ratio	Male	Ratio	Female	Ratio	Male	Female	Fountain	Sink
(B) Business	28586	130	220	1 Per 25 for the first 50 and 1 per 50 for the remainder exceeding 50	3.20	1 Per 25 for the first 50 and 1 per 50 for the remainder exceeding 50	3.20	1 Per 40 for the first 80 and 1 per 80 for the remainder exceeding 80	2.37	2.37	1 for the first 150 and then 1 for each additional 500	1 per floor
Subtotals	28586	130	220		3.20		3.20		2.37	2.37	220	1
Required Totals					4		4		3	3	2	1

Required totals with urinal	Urinals	Male W/C	Female W/C	Male Lav	Female Lav	Fountains	S Sink
substitution: Water closets							ĺ
may be substituted for							ĺ
urinals, so long as							ĺ
minimum specified water	2.00	2.00	4.00	3.00	3.00	2.00	1.00
closets are not reduced to							ĺ
less than one quarter (25%)							l
							1

Provided Totals	2	2	3	2	2	0	0
Deficiencies	0	0	1	1	1	2	1

Note: This plumbing fixture count is based on schematic design drawings prepared by FSi Consulting Engineers dated March 18, 201!

					LEV	/EL 2						
	Space			Water Closets		Lavatories			Drinking	Service		
Use	Area	Occupancy	Load	Ratio	Male	Ratio	Female	Ratio	Male	Female	Fountain	Sink
(B) Business	28081	130	216	1 Per 25 for the first 50 and 1 per 50 for the remainder exceeding 50	3.16	1 Per 25 for the first 50 and 1 per 50 for the remainder exceeding 50	3.16	1 Per 40 for the first 80 and 1 per 80 for the remainder exceeding 80	2.35	2.35	1 for the first 150 occ. and	1 per
(A-3) Assembly	8161	40	204	1 Per 125	0.82	1 per 65	1.57	1 Per 200	0.51	0.51	then 1 for each additional 500 occ.	floor
Subtotals	36242	170	420		3.98		4.73		2.86	2.86		1
Required Totals					4		5		3	3	2	1

Required totals with urinal	Urinals	Male W/C	Female W/C	Male Lav	Female Lav	Fountains	S Sink
substitution: Water closets may be substituted for							
urinals, so long as minimum specified water closets are not reduced to less than one quarter (25%)		2.00	5.00	3.00	3.00	2.00	1.00

Provided Totals	4	3	4	4	4	2	2
Deficiencies	0	0	1	0	0	0	0

Note: This plumbing fixture count is based on schematic design drawings prepared by FSi Consulting Engineers dated March 18, 201!

KING COUNTY COURTHOUSE Ordinance 18189 | Project No. 1124472 Proviso P5 Response





					LEV	/EL 3						
S	Space				Wate	r Closets		La	avatories		Drinking	Service
Use	Area	Occupancy	Load	Ratio	Male	Ratio	Female	Ratio	Male	Female	Fountain	Sink
(B) Business	18316	130	141	1 Per 25 for the first 50 and 1 per 50 for the remainder exceeding 50	2.41	1 Per 25 for the first 50 and 1 per 50 for the remainder exceeding 50	2.41	1 Per 40 for the first 80 and 1 per 80 for the remainder exceeding 80	1.76	1.76	1 for the first 150 and then 1	1 per
(A-3) Assembly	13323	40	333	1 Per 125	1.33	1 per 65	2.56	1 Per 200	0.83	0.83	for each additional 500	floor
Subtotals	31639	170	474		3.74		4.97		2.59	2.59	474	1
Required Totals					4		5		3	3	2	1

Required totals with urinal	Urinals	Male W/C	Female W/C	Male Lav	Female Lav	Fountains	S Sink
<u>substitution:</u> Water closets may be substituted for							
urinals, so long as minimum specified water	2.00	2.00	5.00	3.00	3.00	2.00	1.00
closets are not reduced to less than one quarter (25%)							

Provided Totals	3	3	4	0	4	1	2
Deficiencies	0	0	1	0	0	1	0

Note: This plumbing fixture count is based on schematic design drawings prepared by FSi Consulting Engineers dated March 18, 201!

					LE\	/EL 4						
	Space				Wate	r Closets		La	avatories		Drinking	Service
Use	Area	Occupancy	Load	Ratio	Male	Ratio	Female	Ratio	Male	Female	Fountain	Sink
				1 Per 25 for		1 Per 25 for		1 Per 40 for				
				the first 50		the first 50		the first 80				
				and 1 per		and 1 per		and 1 per 80				
(B) Business	29113	130	224	50 for the	3.24	50 for the	3.24	for the	2.40	2.40		
				remainder		remainder		remainder			1 for the	
				exceeding		exceeding		exceeding			first 150	
				50		50		80			and then 1	1 per
(A-3) Assembly	920	40	23	1 Per 125	0.09	1 per 65	0.18	1 Per 200	0.06	0.06	for each additional 500	floor
Subtotals	30033	170	247		3.33		3.42		2.46	2.46	247	1
Required Totals					4		4		3	3	2	1

Required totals with urinal	Urinals	Male W/C	Female W/C	Male Lav	Female Lav	Fountains	S Sink
substitution: Water closets may be substituted for							
urinals, so long as minimum specified water closets are not reduced to less than one quarter (25%)		2.00	4.00	3.00	3.00	2.00	1.00

Provided Totals	4	2	5	4	4	2	2
Deficiencies	0	0	0	0	0	0	0

Note: This plumbing fixture count is based on schematic design drawings prepared by FSi Consulting Engineers dated March 18, 201!

KING COUNTY COURTHOUSE Ordinance 18189 | Project No. 1124472 Proviso P5 Response





					LE\	/EL 5						
	Space				Wate	r Closets		L	avatories		Drinking	Service
Use	Area	Occupancy	Load	Ratio	Male	Ratio	Female	Ratio	Male	Female	Fountain	Sink
(B) Business	31290	130	241	1 Per 25 for the first 50 and 1 per 50 for the remainder exceeding 50	3.41	1 Per 25 for the first 50 and 1 per 50 for the remainder exceeding 50	3.41	1 Per 40 for the first 80 and 1 per 80 for the remainder exceeding 80	2.50	2.50	1 for the first 150 and then 1 for each additional 500	1 per floor
Subtotals	31290	130	241		3.41		3.41		2.50	2.50	241	1
Required Totals					4		4		3	3	2	1

								LEV	/EL 6						
	Drinking	Service		Space				Wate	r Closets		L	avatories		Drinking	Service
Female	Fountain	Sink	Use	Area	Occupancy	Load	Ratio	Male	Ratio	Female	Ratio	Male	Female	Fountain	Sink
2.50	1 for the first 150 and then 1 for each additional 500	1 per floor	(B) Business	33260	130	256	1 Per 25 for the first 50 and 1 per 50 for the remainder exceeding 50	3.56	1 Per 25 for the first 50 and 1 per 50 for the remainder exceeding 50	3.56	1 Per 40 for the first 80 and 1 per 80 for the remainder exceeding 80	2.60	2.60	1 for the first 150 and then 1 for each additional 500	1 per floor
2.50	241	1	Subtotals	33260	130	256		3.56		3.56		2.60	2.60	256	1
3	2	1	Required Totals					4		4		3	3	2	1

Required totals with urinal	Urinals	Male W/C	Female W/C	Male Lav	Female Lav	Fountains	S Sink
substitution: Water closets may be substituted for							
urinals, so long as minimum specified water closets are not reduced to less than one quarter (25%)	2.00	2.00	4.00	3.00	3.00	2.00	1.00

Required totals with urinal	Urinals	Male W/C	Female W/C	Male Lav	Female Lav	Fountains	S Sink
substitution: Water closets may be substituted for							
urinals, so long as minimum specified water	2.00	2.00	4.00	3.00	3.00	2.00	1.00
closets are not reduced to less than one quarter (25%)							

Provided Totals	7	6	4	6	4	2	2
Deficiencies	0	0	0	0	0	0	0

Note: This plumbing fixture count is based on schematic design drawings prepared by FSi Consulting Engineers dated March 18, 201!

0

4

0

KING COUNTY COURTHOUSE Ordinance 18189 | Project No. 1124472 Proviso P5 Response



22 July 2016

Provided Totals

Deficiencies

4	4	4	1	2
0	0	0	0	0

Note: This plumbing fixture count is based on schematic design drawings prepared by FSi Consulting Engineers dated March 18, 201!



					LEV	/EL 7						
	Space				Wate	r Closets		La	avatories		Drinking	Service
Use	Area	Occupancy	Load	Ratio	Male	Ratio	Female	Ratio	Male	Female	Fountain	Sink
(B) Business	16171	130	124	1 Per 25 for the first 50 and 1 per 50 for the remainder exceeding 50	2.24	1 Per 25 for the first 50 and 1 per 50 for the remainder exceeding 50	2.24	1 Per 40 for the first 80 and 1 per 80 for the remainder exceeding 80	1.55	1.55	1 for the first 150 and then 1	1 per
(A-3) Assembly	14368	40	359	1 Per 125	1.44	1 per 65	2.76	1 Per 200	0.90	0.90	for each additional 500	floor
Subtotals	30539	170	484		3.68		5.00		2.45	2.45	484	1
Required Totals					4		5		3	3	2	1

Required totals with urinal	Urinals	Male W/C	Female W/C	Male Lav	Female Lav	Fountains	S Sink
substitution: Water closets							
may be substituted for urinals, so long as							
minimum specified water	2.00	2.00	5.00	3.00	3.00	2.00	1.00
closets are not reduced to							
less than one quarter (25%)							

Provided Totals	4	3	4	3	4	2	2
Deficiencies	0	0	1	0	0	0	0

Note: This plumbing fixture count is based on schematic design drawings prepared by FSi Consulting Engineers dated March 18, 201!

					LEV	/EL 8						
	Space				Wate	r Closets		Li	avatories		Drinking	Service
Use	Area	Occupancy	Load	Ratio	Male	Ratio	Female	Ratio	Male	Female	Fountain	Sink
				1 Per 25 for		1 Per 25 for		1 Per 40 for				
				the first 50		the first 50		the first 80				
				and 1 per		and 1 per		and 1 per 80				
(B) Business	16237	130	125	50 for the	2.25	50 for the	2.25	for the	1.56	1.56		
				remainder		remainder		remainder			1 for the	
				exceeding		exceeding		exceeding			first 150	
				50		50		80			and then 1	1 per
(A-3) Assembly	14193	40	355	1 Per 125	1.42	1 per 65	2.73	1 Per 200	0.89	0.89	for each additional 500	floor
Subtotals	30430	170	480		3.67		4.98		2.45	2.45	480	1
Required Totals					4		5		3	3	2	1

Required totals with urinal	Urinals	Male W/C	Female W/C	Male Lav	Female Lav	Fountains	S Sink
substitution: Water closets may be substituted for							
urinals, so long as minimum specified water closets are not reduced to less than one quarter (25%)		2.00	5.00	3.00	3.00	2.00	1.00

Provided Totals	4	3	4	3	3	1	1
Deficiencies	0	0	1	0	0	0	0

Note: This plumbing fixture count is based on schematic design drawings prepared by FSi Consulting Engineers dated March 18, 201!

KING COUNTY COURTHOUSE Ordinance 18189 | Project No. 1124472 Proviso P5 Response





					LE/	/EL 9						
	Space				Wate	r Closets		La	avatories		Drinking	Service
Use	Area	Occupancy	Load	Ratio	Male	Ratio	Female	Ratio	Male	Female	Fountain	Sink
(B) Business	14952	130	115	1 Per 25 for the first 50 and 1 per 50 for the remainder exceeding 50	2.15	1 Per 25 for the first 50 and 1 per 50 for the remainder exceeding 50	2.15	1 Per 40 for the first 80 and 1 per 80 for the remainder exceeding 80	1.44	1.44	1 for the first 150 and then 1	1 per
(A-3) Assembly	15618	40	390	1 Per 125	1.56	1 per 65	3.00	1 Per 200	0.98	0.98	for each additional 500	floor
Subtotals	30570	170	505		3.71		5.15		2.42	2.42	505	1
Required Totals					4		6		3	3	2	1

Required totals with urinal	Urinals	Male W/C	Female W/C	Male Lav	Female Lav	Fountains	S Sink
substitution: Water closets							
may be substituted for							
urinals, so long as							
minimum specified water	2.00	2.00	6.00	3.00	3.00	2.00	1.00
closets are not reduced to							
ess than one quarter (25%)							

Provided Totals	4	2	3	4	3	2	2
Deficiencies	0	0	3	0	0	0	0

Note: This plumbing fixture count is based on schematic design drawings prepared by FSi Consulting Engineers dated March 18, 201!

			LEVE	L 9.5 ELEVATO	OR LOFT (NO	OT ACCESSIBL	E TO THE PUE	LIC)				
9	Space				Water	r Closets		Lavatories			Drinking	Service
Use	Area	Occupancy	Load	Ratio	Male	Ratio	Female	Ratio	Male	Female	Fountain	Sink
(S-1) Storage	38923	300	130	1 Per 100	2.30	1 per 100	2.30	1 Per 100	1.62	1.62	1 for the first 150 and then 1 for each additional 500	1 per floor
Subtotals	38923	300	130		2.30		2.30		1.62	1.62	130	1
Required Totals					3		3		2	2	1	1

Required totals with urinal	Urinals	Male W/C	Female W/C	Male Lav	Female Lav	Fountains	S Sink
substitution: Water closets may be substituted for urinals, so long as minimum specified water closets are not reduced to less than one quarter (25%)	2.00	1.00	3.00	2.00	2.00	1.00	1.00

Provided Totals	0	0	0	0	0	0	0
Deficiencies	0	0	0	0	0	0	0

KING COUNTY COURTHOUSE Ordinance 18189 | Project No. 1124472 Proviso P5 Response



22 July 2016

Note: This plumbing fixture count is based on schematic design drawings prepared by FSi Consulting Engineers dated March 18, 201!



					LEV	EL 10						
S	pace				Wate	r Closets		La	avatories		Drinking	Service
Use	Area	Occupancy	Load	Ratio	Male	Ratio	Female	Ratio	Male	Female	Fountain	Sink
(B) Business	15265	130	117	1 Per 25 for the first 50 and 1 per 50 for the remainder exceeding 50	2.17	1 Per 25 for the first 50 and 1 per 50 for the remainder exceeding 50	2.17	1 Per 40 for the first 80 and 1 per 80 for the remainder exceeding 80	1.47	1.47	1 for the first 150 and then 1	1 per
(A-3) Assembly	3323	40	83	1 Per 125	0.33	1 per 65	0.64	1 Per 200	0.21	0.21	for each additional 500	floor
(I-3) Insitutional	15080	126	Refer to (I-3) Institutional Section									
Subtotals	33668	296	200		2.50		2.81		1.68	1.68	200	1
Required Totals					3		3		2	2	2	1

Female W/C

3.00

1

2

Male Lav

2.00

2

0

Female Lav

2.00

2

0

Fountains S Sink

1.00

1

0

2.00

1

1

					LEV	'EL 12						
	Space				Wate	r Closets		La	avatories		Drinking	Service
Use	Area	Occupancy	Load	Ratio	Male	Ratio	Female	Ratio	Male	Female	Fountain	Sink
(B) Business	23775	130	183	1 Per 25 for the first 50 and 1 per 50 for the remainder exceeding 50	2.83	1 Per 25 for the first 50 and 1 per 50 for the remainder exceeding 50	2.83	1 Per 40 for the first 80 and 1 per 80 for the remainder exceeding 80	2.14	2.14	1 for the first 150 and then 1	1 per
(A-3) Assembly	1474	40	37	1 Per 125	0.15	1 per 65	0.28	1 Per 200	0.09	0.09	for each additional 500	floor
(I-3) Insitutional	5473	46	Refer to (I-3) Institutional Section									
Subtotals	30722	216	220		2.98		3.11		2.23	2.23	220	1
Required Totals					3		4		3	3	2	1

Required totals with urinal	Urinals	Male W/C	Female W/C	Male Lav	Female Lav	Fountains	S Sink
substitution: Water closets							
may be substituted for							
urinals, so long as							
minimum specified water	1.00	2.00	4.00	3.00	3.00	2.00	1.00
closets are not reduced to							
less than one quarter (25%)							

Provided Totals	0	2	3	2	3	1	1
Deficiencies	1	0	1	1	0	1	0

Note: This plumbing fixture count is based on schematic design drawings prepared by FSi Consulting Engineers dated March 18, 201!

Note: This plumbing fixture count is based on schematic design drawings prepared by FSi Consulting Engineers dated March 18, 201!

KING COUNTY COURTHOUSE Ordinance 18189 | Project No. 1124472 Proviso P5 Response

Required totals with urinal

<u>substitution</u>: Water closets may be substituted for urinals, so long as

minimum specified water closets are not reduced to less than one quarter (25%)

Provided Totals

Deficiencies

Urinals

1.00

2

0

Male W/C

2.00

1

1





			MEC	HANICAL PEN	THOUSE (NO	OT ACCESSIBL	E TO THE PU	BLIC)				
	Space				Wate	r Closets		Lavatories			Drinking	Service
Use	Area	Occupancy	Load	Ratio	Male	Ratio	Female	Ratio	Male	Female	Fountain	Sink
(S-1) Storage	15126	300	50	1 Per 100	1.01	1 per 100	1.01	1 Per 100	0.63	0.63	1 for the first 150 and then 1 for each additional 500	1 per floor
Subtotals	15126	300	50		1.01		1.01		0.63	0.63	50	1
Required Totals					2		2		1	1	1	1

Required totals with urinal	Urinals	Male W/C	Female W/C	Male Lav	Female Lav	Fountains	S Sink
substitution: Water closets							
may be substituted for							
urinals, so long as							1
minimum specified water	1.00	1.00	2.00	1.00	1.00	1.00	1.00
closets are not reduced to							
less than one quarter (25%)							1
							1

Provided Totals	0	0	0	0	0	0	0
Deficiencies	0	0	0	0	0	0	0

Note: This plumbing fixture count is based on schematic design drawings prepared by FSi Consulting Engineers dated March 18, 201!





Section Contents

Elevators Introduction Section I - Executive Summary A. Introduction B. Elevator Layout C. Condition/Components D. Maintenance and Performance
Section I - Executive Summary
A. Introduction
B. Elevator Layout
C. Condition/Components
D. Maintenance and Performance
E. Code Review: ADA/A17.3/Seismic
E. Code Review: ADA/A17.3/Seismic F. Energy Savings G. Recommendation Section II - Detailed Summary A. Detailed Summary Section III - Photographs
G. Recommendation
Section II - Detailed Summary
A. Detailed Summary
, Section III - Photographs
Appendix A - Americans with Disability Act (ADA)
Appendix B - A17.3 Retro-Active Code Requirements/WAC 296
Appendix C - Maintenance and Performance



22 July 2016



• • • • • • • • • • • • • • • • • • • •	
•••••	
•••••	
•••••	





View of historic elevator cab. Originally installed in 1914-1916, this cab has been modernized. CDG photo, April 16, 2016.



View of elevators on fire service recalled to level 1 during inspection. CDG photo, April 16, 2016.

KING COUNTY COURTHOUSE Ordinance 18189 | Project No. 1124472 Proviso P5 Response



ELEVATORS INTRODUCTION:

In addition to the preliminary building code-compliance studies, the design team engaged an elevator consultant to assess the condition of the existing elevators and elevator equipment. There are 10 passenger elevators, 1 service elevator, and 1 prisoner transfer elevator at the King County Courthouse.

The consultant's technical report on the elevators is presented on the following pages. The consultant identified a few current safety and code issues and has already notified the King County Facilities Management Division of the issues that need immediate correction. The consultant also identified some additional code-compliance issues and Americans with Disabilities Act (ADA) accessibility issues that would need to be addressed during a building revitalization project.



SECTION I: EXECUTIVE SUMMARY

Introduction Α.

On April 14th and 15th 2016 Bob Nicholson and Eric Holman of Architectural Elevator Consulting, LLC surveyed the vertical transportation systems at the King County Courthouse, 516 3rd Avenue, Seattle, WA 98104. There are twelve (12) elevators that provide the vertical transportation. The purpose of the survey was to review the major components, to identify upgrades needed over the next 10 to 20 years and provide an assessment of the current maintenance condition.

Ten of the elevators are passenger shaped and located in the central core of the building. The remaining two are service/prison elevators and located just off the main core. All the elevators are traction type. Elevators 1-10 are high-speed gearless type and appear to have been installed in the early 1900's and then modernized in the 1930's. In the 1960's the building underwent a major renovation including the addition of floors 10 and 12. There is not a floor 11. Elevators 11 and 14 are geared traction type and appear to have been installed in the late 1960s.

Β. **Elevator Layout**

All the main gearless traction elevators are rated for 500 Feet per Minute (FPM) and are located in one big lobby with all ten elevators working together as a ten car group. The number, speed and size of elevators appear to be adequate to provide satisfactory service to the building. However, the distance between one side of the lobby to the other side is significant and necessitates longer door dwell times to give persons ample time to approach the elevator. The systems are summarized as follows:

		Elevator Su	mmary		
Elevator	Elevator	Speed	Floors Served	Capacity	Door Type
Bank	Number				
North Bank	Cars 1 and 4	500 FPM	1-10, 12	2,500 lbs	2SSO
	Car 2 and 3	500 FPM	B, 1-10, 12	2,500 lbs.	2SSO
	Car 5	500 FPM	1-9	2,500 lbs.	2SSO
South Bank	Cars 6-10	500 FPM	1-9	2,500 lbs.	2SSO
Service	Car 11	350 FPM	B, 1-10, 12	5,000 lbs.	2SSO
Elevator					
Prisoner	Car 14	350 FPM	B, 1-10, 12	5,000 lbs.	2SSO
Transfer					

Condition С.

Most of the major components of the elevators were found to be in good to very good condition. All of the elevators underwent a major modernization approximately ten years ago. Elevators 11 and 14 were modernized first in 2003. The main passenger elevators were modernized in 2004/2005. The modernization included new solid state controllers with energy efficient SCR drives for all elevators. The elevators had new signal fixtures installed, extensive seismic upgrades and new closed loop door operators. The original geared and gearless machines for all elevators were retained. In general the gearless machines were found to be in good condition, however a few of them need commutator

KING COUNTY COURTHOUSE

Ordinance 18189 | Project No. 1124472 Proviso P5 Response



work and some may need the field coils rewound and re-insulated. In 2013 the County retained a Performance Evaluation, Inc., a high quality motor shop company from the East Coast to do an extensive evaluation of the motors. We reviewed this report and agree with their findings that the gearless machines are generally in good condition, but could use some remedial work. Some of this work may have been completed by Kone but many motor items have not been addressed.

In *Section III* of this report we provide photographs of the major components.

D. Maintenance/Performance

The level of maintenance was noted to be good on all the elevators and above average, but there were a few concerns with room for improvement. Elevator 10 is only operating at 150 FPM in both directions and is designed like the others to operate at 500 FPM. The five year full load tests on Cars 1-10 are all overdue. The pits were dirty, but the car tops and hoistway door equipment was in good condition. Most of the door open/close and floor-to-floor times were a few seconds slower than design. We recommend these times be improved. In Appendix C of this report we provide a summary of the performance times for each elevator. We recommend this section of the report be provided to the maintenance service provider so they can make the corrections.

Code Review: During our survey we reviewed the elevators for compliance to the Ε. following codes; Americans with Disabilities Act (ADA), WAC 296-96, the City of Seattle Chapter 30, The National Elevator Code for Existing Elevators, A17.3, and compliance to Part 8.4 of ASME A17.1 Seismic. In the following paragraphs we provide a summary of our findings.

- 1)
 - Jamb Braille: None exists on Cars 11 and 14. а.
 - **Phone Door:** Car 1 is missing a handle on the cover. b.
- 2)

22 July 2016



Americans with Disability Act (ADA): In 1990 the federal government enacted ADA to make public spaces more accessible to disabled persons. The sizes of all the elevators meet ADA for existing elevators, but do not comply with current size requirements for new elevators being installed today. All the car and hall push buttons for Cars 1-10 meet ADA, are at the proper height and have required braille. Most of the passenger elevators have dual car operating panels with one on the front return and one at the rear wall. The rear panel was most likely necessary so that the top row of buttons was at or below 48". Only a few elevators were missing some chimes/gongs. In Appendix A we provide a complete listing of the ADA requirements for the elevators. The following is a summary of the items that do not meet ADA:

Retro-Active Code Requirements: A17.3/WAC 296: ASME A17.3 is the national retro-active safety code for existing elevators. This code book is published by the American Society of Mechanical Engineers and is enforced in most states but only a few portions of it are adopted in Washington State and the City of Seattle. A17.3 requires all elevators, no matter age or installation date, to meet a minimum level of safety. In *Appendix B* there is a complete listing of A17.3/WAC/City of Seattle retro-active items.

While these are not required retro-actively by the State, when the elevators were modernized it triggered that they be updated, and they were. Below is a summary of the items that do not comply:

- **Door Restrictors:** All the elevators have door restrictors and they all worked properly a. except Car 11, front and rear. These should be repaired ASAP and are included in Appendix C.
- **Car Apron:** Cars 5, 6, 11 and 14 are the only elevators that have car aprons that meet b. code. We recommend new car aprons be installed as soon as possible. Most of the Cars 1-4, 6-10 either did not have a car apron at all or only had the original car aprons that are only 13" long. We recommend new 48" car aprons on all elevators similar to the ones installed on Cars 5 and 6. In some cases the total length may need to be slightly less than 48" in order to allow proper access or clearance.
- **Car top Handrails:** None of the cars have car top handrails. They were not required C. when the elevators were modernized but are now required retroactively by WAC 296-96. These should be added before they become a state violation.
- In-Car Stop Switch: Convert to keyed type. This should have been performed during d. the modernization and is surprising that it was not.

3) Seismic Upgrades:

All of the elevators underwent a major seismic upgrade when modernized in 2003/2005. Ring and string derailment was added along with a seismic switch in the machine rooms. In addition car and counterweight retainers along with seismic fish plates were added. Many of the seismic upgrades performed during the modernization were voluntary, thus the elevators are in compliance with current code. No seismic work is anticipated.

F. **Energy Savings:**

When the elevators were modernized, Cars 1-10 had energy efficient 12 pulse SCR drives installed. Cars 11 and 14 had standard 6 pulse SCR drives installed. Since the elevators have been modernized additional energy savings is possible. The following energy savings items are optional and should be considered when the elevators are next modernized:

- 1) **Regenerative Drives:** The existing machines could be retained and new controllers with regenerative drives added with the new controllers.
- 2) New MRL Gearless Machines: The existing gearless machines for Cars 1-10 have large gearless DC motors. These could be removed and new smaller MRL gearless machines could be installed with re-generative drives similar. Likewise the geared machines for Car 11 and 14 could be replaced with smaller MRL gearless machines.



22 July 2016

G. **Recommendation:**

The modernization work performed in 2003/2005 was very extensive and the components used are of high quality and non-proprietary. If properly maintained these components can and should last another 8 to 10 years, thus we do not recommend any major upgrades at this time. The machines however should be repaired as recommended by the motor shop in 2013. It appears that some of this work may have been completed, but not all of it. We recommend a meeting with Kone to discuss what repair work they have performed on the machines. This work should all be covered by the existing service contract.

While there is no immediate need to modernize the elevators at this time, when they are modernized we recommend that a destination entry system be considered or the elevator banks be split into a high and low rise with Cars 1-5 serving the high-rise floors 6 and above and Cars 6-10 serving the low rise floors 1-5. If there is a lot of inter-floor traffic between the high and low rise floors a destination system will provide the best solution.

The following items should be addressed in the near term:

- 1. acceptable.: \$24,000
- 2. Provide mechanical cooling for the machine room on the roof. \$45,000
- 3. Add jamb braille to elevators 11 and 14. None exists. \$3,000
- Repair screening in the hoistway. \$5,000 4.
- Fire-proof some of the hoistway walls. \$40,000 5.
- 6. Convert the in-car stop switches to keyed type. \$4,000
- 7. now retroactively required in the State. \$36,000
- 8. Increase machine room lighting for Cars 5 to 10. \$6,000
- 9. cost:
 - Turn on nudging buzzer. Most did not have it. a.
 - b.
 - c.
 - d. shop report from 2013.
 - All of the maintenance items listed in Appendix C. e.



New car aprons that are 48" long for Cars 1-10. A few of the elevators had these installed but most did not. Cars 11 and 14 have shallow pits and the aprons on those cars are

Add car top handrails. These were not required at the time of the modernization but are The following items should be covered in the current maintenance contract at no additional

Adjust the hall call dwell times. No cost as this should be covered in the agreement. Adjust the door and floor-to-floor times so they are closer to design. No cost. Perform remedial repair work on the gearless machines as identified in the motor



SECTION II:

Equipment Detail: The following table is a detailed description of the elevator equipment.

		King C	ounty Cour	thouse	
Elevators	Elevator	Elevators	Elevator	Elevator	Elevator
	1, 4	2-3	5-10	11	14
Capacity	2,500 lbs	2,500 lbs	2,500 lbs	5,000 lbs	5,000 lbs
Speed	500 FPM	500 FPM	500 FPM	350 FPM	350 FPM
Number of Stops/Openings	11	12	9	12	13
Dispatch	10 Car	10 Car	10 Car	Simplex	Simplex
	Group	Group	Group	_	_
Installation Type	Gearless	Gearless	Gearless	Geared	Geared
	Traction	Traction	Traction	Traction	Traction
Machine Manufacture	Westing.	Westing.	Westing.	Dover	Dover
Controller Manufacture	MCE	MCE	MCE	MCE	MCE
Controller Model	IMC – 12	IMC – 12	IMC – 12	IMC	IMC
	Pulse	Pulse	Pulse	SCR	SCR
Controller Installed	2004/05	2004/05	2004/05	2003	2003
Seismic Switch	Yes	Yes	Yes	Yes	Yes
Door Operator Model	GAL	GAL	GAL	GAL	GAL
	MOVFR	MOVFR	MOVFR	MOVFR	MOVFR
Entrance Width/Height	45"x80"	45"x80"	45"x80"	54" x 84'	54" x 84"
Car/Hoistway Door Type	2 Speed	2 Speed	2 Speed	2 Speed	2 Speed
	side	side	side	side	side
Date of Installation	1925	1925	1925	1960's	1960's
Date of Modernization	1960/05	1960/05	1960/05	2003	2003

SECTION III:

Photographs



Figure 1 - Motion Control Engineering (MCE) IMC controllers with energy efficient 12 pulse SCR drives installed on Cars 1-10.



Figure 2 – Original Westinghouse Gearless machines for Cars 1-10 appear to have been installed during the 1960 modernization of the Court.

KING COUNTY COURTHOUSE Ordinance 18189 | Project No. 1124472 Proviso P5 Response









Figure 3 – Seismic switch installed during the modernization in 2004/05.



Figure 5 – Geared elevator machine for Cars 11 and 14 is leaking oil.



Figure 4 – Hole in the wall of the elevator machine room.



Figure 6 – Bronze fixtures installed in 2004/5 during modernization Meet code except for push/pull stop switch.

KING COUNTY COURTHOUSE Ordinance 18189 | Project No. 1124472 Proviso P5 Response









Figure 7 – Typical lobby floor with five elevators facing five.



Figure 9 – High quality ELSCO roller guides installed during the 2004/5 modernization.



Figure 8 – GAL MOVFR closed loop door operators installed during modernization in 2004/5.




Figure 10 – Entrances to service Car 11 and Inmate Car 14. No jamb braille

KING COUNTY COURTHOUSE Ordinance 18189 | Project No. 1124472 Proviso P5 Response







Figure 11 – Part of hoistway screening between Cars 9 and 10 is coming down and should be re-anchored.



Figure 13 – Geared hoist machine for Car 11. Manufactured by Dover.



Figure 12 – Car aprons are missing from most of Cars 1 to 10.



Figure 14 – Typical pit with rags and dirty floor.

KING COUNTY COURTHOUSE Ordinance 18189 | Project No. 1124472 Proviso P5 Response







		Complies (Yes/No)		
ADA	Item	Cars 1-10	Cars 11&14	
	GENERAL			
4.10.1	Elevator must comply with ASME A17.1-1990. Freight elevators are not acceptable unless only elevator provided, and is permitted to carry passengers, both public and employees.	Yes	Yes	
	AUTOMATIC OPERATION			
4.10.2	Elevators must be Automatic.	Yes	Yes	
4.10.2	Self-leveling to within 1/2 in.	Yes	Yes	
	HALL CALL BUTTONS			
4.10.3	Buttons centered at 42 in. above the floor.	Yes	Yes	
4.10.3	Buttons to illuminate when call is entered and extinguish when answered.	Yes	Yes	
4.10.3	Buttons to be at least 3/4 in. in the smallest dimension.	Yes	Yes	
4.10.3	Up button located above down button.	Yes	Yes	
4.10.3	Buttons raised or flushed.	Yes	Yes	
4.10.3	Objects mounted beneath hall buttons not to project into the lobby more than 4 in.	Yes	Yes	
	HALL or CAR LANTERNS			
4.10.4	Visible and audible signals at each hoistway entrance to indicate which car is responding to the call.	Yes	Yes	
4.10.4	Audible signals to sound once for up and twice for "down" or may verbal announcement stating "up" "down."	Yes	Yes	
4.10.4	Hall directional lantern centered 72 in. above floor.	Yes	Yes	
4.10.4	Directional lantern visible elements minimum of 2-1/2 in. in the smallest dimension.	Yes	Yes	
4.10.4	Directional lanterns must be visible from the vicinity of the hall call button.	Yes	Yes	
4.10.4	In car lanterns, meeting the requirements above are acceptable in lieu of hall directional lanterns.	Yes	Yes	
	HOISTWAY ENTRANCES			
4.10.5	Raised and Braille floor designations are required on both door jambs. Permanently applied plates are acceptable.	Yes	No - None	
4.10.5	Centerline of floor designation characters 60 in. above floor.	Yes	No	
4.30.4	Characters must be 2 in. high, raised 1/32 in. upper sans serif (block letters) or simple serif type.	Yes	No	
4.30.4	Grade II Braille to accompany raised characters.	Yes	No	
	DOOR PROTECTIVE & REOPENING DEVICES			
4.10.6	Doors must open and close automatically.	Yes	Yes	
4.10.6	Non-contact door reopening device at 5 in. and 29 in. above the floor.	Yes	Yes	

Appendix "A" Americans with Disabilities Act (ADA)

		Complies	s (Yes/No)
ADA	Item	Cars 1-10	Cars 11&14
4.1.6(3)(c)	If safety edges are provided on existing elevators, the non-contact door reopening devices may be omitted.	Yes	Yes
4.10.6	Reopening device to remain operational for at least 20 seconds.	Yes	Yes
	DOOR AND SIGNAL TIMING		
4.10.7	Minimum acceptable door open time from notification car is answering a hall call until the car doors begin to close: $T=D/(1.5ft/s)$, where T is the total time in and D is the distance from a point in the lobby or corridor 60 in. directly in front of the farthest button controlling that car to centerline of its hoistway door.	Yes	Yes
4.10.7	Minimum acceptable notification time 5.0 seconds.	Yes	Yes
	DOOR DELAY FOR CAR CALLS		
4.10.8	Doors to remain open for a minimum of 3.0 seconds in response to car calls.	Yes	Yes
	FLOOR PLAN NEW ELEVATOR		
4.10.9	At least 36" wide door.	No	Yes
	Side Open Door: Cab must be 5'-8" wide x 4'-3" deep		
	Center Open Door: Cab must be 6'-8" wide by 4'-3" deep		
	FLOOR PLAN EXISTING ELEVATOR		
4.1.6	Minimum of 48" x 48"	Yes	Yes
4.10.9	Clearance between car platform sill and edge of hoistway landing sill no greater than 1-1/4 in.	Yes	Yes
	Handrails Circular Square Dia. $\underline{}$ Top of Handrail $\underline{}$ Height Side Back $\underline{}$	Yes	Yes
	FLOOR SURFACES		
4.10.10	Surfaces to be stable, firm and slip resistant.	Yes	Yes
4.5.3	Carpeting if installed must have firm cushion, pad or backing, or no cushion or pad. Carpeting must have level loop, textured loop, level pile texture. Carpeting pile thickness not to exceed 1/2 in. Carpeting must have exposed edges fastened to the floor surface. Exposed edges of carpets must be trimmed.	Yes	Yes
	ILLUMINATION LEVELS		
4.10.11	Five foot-candles of illumination to be provided at car controls, platform and at sill.	Yes	Yes
	CAR CONTROLS		
4.10.12	Buttons to be at least 3/4 in. in their smallest dimension.	Yes	Yes
4.10.12	Buttons must be flush or raised.	Yes	Yes
4.10.12	Buttons must be designated by raised characters and Braille or symbols complying with ASME A17.1 Rule 210.13.	Yes	Yes
4.10.12	Characters must be a minimum of 5/8 in. high, upper case sans (block letters) or simple serif type.	Yes	Yes



22 July 2016



Appendix "A" Americans with Disabilities Act (ADA)





		Complie	s (Yes/No)
ADA	Item	Cars 1-10	Cars 11&14
4.10.12	Grade II Braille to accompany raised character of symbol.	Yes	Yes
4.10.12	Raised designations must be to the immediate left of the button to which they apply.	Yes	Yes
4.10.12	Call button illuminates when call is entered and extinguish when answered.	Yes	Yes
4.10.12	Floor buttons must be no higher than 48 in. when located in front return. Buttons must be no higher than 54 in. when a side approach provided.	Yes	Yes
4.10.12	Emergency controls, including emergency alarm and emergency stop (if provided) must be grouped at the bottom of the panel and have centerlines no less than 35 in. above the finished floor.	Yes	Yes
4.10.12	Controls must be on the front return wall with center-opening doors. They may be on the front return or strike jamb sidewall with side doors.	Yes	Yes
	CAR POSITION INDICATORS		
4.10.13	Visual car position indicator must be provided above control panel or over door.	Yes	Yes
4.10.13	Car position indicator numerals must be a minimum of 1/2 in. high.	Yes	Yes
4.10.13	Audible signal to sound as the car passes or stops at a floor and a corresponding floor designation must illuminate. Audible signal must be at least 20 dB with a frequency no higher than 1,500 Hz.	Yes	Yes
4.10.13	A button to activate audible signal only for desired trip may be provided.	Yes	Yes
4.10.13	An automatic verbal announcement the floor at which a car stops may be substituted for the audible signal.	Yes	Yes
	EMERGENCY COMMUNICATIONS		
4.10.14	If provided, emergency two-way communication systems between the elevator and a point outside the hoistway must comply with ASME A17.1-1990, Rule 211.1.	Yes	Yes
4.10.14	The highest operable part must be a maximum of 48 in. from the car floor.	Yes	Yes
4.10.14	Emergency communication identification must be provided and located adjacent to the device. Characters must be a minimum of 5/8 in. high raised 1/32 in., upper case serif (block letters) or simple serif type, and accompanied by Grade II Braille.	Yes	Yes
4.10.13	If a handset is provided the cord must be at least 29 in. long.	Yes	Yes
4.27.4	If located in a closed compartment, the door must be operable with one hand. It must not require tight grasping, pinching or twisting of the wrist. The force required to open the door must not exceed 5 lb/f.	Yes	Yes
4.10.13	The system must not require voice communication.	Yes	Yes

Appendix "A" Americans with Disabilities Act (ADA)

Appendix "B" A17.3 and WAC 296-96 | Code for Existing Traction Elevators

A17.3	WAC 296-96		Complies Yes/No		
			Cars 1-11, 14		
N/a	23100	Key Box: Must have machine room keys and all other keys in a lock box labeled "elevator".	Yes		
2.1		HOISTWAYS			
2.1.1	23110	Hoistway Construction (Enclosed & Fire rated per local code or ANSI/NFPA No. 101)	Yes		
2.1.2	23111	Windows in Hoistway Enclosures: (If provided are they guarded properly.)	Yes		
2.1.3	N/A	Projections in Hoistway (Must be flush and level; Leveling zone +3"./ 60 to 75 deg bevel.)	Yes		
2.1.4	23113	Pipes Conveying Gases, Vapors, or Liquids. (If provided must be properly covered & securely fastened.)	Yes		
n/a	required)				
n/a	23116	Car Numbers: (If more than one elevator must have numbers in lobby, top of car, disconnect, etc.)	Yes		
n/a	23117	Top of Car Railings: Required if over 12" space	Yes		
n/a	23119	Signs required for Low Overhead Clearance: Must provide sign if low overhead.	Yes		
n/a	23158	Hoistway Floor Numbers: (Inside shaft each hoistway door must have floor numbers 4" tall and within 4" of door opening.)	Yes		
2.2		MACHINE ROOMS AND MACHINERY SPACES			
2.2.1	n/a	Enclosures – Designated Machine Room (No-non elevator equipment- existing can stay)	Yes		
2.2.2	23121	Access to Machine Rooms and Machinery Spaces (A permanent means to the machine room- locked door)	Yes		
2.2.3	23122	Lighting (Permanent lighting in all machine rooms) (WAC requires at least 10 FTC if installed before 2004)	Yes		
	23123	Service Outlets: Must be grounded	Yes		
2.2.4	n/a	Ventilation (Natural or mechanical to avoid overheating)	Yes		
2.2.5	23124	Pipes Conveying Gases, Vapors, or liquids (Existing pipes allowed if guarded to prevent discharge)	Yes		
2.2.6	23125	Protection From Weather	Yes		
	23126	Protective measures: Guarding sheaves and holes into top of hoistway.	Yes		
2.3		PITS			
2.3.1	23130	Access to Pits (Means of access to all pits. If access door provide closer & keys onsite. Ladders required if over 3' pit)	Yes		
2.3.2	23131	Drains (Drains connected directly to the sewer are not permitted.)	Yes		
	23132	Pit Lighting (Installations prior to 2004 require at least 5FTC). Also permanent grounded outlet.	Yes		
2.3.3		Stop Switch (A stop switch shall be provided for every pit. Locate near access, color, etc.)	Yes		
2.1.5	23133	Counterweight Guards (Start at 12" go to 84" above pit floor; not needed with comp rope/chain)	Yes		
2.4		CLEARANCES AND RUNBYS			
2.4.1		Horizontal Car Clearances (Not more then 5" for horizontal doors; 7.5" for vertical doors)	Yes		
2.4.2		Bottom Car Clearances (Car shall not strike any equipment when resting on fully compressed buffer.)	Yes		
2.4.3	1	Bottom Car and Counterweight Runby (Shall not exceed 24" for cars; or 36" for cwt.)	Yes		
2.4.4	1	Top Car Clearance (Car does not strike any overhead structure)	Yes		
2.4.5	23156	Landing Sill Clearance (At least ¹ / ₂ " for side guides; at least ³ / ₄ " for corner guides. Max cannot exceed 1 ¹ / ₂ ".)	Yes		
		PROTECTION OF SPACES BELOW HOISTWAYS			
2.5	23140	Counterweight safeties required	N/A		
2.6		HOISTWAY ENTRANCES			
2.6.1	23150	Doors or Gates Required (Passenger Elevators – full width/height – no hand latches.) (Freight Elevators – at least 6-0" gate)	Yes		

KING COUNTY COURTHOUSE Ordinance 18189 | Project No. 1124472 Proviso P5 Response









A17.3	WAC 296-96		Complies Yes/No
A17.3	290-90		Cars 1-11, 14
2.6.2	23151	Closing of Hoistway Doors	Yes
2.0.2	23131	(Door closers required on cars except swinging portion of horizontal door)	105
2.6.3	23152	Hoistway Door Vision Panels (Required on manually operated or self-closing doors, location, Size, and type of glass)	Yes
2.6.4	23153	Door Hangers (Prevent jumping, and stops, 4 times load)	Yes
2.6.5	23154	Non-Shearing Astragals (For vertical bi-parting doors only)	N/A
2.6.6	23155	Pull Straps (Must not be more than 6'-6" from floor when open)	N/A
2.7		HOISTWAY DOOR LOCKING DEVICES, PARKING, DEVICES, AND ACCESS	
2.7.1	23160	Hoistway Door or Gate Locking Devices (Mechanical and electrical interlocks required)	Yes
2.7.2	23161	Elevator Parking Device (For cars operated from within car only)	Yes
2.7.3	23162	Access to Hoistway	Yes
074		(Hoistway door unlocking devices and access switches)(WAC says must be cylinder key)	V 0 11
2.7.4		Restricted Opening of Hoistway Doors and/or Car Doors on Passenger Elevators (Cannot open more then 4" outside unlocking zone +-18" max.)	Yes, Car 11 did not work.
2.7.5		Hoistway Emergency Door Contacts (Positively opened)	Yes
2.7.3		POWER OPERATION OF DOORS AND GATES	1 05
			37
2.8.1		Kinetic Energy and Force Limitations for Power-operated Horizontal Sliding Doors. (Shall not exceed 7ft/lbs. with re-opening device, without 2.5ft/lbs.; cannot exceed 30 ft/lbs)	Yes
2.8.2	23165	Reopening Device for Power-Operated Car Doors or Gates (Can be rendered inoperative if less then 2.5ft/lb)	Yes
	23166	Photo Eyes/Electric Edges: (Must time out after 20 seconds and close the door.)	Yes
		Part III	
3.1	23203	Buffers And Bumpers (Car and counterweight buffers are required)	Yes
3.2	23205	Counterweights (The weights shall be protected so that they cannot be dislodged. The rod nuts shall be protected)	Yes
3.3		CAR FRAMES AND PLATFORMS	
3.3.1	23206	Car Platforms (Cover entire area)	Yes
3.3.2	23207	Platform Guards (Aprons) (Vertical face at least 21" A17.3, 60-75deg, withstand 150#)	No Cars 1-4, 6 -10.
3.3.3	23208	Hinged Platform Sills (Must have contacts & prevent operation unless within 2")	N/A
3.3.4	23209	Floating (Movable) Platforms (Prohibited if car can move when door is not closed)	N/A
3.3.5	n/a	Protection of Platforms Against Fire (Must be covered with sheet metal or fire resistant material)	Yes
3.4		CAR ENCLOSURES	
3.4.1	23215	Car Enclosures (Passenger – total enclosed; Frt maybe perforated, but not by the cwt.; Car top must withstand 300lbs on any 2sqft.)	Yes
	23216	Cab Lining Materials (Must have class 1 rating, flame spread of 25 or less.	Yes
3.4.2	23220	Car Doors and Gates (Must have gate or door and electric contract)	Yes
3.4.3	23221	Location of Car Doors and Gates (Hor, distance not more then 5 ½"., Swing door 4" max., space and site guard requirements.)	Yes
3.4.4	23225	Emergency Exits (Cover hinged, single car blind shaft-every 36', side allowed)	Yes
3.4.5	23226	Car Illumination (At least two lights, 5ftc; frt=2.5ftc; emerg2ftc for 4 hrs.)	Yes
3.4.6		Protection of Light Bulbs and Tubes (Guarded or coated to prevent breaks)	Yes
3.5		SAFTIES	
3.5.1	23227	Car Safeties (Every car must have a safety)	Yes
3.5.2		Counterweight Safeties (If occupied space below)	N/A
3.5.3		Safeties to Stop Ascending Cars or Counterweights Prohibited (Cannot be provided)	Yes
3.5.4		Application and Release of Safeties	Yes

Appendix "B" A17.3 and WAC 296-96 | Code for Existing Traction Elevators

A17.3	WAC 296-96		Complies Yes/No
1117.5	270 70		Cars 1-11, 14
		(Must be mechanical can only release if car goes up)	Cuis 1 11, 11
3.5.5	23228	Max. Permissible Movement of Gov. Rope to Oper. Safety (For type "B" Safties-200ft or less 42in.; 201 to 375fpm – 36in.; Over 375 FPM 30in. Cwt. = 42in all speeds.)	Yes
3.5.6	23229	Rail Lubricants and Lubrication Plate (Plate on cross head stating type of lubricant or none at all.)	Yes
3.5.7		Overall Length of Guide Rails (Extended to prevent disengaging)	Yes
3.6		SPEED GOVERNORS	
3.6.1	23235 / 23236	Speed Governor Overspeed and Car Safety Mechanism Switches. (A switch shall be provided when speed is over 150FPM. For static control switch shall be for all speeds & both direct.)	Yes
3.6.2		Governor Ropes (Shall be of iron, steel, monel metal, phosphor bronze, or ss. At least 3/8" in diameter Tiller rope not allowed.)	Yes
3.7		CAPACITY AND LOADING	
3.7.1	23240	Minimum Rated Load for Passenger Elevators (per table 3.7.1)	Yes
3.7.2	23241	Use of Partitions for Reducing Inside Net Platform Area (Partitions must be permanent and symmetrical)	Yes
3.7.3	23243	Min. Rated Load for Freight Elevators (Class A = Not more then ¹ / ₄ of total cap.; Class B = Motor Veh.; Class C = loading with industrial truck, etc.)	N/A
3.7.4	23244	Capacity Plates (Every car must have one with rated load; Frt : one piece loads, loading and unloading; ¼" high for pass, 1" for frt.)	Yes
3.7.5	23245	Signs on Freight Elevators (NOT A PASS ELEVetc. ½" high letters)	N/A
3.8		DRIVING MACHINES AND SHEAVES	
3.8.1	23250	General Requirements (Must be cast iron or steel, fin. Grooves no set screws)	Yes
3.8.2	23255	Winding Drum Machines (Must have slack rope switch; Chain, belt, or rope-driven mechanisms shall not be used.)	N/A
3.8.3	23256	Indirect-Drive Machines(Must be at least 3 belts, safety factor of 10)	Yes
3.8.4	23260	Brakes (Must be released electrically and have spring or gravity and friction)	Yes
3.9		TERMINAL STOPPING DEVICES	
3.9.1	23262	Normal and Terminal Stopping Devices (Locate at upper and lower terminals. If in machine room provide broken rope, tape or chain switch)	Yes
3.9.2	23264	Final Terminal Stopping Devices (Winding drum machines- on machines and in hoistway; Traction – in the hoistway operated by the car.)	Yes
3.10		OPERATING DEVICES AND CONTROL EQUIP.	
3.10.1	23266	Types of Operating Devices (Rope or rod devices shall not be used.)	Yes
3.10.2	23268	Car-Switch Operation Elevators (If provided must return to stop position if released by hand)	Yes
3.10.3	23270	Top-of-Car Operating Devices (Continuous pressure <150FPM; bet. Crosshead/door.	Yes
3.10.4	23272	Electrical Provisions	Yes
		(a) Slack Rope Switch	N/A
		(b) Motor-Generator Running Switch	N/A
		(c) Compensating Rope Sheave Switch	N/A
		(d) Broken rope, tape or chain	Yes
	ļ	(e) Stop Switch – Top of Car- marked "stop" & "run"	Yes
		(f) Car-Safety Mechanism Switch	Yes
		(g) Speed Gov. Overspeed Switch	Yes
		(h) Final Terminal Stopping Devices	Yes
		(i) Emergency Terminal Stopping Devices (reduced stroke)	Yes
		(j) Motor Generator Overspeed Protection	N/A Yes
		 (k) Motor Field Sensing Means (not required w/ static drive) (m) Buffer Switches for Oil Buffers (type c safety) 	Yes
	1	(iii) butter Switches for On Butters (type c safety)	1 68

KING COUNTY COURTHOUSE Ordinance 18189 | Project No. 1124472 Proviso P5 Response



22 July 2016



Appendix "B" A17.3 and WAC 296-96 | Code for Existing Traction Elevators





Appendix "B" A17.3 and WAC 296-96 | Code for Existing Traction Elevators

WAC Complies A17.3 296-96 Yes/No Cars 1-11, 14 Yes (n) Hoistway Door Interlocks or Hoistway Door Contacts (p) Car Door or Gate Electric Contacts Yes (q) Normal Terminal Stopping Devices Yes (r) Car Side Emergency Exit Electric Contact N/A (s) Electric Contacts for Hinged Car Platform Sills N/A 23269 (t) In-Car Stop Switch (Must be keyed, if provided)(WAC does not require) No (u) Emergency Stop Switch (Must be provided for freight cars) Yes (v) Stop Switch in Pit Yes (w) Buffer Switches for Gas Spring Return Oil Buffers Yes 3.10.5 23274 Power Supply Line Disconnecting Means Yes (Provided w/ overcurrent protection, within site, and numbered) 23276 3.10.6 Phase Reversal and Failure Protection Yes (Means to prevent starting if out of phase) 3.10.7 Devices for Making Hoistway Door Interlocks or Electric Contacts, or Car Yes Door or Gate Electric Contacts Inoperative (These devices are prohibited) 3.10.8 Release and Application of Driving Machine Brakes Yes (If ungrounded or if stop switch is pulled shall release brake) 23222 Control and Operating Circuit Requirements 3.10.9 Yes (The failure of any single magnetically operated switch) 23277 Grounding and Overcurrent: Must comply with 620-61 Yes 23278 Absorption of Regenerated Power 3.10.10 Yes (Provide means to absorb energy during overhauling) 3.11 **EMERGENCY OPERATION AND SIGNALING DEVICES** 3.11.1 23280 Car Emergency Signaling Devices Yes (Audible signal, two-way communication, on emerg. power) 3.11.2 Operations of Elevators Under Standby (Emergency) Power Yes (If provided must be able to absorb regenerative power) Firefighters' Service(A17.1-1987 Rules 211.3 through 211.8- appendix C; phase I and II 3.11.3 Yes switches shall be the same in each bldg) 3.12 SUSPENSION MEANS/CONNECTIONS 3.12.1 23282 Suspension Means (Must be wire rope made of iron or steel- Elevator ropes only) Yes 3.12.2 23283 Rope Data Tag Yes (diameter, rated breaking strength, the grade of material, the month/year, preformed or non, construction classification, name of person or firm, name of rope manufacture, no. of ropes, the date resocketed, height of letters shall be 1/16". 3.12.3 23284 Factor of Safety(f = SxN/W or table 3.12.3) Yes 3.12.4 23285 Minimum Number and Diameter of Suspension Ropes Yes (3 for traction; 2 for drum; minimum diameter = 3/8") 3.12.5 23287 Suspension Rope Equalizers Yes (When provided shall be of the individual-compression spring type) 3.12.6 23288 Securing of Suspension Wire Ropes to Winding Drums N/A (rope must be secured by clamps or tapered babbitted sockets.) Spare Turns on Winding Drums(Not less then one turn of the rope when car is on buffer) 3.12.7 23289 N/A 3.12.8 23290 Suspension Rope Fastenings(Spliced eyes by return loop) Yes 23291 3.12.9 Auxiliary Rope Fastening Devices N/A

	PERFORMANCE TIMES	Design 1-10	Car 1	Car 2	Car 3	Car 4	Car 5	Car 6	Car 7
7.1	Door Open Time	2.3	2.9	3.5	2.9	3.2	2.7	3.4	2.8
7.2	Door Close Time	4.1	5.8	7.5	6.2	6.1	7.0	4.0	6.2
7.3	Floor to Floor Up (5 to 6)	10.4	14.2	<i>14.8</i>	13.4	13.0	13.6	11.9	14.0
7.4	Floor to Floor Down (6 to 5)	10.4	14.5	14.7	14.8	12.4	13.4	11.6	14.0
7.5	Full Speed Up (FPM)	500	496	495	492	502	496	496	483
7.6	Full Speed Down (FPM)	500	496	495	496	503	495	495	483
7.7	Jerk Rate Up	<7.0	5.0	5.6	5.7	6.3	4.9	5.3	5.0
7.8	Jerk Rate Down	<7.0	6.9	6.4	14.1	8.4	9.9	8.6	7.4
7.9	Power Closing of Door (Pressure Gauge)	<30 lbs.	19lbs.	17lbs.	19lbs.	27 lbs.	18lbs.	17 lbs.	14 lbs.
7.10	Interrupted Ray	1.0	.5	.3	.4	.5	.3	.4	.4
7.11	Car Dwell Time	3.0	4.2	3.5	4.0	2.2	4.0	3.3	3.6
7.12	Hall Call Dwell Time	5.0	18.5	9.8	16.8	16.6	17.0	16.5	12.9
7.13	Car/Hall Lantern Time	10.0	16.5	12.5	12.8	9.9	14.2	6.9	12.1
7.14	Nudging	20.0	39.5	40.1	39.3	40.5	37.5	41.4	39.5
7.15	Test Phone (Works)	Y/N	Yes	Yes	Yes	Yes	Yes	Yes	Yes
7.16	Test Emergency Light (Works)	Y/N	DNC	Yes	DNC	DNC	DNC	DNC	

Items in *Bold* and *Italic* are outside of the design range and should be adjusted.

Car #	GENERAL MAINTENANCE DEFICIENCIES	COMPLETED	DATE CHECKED
Car 1			
1.1	Five year test is overdue.		
1.2	MCP only has 3 visits in 2015 and one in 2016.		
1.3	Commutator on machine needs minor stoning.		
1.4	Clean machine of light rope shavings.		
1.5	Brake needs to be cleaned.		
1.6	Adjust door sill closer at level 12, doors stay open.		
1.7	Pit comp sheave is getting low. Shorten ropes.		
1.8	Pit has small oil accumulation on floor.		
1.9	Pit light is outside of pit door. Should be inside so nobody turns light out on mechanic.		
Car 2			
2.1	Control cabinet is dusty.		

KING COUNTY COURTHOUSE Ordinance 18189 | Project No. 1124472 Proviso P5 Response



22 July 2016



Performance Review and Maintenance Deficiency List

Appendix "C"



Appendix "C" Performance Review and Maintenance Deficiency List

Car #	GENERAL MAINTENANCE DEFICIENCIES	COMPLETED	DATE CHECKED
2.2	Machine has heavy rope debris. Clean machine and ropes to check for proper size.		
2.3	Brake needs cleaned.		
2.4	One half of commutator needs stoned to remove high carbon build up.		
2.5	Replace worn pick up roller on 12 th floor.		
2.6	Several holes in shaft near door should be filled in.		
2.7	Hatch door equipment at 9 th floor is rough. Replace rollers and clean track.		
2.8	Clean up oil in pit from buffers.		
2.9	No car apron.		
2.10	Five year test is overdue.		
2.11	MCP only has 3 visits in 2015 and one in 2016.		
Car 3			
3.1	Commutator is in bad condition and should be turned and undercut.		
3.1			
3.3	Door operator chain is rusty.		
3.3	Car door linkage is dirty. Pick up roller at 10 th floor is chipped.		
3.5	Hoist ropes are worn and go-no-go gauge fits part way in, but no rouge, so did not fail. Monitor closely for near term replacement.		
3.6	Five year test is overdue.		
3.7	MCP only has 3 visits in 2015 and one in 2016.		
Car 4			
4.1	All relays in the controller are missing the manufactures clips to hold them in place.		
4.2	Remove paper from brake.		
4.3	Clean up rope debris under machine.		
4.4	Emergency light does not work.		
4.5	Car top is dirty.		
4.6	Install cover on open electrical j box in pit.		
4.7	Five year test is overdue.		

Car #	GENERAL MAINTENANCE DEFICIENCIES	COMPLETED	DATE CHECKED
4.8	MCP only has 3 visits in 2015 and one in 2016.		
Car 5			
5.1	Compensation switch in pit is about to set causing shut down and possible entrapment.		
5.2	Counterweigh runby is only 5 $\frac{3}{4}$ ". Shorten ropes and/or remove stinger so it is more than 6".		
5.3	Compensation ropes are rusted and should be replaced.		
5.4	Five year test is overdue.		
5.5	MCP only has 3 visits in 2015 and one in 2016.		
Car 6			
6.1	Hoist ropes show rouge. Properly clean so a more thorough inspection can be made.		
6.2	Commutator needs stoned.		
6.3	Five year test is overdue.		
6.4	MCP only has 3 visits in 2015 and one in 2016.		
Car 7			
7.1	Car doors are squeaky.		
7.2	Car apron is less than 21" long. Should be replaced with 48" apron.		
7.3	Five year test is overdue.		
7.4	MCP only has 3 visits in 2015 and one in 2016.		

KING COUNTY COURTHOUSE Ordinance 18189 | Project No. 1124472 Proviso P5 Response



22 July 2016



Appendix "C" Performance Review and Maintenance Deficiency List



	PERFORMANCE TIMES	Design 8-10	Car 8	Car 9	Car 10	Design 11-14	Car 11	Car 14
7.1	Door Open Time	2.3	4.0	2.5	3.0	2.7	5.1	4.6
7.2	Door Close Time	4.1	5.5	4.7	5.2	5.0	6.5	4.7
7.3	Floor to Floor Up (5 to 6)	10.4	13.2	13.0	14.2	12.7	17.5	15.8
7.4	Floor to Floor Down (6 to 5)	10.4	13.2	13.5	14.0	12.7	17.7	16.4
7.5	Full Speed Up (FPM)	500	480	490	147	350	329	325
7.6	Full Speed Down (FPM)	500	480	494	150	350	326	325
7.7	Jerk Rate Up	<7.0	4.7	3.5	5.8	<7.0	12.5	13.5
7.8	Jerk Rate Down	<7.0	8.7	8.8	11.3	<7.0	13.1	15.7
7.9	Power Closing of Door (Pressure Gauge)	<30 lbs.	16lbs.	15lbs.	16lbs.	<30 lbs.	22lbs.	20lbs.
7.10	Interrupted Ray	1.0	.3	.4	.4	1.0	.7	.5
7.11	Car Dwell Time	3.0	16.5	3.8	4.9	3.0	2.1	2.2
7.12	Hall Call Dwell Time	5.0	13.4	17.9	15.7	5.0	4.5	4.0
7.13	Car/Hall Lantern Time	10.0	11.2	11.2	7.9	10.0	11.8	11.2
7.14	Nudging	20.0	40.3	39.2	41.0	20.0	41.3	41.4
7.15	Test Phone (Works)	Y/N	Yes	Yes	Yes	Y/N	Yes	Yes
7.16	Test Emergency Light (Works)	Y/N	DNC	Yes	DNC	Y/N	DNC	DNC

Appendix "C" Performance Review and Maintenance Deficiency List

Items in **Bold** and **Italic** are outside of the design range and should be adjusted.

Car #	GENERAL MAINTENANCE DEFICIENCIES	COMPLETED	DATE CHECKED
Car 8			
8.1	Turn and undercut commutator.		
8.2	Five year test is overdue.		
8.3	MCP only has 3 visits in 2015 and one in 2016.		
Car 9			
9.1	Five year test is overdue.		
9.2	MCP only has 3 visits in 2015 and one in 2016.		
9.3	Phase II light did not come on when testing fire recall.		
Car 10			
10.1	Five year test is overdue.		
10.2	MCP only has 3 visits in 2015 and one in 2016.		

KING COUNTY COURTHOUSE Ordinance 18189 | Project No. 1124472 Proviso P5 Response



Car #	GENERAL MAINTENANCE DEFICIENCIES	COMPLETED	DATE CHECKED
10.3	Door operator chain is rusty.		
10.4	Wire mesh between hoistways is loose and should be re-anchored.		
10.5	Elevator is operating extremely slow in both directions.		
Car 11			
11.1	Five year test is overdue.		
11.2	MCP only has 3 visits in 2015 and one in 2016.		
11.3	Leveling time takes too long.		
11.4	Machine is leaking a lot of oil.		
11.5	Motor brushes are making noise.		
11.6	Fire extinguisher is expired.		
11.7	Car top is dirty.		
11.8	Both the front and rear door restrictors do not work.		
11.9	There is an open electrical box in the hoistway.		
Car 14			
14.1	Five year test is overdue.		
14.2	MCP only has 3 visits in 2015 and one in 2016.		
14.3	Leveling time is too long.		
14.4	Commutator needs turned and undercut.		
14.5	Relays on the controller are missing clips.		
14.6	Machine leaks oil.		
14.7	Hatch door equipment is dirty.		
14.8	Emergency escape hatch is not locked.		



Appendix "C" Performance Review and Maintenance Deficiency List





SECTION 2.8: FIRE PROTECTION SYSTEM - ANALYSIS AND RECOMMENDATIONS



Photo of fire sprinkler pumps, fire sprinkler control panel, and fire protection water piping at basement Room WB9B. CDG photo, May 24, 2016.



View of seismic bracing for fire protection water piping at ceiling of basement Room EB9. CDG photo, May 24, 2016.

KING COUNTY COURTHOUSE Ordinance 18189 | Project No. 1124472 Proviso P5 Response



22 July 2016

FIRE PROTECTION:

In addition to the preliminary building code-compliance studies, the design team engaged a fire protection consultant to assess the condition of the existing fire protection system.

The consultant's technical report on the fire protection system is presented on the following pages. The consultant identified fire protection code compliance issues that would need to be addressed during a building revitalization project that is deemed a substantial alteration by the City of Seattle.



CODE ANALYSIS OF EXISTING FIRE PROTECTION SPRINKLER SYSTEMS

History

The existing fire protection sprinkler systems, standpipe system and fire pump system were installed in 2002 and 2003. The designer and installing contractor was Cosco Fire Protection located, at the time, at 10910 117th Place NE, Kirkland, WA 98033. The governing code at the time of install would have been the 1997 Seattle Building Code. The NFPA standards referenced would probably have been the current editions of;

NFPA 13, 1999 edition, Installation of Sprinkler Systems.

NFPA 14, 2013 edition, Standard for the Installation of Standpipe and Hose Systems. NFPA 20, 1999 edition, Standard for the Installation of Stationary Pumps for Fire Protection (Note: Seattle Fire Dept. has traditionally allowed the use of current NFPA standards in lieu of those referenced in the code.)

Current

The current governing code is the 2012 Seattle Building Code. The current NFPA standards referenced would be the latest editions of;

NFPA13, 2013 edition, Installation of Sprinkler Systems.

NFPA14, 2013 edition, Standard for the Installation of Standpipe and Hose Systems. NFPA20, 2013 edition, Standard for the Installation of Stationary Pumps for Fire Protection NFPA22, 2013 edition, Standard for Water Tanks for Private Fire Protection (Note: Seattle Fire Dept. has traditionally allowed the use of current NFPA standards in lieu of those referenced in the code.)

Revisions

There have been many minor and several substantial changes to the standards governed by the Seattle Building Code from 1997 to the current 2012 edition. However, in general, the systems installed, selection of occupancies, sprinklers selected, sprinkler spacing, materials used, etc. are in compliance with current code. Those substantial revisions which apply to the entire building shall be itemized and discussed initially. Subsequently, those revisions which are specific to an area shall be listed and considered.

Water Supply / Fire Pump System

The current fire pump system consists of two independent fire pumps, one primary and one secondary. They are arranged in parallel. Each is monitored and controlled by a dedicated controller/ transfer switch. The primary pump, rated 750gpm at 135psi, is supplied by a 6" service from 3rd Ave. The primary pump is designed to supply the standpipe system. The secondary pump, rated 750 gpm at 110 psi, is supplied by a 6" service from Jefferson Street. The secondary pump is designed to supply the sprinkler systems. The standpipe/sprinkler systems are augmented by two, 4 way, fire department connections, one located on Jefferson Street, the other on 3rd Avenue.

Current code requires a single city service and an on-site secondary water supply. Reference the attached excerpt from the 2012 Seattle Building Code, 903.3.5.2. The water supply shall be the lesser of either 33,000 gallons, or, the largest sprinkler system flow demand + hose demand for the duration specified in NFPA 13 as determined by the occupancy hazard classification. In this case, given the ordinary hazard occupancies in portions of the building, which require a duration of 60 minutes, the minimum water storage capacity would be 33,000 gallons.

Note that there are two arrangement options for the secondary water supply. Reference the attached Seattle Requirements for High Rise Secondary Water Supply. Option 1 comprises a single pump and a somewhat complex automatic tank refill system. The automatic tank fill system must be able to maintain the water supply at the normal fill level during a maximum design demand of 150% of rated pump capacity. Option 2 includes two pumps, a primary and a secondary. The primary pump is supplied by a dedicated service and the secondary pump is supplied by the storage tank. The automatic tank refill arrangement is not required with option 2. Generally, Option 1 represents the economical choice. The automatic refill system is expensive, however, an additional pump, controller/transfer switch, associated piping and power usually costs substantially more.

The existing pumps will not support option 1. This is due to the reduced suction pressure, (city pressure vs tank pressure), and the increased minimum hose valve pressure required, (150 psi vs 125 psi). Accordingly, a new pump, controller/transfer switch and appurtenances would be required.

Considering option 2, the existing primary pump and controller/transfer switch may serve as the new primary pump contingent on whether the 150 psi minimum hose valve pressure can be achieved. If not, a new primary pump would be required, and, probably a new controller/transfer switch. A new secondary pump, controller/transfer switch and appurtenances would be required.

Emergency Generator

The existing emergency generator should be analyzed to ascertain whether it can support a larger pump motor(s).

KING COUNTY COURTHOUSE Ordinance 18189 | Project No. 1124472 Proviso P5 Response







Standpipe System

Reference the attached excerpt from the 2012 Seattle Building Code, 903.3.1.1.2. The existing standpipe system piping configuration is acceptable. The following revisions/additions are required to comply with current code:

- 1. The system must provide a minimum flow of 300 gpm at a minimum pressure of 150 psi at each standpipe connection. In 1997 the Seattle Fire Department required a minimum pressure of 12 5psi, so, the existing primary pump, if it was to remain, may not be capable of satisfying the current requirement.
- 2. Increasing the minimum standpipe connection pressure to 150 psi will require the following:
 - The addition of PRV type (pressure reducing valve) control valves to the sprinkler system standpipe connections above the 8th floor, for several floors, to maintain a maximum sprinkler system pressure of 175 psi.
 - Flow testing of the existing PRV type hose valves and sprinkler control valves to ascertain if each can satisfy current design parameters.
 - Adjustment, if possible, or, replacement, of any existing PRV which does not satisfy • current design parameters.
- Two 2½" standpipe hose connections are required at each intermediate, or, floor landing, 3. contingent on the standpipe location. Currently, one hose connection is provided. So, an additional hose connection is required adjacent to each existing, type to match. If the existing hose connection is of the PRV type, the added connection must be likewise.
- Standpipes should be added in stairs 3 & 5. Per the 2012 SBC, 905.4, class 1 standpipe hose 4. connections shall be provided in every required stairway.

Pre-Action Sprinkler Systems

Pre-action sprinkler systems are utilized at multiple locations throughout the building. The preaction systems are noted as double interlock type. The following system revisions and/or additions are required to comply with current code:

- Design Area The existing pre-action systems were designed using a 1500 ft² design area. 1. Current code requires increasing the design area 30% to 1950 ft². Reference NFPA 13, 2013 ed, 11.2.3.2.5. Accordingly, the pre-action systems should be redesigned to provide a 1950 ft² design area. This would probably entail increasing some pipe sizes.
- 2. Galvanized Pipe – The existing pre-action systems utilized hot dipped galvanized steel piping with a Hazen Williams friction loss coefficient of 120. Current code specifies a Hazen Williams friction loss coefficient of 100 for galvanized steel pipe. Reference NFPA 13, 2013 ed, Table 23.4.4.7.1. Accordingly, the pre-action systems should be hydraulically calculated using a "C" factor of 100. This would probably entail increasing some pipe sizes.
- Pitching The existing pre-action systems were installed level. Current code requires 3. double-interlock type pre-action systems be pitched to drain. Reference NFPA 13, 2013 ed, 8.16.2.3. Accordingly, the pre-action systems should be re-supported to provide the required pitching.

KING COUNTY COURTHOUSE Ordinance 18189 | Project No. 1124472 Proviso P5 Response



4. systems should be installed with return bends.

Sprinklers in ACT (T-Bar) Ceilings

The existing pendent ceiling sprinklers in suspended T-bar type ceilings are installed with minimal annular clearance between the sprinkler escutcheon and the affected ceiling tile. Current code requires either 1" annular clearance, or, the sprinkler be installed with a listed flexible connection. Reference ASCE 7-05, 13.5.6.2.2. Accordingly, all the pendent ceiling sprinklers should be installed with either 1" annular clearance and a retrofit escutcheon or a flexible connection.

Quick Response Sprinklers in Light Hazard Occupancies

The existing upright sprinklers, utilized in various locations throughout the building, are standard response spray sprinklers. In those portions of the building designated light hazard occupancy, all the sprinklers should be quick response type. Reference NFPA 13, 2013 ed, 8.3.3. Accordingly, all upright sprinklers in designated light hazard occupancies should be changed to quick response type.

Seismic Protection

22 July 2016

Bracing – The bracing requirements in NFPA 13, 2013 edition, have been significantly revised subsequent to the 1999 edition. Particularly the load factors used, allowable spacing, and orientation based fastener strength. Accordingly, a separate evaluation of the bracing should be conducted.

Return Bends – The existing pre-action systems supply pendent ceiling sprinklers directly via drops to the sprinkler. Current code requires pendent ceiling sprinklers be installed with return bends when supplied by a double-interlock type pre-action system. Reference NFPA 13, 2013 ed, 7.3.2.5 (3). Accordingly, all pendent ceiling sprinklers supplied by pre-action





SECTION 2.8: FIRE PROTECTION SYSTEM - ANALYSIS AND RECOMMENDATIONS

Nonetheless, some items are straightaway evident:

- The structure is poured in place concrete. Therefore, the bracing fasteners should be pre-qualified for seismic applications in accordance with ACI 355.2. Basically, tested and rated for cracked concrete applications. The fasteners used during installation were not.
- The bracing components used are acceptable for current applications, however, the load ratings have changed. They should be assessed during the evaluation.

Restraint – The existing branch lines are not restrained. Current code requires branch line restraint whenever the dimension from the point of hanger attachment to the top of pipe exceeds 6", which is prevalent throughout the building. Reference NFPA 13, 2013 ed, 9.3.6. Accordingly, branch line restraint should be installed throughout the building.

Elevator Sprinklers

The 2012 SBC has been revised significantly as regards sprinklers in elevator pits and machine rooms. In many cases, contingent on elevator type, suspension means and enclosure rating, sprinklers may be eliminated. Accordingly, a separate evaluation of the elevator systems should be performed. In any case, the existing key switch operated solenoid valves are no longer acceptable and should be replaced with normally closed supervised control valves. Reference the attached SFD Admin Rule 9.06.14.

Elevator Lobby


The main elevator lobbies on floors 1A, 2, 3, 4, 5, 6, 7, 8 and 9 are un-sprinklered. This situation was probably negotiated at the time of permitting, however, neither the previous or current code would allow same. Accordingly, recommend adding sprinklers to the above mentioned elevator lobbies.

Entries from 3rd and 4th Avenue

The exterior portion of the existing entries from 3rd and 4th Avenues are not sprinklered. As these entries constitute recesses that are inset more than 4 ft. into the building sprinklers are required. Accordingly, recommend adding sprinklers to the exterior entries.

END

Dan McLuen, PE Viking Automatic Sprinkler Co. 3434 1st Ave S Seattle, WA 98134 Office: 206-622-4656 Cell: 206-200-8827 dan.mcluen@vikingsprinkler.net



KING COUNTY COURTHOUSE Ordinance 18189 | Project No. 1124472 Proviso P5 Response



22 July 2016

[F] 903.3.5.2 Secondary water supply. An automatic secondary on-site water supply providing the lesser of a net volume of 33,000 gallons (124 918 L) or having a ((capacity)) volume not less than the hydraulically calculated sprinkler demand, including the hose stream requirement in NFPA 13, shall be provided for all highrise buildings ((assigned to Seismic Design Category C, D, E or F as determined by the International Building Code)). An additional fire pump shall not be required for the secondary water supply unless needed to provide the minimum design intake pressure at the suction side of the fire pump supplying the *automatic* sprinkler system. The secondary water supply shall have a duration of not less than 30 minutes as determined by the occupancy hazard classification in accordance with NFPA 13.

Seattle Requirements for High-Rise Secondary Water Supply

Water Tank: An automatic secondary on-site water supply storage tank shall be provided for high-rise buildings in accordance with SFC Sec. 903.3.5.2, and meet the requirements of NFPA 22 and the following:

OPTION 1 Single Fire Pump with Storage Tank Having Automatic Refill Features

Tank Refill Lines:

Dual automatic refill lines, each capable of refilling the tank at a minimum rate of 150 percent of the fire pump(s) capacity, shall be installed. Ref: NFPA 20 - 4.31.3.1.1

A manual tank fill bypass designed for and capable of refilling the tank at a minimum rate of 150 percent of the fire pump(s) capacity shall be provided. Ref: NFPA 20 - 4.31.3.1.3

Tank Fill Valves and Control Systems: The two automatic refill lines shall have separate automatic tank fill valves that are listed for fire service and arranged for automatic operation. Each automatic tank fill valve shall be provided with a separate approved means of actuation such as float assemblies, pressure sensors, etc. that are supervised by the fire alarm system. The status of the valves (i.e., 'open', 'closed') shall be indicated at the valves and in the Fire Command Center (FCC).

The tank shall be kept filled, and the water level shall never be more than 4 inches below the designated fire service level, Ref: NFPA 22 - 14.4.3

* Seattle amendment to IBC

Project Name: [Seattle MRI Terry & Howell] Permit number: [6412152]



HIGH-RISE PREDESIGN CONFERENCE

Page 14

Tank Level Indicators: Two tank level indicators are required, one located in the FCC and another in the immediate vicinity of the tank fill valves. The tank level indicator monitoring shall be provided through the fire alarm system in accordance with NFPA 72.

Two separate and distinct signals shall be initiated; one indicating that the required water level has been lowered or raised (off-normal), and the other indicating restoration. Ref: NFPA 72 - 17,16,3,1

The off-normal signal shall be initiated when the water level falls three inches or rises three inches, Ref: NFPA 72 - 17.16.3.2.1

Tank Low Level Alarm: Separate and distinct tank low level audible and visible alarms shall be provided in the FCC and in the vicinity of the tank fill valves, and activate when the tank water level drops below 50% capacity. The tank low level monitoring shall be-provided through the fire alarm system in accordance with NFPA 72. The signaling devices shall be clearly labeled "Water Tank Low Level Alarm" or equivalent. An independent silence switch shall be provided for the tank low level alarms in the immediate vicinity of the alarm devices.

Tank Overflow Protection: An approved means to prevent the tank from overflowing into the building shall be provided. Where an automatic shutoff valve is provided, it shall be listed for fire service and have dual (redundant) means of actuation such as two float assemblies, pressure sensors, etc. that are supervised by the fire alarm system. The valve shall be supervised by the fire alarm system and status (i.e., 'open', 'closed') indicated at the valve and in the FCC.

Pump By-pass; A full size by-pass shall be installed around the storage tank and the fire pump in accordance with NFPA 20. The by-pass shall be installed on the supply side of the tank fill valves and connected to the system on the downstream side of the fire pump and any sprinkler system pressure regulating valves installed on feed mains.

OPTION 2: Two Fire Pumps and Storage Tank Without Automatic Refill Features The primary fire pump shall be supplied by a dedicated fire service main and the secondary fire pump supplied from the storage tank. The pumps shall operate at the same rated flow capacity and at similar discharge pressures. When using Option 2, automatic refill of the tank is not required.

The means to fill the tank shall be sized to fill the tank in a maximum time of 8 hours. Ref: NFPA 22 - 14.4.2

The tank shall be kept filled, and the water level shall never be more than 4 inches below the designated fire service level. Ref: NFPA 22 - 14.4.3

* Seattle amendment to IBC

Project Name: [Seattle MRI Terry & Howell] Permit number: [6412152]

KING COUNTY COURTHOUSE Ordinance 18189 | Project No. 1124472 Proviso P5 Response



Tank Level Indicator: A tank level indicator is required in the immediate vicinity of the tank fill valve.

Pump By-pass: A full size by-pass shall be installed around the primary fire pump in accordance with NFPA 20. The by-pass shall be connected to the system on the downstream side of any sprinkler system pressure regulating valves installed on feed mains.

Seattle Requirements for High-Rise Generator Fuel Tanks

Ensure that the as a minimum the following information is provided on the on the architectural plan submittals:

- tank), type of fuel, and how much will be stored on-site.
- connection, located on the exterior of the building, at least 5 feet from building openings and property lines in accordance with SFC Section 5704.2.7.5.2.
- with SFC Section 5704.2.7.3.3.
- 5704.2.7.4.

Seattle Requirements for Protection of Wiring Required by Section 909.11

- 1. Power and control wiring that serves the pressurization and other smoke control
- required between the fire command center and the shaft.
- * Seattle amendment to IBC

22 July 2016

HIGH-RISE PREDESIGN CONFERENCE Page 15

1. Provide detail on plans indicating type of tank (i.e., UL-142, UL-2085, or other type of

2. Provide detail on plan (plan and elevation views) showing the location of the diesel fill

3. Provide details on plans indicating location (plan and elevation views) and routing of normal vent for diesel tank (manifolding of normal vents is not allowed) in accordance

4. Provide details on plans indicating location and routing of emergency vents diesel tanks (manifolding of emergency vents is not allowed) in accordance with SFC Section

equipment, regardless of voltage, shall have fire-resistance-rated protection (rated cable, installation in shafts, embedment, etc.) of at least two hours. Exception: Fireresistance rating is not required for wiring serving a generator in an unprotected area in a garage that is separated from the rest of the building by 2 hour-rated construction.

2. Where wiring protection is provided by installing in a rated shaft, protection of wiring is

3. Protection of wiring is not required for rooftop or penthouse wiring where installed outside the building envelope or in a penthouse that is not required to be protected.

KING

Project Name: [Seattle MRI Terry & Howell] Permit number: [6412152]



SECTION 2.8: FIRE PROTECTION SYSTEM - ANALYSIS AND RECOMMENDATIONS

903.3.1.1.2 High-rise building sprinkler system design. High-rise building sprinkler systems shall be combination standpipe/sprinkler systems incorporating the following features:

- 1. Each floor sprinkler system shall be connected between standpipe risers.
- 2. Shut-off valves, water-flow devices and check valves (or pressure reducing valves) shall be provided on each floor at the sprinkler system connection to each standpipe.
- 3. Two four-way fire department connections serving the combination system shall be provided on separate streets well separated from each other.
- 4. At least one of the fire department connections shall be connected to the riser above a riser isolation valve,
- 5. When a mid-level fire pump is required to meet pressure requirements, two pumps with the same rating shall be installed.
- 6. Dry-pipe sprinkler systems serving parking garages may use a separate two-way fire department connection. The dry-pipe sprinkler system shall be supplied by the on-site water tank.
- 7. The standpipe risers in each required stair shall be a minimum pipe size of 6 inches (152 mm)
- 8. Two 2¹/₂-inch (64 mm) hose connections shall be provided on every floor level landing in every required stairway. If pressure reducing valves (PRV) are required, each hose connection shall be provided with its own PRV.
- 9. The system shall be designed to provide a minimum flow of 300 gpm (19 L/s) at a minimum pressure of 150 psi (1034 kPa) and maximum pressure of 205 psi (1379 kPa) at each standpipe connection in addition to the flow and pressure requirements contained in NFPA 14.
- 10. When a mid-level pump is required to meet pressure requirements, two mid-level pumps with the same rating shall be provided.

PD	Joint Ruling
	DPD Director's Rule 7-2014 SFD Administrative Rule 9.06.14
FD	SFD Administrative Rule 9.06.14

Page	Supersedes:		
1 of 5	DPD DR 17-2005		
	SFD Adm Rule 9.08.05		
Publication:	Effective:		
7/3/14	8/12/14		
Code and Section Reference:			
	Seattle Building Code Seattle Fire Code		
Type of Rule: Technical rec	Type of Rule: Technical requirements		
Ordinance Authority:			
SMC 3.06.04	SMC 3.06.040		
Approved	Date		
John H. Nelsen, Fire Marshal, SFD			
Approved	Date		
	Diane M. Sugimura, Director, DPD		
-	1 of 5 Publication: 7/3/14 Code and Section Seattle Build Seattle Fire (Type of Rule: Technical red Ordinance Autho SMC 3.06.04 Approved John H. Nelsen, Fire Mage		

DPD Director's Rule X-2014 SFD Administrative Rule (Continued)

BACKGROUND AND PURPOSE

The purpose of this rule is to clarify the requirements for automatic sprinkler systems in elevator machine rooms, control rooms, hoistways and pits. Seattle codes only require elevator machine rooms to be protected by sprinklers when required by the building official. The ASME elevator rules, adopted in Chapter 30 of the Seattle Building Code, prohibit automatic sprinklers in elevator machine rooms unless they are provided with automatic power disconnect devices also known as shunt trips. However, automatic power disconnect devices may cause serious problems for firefighters.

This Rule identifies the requirements of the Department of Planning and Development (DPD) and Seattle Fire Department relating to sprinklers, fire alarms, and controls for these spaces.

NOTE: Seattle's rule is different than Washington State's rules. RULE

This rule applies to buildings protected throughout with an automatic sprinkler system.

- ALL BUILDINGS. All sprinklered buildings are required to comply with Section 1. 1.
- alarm.
- 1.2. a fire alarm.
- machine room, control room and secondary sheave area provided with a detector.
- BUILDINGS WITH ELEVATORS USING COMBUSTIBLE SUSPENSION MEANS. Sprinklered 2. buildings with combustible suspension means shall comply with Section 2.
- 2.1 temperature classification.
- 2.2 Cords.

KING COUNTY COURTHOUSE Ordinance 18189 | Project No. 1124472 Proviso P5 Response



22 July 2016

1.1. Smoke detectors, (not heat detectors), shall be installed at each elevator lobby or floor level served by the elevator, and in each elevator machine room and control room in accordance with NFPA 72. Upon activation, these detectors shall initiate Phase I recall and activate a fire

If the elevator driving machine is located at the top of the hoistway or located in the elevator pit area, 135 degree fixed temperature heat detector(s) shall be located within 18 inches of the motor and sprinkler head(s). The heat detector(s) shall initiate Phase I recall and activate

1.3. In buildings having a fire alarm system, the detectors shall report to the fire alarm panel as a separate zone (or initiating device identifier for addressable fire alarm systems) for each

1.4. In buildings without a fire alarm system, the detectors shall initiate a audible and visual alarm located at the recall floor near the entrance to the elevators. The alarm shall have a sign with 1-inch letters in high contrast with the background stating, "ELEVATOR FIRE ALARM".

Sprinklers shall be installed at the top and bottom of elevator hoistways where the suspension means are of combustible material such as non-circular elastomeric-coated or polyurethanecoated steel belts. Sprinklers at the top of elevator hoistways shall be of an intermediate

The sprinklers in the elevator hoistway are not required if the suspension means provide at least an FT-1 rating when tested to the vertical burn test requirements of UL 62, Flexible Cords and Cables, and UL 1581, Reference Standard for Electrical Wires, Cables, and Flexible





DPD Director's Rule X-2014 SFD Administrative Rule (Continued)

- 3. REQUIREMENTS FOR SPRINKLERED MACHINE ROOMS AND CONTROL ROOMS. Buildings with sprinklered machine rooms or control rooms are required to comply with Section 3.
- A sprinkler supply line to each elevator machine room and control room shall be provided. 3.1 An approved, manually-operated valve with an integral switch shall be installed on the sprinkler supply line for each elevator machine room. The switch shall be connected to the elevator power disconnect device. The valve shall be easily accessible and located outside of and next to the machine room door not higher than 6 feet above the floor. The valve shall be normally closed. Opening the valve shall shut off power to the elevators and charge the sprinkler lines with water. The power disconnect control device shall remove power from the elevator before water begins to flow in the sprinkler system.
- 3.2 The sprinkler valve shall be permanently labeled in letters at least 1 inch in size in high contrast with the background, "ELEVATOR POWER DISCONNECT AND SPRINKLER ACTIVATION". The label shall specify which elevators are controlled by the switch.
- When the elevator machine room, control room or the associated sprinkler control valve 3.3 and associated piping may be exposed to freezing conditions, the sprinkler control valve shall be installed in an approved location that is readily visible and accessible, not higher than 6 feet above the floor, and on the path of travel to the machine room or control room door.
- 3.4 Elevator power disconnect devices shall comply with items 3.4.1 through 3.4.4.
- 3.4.1 A shunt trip-type circuit breaker or other approved control device that will remove power to the elevator controller, shall be installed in each elevator machine room and control room. In machine rooms and control rooms containing controllers for more than one elevator, the disconnect device shall disconnect power to all elevators controlled from that room, either by a master disconnect or by a disconnect for each elevator.

Note: Ground-fault circuit breakers have not been tested and approved for this purpose and are not acceptable.

- 3.4.2 Electrical power for the shunt trip control shall be a dedicated circuit(s) installed in compliance with the Seattle Electrical Code, article 620.51(E). When the elevator(s) is powered from a standby power source, the electrical power for the shunt trip control shall be powered from the same source.
- 3.4.3 Operation of elevator power disconnect circuits shall not interrupt power to the elevator emergency lighting, machine room, control room, or machinery space lighting, fire alarm system, or communications.

DPD Director's Rule X-2014 SFD Administrative Rule (Continued)

3.4.4 An illuminated visual device must be installed in the machine room adjacent to each with NFPA 72.

NOTE: Manually opening the elevator disconnects shall not interrupt or cause a loss of voltage to the shunt trip control circuits.

- 3.5. The sprinkler system shall comply with Sections 3.5.1 through 3.5.8.
- to the closed position. The drain shall be located at the lowest point between the valve and of the hoistway and in elevator pits.
- 3.5.2. All sprinkler risers and returns shall be located outside of the machine room, control room and hoistway.
- Code for Elevators and Escalators.
- 3.5.4. Branch lines in machine rooms or control rooms shall supply sprinklers in these spaces only.
- 3.5.5 Sidewall spray sprinklers shall be installed at the bottom of each elevator hoistway that (0.61 m) above the floor of the pit.
- 3.5.6 Automatic sprinklers shall not be located on the car entrance side of pits or interfere with pit access.
- 3.5.7 A drain valve and plug shall be provided at the lowest point of the automatic sprinkler piping in the pit and shall be installed to avoid mechanical damage.
- 3.5.8 Sprinkler piping shall:
 - enter the shaft at the floor level of the bottom landing,
 - be wall mounted,
 - fit tight against the wall, and ٠

have proper clearance to the car and counterweights. In walk-in pits, sprinkler piping may enter the pit in an approved manner other than the floor level of the car's lowest landing.







contains combustible hydraulic fluids. The sprinkler shall be located not more than 2 feet

3.5.3. Sprinklers are not required at the top of noncombustible or fire-resistance-rated hoistways of elevators whose car enclosure materials meet the requirements of ASME A17.1, Safety

the sprinkler head. A separate drain system shall be required for sprinklers located at the top

3.5.1. An accessible valve or other approved drain system shall be provided outside of the machine room or control room to drain the sprinkler system when the control valve has been returned

elevator's disconnect to indicate that power is available to the shunt trip activation mechanism. In addition, control circuits to shut down elevator power shall be monitored for the presence of operating voltage. Loss of voltage to the control circuit for the disconnecting means shall cause a supervisory signal to be indicated at the fire alarm system control unit in accordance

DPD Director's Rule X-2014 SFD Administrative Rule (Continued)

4. REQUIREMENTS FOR UN-SPRINKLERED MACHINE ROOMS AND CONTROL ROOMS. Sprinklered buildings with un-sprinklered machine rooms or control rooms are required to comply with Section 4.

Automatic fire sprinklers are not required in elevator machine rooms, control rooms, or hoistways of traction elevators where all of the following conditions are met:

- 4.1 The machine room, control room, or hoistway is dedicated to elevator equipment only.
- 4.2 The machine room, control room, or hoistway is protected by smoke detectors, or other automatic fire detection installed in accordance with NFPA 72.
- 4.3 The machine room, control room, or hoistway is separated from the remainder of the building by walls and floor/ceiling or roof/ceiling assemblies having a fire resistance rating of not less than that specified by the Seattle Building Code.
- 4.4 No materials unrelated to elevator equipment are permitted to be stored in the machine room, control room, or hoistway.
- 4.5 The elevator machinery is not of the hydraulic type that uses combustible hydraulic fluids.









View of label identifying asbestos pipe insulation. CDG photo, May 24, 2016.



View of labels identifying asbestos pipe insulation. CDG photo, March 18, 2016.

HAZARDOUS MATERIALS ABATEMENT:

The first widespread use of asbestos in construction materials started in 1858, when the H.W. Johns Manufacturing Company in New York began using asbestos in a new, fireproof composite roofing material. The founder of the company, Henry Ward Johns, died forty years later from a lung disease believed to be asbestosis. The H.W. Johns Company merged with the Manville Covering Company in 1901, creating the largest manufacturing company in the United States to use asbestos. Considered a miracle material, the naturally-occurring mineral was used extensively in virtually every type of construction material, including exterior sheathing materials, roofing products, insulation for boilers, pipes, wiring, and walls, and fire-retardant coatings. Asbestos was also used in asphalts, plaster, caulking, glazing putty, and mastic adhesives.

Even though the dangers of asbestos exposure were known to medicine as early as the late-1890s, construction materials containing asbestos were not banned completely in the United States until the late-1970s. The King County Courthouse was originally constructed in 1914-1916, expanded in 1929-1931, and extensively remodeled in the 1960s. Therefore, even though a substantial amount of asbestos-containing hazardous materials have already been removed from the building, asbestos-containing materials are likely still present in the building. Asbestos is typically found in pipe insulation and vinyl tile mastics, though there may be other locations in the building where asbestos-containing materials are still extant.

In 1977, lead paint was banned in the United States for use in residential and public buildings. Due to the age of the King County Courthouse, lead-based paints are present in the building.

Existing hazardous materials must be abated before construction takes place on the exterior or interior of the building. The hazardous material abatement procedures and disposal methods shall be in accordance with all applicable local, state, and Federal regulations. The King County Facilities Management Division conducts hazardous material abatement as needed on a project to project basis, and maintains a dedicated team of employees trained and properly equipped to abate hazardous materials.

The cost estimates prepared for this pre-design report include estimates for the comprehensive abatement of hazardous materials that would take place prior to the start of demolition and construction activities.

KING COUNTY COURTHOUSE Ordinance 18189 | Project No. 1124472 Proviso P5 Response





ENERGY REVIEW

The King County Facilities Management Division (KCFMD) Operations Unit prepared a report on the energy efficiency of the King County Courthouse on March 30, 2015. This report was used as the basis for the information presented in this chapter. Their report has been supplemented with recent utility consumption and cost data provided by KCFMD. Additional information on potential system upgrade projects to reduce water usage has also been included from the domestic water supply replacement project schematic design report (FSi Consulting Engineers, March 18, 2015).

Needs/Problems

The King County Courthouse is one of the County's largest and least energy-efficient facilities. This combination of factors makes the building expensive to operate. 2014 total resource costs. including electricity, natural gas, water, and sewer, were approximately \$1,200,000. As of June 2016, the total utility costs for the past year were \$963,532.

Although the total cost of the proposed comprehensive effort to upgrade the building systems is too great to be considered cost effective in terms of potential resource savings, there are potential opportunities to collaborate with other entities and greatly increase the efficiency of the facility through this larger revitalization effort. Here are the primary potential partners that have been identified by KCFMD so far:

- Federal Government, such as the U.S. Department of Energy and potentially other agencies. •
- Utility service providers, such as Seattle City Light (SCL), Puget Sound Energy (PSE), and Seattle • Public Utilities (SPU) can provide substantial incentives for energy efficiency upgrades as well as potential incentives for projects to increase water efficiency.
- Possible private sector partners.

Goals/Objectives

There are several primary goals for collaboration, including:

- Technical assistance during project scoping and design phase
- Project financing assistance, including:
- 0 Grants and incentives
- Low cost financing 0
- Performance contracting 0
- Proactive media engagement to highlight the community and environmental benefits of the renovation project.

Resources

0

- - February 5, 2015 and received a response that support is available.
 - 0 occurred.
- Local utility service provider conservation incentives: ۲
 - 0 was \$670.126.
 - chapter.
 - 0 for the past year was \$125,424.



U.S. Department of Energy (DOE) Office of Energy Efficiency and Renewable Energy

King County submitted a letter of request to the DOE for technical assistance on

KCFMD is waiting for DOE to set-up meeting to identify existing tools, assess resources, and determine next steps. As of the date of this report, this meeting has not yet

Seattle City Light (SCL) provides electricity to the facility. Electricity is used for lighting, HVAC, and plug loads, and is also a lesser heating fuel. Electricity expenditures totaled approximately \$705,000 in 2014. As of June 2016, the electricity cost for the past year

Seattle City Light will provide conservation incentives for electric efficiency opportunities. Additional information on SCL incentives is provided later in this

Puget Sound Energy (PSE) provides natural gas to the King County Courthouse. Natural gas is the primary heating fuel at the facility. Natural gas expenditures at the facility totaled approximately \$204,000 in 2014. As of June 2016, the natural gas cost

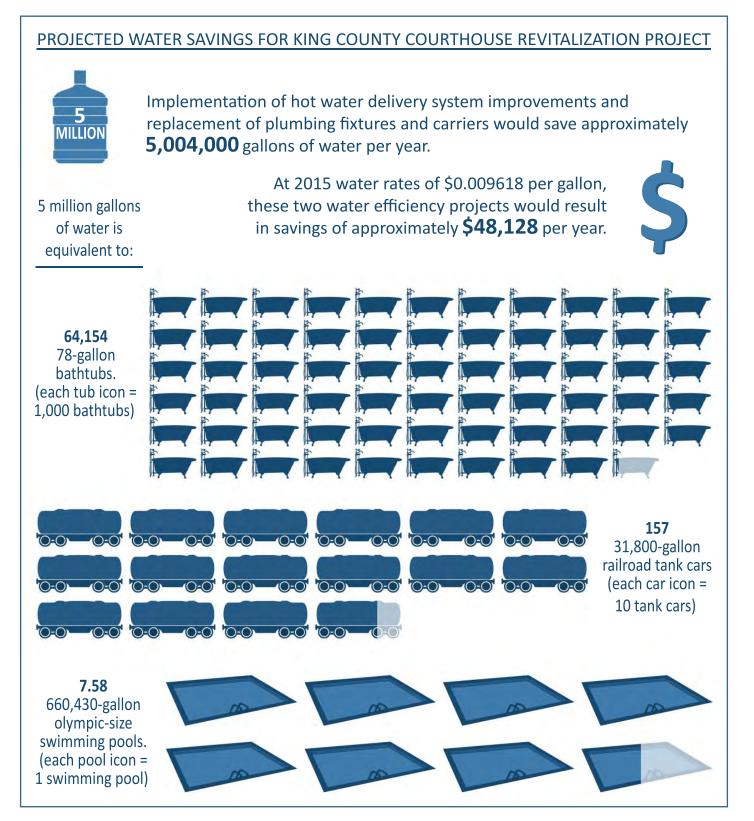
PSE will provide conservation incentives for natural gas efficiency opportunities. Additional information on PSE incentives is provided later in this chapter.

Seattle Public Utilities (SPU) provides water and sewer service to the King County Courthouse. As of June 2016, the water cost for the past year was \$64,278, and the sewer cost for the past year was \$103,703. The domestic water supply replacement project schematic design report (FSi Consulting Engineers, March 18, 2015) included recommended improvements to the hot water delivery system that would save an estimated 104,000 gallons of water that is currently wasted by users waiting for hot water. Their project report also included the estimated water savings that could be achieved by replacing the old plumbing fixtures throughout the building with new lowflow fixtures and replacing the fixture carriers. Replacing the plumbing fixtures and carriers would result in approximately 4.9 million gallons of yearly water savings. At 2015 water rates of \$0.009618 per gallon, these two water efficiency projects would result in an annual savings of approximately \$48,128 per year. Additional information on SPU incentives for water use efficiency upgrades is provided later in this chapter.



SECTION 2.10: ENERGY EFFICIENCY AND UTILITY INCENTIVES

Water Savings Diagram



KING COUNTY COURTHOUSE Ordinance 18189 | Project No. 1124472 Proviso P5 Response



Technical Analysis

Creating a resource efficiency budget for the King County Courthouse revitalization project:

An initial assessment of savings concludes the following:

- Using the U.S. Environmental Protection Agency's (EPA) Portfolio Manager and Target Finder applications, in order to achieve an EnergyStar score of 90 for the facility type in our region, King County would need to obtain 37% annual energy savings.
 - For estimating purposes, KCFMD estimated attaining 30% savings on annual water and 0 sewer costs.
 - Using these parameters and the 2014 resource costs for the King County Courthouse, 0 the savings would be worth approximately \$408,000 annually.
 - Using a 5% utility inflation rate and 7.15% nominal discount rate, KCFMD estimated the 0 annual savings would be worth approximately \$8,650,000 over a 30 year measure life.

Conclusion

- The value of achieving an EnergyStar score of 90 through our Courthouse remodel, and a corresponding 37% reduction in energy use and 30% reduction in water use, is approximately \$8.650.000.
 - Based on this savings estimate, Seattle City Light could provide an estimated \$675,000 0 conservation grant incentive for electric savings, using 2015 incentive rates.
 - Based on this savings estimate, Puget Sound Energy could provide an estimated 0 \$500,000 conservation grant incentive for natural gas savings, using 2015 incentive rates.
 - Based on this savings estimate, Seattle Public Utilities could likely provide an incentive 0 for water conservation, but their funding is much more limited. KCFMD Operations Unit did not include estimates for these incentives in their March 30, 2015 report.
- Alternate Analysis: If the County is extremely aggressive about conservation and is able . to achieve a 70% energy and water/sewer savings, the corresponding annual savings would be approximately \$840,000. The present value of this reduction using the above metrics would be approximately \$17,750,000.
 - This would place the EUI (annual energy intensity measured in kBtu/SF) of the redesigned facility at only 27 kBtu/SF, which would give the facility and energy star score of 100 and make the facility the County's most efficient. The 2013 EUI of the King County Courthouse and other governmental buildings in Seattle is given in the table below for comparison purposes.
 - Obtaining this level of efficiency may be cost prohibitive and exceed the present value 0 of the savings.

22 July 2016



SECTION 2.10: ENERGY EFFICIENCY AND UTILITY INCENTIVES

KCCH Energy Use and Cost Data - 2013

King County Courthouse (KCCH) Floor Area	537,150 SF						
2013 Energy Use Intensity (EUI)							
Site EUI (kBTU/SF) Note							
King County Courthouse (KCCH)	115	Some 24/7 operation and significant maintenance and equipment problems					
		Based on 2003 commercial building stock and not adjusted for climate zone.					
EPA/CBECS Benchmark	93	National median usage data, so this is a high benchmark.					
Jackson Federal Building	47	1970s construction with recent retrofits.					
Seattle Courthouse	49	New construction. Some stack effect issues. Ongoing commissioning efforts					
U.S. Court of Appeals - Nakamura Building	37	Partially unoccupied so not a good comparison. FYI only					

KCCH Cost Data and Savings Estimates					
2013 Total Energy Cost	\$	987,175			
2013 Total Cost per Square Foot	\$	1.84			
% Deviation from benchmark		19%			
% Deviation from similar Seattle facility		57%			
Estimated \$ Savings - Reduce to Benchmark	\$	188,851			
Estimated \$ Savings - Reduce to Similar Regional Facility	\$	566,553			

LOCAL UTILITY ECONOMIC INCENTIVES SUMMARY

Using the Environmental Protection Agency's Portfolio Manager and Target Finder applications could help the County achieve an Energy Star score of 90 for this facility. Achieving this score would help in obtaining utility grants from the utility providers below.

Seattle City Light

Conservation Services/Incentives for Medium to Large Commercial and Industrial Customers Seattle City Light (SCL) offers a variety of energy efficiency financial incentives and technical assistance that could potentially be utilized for the King County Courthouse revitalization project. SCL has project funding calculator tools for lighting and HVAC projects on their website. The SCL website also has sample standard lighting specifications. Based on 2015 incentive rates, and an Energy Star score of 90, SCL could provide a \$675,000 conservation grant for electric savings. Additional information is online: http://www.seattle.gov/light/Conserve/business/cv4_ess.asp.

Puget Sound Energy

Natural gas-efficiency incentives for municipalities and government buildings Puget Sound Energy (PSE) offers several financial incentive programs for energy efficiency upgrades to local government buildings. These incentives include building tune-up programs, resource conservation management, custom retrofit grants, and incentives for energy-efficient new construction projects. Using 2015 incentive rates, and an Energy Star score of 90, PSE could provide a \$500,000 conservation grant for natural gas savings. More information on PSE energyefficiency programs can be found at: https://pse.com/savingsandenergycenter/ForCommunities/ Pages/Energy-Efficiency-for-Communities.aspx.

Seattle Public Utilities Water Conservation Incentives

Funding is more limited than the programs offered by Seattle City Light and Puget Sound Energy, but it is possible that Seattle Public Utilities could provide an incentive for upgrades that conserve water. For more information on Seattle Public Utility rebate programs for commercial, industrial, and institutional customers can be found at: http://savingwater.org/Rebates/index.htm.

KING COUNTY COURTHOUSE Ordinance 18189 | Project No. 1124472 Proviso P5 Response





SECTION 2.11: SEATTLE CITY LIGHT - REBATES AND INCENTIVES



If it saves electricity, it's likely we can help pay for it.

Seattle City Light offers rebates to help customers save energy. Conserving electricity is the most cost-effective way to meet our future energy needs.

Rebates for business customers

Seattle City Light can help pay for virtually any retrofit or new equipment purchase that will consistently save electricity. We offer two types of rebates to medium and large commercial customers:

- Custom rebates: Pay up to 70% of project cost based on projected kilowatt-hour (kWh) savings in the first year following installation.
- · Simple rebates: Offered for the purchase of qualified energy-saving equipment.

Free facility energy surveys and technical advice

Business customers are eligible for free site assessments to help identify electricity-saving measures and cut operating costs. We've helped hundreds of companies increase efficiency and save money. We'd like to improve your bottom line, too!

seattle.gov/saveenergy

ENERGY SAVINGS FOR BUSINESS CUSTOMERS

KING COUNTY COURTHOUSE Ordinance 18189 | Project No. 1124472 Proviso P5 Response



Cut your electric bills and reduce operating costs with help from Seattle City Light.

Simple Rebates are available to business customers for common measures — and we can work with you on custom rebates that provide kWh savings.

Even after energy savings have paid back the cost of the upgrade, you'll continue to enjoy a reduction in energy and maintenance costs over the life of the technology. Adopting multiple conservation approaches has helped many customers significantly cut their electric bills.

CUSTOM REBATES

Custom rebates are based on your specific projected energy savings, paying up to 70% of project costs. To qualify for rebates, you must obtain project approval from Seattle City Light prior to purchase or installation of equipmen or materials.

How to apply for Seattle City Light rebates

- Call (206) 684-3800.
- 2 Work with a Seattle City Light energy analyst to evaluate your project and estimate your rebate and energy savings.
- 3 Sign a contract with Seattle City Light.
- Proceed with installation and contact Seattle City Light for final verification when work is complete.



22 July 2016

rgy	
r	
t	

Lighting upgrades

Indoor and outdoor commercial lighting

- Replace T12 linear fluorescent lighting with T8, T5 or light-emitting diode (LED) lighting.
- Replace incandescent lighting with LEDs or other efficient lighting.
- Replace metal halide or sodium lamps and fixtures with efficient fluorescent, induction or LED options.
- Replace incandescent or fluorescent exit signs with LED exit signs.
- · Upgrade to energy-efficient exterior and advertising signage lighting.

Lighting controls

- Add wall- or ceiling-mounted occupancy sensors to turn off lights when spaces are unoccupied.
- Add occupancy sensors for bi-level lighting in infrequently occupied areas, such as stairways, garages, warehouses and restrooms.
- Add daylighting controls that adjust interior lighting according to need.
- Install a central lighting control system.

Building envelope improvements

- Add insulation to reduce heat loss; add weather stripping to reduce air leaks.
- Install high-efficiency windows.
- · Upgrade existing windows with reflective films to reduce air conditioning loads.
- · Add exterior shading to windows.

Data center and IT efficiency improvements

Optimize airflow to reduce cooling energy use in your data center.





- Upgrade to high efficiency Uninterruptible Power Supply (UPS) systems.
- Add power management software to networked computers.
- Switch from single-user to multi-user central processing units (CPUs).

Heating, ventilation and air conditioning (HVAC) improvements

- Update HVAC systems with occupancy sensors to reduce ventilation and adjust room temperatures when rooms are not occupied.
- Install a central HVAC control system.
- Replace single-zone rooftop air conditioners and strip heat with rooftop heat pumps.
- Replace electric baseboard or wall heaters with ductless heat pumps.
- Add variable-speed drives and controls to fans and pumps.
- · Upgrade to energy-efficient chillers.

Grocery and refrigeration upgrades

- Replace air-cooled condensers with evaporativecooled models.
- Add night covers and strip curtains to walk-in refrigeration units.
- Add a heat-recovery system to capture and use waste heat from refrigeration.
- · Adopt anti-sweat heater controls.
- Replace fluorescent lighting in refrigerated and freezer cases with LED case lighting.

Air compressors

- Replace standard rotary-screw air compressors with variable-speed drive (VSD) compressors.
- · Convert compressor loads to direct drive.
- · Adopt on-demand baghouse controls.
- Adopt high-efficiency dryers.

Fans, pumps and motors

- Add variable-speed drives to fans and pumps.
- Adopt NEMA premium-efficiency motors.

Industrial heat control technologies

- Adopt cooling tower controls.
- Adopt heat control systems.
- Develop waste-heat recovery systems.

KING COUNTY COURTHOUSE Ordinance 18189 | Project No. 1124472

Proviso P5 Response



Call us at (206) 684-3800 to consult with an energy analyst about rebates for your business.

SIMPLE REBATES

Simple rebates offer flat per-unit funding to offset the purchase cost of qualified energy-saving equipment.

Commercial kitchen equipment

Rebates are available from participating vendors at point-of-purchase for the following equipment:

- Convection ovens and combi-ovens.
- · Ice makers.

New construction

For new commercial construction, simple rebates are available for installing:

- Bi-level stairway lighting.
- Lighting controlled by occupancy sensors where not required by code.



Call us at (206) 684-3800 to consult with an er

Seattle City Light: your energy conservation partner

Help from experienced energy analysts

Seattle City Light energy analysts are available to conduct free energy surveys and offer technical advice. Your analyst will conduct a thorough inspection of your facility to point out areas where energy inefficiencies exist, calculate your potential savings and identify projects that qualify for rebates.

Rebates available for all business sizes

Medium and large businesses

Seattle City Light business, institutional and industrial customers on the Medium General, Large General or High-Demand Rate Schedules are eligible for rebates for virtually any project that can be demonstrated to consistently save energy.

Small businesses

Small business customers — those on Rate Schedules starting with "ES" (for example, ESMC or ESMS) that are not part of a chain, campus or institution — are eligible for rebates for selected upgrade projects.

To confirm your rate schedule and learn about rebates available to your business, call (206) 684-3800.

Why we pay rebates for energy conservation

Seattle City Light offers rebates to help customers save energy because it is the most cost-effective way to meet our future electricity needs. When customers reduce their electricity use, it helps us conserve our hydro resources and avoid the expense of building new power plants or buying electricity on the open market.

Are you looking to go carbon neutral or be LEED certified?

Seattle City Light offers Renewable Energy Credits (RECs) through our Green Up programming that allows businesses to offset their carbon emissions. Green Up RECs can also be used to meet sustainability and green building (LEEDTM) goals. www.seattle.gov/greenup

You must obtain project approval from Seattle City Light prior to purchase or installation of equipment or materials in order to qualify for rebates. This program may change without notice and is subject to the availability of funds. Printed on recycled paper made from 10% post-consumer waste fiber. SLD CIO 061814

Seattle City Light 700 5th Avenue, Suite 3200 MS901-480 P.O. Box 34023 Seattle, WA 98124-4023 (206) 684-3800

22 July 2016

nergy analyst about rebates for your business.



Our mission

Seattle City Light is dedicated to exceeding our customers' expectations in producing and delivering environmentally responsible, safe, low-cost, and reliable power.

Reduce your carbon footprint

Seattle City Light is a national leader in protecting the environment and has been carbon neutral since 2005. Seattle residents and businesses are joining in efforts to help reduce the negative impacts of climate change and Seattle City Light can help.





SECTION 2.11: SEATTLE CITY LIGHT - REBATES AND INCENTIVES

Seattle City Light

SEATTLE CITY LIGHT 2015 ENERGY CONSERVATION INCENTIVES MEDIUM AND LARGE COMMERCIAL AND MULTIFAMILY BUILDINGS

CONSERVATION ACTION	INCENTIVE (¢/kWh)	MEASURE NOTES
LIGHTING		
Card Key Hotel Room Control	23¢*	
Central Lighting Controls	23¢	
Daylighting Controls	23¢	
Occupancy Sensors (Wall/Ceiling Mount)	\$30/\$90	
Fixture-mounted Occupancy Sensor Retrofits	23¢	
Fixture Removals	11¢	
Fluorescent Lighting, Hard Wired	23¢	
High Intensity Discharge (HID), Hard Wired	23¢	
Ceramic Metal Halide (CMH) Lamp-Only	7¢	
LED Hard-Wired Upgrades	23¢*	Exception: Hardwired exit signs receive 17¢/kWh
LED Lamp-Only Upgrades	17¢	
T8 or T5 Lamp Removals	2¢	
T8 or T5 Lo-watt Lamps	7¢	

Definitions: A "Lamp-Only" upgrade can be reversed by replacing the lamps. A "Hard-Wired" upgrade, whether a new fixture or a kit or a ballast change, cannot be reversed by simply replacing the lamps.

*Asterisked measures receive 10% more funding under a Demonstration Technology Bonus. That bonus expires 12/31/2015 for the LED Hardwired upgrades.

Lighting projects that replace all inefficient lighting in a building are eligible for 15% more funding under The Works! program, or 30% more funding if they also beat the 2012 Seattle Commercial Energy Code by 10% on the interior LPA. The Works! is not available for MF Common Area Lighting.

HVAC (HEATING, VENTILATION AND AIR CONDITIONING	G)	
HVAC Controls	23¢	
Chillers—Water Cooled	27¢/34¢	27¢ for ALL except 34¢ for centrifugal (not exposed)
Chillers—Air Cooled	27¢	
Cooling Towers	27¢	
Air-to-air heat pumps	23¢	
Hydronic heat pumps	27¢	
Packaged Terminal Air Conditioners (PTAC)	23¢	
Packaged Terminal Heat Pumps (PTHP)	23¢	
Variable Refrigerant Flow Heat Pumps	24¢	
Economizers	23¢	Includes water-side or air-side economizers
Air Conditioners	23¢	
DATA CENTER AND IT EQUIPMENT		
Efficient Uninterruptible Power Supply (UPS) Systems	12¢/23¢	23¢ for new UPS. 12¢ for firmware upgrade offering a high efficiency mode.
Network PC Power Management	\$3/\$8	\$3/Mobile Workstation; \$8/PC
Server Virtualization	\$150	\$150 for each server removed; Max. 100
Thin Client Conversion	\$25	Per PC converted to thin client
Custom IT Equipment/Software—Plug loads	7¢	Energy savings from custom projects where software or hardware deployments save energy in IT equipment

Incentive amount = cents-per-kWh times estimated annual kWh savings, or 70% of cost, whichever is less. Payback no less than ½ year. Contact the Seattle City Light Energy Advisors at 206 684-3800 for more information.							
Economizers and direct evaporative cooling	23¢						
CRAC unit fan variable speed drives and controls	20¢-23¢						
Air Flow Management	6¢-20¢	Dependent on technology used. Includes separation of hot and cold aisles using strip curtains, blanking panels, chimneys, and/or cabinets					

22 July 2016

CONSERVATION ACTION	INCENTIVE*	MEASURE NOTES
GROCERY STORES		
There is a wide range of measures covered under this	program. The following	; is a sample.
Case Lighting	\$5-\$34	Per linear foot for delamping, or T8 to LED
Case Lighting Motion Sensors	\$2	Per linear foot
Ductless Heat Pumps	\$250	Per project
Efficient Unitary Conditioning Equipment	\$250-\$1,500	Per unit
Electronically Commutated Motor (ECM)	\$55-\$140	Per motor, replacing shaded pole
Gaskets	\$30-\$70	Per linear foot, low to medium temp reach-in and walk-in
Refrigerated Case Upgrades	\$30-\$450	
Refrigeration Controls	varies	Anti-sweat, evaporator fan, floating head
Strip Curtains for Walk-in Boxes	\$9	Per sq ft of doorway
VFD for Condensers	\$225	Per hp
		cer Program, with Seattle City Light Funding. Call 1-800-230-9420 to partici- ebates. "BPA Forms" are used in the SCL service territory.
COMMERCIAL KITCHEN REBATES		
Dealer Handling Rebate	\$30	If rebate amount is subtracted by dealer from price, dealer receives rebate plus \$30
Electric Convention Ovens	\$300	
Electric Combination Ovens	\$1,000	
Ice Machines—100-500 lbs of ice per day	\$100	
Ice Machines—over 500 lbs of ice per day	\$300	
See the Seattle City Light Commercial Kitchen Rebate w	ebsite for instructions.	
MISCELLANEOUS		
Air Compressors	27¢	
Efficient Transformers	27¢	
Process Loads—For Industrial Customers	27¢	Assumes 15+ year equipment life
Variable Frequency Drives (VFD/VSD)	27¢	
MULTIFAMILY WEATHERIZATION		
Replace single pane window with double pane window	\$5 per square foot	
Replace aluminum frame, double pane window with double pane window	\$3 per square foot	
Upgrade existing wall, attic, or floor insulation.	->	Funding = 50% of the cost, up to \$1 per square foot.
To receive funding for the above weatherization measure	es, the spaces must be	electrically heated and the customer must replace all windows serving the

living units unless some windows already have U-values of 0.30 or less. The facility must have at least five living units to be eligible. For multi-family New Construction, please contact an Energy Advisor at 206-684-3800.

Incentives cover up to 100% of the incremental costs on new construction projects. For existing buildings, combined rebates from all utilities may not exceed 70% of project costs. Incentives do not apply to projects with a pay-back period of six months or less. Incentives are subject to availability of funds. Funding levels are finalized only when a contract is signed between SCL and the customer, or (Multifamily Weatherization) a coupon is offered to the customer by SCL. Contact the Seattle City Light Energy Advisors, (206) 684-3800 for more information.

KING COUNTY COURTHOUSE

Ordinance 18189 | Project No. 1124472 Proviso P5 Response





CHAPTER 3

Estimated Costs for Possible Projects



KING COUNTY COURTHOUSE Ordinance 18189 | Project No. 1124472 Proviso P5 Response



22 July 2016

166



Renovate Existing

Renovation Summary

Location		GFAA SF	Cost/SF	Total Cost
A KING COUNTY COURTHOUSE		700,888.0	127.09	89,074,338
	ESTIMATED NET COST	700,888	\$127.09	\$89,074,338
MARGINS & ADJUSTMENTS				
Phased construction premium	15.0 %			\$13,361,150
Bonding	1.0 %			\$1,024,355
Estimating Contingency	25.0 %			\$25,864,961
MACC Contingency	5.0 %			\$6,466,241
Specified General Conditions	15.0 %			\$20,368,657
GCCM Fee	3.0 %			\$4,684,791
Negotiated Support Services	4.0 %			\$6,433,780
Preconstruction Services	2.0 %			\$3,345,566
	ESTIMATED TOTAL COST	700,888	\$243.44	\$170,623,839

Renovate Existing

Renovation Items

GFAA: Courthouse GFA

Rates Current At June 2016

A KING COUNTY COURTHOUSE

Description

B1010 Floor Construction

- 99 Install galvanized steel work platforms in plumbing
- 105 Structural steel upgrade at perimeter edge & colun MEP shaft openings
- 117 Infill existing MEP chase/shaft opening
- 118 Firestopping, Xray and coring for new MEP

Floo

B2010 Exterior Walls

- 53 Retain and protect uncovered historic windows
- 55 Fiber mesh strongbacking to existing hollow clay tile of existing exterior walls
- 61 Seismically secure existing masonry veneer to exist superstructure
- 62 Repair damaged terracotta sills
- 63 Repair damaged terracotta lintels & cornice
- 64 Repair damaged terracotta belt courses
- 68 Repoint masonry mortar joints
- 69 Clean existing masonry, granite and terra cotta
- 100 Install new spray foam insulation at exterior walls
- 101 Air Barrier Testing envelope
- 107 New drywall to interior face of exterior wall
- 110 Metal Stud Furring at exterior walls due to fiber met backing

B2020 Exterior Windows

- 65 Replacement of existing historical wood windows
- 67 Repair existing historical metal windows

Exte

B3020 Roof Openings

116 Roof repair for new MEP penetrations

C1010 Partitions

- 75 Fiber mesh reinforcing to existing hollow clay tile pa
- 83 Framing & drywall at new electrical distribution roor
- 97 Install 2hr fire rated shaft liner at east and west ME chases
- 114 GWB framing surround structural steel at new MEP openings



22 July 2016

Unit	Qty	Rate	Total
05	0.504.0	450.00	F07 000
			537,600
LF	2,592.0	105.00	272,160
SF	2,592.0	55.00	142,560
SF	700,888.0	2.75	1,927,442
		\$4.11/SF	\$2,879,762
EA	602.0	50.00	30,100
SF	157,160.0	65.00	10,215,400
05	407 004 0	40.00	4 507 050
SF	127,321.0	12.00	1,527,852
LF	2,232.0	150.00	334,800
LF	6,270.0	150.00	940,500
SF	27,407.0	75.00	2,055,525
SF	127,321.0	5.00	636,605
SF	131,359.0	2.50	328,398
SF	161,343.0	7.50	1,210,073
SF	261,664.0	2.31	604,444
SF	161,344.0	4.85	782,518
SF	161,343.0	4.00	645,372
		¢77 55/85	\$19,311,587
		φ21.33/3F	φ19,311,387
SF	13.219.0	350.00	4,626,650
			3,360,000
	,		\$7,986,650
		,	, , ,
SF	54,755.0	1.00	54,755
		\$0.08/SF	\$54,755
SF	51,233.0	65.00	3,330,145
SF	3,603.0	45.00	162,135
SF	24,480.0	12.50	306,000
05	10.000.0	00.00	207 202
SF	10,368.0	20.00	207,360
		\$5.72/SF	\$4,005,640
			. , ,
	SF LF SF SF SF SF SF SF SF SF SF SF SF SF SF	SF 3,584.0 LF 2,592.0 SF 2,592.0 SF 2,592.0 SF 2,592.0 SF 100,888.0 EA 602.0 SF 157,160.0 SF 127,321.0 LF 2,232.0 LF 2,232.0 SF 127,321.0 SF 131,359.0 SF 161,343.0 SF 161,343.0 SF 161,344.0 SF 161,343.0 SF 161,343.0 SF 13,219.0 SF 4,480.0 SF 54,755.0 SF 51,233.0 SF 3,603.0 SF 3,603.0 SF 3,603.0 SF 3,603.0	SF 3,584.0 150.00 LF 2,592.0 105.00 SF 2,592.0 55.00 SF 700,888.0 2.75 EA 602.0 50.00 SF 157,160.0 65.00 SF 127,321.0 12.00 LF 2,232.0 150.00 SF 127,321.0 150.00 SF 27,407.0 75.00 SF 127,321.0 5.00 SF 127,321.0 5.00 SF 131,359.0 2.50 SF 161,343.0 7.50 SF 161,343.0 7.50 SF 161,343.0 4.00 SF 161,343.0 4.00 SF 161,343.0 4.00 SF 133,219.0 350.00 SF 13,219.0 350.00 SF 54,755.0 1.00 SF 54,755.0 1.00 SF 51,233.0 65.00 <t< td=""></t<>





Renovate Existing

	G COUNTY COURTHOUSE (continued)				it At June 20
Desc	ription	Unit	Qty	Rate	Tota
C102	20 Interior Doors				
84	New electrical room rated access doors, w/ louver & hardware	EA	24.0	1,600.00	38,400
98	Remove and Install new 1-1/2 hr rated access doors at east and west MEP vertical chases	EA	32.0	325.00	10,40
	Interior Doors			\$0.07/SF	\$48,80
C103	0 Fittings				
58	Replace millwork, fittings and fixtures removed to facilitate strongbacking installation	LF	21,443.0	50.00	1,072,15
74	New signage and wayfinding	SF	700,888.0	0.35	245,31
	Fittings			\$1.88/SF	\$1,317,46
C201	0 Stair Construction				
119	New stair handrailing	LF	6,880.0	105.00	722,40
	Stair Construction			\$1.03/SF	\$722,40
C301	0 Wall Finishes				
78	Install new drywall at wall face after strongbacking installation	SF	212,575.0	10.55	2,242,66
86	Retrofit existing historic marble wainscoting for new electrical door access	SF	248.0	250.00	62,00
88	Interior painting new electrical rooms	SF	3,603.0	9.50	34,22
115	Interior Painting - ceiling and walls	SF	700,888.0	5.00	3,504,44
	Wall Finishes			\$8.34/SF	\$5,843,33
C302	20 Floor Finishes				
87	Prep and seal Concrete floor in new electrical rooms	SF	3,603.0	2.50	9,00
123	Install new wall flooring after strongbacking installation	SF	68,264.0	4.00	273,05
	Floor Finishes			\$0.40/SF	\$282,06
C303	0 Ceiling Finishes				
109	Install ceiling finishes for new MEP chases/shafts	SF	11,589.0	9.00	104,30
111	Install drywall ceiling finishes due to exterior wall fiber mesh strong backing	SF	56,200.0	12.00	674,40
122	Install new ceiling after strongbacking installation	SF	68,264.0	5.00	341,32
	Ceiling Finishes			\$1.60/SF	\$1,120,02
D20 1	0 Plumbing Fixtures				
27	Allowance to remove and replace all plumbing fixtures and trim Add fixtures to meet code	SF	700,888.0	2.25	1,576,99
103	Remodel existing restrooms - bring to up to code and ADA requirements	SF	13,840.0	45.00	622,80
	Plumbing Fixtures			\$3.14/SF	\$2,199,79
D202	20 Domestic Water Distribution				
22	Allowance to remove and replace Domestic Hot and Cold Water distribution pipework and insulation	SF	700,888.0	3.25	2,277,88

KING COUNTY COURTHOUSE Ordinance 18189 | Project No. 1124472 Proviso P5 Response



Renovate Existing

Renovation Items

A KING COUNTY COURTHOUSE (continued)

Des	cription	Unit	Qty	Rate	Tot
32	Remove and replace domestic water booster pumps and associated piping	EA	4.0	6,500.00	26,00
42	Allowance to replace all of the buildings soil waste and vent (SWV) system with [N]	SF	700,888.0	5.02	3,518,45
45	Replace domestic water booster package with [N]	EA	2.0	36,700.00	73,40
46	Install [N] Domestic water hot water heaterassumes 50 Gallon	EA	24.0	7,200.00	172,80
	Domestic Water Distribution			\$8.66/SF	\$6,068,54
D20	30 Sanitary Waste				
44	Replace [E] sewage ejectors	EA	2.0	35,975.00	71,95
	Sanitary Waste			\$0.10/SF	\$71,9
D20	90 Other Plumbing Systems				
33	Allowance to hydrostatic pressure test SWV pipework and RWL for integrity	SF	700,888.0	0.18	126,10
	Other Plumbing Systems			\$0.18/SF	\$126,1
D30	20 Heat Generating Systems				
18	Add hydronic system isolation valves at each boiler supply and return	EA	4.0	2,711.00	10,84
	Heat Generating Systems			\$0.02/SF	\$10,8
D30	30 Cooling Generating Systems				
2	Demo, remove and replace [E] Chilled Water Pumps in Basement Central Plants	EA	6.0	60,050.00	360,30
3	Demo, remove and replace [E] Condenser Water and Pony chiller pumps in Basement Central Plants	EA	2.0	64,500.00	129,00
4	Demo, remove and replace [E] Cooling Towers at rooftop zones East and West	EA	2.0	451,000.00	902,0
5	Install drip pan and condensate drain piping at each existing fan coil unitroute to risers from BasementCost is per each unit including pipework component	EA	860.0	1,535.00	1,320,1
7	Allowance to remove and replace [E] 750 Ton chiller condenser variable speed drive	EA	2.0	65,000.00	130,0
8	Allowance to remove and replace [E] 350 Ton pony chiller condenser variable speed drive	EA	1.0	35,000.00	35,0
9	Allowance to remove and replace [E] insulation where damaged or missing	LF	3,000.0	32.00	96,0
	Cooling Generating Systems			\$4.24/SF	\$2,972,4
D30	40 Distribution Systems				
1	Demo, remove and replace [E] Air Handler in Level 12 fan room	EA	4.0	920,000.00	3,680,0
6	Clean, replace sealants and retest all (E) ductworkQuantity is allowancesome ductwork may be inaccessible	Lb	420,533.0	2.25	946,1
	Demo, remove and replace [E] Air Handler in Basement	cfm	50,000.0	6.85	342,5
10	Demo, remove and replace [L] Air Handler in Dasement	CIIII	00,000.0	0.00	

22 July 2016





Renovate Existing

Renovation Items
A KING COUNTY COURTHOUSE (continued)

GFAA: 700,888.0 SF Cost/SF: \$127.09 Rates Current At June 2016

Des	cription	Unit	Qty	Rate	Total
12	Install control damper for pressurization control station at each floor (One per wing)	EA	24.0	21,500.00	516,000
13	Install [N] fire smoke damper in main distribution and return at each floor (One per wing)	EA	48.0	7,860.00	377,280
15	Allowance to provide temporary HVAC service to enable phasing of the project	LS	1.0	262,800.00	262,800
19	Clean, test and rebalance outside air louvers	EA	2.0	1,800.00	3,600
20	Allowance for dual duct/dual fan modifications at AHU's	EA	4.0	44,165.50	176,662
24	Allowance to remove unused [E] ductwork and insulate {E} ductwork in shafts	LS	1.0	194,520.00	194,520
31	Replace OA duct at FCU with new dampered duct and blank off induction unit	EA	860.0	2,065.00	1,775,900
	Distribution Systems			\$11.89/SF	\$8,335,461
D30	50 Terminal & Package Units				
16	Split system air conditioning units for MDF, IDF and elevator machine rooms	EA	27.0	8,500.00	229,500
	Terminal & Package Units			\$0.33/SF	\$229,500
D30	60 Controls & Instrumentations				
17	Update building controls programming and components to full DDC utilizationImplement reprogramming and re sequencing to achieve an integrated building wide sequence of operations Includes replacement of a limited quantity of {E} devices with DDC BACnet compatible components	SF	700,888.0	0.85	595,755
89	Update building controls programming and components to full DDC utilizationImplement reprogramming and re sequencing to achieve an integrated building wide sequence of operations Includes replacement of a limited quantity of {E} devices with DDC BACnet compatible components	SF	3,603.0	4.05	14,592
	Controls & Instrumentations			\$0.87/SF	\$610,347
D30	70 Systems Testing & Balancing				
14	Test and balance HVAC main ducts to accommodate new work and improved air pressurization	SF	700,888.0	0.40	280,355
	Systems Testing & Balancing			\$0.40/SF	\$280,355
D309	90 Other HVAC Systems & Equipment				
21	Perform commissioning of new equipment	Item			54,000
23	Allowance to repair west wing exhaust ductwork	Item			145,000
25	Allowance to replace (E) 12th floor rooftop smoke hatches	EA	15.0	25,120.00	376,800
26	Allowance to replace (E) 4th floor rooftop smoke hatches	EA	40.0	4,700.00	188,000
28	Perform retro-commissioning of all [E] equipment and provide an integrated report	Hr	800.0	225.00	180,000
29	Replace actuators on OA and relief louversQuantity is allowance	EA	64.0	672.00	43,008

Renovate Existing

Renovation Items

A KING COUNTY COURTHOUSE (continued)

Desc	cription	Unit	Qty	Rate	Tota
91	New electrical room Fire Alarm	SF	3,603.0	15.00	54,048
129	Install HVAC diffusers/return grills wall/ceiling for strong backing installation	SF	280,839.0	4.00	1,123,356
	Other HVAC Systems & Equipment			\$3.09/SF	\$2,164,20
D401	l0 Sprinklers				
92	New electrical room HVAC exhaust and MUA	SF	3,603.0	83.00	299,04
	Sprinklers			\$0.43/SF	\$299,04
D409	00 Other Fire Protection Systems				
130	Install fire sprinkles pendants wall/ceiling for strong backing installation	SF	280,839.0	2.50	702,09
	Other Fire Protection Systems			\$1.00/SF	\$702,09
D501	0 Electrical Service & Distribution				
35	Allowance to replace [E] 208v panels and associated transformersincludes intervening feeders	EA	24.0	8,947.58	214,74
36	Allowance to replace [E] Bus ducts with new	LF	340.0	1,876.10	637,87
37	Allowance to relocate feeders and electrical equipment to [N] alternate electrical room	LS	24.0	27,500.00	660,00
38	Provide temporary electrical workarounds and service to enable the new electrical work	EA	24.0	25,000.00	600,00
39	Replace motor control center-assume between 100 and 200 HP	EA	8.0	14,500.00	116,00
40	Allowance to perform survey and relabel all electrical equipment	SF	700,888.0	0.05	35,04
41	Add electrical metering capability to each electrical room	EA	24.0	2,800.00	67,20
43	Provide [N] 500 KW and ATS	LS	1.0	199,100.00	199,10
	Electrical Service & Distribution			\$3.61/SF	\$2,529,96
D502	20 Lighting and Branch Wiring				
34	Allowance to remove and replace fluorescent lighting with new LED lighting and provide occupancy controlAverage cost by program	SF	700,888.0	8.65	6,062,68
90	New electrical room LED lighting and occupancy control	SF	3,603.0	36.00	129,70
102	New electrical LED lighting and occupancy control in MEP chases	EA	56.0	450.00	25,20
	Lighting and Branch Wiring			\$8.87/SF	\$6,217,58
D503	30 Communications & Security				
47	Repair or replace firestopping to conform with ratings of materials at floor and wall penetrations in telecom closet	EA	56.0	630.00	35,28
48	Remove abandoned and unused telecom and security cabling general allowance	SF	700,888.0	0.15	105,13
49	Reconfigure [E] telecom and security cabling to better manage space and efficiencyPer location	EA	56.0	7,200.00	403,20
	Communications & Security			\$0.78/SF	\$543,61

Rider

Bucknall

RLB Levett





SECTION 3.1: REVITALIZATION PROJECT COST ESTIMATES

Renovate Existing

Renovation Items

A KING COUNTY COURTHOUSE (continued)

GFAA: 700,888.0 SF Cost/SF: \$127.09 Rates Current At June 2016

Desc	ription	Unit	Qty	Rate	Total
D509	0 Other Electrical Systems				
128	Install electrical receptacles and light fixtures wall/ceiling for strong backing installation	SF	280,839.0	2.50	702,098
	Other Electrical Systems			\$1.00/SF	\$702,098
E101	-			·	. ,
120	Allowance Kitchen equipment	LS	1.0	150,000.00	150,000
	Commercial Equipment			\$0.21/SF	\$150,000
E109	0 Other Equipment				
73	New bird control devices	LF	5,416.0	16.21	87,793
	Other Equipment			\$0.13/SF	\$87,793
E201	0 Fixed Furnishings				
66	New automated shades to existing windows	SF	47,320.0	15.00	709,800
76	Install millwork, fittings and fixtures removed to facilitate strong backing installation	LF	17,066.0	50.00	853,300
	Fixed Furnishings			\$2.23/SF	\$1,563,100
F201	0 Building Elements Demolition				
50	Remove existing aluminum windows	SF	34,105.0	25.00	852,62
51	Remove existing exterior louvers	EA	38.0	345.00	13,110
52	Remove existing curtain wall	SF	34,105.0	25.00	852,62
54	Remove damaged historic wood windows and infill watertight coverings and insulation	SF	372.0	225.00	83,700
56	Remove interior finishes to facilitate installation of strongbacking	SF	107,215.0	7.50	804,113
60	Remove millwork, fittings and fixtures to facilitate strongbacking installation	LF	21,443.0	25.00	536,07
77	Remove interior finishes to facilitate installation of strongbacking	SF	212,575.0	2.50	531,438
79	Remove millwork, fittings and fixtures to facilitate strongbacking installation	LF	17,066.0	15.00	255,990
95	Demolition of existing abandoned electrical and low voltage systems in plenums, shafts and chases	SF	700,888.0	2.25	1,576,998
96	Demolition of existing abandoned piping and ducts in plenums, shafts and chases	SF	700,888.0	3.50	2,453,108
104	Demo new MEP chase/shaft opening	SF	2,592.0	60.00	155,520
106	Remove exterior wall finish and insulation	SF	161,343.0	1.50	242,01
108	Remove finishes for new MEP chases/shafts	SF	11,589.0	2.50	28,973
112	Remove Ceiling and flooring to access fiber mesh strong backing operation	SF	112,400.0	2.25	252,900
124	Remove electrical receptacles and light fixtures at all wall/ceiling for strong backing installation	SF	280,839.0	1.00	280,839
126	Remove HVAC diffusers/return grills for strong backing installation	SF	68,264.0	3.00	204,792

Renovate Existing

Renovation Items

A KING COUNTY COURTHOUSE (continued)

Desc	ription	Unit	Qty	Rate	Total
127	Remove fire sprinkler heads for strong backing installation	SF	68,264.0	2.00	136,528
	Building Elements Demolition			\$13.21/SF	\$9,261,349
F202	0 Hazardous Components Abatement				
93	Abatement hazardous materials MEP shafts	SF	18,360.0	12.00	220,320
94	Clean MEP shafts	SF	18,360.0	8.46	155,326
	Hazardous Components Abatement			\$0.54/SF	\$375,646
	KING COUNTY COURTHOUSE			\$127.09/SF	\$89,074,338







SECTION 3.1: REVITALIZATION PROJECT COST ESTIMATES

Renovate Existing

Alternate 1 Summary

Location		GFAA SF Cost/SF	Total Cost
D ALTERNATE 1 - REPLACE ALL WINDOWS			3,143,250
	ESTIMATED NET COST		\$3,143,250
MARGINS & ADJUSTMENTS			
Phased construction premium	15.0 %		\$471,488
Bonding	1.0 %		\$36,147
Estimating Contingency	25.0 %		\$912,721
MACC Contingency	5.0 %		\$228,180
Specified General Conditions	15.0 %		\$718,768
GCCM Fee	3.0 %		\$165,317
Negotiated Support Services	4.0 %		\$227,035
Preconstruction Services	2.0 %		\$118,058

ESTIMATED TOTAL COST

Renovate Existing

Alternate 1 Items

D ALTERNATE 1 - REPLACE ALL WINDOWS

Description

GFAA: Courthouse GFA

\$6,020,964

Rates Current At June 2016

B2020 Exterior Windows

71 Replacement existing historical metal windows

ALTERNATE 1 - REI



Rates Current At June 2010	6
----------------------------	---

	Unit	Qty	Rate	Total
	SF	4,191.0	750.00	3,143,250
Exterior Windows				\$3,143,250
EPLACE ALL WINDOWS				\$3,143,250
Didor				
RLB Rider Levett		C		RK
Puckpal	1			

Bucknall

DESIGN GROUP PLLC

GFAA: Courthouse GFA

Rates Current At June 2016

Conceptual Cost Plan

Courthouse Building Site Summary

Location		GFAA SF	Cost/SF	Total Cost
A KING COUNTY COURTHOUSE		1,382,315.0	338.37	467,732,929
	ESTIMATED NET COST	1,382,315	\$338.37	\$467,732,929
MARGINS & ADJUSTMENTS				
Sub Bonding	1.0 %			\$4,677,329
Design Contingency	15.0 %			\$70,861,539
MACC Contingency	5.0 %			\$27,163,590
Specified General Conditions	10.0 %			\$57,043,539
GCCM Fee	3.0 %			\$18,824,368
Bond & GLI	1.5 %			\$9,694,549
Negotiated Support Services	4.0 %			\$26,239,914
Preconstruction Services	1.0 %			\$6,822,378
	ESTIMATED TOTAL COST	1,382,315	\$498.48	\$689,060,135

Conceptual Cost Plan

Courthouse Building Summary

Description		
A1010	Standard Foundations	
A1030	Slab on Grade	
A2010	Basement Excavation	
A2020	Basement Walls	
B1010	Floor Construction	
B1020	Roof Construction	
B2010	Exterior Walls	
B2020	Exterior Windows	
B2030	Exterior Doors	
B3010	Roof Coverings	
C1010	Partitions	
C2010	Stair Construction	
C3010	Wall Finishes	
D1010	Elevators & Lifts	
D1020	Escalators & Moving Walks	
D2010	Plumbing Fixtures	
D2020	Domestic Water Distribution	
D2030	Sanitary Waste	
D2040	Rain Water Drainage	
D2090	Other Plumbing Systems	
D3010	Energy Supply	
D3020	Heat Generating Systems	
D3030	Cooling Generating Systems	
D3040	Distribution Systems	
D3050	Terminal & Package Units	
D3060	Controls & Instrumentations	
D3070	Systems Testing & Balancing	
D3090	Other HVAC Systems & Equipment	
D4010	Sprinklers	
D5010	Electrical Service & Distribution	
D5030	Communications & Security	
E1020	Institutional Equipment	
E1030	Vehicular Equipment	
E1090	Other Equipment	
E2010	Fixed Furnishings	
F2010	Building Elements Demolition	
G2050	Landscaping	



22 July 2016

GFAA: Courthouse GFA Rates Current At June 2016

Cost/SF	King County Courthouse
COSt/SF	King County Courthouse
\$1.98/SF	\$2,739,030
\$0.37/SF	\$509,760
\$6.00/SF	\$8,295,953
\$2.99/SF	\$4,126,236
\$71.46/SF	\$98,779,629
\$33.13/SF	\$45,795,525
\$4.33/SF	\$5,988,670
\$15.60/SF	\$21,559,164
\$0.11/SF	\$154,500
\$0.82/SF	\$1,132,800
\$34.94/SF	\$48,292,612
\$2.13/SF	\$2,950,000
\$15.75/SF	\$21,773,944
\$11.72/SF	\$16,200,000
\$3.26/SF	\$4,500,000
\$2.00/SF	\$2,764,630
\$3.40/SF	\$4,699,871
\$2.65/SF	\$3,663,135
\$1.53/SF	\$2,114,942
\$3.32/SF	\$4,589,285
\$0.80/SF	\$1,105,852
\$6.35/SF	\$8,777,700
\$4.30/SF	\$5,943,954
\$18.50/SF	\$25,572,827
\$0.16/SF	\$221,170
\$5.00/SF	\$6,911,575
\$0.65/SF	\$898,505
\$8.72/SF	\$12,053,787
\$4.84/SF	\$6,690,404
\$37.80/SF	\$52,251,505
\$10.75/SF	\$14,859,886
\$2.45/SF	\$3,380,093
\$0.07/SF	\$90,000
\$0.17/SF	\$237,900
\$12.92/SF	\$17,854,502
\$4.11/SF	\$5,684,680
\$1.52/SF	\$2,100,000





GFAA: Courthouse GFA

Rates Current At June 2016

Conceptual Cost Plan

Courthouse Building Summary

tion	Cost/SF	King County Courthouse
Water Supply	\$0.09/SF	\$130,000
Sanitary Water	\$0.06/SF	\$87,000
Storm Sewer	\$0.84/SF	\$1,167,55
Electrical Distribution	\$0.09/SF	\$120,000
Site Communications & Security	\$0.54/SF	\$740,35
Other Site Electrical Utilities	\$0.16/SF	\$224,00
	ESTIMATED NET COST \$338.37/SF	\$467,732,92
	Sanitary Water Storm Sewer Electrical Distribution Site Communications & Security	Water Supply\$0.09/SFSanitary Water\$0.06/SFStorm Sewer\$0.84/SFElectrical Distribution\$0.09/SFSite Communications & Security\$0.54/SF

Conceptual Cost Plan

Courthouse Building Summary

Description		
A1010	Standard Foundations	
A1030	Slab on Grade	
A2010	Basement Excavation	
A2020	Basement Walls	
B1010	Floor Construction	
B1020	Roof Construction	
B2010	Exterior Walls	
B2020	Exterior Windows	
B2030	Exterior Doors	
B3010	Roof Coverings	
C1010	Partitions	
C2010	Stair Construction	
C3010	Wall Finishes	
D1010	Elevators & Lifts	
D1020	Escalators & Moving Walks	
D2010	Plumbing Fixtures	
D2020	Domestic Water Distribution	
D2030	Sanitary Waste	
D2040	Rain Water Drainage	
D2090	Other Plumbing Systems	
D3010	Energy Supply	
D3020	Heat Generating Systems	
D3030	Cooling Generating Systems	
D3040	Distribution Systems	
D3050	Terminal & Package Units	
D3060	Controls & Instrumentations	
D3070	Systems Testing & Balancing	
D3090	Other HVAC Systems & Equipment	
D4010	Sprinklers	
D5010	Electrical Service & Distribution	
D5030	Communications & Security	
E1020	Institutional Equipment	
E1030	Vehicular Equipment	
E1090	Other Equipment	
E2010	Fixed Furnishings	
F2010	Building Elements Demolition	
G2050	Landscaping	



22 July 2016

GFAA: Courthouse GFA Rates Current At June 2016

Cost/SF	Total
\$1.98/SF	\$2,739,030
\$0.37/SF	\$509,760
\$6.00/SF	\$8,295,953
\$2.99/SF	\$4,126,236
\$71.46/SF	\$98,779,629
\$33.13/SF	\$45,795,525
\$4.33/SF	\$5,988,670
\$15.60/SF	\$21,559,164
\$0.11/SF	\$154,500
\$0.82/SF	\$1,132,800
\$34.94/SF	\$48,292,612
\$2.13/SF	\$2,950,000
\$15.75/SF	\$21,773,944
\$11.72/SF	\$16,200,000
\$3.26/SF	\$4,500,000
\$2.00/SF	\$2,764,630
\$3.40/SF	\$4,699,871
\$2.65/SF	\$3,663,135
\$1.53/SF	\$2,114,942
\$3.32/SF	\$4,589,285
\$0.80/SF	\$1,105,852
\$6.35/SF	\$8,777,700
\$4.30/SF	\$5,943,954
\$18.50/SF	\$25,572,827
\$0.16/SF	\$221,170
\$5.00/SF	\$6,911,575
\$0.65/SF	\$898,505
\$8.72/SF	\$12,053,787
\$4.84/SF	\$6,690,404
\$37.80/SF	\$52,251,505
\$10.75/SF	\$14,859,886
\$2.45/SF	\$3,380,093
\$0.07/SF	\$90,000
\$0.17/SF	\$237,900
\$12.92/SF	\$17,854,502
\$4.11/SF	\$5,684,680
\$1.52/SF	\$2,100,000



Rider

Bucknall

RLB Levett

GFAA: Courthouse GFA

Rates Current At June 2016

Conceptual Cost Plan

Courthouse Building Summary

Descrip	tion	Cost/SF	Total
G3010	Water Supply	\$0.09/SF	\$130,000
G3020	Sanitary Water	\$0.06/SF	\$87,000
G3030	Storm Sewer	\$0.84/SF	\$1,167,550
G4010	Electrical Distribution	\$0.09/SF	\$120,000
G4030	Site Communications & Security	\$0.54/SF	\$740,353
G4090	Other Site Electrical Utilities	\$0.16/SF	\$224,000
		ESTIMATED NET COST \$338.37/SF	\$467,732,929

Conceptual Cost Plan Courthouse Building Site Item

A KING COUNTY COURTHOUSE

Des	cription	Unit	Qty	Rate	Tota
A10 [,]	10 Standard Foundations				
7	Standard strip and pad foundations	SF	56,640.0	20.00	1,132,800
8	Perimeter foundation drainage	LF	951.6	22.00	20,935
9	Sub slab drainage allowance	SF	56,640.0	5.00	283,200
10	Elevator pits	EA	10.0	25,000.00	250,000
11	Mat foundations at elevator & stair cores	CY	855.6	550.00	470,580
12	Mat foundations at perimeter bracing elements	CY	1,057.3	550.00	581,51
	Standard Foundations			\$1.98/SF	\$2,739,030
A10	30 Slab on Grade				
13	Slab on grade	SF	56,640.0	9.00	509,760
	Slab on Grade			\$0.37/SF	\$509,760
A20 ⁻	10 Basement Excavation				
14	Excavate for basement	CY	135,395.8	35.00	4,738,853
15	Shoring to basement excavations	SF	71,142.0	50.00	3,557,100
	Basement Excavation			\$6.00/SF	\$8,295,95
A20	20 Basement Walls				
16	Basement walls formed 1 side, 24" thick	SF	71,142.0	48.00	3,414,816
17	Waterproofing to basement walls	SF	71,142.0	10.00	711,420
	Basement Walls			\$2.99/SF	\$4,126,23
B10 ⁻	10 Floor Construction				
18	Stick pinned insulation to underside of parking level lid	SF	113,280.0	4.00	453,120
19	Steel framed upper floors; unit rate includes decking, topping and columns	SF	1,325,675.0	70.00	92,797,250
20	Allow for curbs, steps, pads, etc.	SF	1,382,315.0	1.50	2,073,472
21	Allow for miscellaneous metals	SF	1,382,315.0	2.50	3,455,787
	Floor Construction			\$71.46/SF	\$98,779,62
B102	20 Roof Construction				
22	Steel framed roofs; unit rate includes decking, topping and columns	SF	56,640.0	60.00	3,398,400
24	Stair and elevator core shear walls	SF	372,600.0	75.00	27,945,000
25	Perimeter shear walls	SF	192,695.0	75.00	14,452,12
	Roof Construction			\$33.13/SF	\$45,795,52
B20 ⁻	10 Exterior Walls				
26	Exterior opaque walls - exterior skin to interior drywall	SF	59,886.7	100.00	5,988,670
	Exterior Walls			\$4.33/SF	\$5,988,67
B20 2	20 Exterior Windows				
27	Exterior curtain wall	SF	179,659.7	120.00	21,559,164
	Exterior Windows			\$15.60/SF	\$21,559,164



22 July 2016

GFAA: 1,382,315.0 SF Cost/SF: \$338.37 Rates Current At June 2016



Rider

Bucknall

RLB Levett

Conceptual Cost Plan

Courthouse Building Site Item

A KING COUNTY COURTHOUSE (continued)

GFAA: 1,382,315.0 SF Cost/SF: \$338.37 Rates Current At June 2016

Description B2030 Exterior Doors	Unit	Qty	Rate	Tot
P2020 Exterior Deore				100
B2030 Exterior Doors				
28 Exterior doors - HM per leaf	EA	10.0	2,000.00	20,00
29 Exterior doors - glazed per leaf	EA	20.0	3,000.00	60,00
30 Door operators - per leaf	EA	10.0	2,500.00	25,00
31 Insulated overhead coiling garage door	SF	360.0	75.00	27,0
32 Insulated overhead coiling loading door	SF	300.0	75.00	22,5
Exterior Doc	ors		\$0.11/SF	\$154,5
B3010 Roof Coverings				
33 Insulated flat roofing	SF	56,640.0	20.00	1,132,8
Roof Coverin	ngs		\$0.82/SF	\$1,132,8
C1010 Partitions				
105 Interior construction - courthouse program	SF	499,444.6	52.50	26,220,8
106 Interior construction - office program	SF	882,870.8	25.00	22,071,7
Partitio	ons		\$34.94/SF	\$48,292,6
C2010 Stair Construction				
BOH circulation & exit stairs - per flight	EA	108.0	25,000.00	2,700,0
35 Grand stairs allowance	EA	1.0	250,000.00	250,0
Stair Constructi	ion		\$2.13/SF	\$2,950,0
C3010 Wall Finishes				
107 Interior finishes - courthouse program	SF	499,444.6	21.50	10,738,0
108 Interior finishes - office program	SF	882,870.8	12.50	11,035,8
Wall Finish	nes		\$15.75/SF	\$21,773,9
D1010 Elevators & Lifts				
36 Service elevator per stop	EA	27.0	100,000.00	2,700,0
37 Passenger elevator per stop	EA	270.0	50,000.00	13,500,0
Elevators & Li	ifts		\$11.72/SF	\$16,200,0
D1020 Escalators & Moving Walks				
38 Escalators per VLF	LF	300.0	15,000.00	4,500,0
Escalators & Moving Wa	lks		\$3.26/SF	\$4,500,0
D2010 Plumbing Fixtures				
47 Plumbing Fixtures Allowance	SF	1,382,315.0	2.00	2,764,6
Plumbing Fixtur	res		\$2.00/SF	\$2,764,6
D2020 Domestic Water Distribution			·	
46 Plumbing Equipment Allowance	SF	1,382,315.0	0.75	1,036,7
-				

Conceptual Cost Plan Courthouse Building Site Item

A KING COUNTY COURTHOUSE (continued)

Des	cription	Unit	Qty	Rate	Total
48	Allowance for Domestic Water Pipework, includes hangers, insulation, valves and accessories	SF	1,382,315.0	2.16	2,985,800
49	Domestic WaterInsulation	SF	1,382,315.0	0.45	622,042
50	Domestic Water Chlorination, includes 5% Subcontractor MU	SF	1,382,315.0	0.04	55,293
	Domestic Water Distribution			\$3.40/SF	\$4,699,871
D20	30 Sanitary Waste				
51	Allowance for SWV Pipe work(CINH) with standard flexible band couplings); Includes fittings, hangers	SF	1,382,315.0	2.65	3,663,135
	Sanitary Waste			\$2.65/SF	\$3,663,135
D204	10 Rain Water Drainage				
52	Rainwater leaders/Storm Pipework	SF	1,382,315.0	1.53	2,114,942
	Rain Water Drainage			\$1.53/SF	\$2,114,942
D20	00 Other Plumbing Systems				
54	Plumbing permit, documentation, commissioning, supervision and indirects	SF	1,382,315.0	1.50	2,073,472
55	Plumbing contractor fee and subcontractor MU	SF	1,382,315.0	1.45	2,004,357
56	Testing	SF	1,382,315.0	0.10	138,231
57	Permits/Manuals/Bonding	SF	1,382,315.0	0.15	207,347
58	UG Fuel Oil Storage and supply	SF	1,382,315.0	0.12	165,878
	Other Plumbing Systems			\$3.32/SF	\$4,589,285
D30	10 Energy Supply				
53	Energy Supplyfuel gas supply allowance	SF	1,382,315.0	0.80	1,105,852
	Energy Supply			\$0.80/SF	\$1,105,852
D30	20 Heat Generating Systems				
64	Allowance for Heat Generating Equipment	SF	1,382,315.0	2.05	2,833,746
65	HVAC HHW Piping Distribution, Central Plant Valves, Distribution Isolation Valves, Insulation and Specialties	SF	1,382,315.0	0.10	138,231



GFAA: 1,382,315.0 SF	Cost/SF: \$338.37
Rates Cu	rrent At June 2016





Conceptual Cost Plan

	IG COUNTY COURTHOUSE (continued)			Rates Curre	ent At June 20
Des	cription	Unit	Qty	Rate	Tota
66	HVAC HHW Pipework, includes hangers, fittings and insulationAllowance	SF	1,382,315.0	4.20	5,805,723
	Heat Generating Systems			\$6.35/SF	\$8,777,70
D30	30 Cooling Generating Systems				
67	HVAC CHW Pipework, includes hangers, fittings and insulationAllowance	SF	1,382,315.0	4.20	5,805,72
68	HVAC CHW Piping Distribution, Central Plant Valves, Distribution Isolation Valves and Specialties	SF	1,382,315.0	0.10	138,23
	Cooling Generating Systems			\$4.30/SF	\$5,943,95
D30	40 Distribution Systems				
69	Allowance for HVAC Equipment	SF	1,382,315.0	9.00	12,440,83
71	Allowance for HVAC Distribution	SF	1,382,315.0	9.50	13,131,99
	Distribution Systems			\$18.50/SF	\$25,572,82
D30	50 Terminal & Package Units				
70	HVAC EquipmentSplit system air conditioners in IDF and elevator machine roomswith remote condenser and refrigerant line set	SF	1,382,315.0	0.16	221,17
	Terminal & Package Units			\$0.16/SF	\$221,17
D30	60 Controls & Instrumentations				
73	DDC Controls - General	SF	1,382,315.0	5.00	6,911,57
	Controls & Instrumentations			\$5.00/SF	\$6,911,57
D30	70 Systems Testing & Balancing				
75	Balancing Testing and Commissioning Includes coordination with the subcontractor	SF	1,382,315.0	0.65	898,50
	Systems Testing & Balancing			\$0.65/SF	\$898,50
D30	90 Other HVAC Systems & Equipment				
59	HVAC Site Supervision	SF	1,382,315.0	0.65	898,50
	HVAC Permit, As Builts and O&MsAllowance	SF	1,382,315.0	0.15	207,34
60					
60 61	HVAC BIM/Autocad/Revit	SF	1,382,315.0	0.35	483,81

Conceptual Cost Plan Courthouse Building Site Item

A KING COUNTY COURTHOUSE (continued)

	G COUNTY COURTHOUSE (continued)				nt At June 20 h
Des	cription	Unit	Qty	Rate	Total
63	HVAC contractor fee and subcontractor MU	SF	1,382,315.0	4.92	6,800,990
72	Exhaust fans/ductwork/grilles/fluesallowance	SF	1,382,315.0	0.80	1,105,852
74	Allowance for vibration isolation of piping and equipment	SF	1,382,315.0	0.50	691,157
76	Louvers	SF	1,382,315.0	0.25	345,579
77	HVAC Equipment Rigging and Hoisting (Per day of pick)	SF	1,382,315.0	0.05	69,116
	Other HVAC Systems & Equipment			\$8.72/SF	\$12,053,787
D40	10 Sprinklers				
44	Allowance for Fire Suppression Systems including heads, pipework and specialties	SF	1,382,315.0	3.95	5,460,144
45	SprinklersSupervision, drawings and permit - Allowance	SF	1,382,315.0	0.89	1,230,260
	Sprinklers			\$4.84/SF	\$6,690,404
D50	10 Electrical Service & Distribution				
78	Electrical documentation, commissioning, supervision	SF	1,382,315.0	1.50	2,073,472
79	Electrical contractor fee and subcontractor MU	SF	1,382,315.0	4.50	6,220,417
30	Testing	SF	1,382,315.0	0.25	345,579
81	Permits/Manuals/Bonding	SF	1,382,315.0	0.15	207,347
82	Electrical Panels, Switchboards, ATS, Transformers, etc Allowance	SF	1,382,315.0	3.45	4,768,987
83	Feeders, cable trays, conduit, etcAllowance	SF	1,382,315.0	5.50	7,602,732
84	Emergency power generation and distributionIncludes URS	SF	1,382,315.0	1.00	1,382,315
85	Conduit and wire to light fixtures and controlsAllowance	SF	1,382,315.0	1.80	2,488,167
36	Outlets and other low voltage devicesAllowance	SF	1,382,315.0	2.00	2,764,630
87	Conduit and wire to outlets and low voltage devices Allowance	SF	1,382,315.0	1.50	2,073,472

RLB Rider

Bucknall



GFAA: 1,382,315.0 SF	Cost/SF: \$338.37
Rates Cu	rrent At June 2016



Conceptual Cost Plan

	nouse Building Site Item G COUNTY COURTHOUSE (continued)		GFAA: 1,38		ost/SF: \$338.37 ent At June 2016
Desc	ription	Unit	Qty	Rate	Total
89	Lighting controlsAllowance for all areas	SF	1,382,315.0	1.80	2,488,167
90	GroundingAllowance	SF	1,382,315.0	0.15	207,347
91	Electrical contractor equipment and indirects	SF	1,382,315.0	2.00	2,764,630
92	Temporary Lighting	SF 1,382,315.0 1.40 1,9			
	Electrical Service & Distribution			\$37.80/SF	\$52,251,505
D503	0 Communications & Security				
93	Public Address, Intercom and clock systemsAllowance	SF	1,382,315.0	1.25	1,727,894
94	Audio visual systemsAllowance	SF	1,382,315.0	1.50	2,073,472
95	Telecommunications	SF	1,382,315.0	2.35	3,248,440
96	Security systemIncludes CCTV and Access Control SF 1,382,315.0 2.25		3,110,209		
97	Distributed antenna system - allowance	SF	1,382,315.0	1.40	1,935,241
98	Fire alarm system		1,382,315.0	2.00	2,764,630
	Communications & Security			\$10.75/SF	\$14,859,886
E102	0 Institutional Equipment				
109	Equipment - courthouse program	SF	499,444.6	5.00	2,497,223
110	Equipment - office program	SF	882,870.8	1.00	882,870
	Institutional Equipment			\$2.45/SF	\$3,380,093
E103			1.0	45 000 00	45.000
39 40	Dock equipment	LS	1.0	15,000.00	15,000
40	Parking control equipment Vehicular Equipment	LS	1.0	75,000.00 \$0.07/SF	75,000 \$90,000
E109				<i>ఫ0.07/3</i> Г	<i>90,000</i>
41	Window washing equipment allowance - per building perimeter	LF	951.6	250.00	237,900
	Other Equipment			\$0.17/SF	\$237,900
E201	0 Fixed Furnishings				
12	Window blinds	SF	179,659.7	8.00	1,437,278
43	Fixed floor grilles	SF	360.0	45.00	16,200
111	Furnishings - courthouse program	SF	499,444.6	24.00	11,986,670
112	Furnishings - office program	SF	882,870.8	5.00	4,414,354
	Fixed Furnishings			\$12.92/SF	\$17,854,502

KING COUNTY COURTHOUSE Ordinance 18189 | Project No. 1124472 Proviso P5 Response



Conceptual Cost Plan Courthouse Building Site Item

A KING COUNTY COURTHOUSE (continued)

	Unit	Qty	Rate	Tota
2010 Building Elements Demolition				
19 Demolish existing facility	SF	568,468.0	10.00	5,684,680
Building Elements Demolition			\$4.11/SF	\$5,684,680
G2050 Landscaping				
13 Site development - building perimeter - street	LF	480.0	1,000.00	480,000
14 Site development - building perimeter - avenue	LF	480.0	1,500.00	720,000
15 Site development per intersection	EA	4.0	225,000.00	900,000
Landscaping			\$1.52/SF	\$2,100,000
G3010 Water Supply				
9 Allowance for site fire and domestic water service	LS	1.0	130,000.00	130,000
Water Supply			\$0.09/SF	\$130,00
G3020 Sanitary Water				
00 Allowance for sanitary water service	LS	1.0	87,000.00	87,000
Sanitary Water			\$0.06/SF	\$87,00
G3030 Storm Sewer				
01 Allowance for site storm sewers and site sedimentation, dewatering and erosion control	LS	1.0	1,167,550.00	1,167,550
Storm Sewer			\$0.84/SF	\$1,167,55
G4010 Electrical Distribution				
02 Allowance for site electrical service	LS	1.0	120,000.00	120,000
Electrical Distribution			\$0.09/SF	\$120,00
G4030 Site Communications & Security				
03 Allowance for site lighting, temporary site power and lighting, and anticipated relocations	LS	1.0	740,353.00	740,353
Site Communications & Security			\$0.54/SF	\$740,353
G4090 Other Site Electrical Utilities				
04 Allowance for site telecom service	LS	1.0	224,000.00	224,000
Other Site Electrical Utilities			\$0.16/SF	\$224,00
KING COUNTY COURTHOUSE			\$338.37/SF	\$467,732,92

22 July 2016

GFAA: 1,382,315.0 SF Cost/SF: \$338.37 Rates Current At June 2016





GFAB: Admin GFA

Rates Current At June 2016

Conceptual Cost Plan

Administration Building Site Summary

Location		GFAB SF	Cost/SF	Total Cost
B KING COUNTY ADMIN BUILDING		1,279,185.0	372.69	476,736,901
	ESTIMATED NET COST	1,279,185	\$372.69	\$476,736,901
MARGINS & ADJUSTMENTS				
Sub Bonding	1.0 %			\$4,767,369
Design Contingency	15.0 %			\$72,225,640
MACC Contingency	5.0 %			\$27,686,495
Specified General Conditions	10.0 %			\$58,141,641
GCCM Fee	3.0 %			\$19,186,742
Bond & GLI	1.5 %			\$9,881,172
Negotiated Support Services	4.0 %			\$26,745,037
Preconstruction Services	1.0 %			\$6,953,710
	ESTIMATED TOTAL COST	1,279,185	\$549.04	\$702,324,707

Conceptual Cost Plan

Administration Building Summary

Descrip	tion
A1010	Standard Foundations
A1030	Slab on Grade
A2010	Basement Excavation
A2020	Basement Walls
B1010	Floor Construction
B1020	Roof Construction
B2010	Exterior Walls
B2020	Exterior Windows
B2030	Exterior Doors
B3010	Roof Coverings
C1010	Partitions
C2010	Stair Construction
C3010	Wall Finishes
D1010	Elevators & Lifts
D1020	Escalators & Moving Walks
D2010	Plumbing Fixtures
D2020	Domestic Water Distribution
D2030	Sanitary Waste
D2040	Rain Water Drainage
D2090	Other Plumbing Systems
D3010	Energy Supply
D3020	Heat Generating Systems
D3030	Cooling Generating Systems
D3040	Distribution Systems
D3050	Terminal & Package Units
D3060	Controls & Instrumentations
D3070	Systems Testing & Balancing
D3090	Other HVAC Systems & Equipment
D4010	Sprinklers
D5010	Electrical Service & Distribution
D5030	Communications & Security
E1020	Institutional Equipment
E1030	Vehicular Equipment
E1090	Other Equipment
E2010	Fixed Furnishings
F2010	Building Elements Demolition
G2050	Landscaping



22 July 2016

GFAB: Admin GFA Rates Current At June 2016

Cost/SF	King County Admin Buildi
¢0.07/8E	¢2.644.050
\$2.07/SF	\$2,644,959
\$0.38/SF	\$481,680 \$9,630,745
\$6.75/SF	\$8,639,745 \$4,756,000
\$3.72/SF	\$4,756,000
\$71.41/SF	\$91,341,451
\$36.57/SF	\$46,775,707
\$10.05/SF	\$12,854,670
\$36.18/SF	\$46,276,764
\$0.12/SF	\$154,500
\$0.84/SF	\$1,070,400
\$35.74/SF	\$45,714,363
\$2.38/SF	\$3,050,000
\$16.01/SF	\$20,484,820
\$13.13/SF	\$16,800,000
\$3.52/SF	\$4,500,000
\$2.00/SF	\$2,558,370
\$3.40/SF	\$4,349,229
\$2.65/SF	\$3,389,840
\$1.53/SF	\$1,957,153
\$3.32/SF	\$4,246,895
\$0.80/SF	\$1,023,348
\$6.35/SF	\$8,122,825
\$4.30/SF	\$5,500,496
\$18.50/SF	\$23,664,923
\$0.16/SF	\$204,670
\$5.00/SF	\$6,395,925
\$0.65/SF	\$831,470
\$8.72/SF	\$11,154,493
\$4.84/SF	\$6,191,256
\$37.80/SF	\$48,353,195
\$10.75/SF	\$13,751,239
\$2.56/SF	\$3,276,964
\$0.07/SF	\$90,000
\$0.18/SF	\$231,525
\$14.84/SF	\$18,986,693
\$1.83/SF	\$2,342,430
\$1.64/SF	\$2,100,000





GFAB: Admin GFA

Rates Current At June 2016

Conceptual Cost Plan

Administration Building Summary

Descrip	otion		Cost/SF K	ing County Admin Buildi
G3010	Water Supply		\$0.10/SF	\$130,000
G3020	Sanitary Water		\$0.07/SF	\$87,000
G3030	Storm Sewer		\$0.91/SF	\$1,167,550
G4010	Electrical Distribution		\$0.09/SF	\$120,000
G4030	Site Communications & Security		\$0.58/SF	\$740,353
G4090	Other Site Electrical Utilities		\$0.18/SF	\$224,000
		ESTIMATED NET COST	\$372.69/SF	\$476,736,901

Conceptual Cost Plan

Administration Building Summary

Descrip	otion
A1010	Standard Foundations
A1030	Slab on Grade
A2010	Basement Excavation
A2020	Basement Walls
B1010	Floor Construction
B1020	Roof Construction
B2010	Exterior Walls
B2020	Exterior Windows
B2030	Exterior Doors
B3010	Roof Coverings
C1010	Partitions
C2010	Stair Construction
C3010	Wall Finishes
D1010	Elevators & Lifts
D1020	Escalators & Moving Walks
D2010	Plumbing Fixtures
D2020	Domestic Water Distribution
D2030	Sanitary Waste
D2040	Rain Water Drainage
D2090	Other Plumbing Systems
D3010	Energy Supply
D3020	Heat Generating Systems
D3030	Cooling Generating Systems
D3040	Distribution Systems
D3050	Terminal & Package Units
D3060	Controls & Instrumentations
D3070	Systems Testing & Balancing
D3090	Other HVAC Systems & Equipment
D4010	Sprinklers
D5010	Electrical Service & Distribution
D5030	Communications & Security
E1020	Institutional Equipment
E1030	Vehicular Equipment
E1090	Other Equipment
E2010	Fixed Furnishings
F2010	Building Elements Demolition
G2050	Landscaping



22 July 2016

GFAB: Admin GFA Rates Current At June 2016

Total	Cost/SF
\$2,644,959	\$2.07/SF
\$481,680	\$0.38/SF
\$8,639,745	\$6.75/SF
\$4,756,000	\$3.72/SF
\$91,341,451	\$71.41/SF
\$46,775,707	\$36.57/SF
\$12,854,670	\$10.05/SF
\$46,276,764	\$36.18/SF
\$154,500	\$0.12/SF
\$1,070,400	\$0.84/SF
\$45,714,363	\$35.74/SF
\$3,050,000	\$2.38/SF
\$20,484,820	\$16.01/SF
\$16,800,000	\$13.13/SF
\$4,500,000	\$3.52/SF
\$2,558,370	\$2.00/SF
\$4,349,229	\$3.40/SF
\$3,389,840	\$2.65/SF
\$1,957,153	\$1.53/SF
\$4,246,895	\$3.32/SF
\$1,023,348	\$0.80/SF
\$8,122,825	\$6.35/SF
\$5,500,496	\$4.30/SF
\$23,664,923	\$18.50/SF
\$204,670	\$0.16/SF
\$6,395,925	\$5.00/SF
\$831,470	\$0.65/SF
\$11,154,493	\$8.72/SF
\$6,191,256	\$4.84/SF
\$48,353,195	\$37.80/SF
\$13,751,239	\$10.75/SF
\$3,276,964	\$2.56/SF
\$90,000	\$0.07/SF
\$231,525	\$0.18/SF
\$18,986,693	\$14.84/SF
\$2,342,430	\$1.83/SF
\$2,100,000	\$1.64/SF



GFAB: Admin GFA

Rates Current At June 2016

Conceptual Cost Plan

Administration Building Summary

Descrip	tion		Cost/SF	Total
G3010	Water Supply		\$0.10/SF	\$130,000
G3020	Sanitary Water		\$0.07/SF	\$87,000
G3030	Storm Sewer		\$0.91/SF	\$1,167,550
G4010	Electrical Distribution		\$0.09/SF	\$120,000
G4030	Site Communications & Security		\$0.58/SF	\$740,353
G4090	Other Site Electrical Utilities		\$0.18/SF	\$224,000
		ESTIMATED NET COST	\$372.69/SF	\$476,736,901

Conceptual Cost Plan Administration Building Site Item

B KING COUNTY ADMIN BUILDING

Des	cription	Unit	Qty	Rate	Tota
A10	10 Standard Foundations				
7	Standard strip and pad foundations	SF	53,520.0	20.00	1,070,400
8	Perimeter foundation drainage	LF	926.1	22.00	20,374
9	Sub slab drainage allowance	SF	53,520.0	5.00	267,600
10	Elevator pits	EA	10.0	25,000.00	250,000
11	Mat foundations at elevator & stair cores	CY	855.7	550.00	470,635
12	Mat foundations at perimeter bracing elements	CY	1,029.0	550.00	565,950
	Standard Foundations			\$2.07/SF	\$2,644,959
A10	30 Slab on Grade				
13	Slab on grade	SF	53,520.0	9.00	481,680
	Slab on Grade			\$0.38/SF	\$481,680
A20	10 Basement Excavation				
14	Excavate for basement	CY	129,707.0	35.00	4,539,745
15	Shoring to basement excavations	SF	82,000.0	50.00	4,100,000
	Basement Excavation			\$6.75/SF	\$8,639,74
A20	20 Basement Walls				
16	Basement walls formed 1 side, 24" thick	SF	82,000.0	48.00	3,936,000
17	Waterproofing to basement walls	SF	82,000.0	10.00	820,000
	Basement Walls			\$3.72/SF	\$4,756,000
B10	10 Floor Construction				
18	Stick pinned insulation to underside of parking level lid	SF	107,040.0	4.00	428,160
19	Steel framed upper floors; unit rate includes decking, topping and columns	SF	1,225,665.0	70.00	85,796,550
20	Allow for curbs, steps, pads, etc.	SF	1,279,185.0	1.50	1,918,778
21	Allow for miscellaneous metals	SF	1,279,185.0	2.50	3,197,963
	Floor Construction			\$71.41/SF	\$91,341,45
B10	20 Roof Construction				
22	Steel framed roofs; unit rate includes decking, topping and columns	SF	53,520.0	60.00	3,211,200
24	Stair and elevator core shear walls	SF	386,400.0	75.00	28,980,000
25	Perimeter shear walls	SF	194,460.1	75.00	14,584,507
	Roof Construction			\$36.57/SF	\$46,775,707
B20	10 Exterior Walls				
26	Exterior opaque walls - exterior skin to interior drywall	SF	128,546.7	100.00	12,854,670
	Exterior Walls			\$10.05/SF	\$12,854,670
B20	20 Exterior Windows				
27	Exterior curtain wall	SF	385,639.7	120.00	46,276,764
	Exterior Windows			\$36.18/SF	\$46,276,764



22 July 2016

GFAB: 1,279,185.0 SF Cost/SF: \$372.69 Rates Current At June 2016





Conceptual Cost Plan

Administration Building Site Item

B KING COUNTY ADMIN BUILDING (continued)

GFAB: 1,279,185.0 SF Cost/SF: \$372.69 Rates Current At June 2016

KING COUNTY ADMIN BUILDING (continued)			Rates Curre	ent At June 20
Description	Unit	Qty	Rate	Tota
B2030 Exterior Doors				
28 Exterior doors - HM per leaf	EA	10.0	2,000.00	20,00
29 Exterior doors - glazed per leaf	EA	20.0	3,000.00	60,00
30 Door operators - per leaf	EA	10.0	2,500.00	25,00
31 Insulated overhead coiling garage door	SF	360.0	75.00	27,0
32 Insulated overhead coiling loading door	SF	300.0	75.00	22,5
Exterior D	Doors		\$0.12/SF	\$154,5
B3010 Roof Coverings				
33 Insulated flat roofing	SF	53,520.0	20.00	1,070,40
Roof Cove	rings		\$0.84/SF	\$1,070,4
C1010 Partitions				
105 Interior construction - courthouse program	SF	499,444.7	52.50	26,220,8
106 Interior construction - office program	SF	779,740.7	25.00	19,493,5
	tions		\$35.74/SF	\$45,714,3
C2010 Stair Construction				
BOH circulation & exit stairs - per flight	EA	112.0	25,000.00	2,800,0
35 Grand stairs allowance	EA	1.0	250,000.00	250,0
Stair Constru	ction		\$2.38/SF	\$3,050,0
C3010 Wall Finishes	05	400 444 7	04 50	40 700 0
107 Interior finishes - courthouse program	SF	499,444.7	21.50	10,738,0
108 Interior finishes - office program Wall Fini	SF	779,740.7	12.50	9,746,7
D1010 Elevators & Lifts	ISHES		\$16.01/SF	\$20,484,8
	EA	28.0	100,000.00	2,800,0
36 Service elevator per stop37 Passenger elevator per stop	EA	280.0	50,000.00	2,800,0
Elevators &		200.0	\$13.13/SF	\$16,800,0
D1020 Escalators & Moving Walks	LIIIS		\$13.13/SF	φ10,000,0
38 Escalators per VLF	LF	300.0	15,000.00	4,500,0
Escalators & Moving V		000.0	\$3.52/SF	\$4,500,0
D2010 Plumbing Fixtures	rans		φ 3. 52/31	φ4,500,0
47 Plumbing Fixtures Allowance	SF	1,279,185.0	2.00	2,558,3
		.,_, 0,, 00.0	2.00	2,000,0
Plumbing Fix	tures		\$2.00/SF	\$2,558,3
D2020 Domestic Water Distribution				
46 Plumbing Equipment Allowance	SF	1,279,185.0	0.75	959,3

Conceptual Cost Plan Administration Building Site Item

B KING COUNTY ADMIN BUILDING (continued)

Des	cription	Unit	Qty	Rate	Total
48	Allowance for Domestic Water Pipework, includes hangers, insulation, valves and accessories	SF	1,279,185.0	2.16	2,763,040
49	Domestic WaterInsulation	SF	1,279,185.0	0.45	575,633
50	Domestic Water Chlorination, includes 5% Subcontractor MU	SF	1,279,185.0	0.04	51,167
	Domestic Water Distribution			\$3.40/SF	\$4,349,229
D20	30 Sanitary Waste			<i>•••••••••••••••••••••••••••••••••••••</i>	<i>•</i> ., • . • , = . • , = . •
51	Allowance for SWV Pipe work(CINH) with standard flexible band couplings); Includes fittings, hangers	SF	1,279,185.0	2.65	3,389,840
	Sanitary Waste			\$2.65/SF	\$3,389,840
D20	40 Rain Water Drainage				
52	Rainwater leaders/Storm Pipework	SF	1,279,185.0	1.53	1,957,153
	Rain Water Drainage			\$1.53/SF	\$1,957,153
D20	00 Other Plumbing Systems				
54	Plumbing permit, documentation, commissioning, supervision and indirects	SF	1,279,185.0	1.50	1,918,778
55	Plumbing contractor fee and subcontractor MU	SF	1,279,185.0	1.45	1,854,818
56	Testing	SF	1,279,185.0	0.10	127,919
57	Permits/Manuals/Bonding	SF	1,279,185.0	0.15	191,878
58	UG Fuel Oil Storage and supply	SF	1,279,185.0	0.12	153,502
	Other Plumbing Systems			\$3.32/SF	\$4,246,895
D30	10 Energy Supply				
53	Energy Supplyfuel gas supply allowance	SF	1,279,185.0	0.80	1,023,348
	Energy Supply			\$0.80/SF	\$1,023,348
D30	20 Heat Generating Systems				
64	Allowance for Heat Generating Equipment	SF	1,279,185.0	2.05	2,622,329
65	HVAC HHW Piping Distribution, Central Plant Valves, Distribution Isolation Valves, Insulation and Specialties	SF	1,279,185.0	0.10	127,919

KING COUNTY COURTHOUSE Ordinance 18189 | Project No. 1124472 Proviso P5 Response



22 July 2016

GFAB: 1,279,185.0 SF	Cost/SF: \$372.69
Rates Cu	rrent At June 2016

RLB Rider Levett Bucknall



Conceptual Cost Plan

Des	cription	Unit	Qty	Rate	Tota
66	HVAC HHW Pipework, includes hangers, fittings and insulationAllowance	SF	1,279,185.0	4.20	5,372,57
	Heat Generating Systems			\$6.35/SF	\$8,122,82
D30	30 Cooling Generating Systems				
67	HVAC CHW Pipework, includes hangers, fittings and insulationAllowance	SF	1,279,185.0	4.20	5,372,57
68	HVAC CHW Piping Distribution, Central Plant Valves, Distribution Isolation Valves and Specialties	SF	1,279,185.0	0.10	127,91
	Cooling Generating Systems			\$4.30/SF	\$5,500,49
D30	40 Distribution Systems				
69	Allowance for HVAC Equipment	SF	1,279,185.0	9.00	11,512,66
71	Allowance for HVAC Distribution	SF	1,279,185.0	9.50	12,152,25
	Distribution Systems			\$18.50/SF	\$23,664,92
D30	50 Terminal & Package Units				
70	HVAC EquipmentSplit system air conditioners in IDF and elevator machine roomswith remote condenser and refrigerant line set	SF	1,279,185.0	0.16	204,67
	Terminal & Package Units			\$0.16/SF	\$204,67
D30	60 Controls & Instrumentations				
73	DDC Controls - General	SF	1,279,185.0	5.00	6,395,92
	Controls & Instrumentations			\$5.00/SF	\$6,395,92
D30	70 Systems Testing & Balancing				
75	Balancing Testing and Commissioning Includes coordination with the subcontractor	SF	1,279,185.0	0.65	831,47
	Systems Testing & Balancing			\$0.65/SF	\$831,47
D30	90 Other HVAC Systems & Equipment				
59	HVAC Site Supervision	SF	1,279,185.0	0.65	831,47
60	HVAC Permit, As Builts and O&MsAllowance	SF	1,279,185.0	0.15	191,87
		SF	1,279,185.0	0.35	447,71
61	HVAC BIM/Autocad/Revit	01	1,270,100.0	0.00	,.

KING COUNTY COURTHOUSE Ordinance 18189 | Project No. 1124472 Proviso P5 Response



Conceptual Cost Plan Administration Building Site Item

B KING COUNTY ADMIN BUILDING (continued)

Des	cription	Unit	Qty	Rate	Total
63	HVAC contractor fee and subcontractor MU	SF	1,279,185.0	4.92	6,293,590
72	Exhaust fans/ductwork/grilles/fluesallowance	SF	1,279,185.0	0.80	1,023,348
74	Allowance for vibration isolation of piping and equipment	SF	1,279,185.0	0.50	639,593
76	Louvers	SF	1,279,185.0	0.25	319,796
77	HVAC Equipment Rigging and Hoisting (Per day of pick)	SF	1,279,185.0	0.05	63,959
	Other HVAC Systems & Equipment			\$8.72/SF	\$11,154,493
D40	10 Sprinklers				
44	Allowance for Fire Suppression Systems including heads, pipework and specialties	SF	1,279,185.0	3.95	5,052,781
45	SprinklersSupervision, drawings and permit - Allowance	SF	1,279,185.0	0.89	1,138,475
	Sprinklers			\$4.84/SF	\$6,191,256
D50	10 Electrical Service & Distribution				
78	Electrical documentation, commissioning, supervision	SF	1,279,185.0	1.50	1,918,778
79	Electrical contractor fee and subcontractor MU	SF	1,279,185.0	4.50	5,756,333
80	Testing	SF	1,279,185.0	0.25	319,796
81	Permits/Manuals/Bonding	SF	1,279,185.0	0.15	191,878
82	Electrical Panels, Switchboards, ATS, Transformers, etc Allowance	SF	1,279,185.0	3.45	4,413,188
83	Feeders, cable trays, conduit, etcAllowance	SF	1,279,185.0	5.50	7,035,518
84	Emergency power generation and distributionIncludes URS	SF	1,279,185.0	1.00	1,279,185
35	Conduit and wire to light fixtures and controlsAllowance	SF	1,279,185.0	1.80	2,302,533
36	Outlets and other low voltage devicesAllowance	SF	1,279,185.0	2.00	2,558,370
37	Conduit and wire to outlets and low voltage devices Allowance	SF	1,279,185.0	1.50	1,918,778

RLB Rider

Bucknall

GFAB: 1,279,185.0 SF	Cost/SF: \$372.69
Rates Cu	rrent At June 2016



Conceptual Cost Plan

	istration Building Site Item G COUNTY ADMIN BUILDING (continued)		GFAB: 1,27	9,185.0 SF C Rates Curre	ost/SF: \$372.6 nt At June 201
Deso	cription	Unit	Qty	Rate	Total
89	Lighting controlsAllowance for all areas	SF	1,279,185.0	1.80	2,302,533
90	GroundingAllowance	SF	1,279,185.0	0.15	191,878
91	Electrical contractor equipment and indirects	SF	1,279,185.0	2.00	2,558,370
92	Temporary Lighting	SF	1,279,185.0	1.40	1,790,859
	Electrical Service & Distribution			\$37.80/SF	\$48,353,195
D503	30 Communications & Security				
93	Public Address, Intercom and clock systemsAllowance	SF	1,279,185.0	1.25	1,598,981
94	Audio visual systemsAllowance	SF	1,279,185.0	1.50	1,918,778
95	Telecommunications	SF	1,279,185.0	2.35	3,006,085
96	Security systemIncludes CCTV and Access Control	SF	1,279,185.0	2.25	2,878,166
97	Distributed antenna system - allowance	SF	1,279,185.0	1.40	1,790,859
98	Fire alarm system	SF	1,279,185.0	2.00	2,558,370
	Communications & Security			\$10.75/SF	\$13,751,239
E102	20 Institutional Equipment				
109	Equipment - courthouse program	SF	499,444.7	5.00	2,497,223
110	Equipment - office program	SF	779,740.7	1.00	779,741
	Institutional Equipment			\$2.56/SF	\$3,276,964
E103	30 Vehicular Equipment				
39	Dock equipment	LS	1.0	15,000.00	15,000
40	Parking control equipment	LS	1.0	75,000.00	75,000
	Vehicular Equipment			\$0.07/SF	\$90,000
E109	00 Other Equipment				
41	Window washing equipment allowance - per building perimeter	LF	926.1	250.00	231,525
	Other Equipment			\$0.18/SF	\$231,525
E201	I0 Fixed Furnishings				
42	Window blinds	SF	385,639.7	8.00	3,085,117
43	Fixed floor grilles	SF	360.0	45.00	16,200
111	Furnishings - courthouse program	SF	499,444.7	24.00	11,986,673
112	Furnishings - office program	SF	779,740.7	5.00	3,898,703
	Fixed Furnishings			\$14.84/SF	\$18,986,693

KING COUNTY COURTHOUSE Ordinance 18189 | Project No. 1124472 Proviso P5 Response



Conceptual Cost Plan Administration Building Site Item

B KING COUNTY ADMIN BUILDING (continued)

Desc	ription	Unit	Qty	Rate	Tota
F201	0 Building Elements Demolition				
119	Demolish existing facility	SF	234,243.0	10.00	2,342,430
	Building Elements Demolition		-	\$1.83/SF	\$2,342,43
G205	i0 Landscaping				
113	Site development - building perimeter - street	LF	480.0	1,000.00	480,000
114	Site development - building perimeter - avenue	LF	480.0	1,500.00	720,00
115	Site development per intersection	EA	4.0	225,000.00	900,00
	Landscaping			\$1.64/SF	\$2,100,00
G301	0 Water Supply				
99	Allowance for site fire and domestic water service	LS	1.0	130,000.00	130,00
	Water Supply			\$0.10/SF	\$130,00
G302	20 Sanitary Water				
100	Allowance for sanitary water service	LS	1.0	87,000.00	87,00
	Sanitary Water			\$0.07/SF	\$87,00
G303					
101	Allowance for site storm sewers and site sedimentation, dewatering and erosion control	LS	1.0	1,167,550.00	1,167,55
	Storm Sewer			\$0.91/SF	\$1,167,55
G40 1	0 Electrical Distribution				
102	Allowance for site electrical service	LS	1.0	120,000.00	120,00
	Electrical Distribution			\$0.09/SF	\$120,00
	0 Site Communications & Security				
103	Allowance for site lighting, temporary site power and lighting, and anticipated relocations	LS	1.0	740,353.00	740,353
	Site Communications & Security			\$0.58/SF	\$740,35
G409	0 Other Site Electrical Utilities				
104	Allowance for site telecom service	LS	1.0	224,000.00	224,00
	Other Site Electrical Utilities			\$0.18/SF	\$224,00
	KING COUNTY ADMIN BUILDING			\$372.69/SF	\$476,736,90

22 July 2016

GFAB: 1,279,185.0 SF Cost/SF: \$372.69 Rates Current At June 2016





Conceptual Cost Plan

Goat Hill Building Site Summary

Location		GFAC SF	Cost/SF	Total Cost
C GOAT HILL BUILDING		618,420.0	420.74	260,192,601
	ESTIMATED NET COST	618,420	\$420.74	\$260,192,601
MARGINS & ADJUSTMENTS				
Sub Bonding	1.0 %			\$2,601,926
Design Contingency	15.0 %			\$39,419,179
MACC Contingency	5.0 %			\$15,110,685
Specified General Conditions	10.0 %			\$31,732,439
GCCM Fee	3.0 %			\$10,471,705
Bond & GLI	1.5 %			\$5,392,928
Negotiated Support Services	4.0 %			\$14,596,859
Preconstruction Services	1.0 %			\$3,795,183
	FOTIMATED TOTAL COOT	040.400	*0 40.00	<u> </u>

ESTIMATED TOTAL COST

618,420 \$619.83 \$383,313,505

GFAC: Goat Hill GFA

Rates Current At June 2016

Conceptual Cost Plan

Goat Hill Building Summary

Descrip	otion
A1010	Standard Foundations
A1030	Slab on Grade
A2010	Basement Excavation
A2020	Basement Walls
B1010	Floor Construction
B1020	Roof Construction
B2010	Exterior Walls
B2020	Exterior Windows
B2030	Exterior Doors
B3010	Roof Coverings
C1010	Partitions
C2010	Stair Construction
C3010	Wall Finishes
D1010	Elevators & Lifts
D1020	Escalators & Moving Walks
D2010	Plumbing Fixtures
D2020	Domestic Water Distribution
D2030	Sanitary Waste
D2040	Rain Water Drainage
D2090	Other Plumbing Systems
D3010	Energy Supply
D3020	Heat Generating Systems
D3030	Cooling Generating Systems
D3040	Distribution Systems
D3050	Terminal & Package Units
D3060	Controls & Instrumentations
D3070	Systems Testing & Balancing
D3090	Other HVAC Systems & Equipment
D4010	Sprinklers
D5010	Electrical Service & Distribution
D5030	Communications & Security
E1020	Institutional Equipment
E1030	Vehicular Equipment
E1090	Other Equipment
E2010	Fixed Furnishings
F1010	Special Structures



22 July 2016

GFAC: Goat Hill GFA Rates Current At June 2016

Cost/SF	Goat Hill Building
\$2.69/SF	\$1,665,635
\$0.41/SF	\$252,990
\$8.55/SF	\$5,285,757
\$5.54/SF	\$3,429,134
\$71.18/SF	\$44,020,260
\$51.78/SF	\$32,022,518
\$6.98/SF	\$4,317,060
\$25.13/SF	\$15,541,392
\$0.22/SF	\$138,500
\$0.91/SF	\$562,200
\$47.21/SF	\$29,195,235
\$4.61/SF	\$2,850,000
\$19.77/SF	\$12,225,255
\$16.82/SF	\$10,400,000
\$7.28/SF	\$4,500,000
\$2.00/SF	\$1,236,840
\$3.40/SF	\$2,102,628
\$2.65/SF	\$1,638,813
\$1.53/SF	\$946,183
\$3.32/SF	\$2,053,154
\$0.80/SF	\$494,736
\$6.35/SF	\$3,926,967
\$4.30/SF	\$2,659,206
\$18.50/SF	\$11,440,770
\$0.16/SF	\$98,947
\$5.00/SF	\$3,092,100
\$0.65/SF	\$401,973
\$8.72/SF	\$5,392,622
\$4.84/SF	\$2,993,153
\$37.80/SF	\$23,376,276
\$10.75/SF	\$6,648,015
\$4.23/SF	\$2,616,200
\$0.15/SF	\$90,000
\$0.29/SF	\$178,575
\$22.04/SF	\$13,630,604
\$8.49/SF	\$5,250,000
\$8.49/3P \$1.70/SF	\$1,050,000
φ1.70/3F	φ1,050,000



Rider

Bucknall

RLB Levett

Conceptual Cost Plan

Descrip	tion		Cost/SF	Goat Hill Building
G3010	Water Supply		\$0.21/SF	\$130,000
G3020	Sanitary Water		\$0.14/SF	\$87,000
G3030	Storm Sewer		\$1.89/SF	\$1,167,550
G4010	Electrical Distribution		\$0.19/SF	\$120,000
G4030	Site Communications & Security		\$1.20/SF	\$740,353
G4090	Other Site Electrical Utilities		\$0.36/SF	\$224,000
		ESTIMATED NET COST	\$420.74/SF	\$260,192,601

Conceptual Cost Plan

Goat Hill Building Summary

Descrip	otion
A1010	Standard Foundations
A1030	Slab on Grade
A2010	Basement Excavation
A2020	Basement Walls
B1010	Floor Construction
B1020	Roof Construction
B2010	Exterior Walls
B2020	Exterior Windows
B2030	Exterior Doors
B3010	Roof Coverings
C1010	Partitions
C2010	Stair Construction
C3010	Wall Finishes
D1010	Elevators & Lifts
D1020	Escalators & Moving Walks
D2010	Plumbing Fixtures
D2020	Domestic Water Distribution
D2030	Sanitary Waste
D2040	Rain Water Drainage
D2090	Other Plumbing Systems
D3010	Energy Supply
D3020	Heat Generating Systems
D3030	Cooling Generating Systems
D3040	Distribution Systems
D3050	Terminal & Package Units
D3060	Controls & Instrumentations
D3070	Systems Testing & Balancing
D3090	Other HVAC Systems & Equipment
D4010	
D5010	Electrical Service & Distribution
D5030	Communications & Security
E1020	Institutional Equipment
E1030	Vehicular Equipment
E1090	Other Equipment
E2010	Fixed Furnishings
F1010	Special Structures
G2050	Landscaping



22 July 2016

GFAC: Goat Hill GFA Rates Current At June 2016

Total	Cost/SF
\$1,665,635	\$2.69/SF
\$252,990	\$0.41/SF
\$5,285,757	\$8.55/SF
\$3,429,134	\$5.54/SF
\$44,020,260	\$71.18/SF
\$32,022,518	\$51.78/SF
\$4,317,060	\$6.98/SF
\$15,541,392	\$25.13/SF
\$138,500	\$0.22/SF
\$562,200	\$0.91/SF
\$29,195,235	\$47.21/SF
\$2,850,000	\$4.61/SF
\$12,225,255	\$19.77/SF
\$10,400,000	\$16.82/SF
\$4,500,000	\$7.28/SF
\$1,236,840	\$2.00/SF
\$2,102,628	\$3.40/SF
\$1,638,813	\$2.65/SF
\$946,183	\$1.53/SF
\$2,053,154	\$3.32/SF
\$494,736	\$0.80/SF
\$3,926,967	\$6.35/SF
\$2,659,206	\$4.30/SF
\$11,440,770	\$18.50/SF
\$98,947	\$0.16/SF
\$3,092,100	\$5.00/SF
\$401,973	\$0.65/SF
\$5,392,622	\$8.72/SF
\$2,993,153	\$4.84/SF
\$23,376,276	\$37.80/SF
\$6,648,015	\$10.75/SF
\$2,616,200	\$4.23/SF
\$90,000	\$0.15/SF
\$178,575	\$0.29/SF
\$13,630,604	\$22.04/SF
\$5,250,000	\$8.49/SF
	+ - · · · · · · · · · · · · · ·





Conceptual Cost Plan

Goat Hill Building Summary

Descrip	Description		Cost/SF	Total
G3010	Water Supply		\$0.21/SF	\$130,000
G3020	Sanitary Water		\$0.14/SF	\$87,000
G3030	Storm Sewer		\$1.89/SF	\$1,167,550
G4010	Electrical Distribution		\$0.19/SF	\$120,000
G4030	Site Communications & Security		\$1.20/SF	\$740,353
G4090	Other Site Electrical Utilities		\$0.36/SF	\$224,000
		ESTIMATED NET COST	\$420.74/SF	\$260,192,601

Conceptual Cost Plan Goat Hill Site Item

C GOAT HILL BUILDING

GFAC: Goat Hill GFA

Rates Current At June 2016

Des	cription	Unit	Qty	Rate	Tota
A10	10 Standard Foundations				
7	Standard strip and pad foundations	SF	28,110.0	20.00	562,200
8	Perimeter foundation drainage	LF	714.3	22.00	15,71
9	Sub slab drainage allowance	SF	28,110.0	5.00	140,55
10	Elevator pits	EA	6.0	25,000.00	150,00
11	Mat foundations at elevator & stair cores	CY	655.7	550.00	360,63
12	Mat foundations at perimeter bracing elements	CY	793.7	550.00	436,53
	Standard Foundations			\$2.69/SF	\$1,665,63
A10	30 Slab on Grade				
13	Slab on grade	SF	28,110.0	9.00	252,99
	Slab on Grade			\$0.41/SF	\$252,99
A20	10 Basement Excavation				
14	Excavate for basement	CY	66,560.2	35.00	2,329,60
15	Shoring to basement excavations	SF	59,123.0	50.00	2,956,15
	Basement Excavation			\$8.55/SF	\$5,285,75
A20	20 Basement Walls				
16	Basement walls formed 1 side, 24" thick	SF	59,123.0	48.00	2,837,90
17	Waterproofing to basement walls	SF	59,123.0	10.00	591,23
	Basement Walls			\$5.54/SF	\$3,429,13
B10	10 Floor Construction				
18	Stick pinned insulation to underside of parking level lid	SF	56,220.0	4.00	224,88
19	Steel framed upper floors; unit rate includes decking, topping and columns	SF	590,310.0	70.00	41,321,70
20	Allow for curbs, steps, pads, etc.	SF	618,420.0	1.50	927,63
21	Allow for miscellaneous metals	SF	618,420.0	2.50	1,546,05
	Floor Construction			\$71.18/SF	\$44,020,26
B10	20 Roof Construction				
22	Steel framed roofs; unit rate includes decking, topping and columns	SF	28,110.0	60.00	1,686,60
24	Stair and elevator core shear walls	SF	265,200.0	75.00	19,890,00
25	Perimeter shear walls	SF	139,278.9	75.00	10,445,91
	Roof Construction			\$51.78/SF	\$32,022,51
B20	10 Exterior Walls				
26	Exterior opaque walls - exterior skin to interior drywall	SF	43,170.6	100.00	4,317,06
	Exterior Walls			\$6.98/SF	\$4,317,06
B20	20 Exterior Windows				
27	Exterior curtain wall	SF	129,511.6	120.00	15,541,39
	Exterior Windows			\$25.13/SF	\$15,541,39



22 July 2016

GFAC: 618,420.0 SF Cost/SF: \$420.74 Rates Current At June 2016





Conceptual Cost Plan

Goat Hill Site Item
C GOAT HILL BUILDING (continued)

GFAC: 618,420.0 SF Cost/SF: \$420.74 Rates Current At June 2016

Des	cription	Unit	Qty	Rate	Total
B20	30 Exterior Doors				
28	Exterior doors - HM per leaf	EA	8.0	2,000.00	16,000
29	Exterior doors - glazed per leaf	EA	16.0	3,000.00	48,000
30	Door operators - per leaf	EA	10.0	2,500.00	25,000
31	Insulated overhead coiling garage door	SF	360.0	75.00	27,000
32	Insulated overhead coiling loading door	SF	300.0	75.00	22,500
	Exterior Doors			\$0.22/SF	\$138,500
B30	10 Roof Coverings				
33	Insulated flat roofing	SF	28,110.0	20.00	562,200
	Roof Coverings			\$0.91/SF	\$562,200
C10	10 Partitions				
105	Interior construction - courthouse program	SF	499,444.7	52.50	26,220,847
106	Interior construction - office program	SF	118,975.5	25.00	2,974,388
	Partitions			\$47.21/SF	\$29,195,235
C20	10 Stair Construction				
34	BOH circulation & exit stairs - per flight	EA	104.0	25,000.00	2,600,000
35	Grand stairs allowance	EA	1.0	250,000.00	250,000
	Stair Construction			\$4.61/SF	\$2,850,000
C30	10 Wall Finishes				
107	Interior finishes - courthouse program	SF	499,444.7	21.50	10,738,061
108	Interior finishes - office program	SF	118,975.5	12.50	1,487,194
	Wall Finishes			\$19.77/SF	\$12,225,255
D10	10 Elevators & Lifts				
36	Service elevator per stop	EA	26.0	100,000.00	2,600,000
37	Passenger elevator per stop	EA	156.0	50,000.00	7,800,000
	Elevators & Lifts			\$16.82/SF	\$10,400,000
D10	C				
38	Escalators per VLF	LF	300.0	15,000.00	4,500,000
	Escalators & Moving Walks			\$7.28/SF	\$4,500,000
D20	-				
47	Plumbing Fixtures Allowance	SF	618,420.0	2.00	1,236,840
	Plumbing Fixtures			\$2.00/SF	\$1,236,840
D20	20 Domestic Water Distribution				
46	Plumbing Equipment Allowance	SF	618,420.0	0.75	463,815

Conceptual Cost Plan Goat Hill Site Item

C GOAT HILL BUILDING (continued)

Desc	ription
48	Allowance for Domestic Water Pipework, includes ha
49	Domestic WaterInsulation
50	Domestic Water Chlorination, includes 5% Subcontr
	Domestic Water D
D203	0 Sanitary Waste
51	Allowance for SWV Pipe work(CINH) with standard band couplings); Includes fittings, hangers
	Sani
D204	0 Rain Water Drainage
52	Rainwater leaders/Storm Pipework
	Rain Wate
D209	
54	Plumbing permit, documentation, commissioning, su and indirects
55	Plumbing contractor fee and subcontractor MU
56	Testing
57	Permits/Manuals/Bonding
58	UG Fuel Oil Storage and supply
	Other Plumbin
D301	0 Energy Supply
53	Energy Supplyfuel gas supply allowance
	Ene
D302	0 Heat Generating Systems
64	Allowance for Heat Generating Equipment
65	HVAC HHW Piping Distribution, Central Plant Valve Distribution Isolation Valves, Insulation and Specialt



GFAC: 618,420.0 SF	Cost/SF: \$420.74
Rates Cu	rrent At June 2016

	Unit	Qty	Rate	Total
hangers,	SF	618,420.0	2.16	1,335,787
	SF	618,420.0	0.45	278,289
tractor MU	SF	618,420.0	0.04	24,737
Distribution			\$3.40/SF	\$2,102,628
rd flexible	SF	618,420.0	2.65	1,638,813
nitary Waste			\$2.65/SF	\$1,638,813
	SF	618,420.0	1.53	946,183
ter Drainage			\$1.53/SF	\$946,183
supervision	SF	618,420.0	1.50	927,630
	SF	618,420.0	1.45	896,709
	SF	618,420.0	0.10	61,842
	SF	618,420.0	0.15	92,763
	SF	618,420.0	0.12	74,210
ing Systems			\$3.32/SF	\$2,053,154
	SF	618,420.0	0.80	494,736
ergy Supply			\$0.80/SF	\$494,736
	SF	618,420.0	2.05	1,267,761
es, Ilties	SF	618,420.0	0.10	61,842





Conceptual Cost Plan

Des	cription	Unit	Qty	Rate	Tota
Desi		Onit	Qty	Nate	TOta
66	HVAC HHW Pipework, includes hangers, fittings and insulationAllowance	SF	618,420.0	4.20	2,597,364
	Heat Generating Systems			\$6.35/SF	\$3,926,96
D30	30 Cooling Generating Systems				
67	HVAC CHW Pipework, includes hangers, fittings and insulationAllowance	SF	618,420.0	4.20	2,597,364
68	HVAC CHW Piping Distribution, Central Plant Valves, Distribution Isolation Valves and Specialties	SF	618,420.0	0.10	61,84
	Cooling Generating Systems			\$4.30/SF	\$2,659,20
D304	40 Distribution Systems				
69	Allowance for HVAC Equipment	SF	618,420.0	9.00	5,565,78
71	Allowance for HVAC Distribution	SF	618,420.0	9.50	5,874,99
	Distribution Systems			\$18.50/SF	\$11,440,77
D30	50 Terminal & Package Units				
70	HVAC EquipmentSplit system air conditioners in IDF and elevator machine roomswith remote condenser and refrigerant line set	SF	618,420.0	0.16	98,94
	Terminal & Package Units			\$0.16/SF	\$98,94
D30	60 Controls & Instrumentations				
73	DDC Controls - General	SF	618,420.0	5.00	3,092,100
	Controls & Instrumentations			\$5.00/SF	\$3,092,10
D30	70 Systems Testing & Balancing				
75	Balancing Testing and Commissioning Includes coordination with the subcontractor	SF	618,420.0	0.65	401,973
	Systems Testing & Balancing			\$0.65/SF	\$401,97
D309	90 Other HVAC Systems & Equipment				
59	HVAC Site Supervision	SF	618,420.0	0.65	401,97
60	HVAC Permit, As Builts and O&MsAllowance	SF	618,420.0	0.15	92,763
		05	C10 400 0	0.35	216,44
61	HVAC BIM/Autocad/Revit	SF	618,420.0	0.55	210,44

KING COUNTY COURTHOUSE Ordinance 18189 | Project No. 1124472 Proviso P5 Response



Conceptual Cost Plan Goat Hill Site Item

C GOAT HILL BUILDING (continued)

ription	11	-		
	Unit	Qty	Rate	Total
HVAC contractor fee and subcontractor MU	SF	618,420.0	4.92	3,042,626
Exhaust fans/ductwork/grilles/fluesallowance	SF	618,420.0	0.80	494,736
Allowance for vibration isolation of piping and equipment	SF	618,420.0	0.50	309,210
Louvers	SF	618,420.0	0.25	154,605
HVAC Equipment Rigging and Hoisting (Per day of pick)	SF	618,420.0	0.05	30,921
Other HVAC Systems & Equipment			\$8.72/SF	\$5,392,622
0 Sprinklers				
Allowance for Fire Suppression Systems including heads, pipework and specialties	SF	618,420.0	3.95	2,442,759
SprinklersSupervision, drawings and permit - Allowance	SF	618,420.0	0.89	550,394
Sprinklers			\$4.84/SF	\$2,993,153
0 Electrical Service & Distribution				
Electrical documentation, commissioning, supervision	SF	618,420.0	1.50	927,630
Electrical contractor fee and subcontractor MU	SF	618,420.0	4.50	2,782,890
Testing	SF	618,420.0	0.25	154,605
Permits/Manuals/Bonding	SF	618,420.0	0.15	92,763
Electrical Panels, Switchboards, ATS, Transformers, etc Allowance	SF	618,420.0	3.45	2,133,549
Feeders, cable trays, conduit, etcAllowance	SF	618,420.0	5.50	3,401,310
Emergency power generation and distributionIncludes URS	SF	618,420.0	1.00	618,420
Conduit and wire to light fixtures and controlsAllowance	SF	618,420.0	1.80	1,113,156
Outlets and other low voltage devicesAllowance	SF	618,420.0	2.00	1,236,840
Conduit and wire to outlets and low voltage devices Allowance	SF	618,420.0	1.50	927,630
LED Light fixturesAllowanceaverage cost per program	SF	618,420.0	10.80	6,678,936
	Exhaust fans/ductwork/grilles/fluesallowance Allowance for vibration isolation of piping and equipment Louvers HVAC Equipment Rigging and Hoisting (Per day of pick) Other HVAC Systems & Equipment O Sprinklers Allowance for Fire Suppression Systems including heads, pipework and specialties SprinklersSupervision, drawings and permit - Allowance Sprinklers O Electrical Service & Distribution Electrical documentation, commissioning, supervision Electrical documentation, commissioning, supervision Electrical contractor fee and subcontractor MU Testing Permits/Manuals/Bonding Electrical Panels, Switchboards, ATS, Transformers, etc Allowance Feeders, cable trays, conduit, etcAllowance Emergency power generation and distributionIncludes URS Conduit and wire to light fixtures and controlsAllowance Outlets and other low voltage devices Allowance	Exhaust fans/ductwork/grilles/fluesallowanceSFAllowance for vibration isolation of piping and equipmentSFLouversSFHVAC Equipment Rigging and Hoisting (Per day of pick)SF Other HVAC Systems & EquipmentOther HVAC Systems & Equipment0 Sprinklers Allowance for Fire Suppression Systems including heads, pipework and specialtiesSFSprinklersSupervision, drawings and permit - AllowanceSF 0 Electrical Service & Distribution SFElectrical documentation, commissioning, supervisionSFElectrical contractor fee and subcontractor MUSFTestingSFPermits/Manuals/BondingSFElectrical Panels, Switchboards, ATS, Transformers, etc AllowanceSFFeeders, cable trays, conduit, etcAllowanceSFConduit and wire to light fixtures and controlsAllowanceSFOutlets and other low voltage devices AllowanceSFConduit and wire to outlets and low voltage devices AllowanceSF	Exhaust fans/ductwork/grilles/fluesallowanceSF618,420.0Allowance for vibration isolation of piping and equipmentSF618,420.0LouversSF618,420.0HVAC Equipment Rigging and Hoisting (Per day of pick)SF618,420.0Other HVAC Systems & EquipmentO SprinklersMlowance for Fire Suppression Systems including heads, pipework and specialtiesSF618,420.0SprinklersSupervision, drawings and permit - AllowanceSF618,420.0Electrical Service & DistributionElectrical documentation, commissioning, supervisionSF618,420.0Electrical contractor fee and subcontractor MUSF618,420.0TestingSF618,420.0618,420.0Permits/Manuals/BondingSF618,420.0Electrical Panels, Switchboards, ATS, Transformers, etc AllowanceSF618,420.0Feeders, cable trays, conduit, etcAllowanceSF618,420.0Conduit and wire to light fixtures and controlsAllowanceSF618,420.0Cutlets and other low voltage devicesAllowanceSF618,420.0Conduit and wire to outlets and low voltage devices AllowanceSF618,420.0	Exhaust fans/ductwork/grilles/fluesallowanceSF618,420.00.80Allowance for vibration isolation of piping and equipmentSF618,420.00.50LouversSF618,420.00.25HVAC Equipment Rigging and Hoisting (Per day of pick)SF618,420.00.05Other HVAC Systems & EquipmentO SprinklersSF618,420.03.95Allowance for Fire Suppression Systems including heads, pipework and specialtiesSF618,420.00.89SprinklersSupervision, drawings and permit - AllowanceSF618,420.00.89O Electrical Service & DistributionSF618,420.01.50Electrical documentation, commissioning, supervisionSF618,420.04.50TestingSF618,420.00.152.5Permits/Manuals/BondingSF618,420.03.453.45Electrical Panels, Switchboards, ATS, Transformers, etc AllowanceSF618,420.03.45Feeders, cable trays, conduit, etcAllowanceSF618,420.01.50Emergency power generation and distributionIncludes URSSF618,420.01.00Conduit and wire to light fixtures and controlsAllowanceSF618,420.01.50Outlets and other low voltage devicesAllowanceSF618,420.01.50Conduit and wire to outlets and low voltage devicesSF618,420.01.50

RLB Levett

Bucknall

GFAC: 618,420.0 SF	Cost/SF: \$420.74
Rates Cu	rrent At June 2016



Conceptual Cost Plan

Des	cription	Unit	Qty	Rate	Tota		
89	Lighting controlsAllowance for all areas	SF	618,420.0	1.80	1,113,15		
90	GroundingAllowance	SF	618,420.0	0.15	92,76		
91	Electrical contractor equipment and indirects	SF	618,420.0	2.00	1,236,84		
92	Temporary Lighting	SF	618,420.0	1.40	865,78		
	Electrical Service & Distribution			\$37.80/SF	\$23,376,27		
D50	30 Communications & Security						
93	Public Address, Intercom and clock systemsAllowance	SF	618,420.0	1.25	773,02		
94	Audio visual systemsAllowance	SF	618,420.0	1.50	927,63		
95	Telecommunications	SF	618,420.0	2.35	1,453,28		
96	Security systemIncludes CCTV and Access Control	SF	618,420.0	2.25	1,391,445		
97	Distributed antenna system - allowance	SF	618,420.0	1.40	865,78		
98	Fire alarm system	SF	618,420.0	2.00	1,236,84		
	Communications & Security			\$10.75/SF	\$6,648,01		
E102	20 Institutional Equipment						
109	Equipment - courthouse program	SF	499,444.7	5.00	2,497,22		
110	Equipment - office program	SF	118,975.5	1.00	118,97		
	Institutional Equipment			\$4.23/SF	\$2,616,20		
E10:	30 Vehicular Equipment						
39	Dock equipment	LS	1.0	15,000.00	15,00		
40	Parking control equipment	LS	1.0	75,000.00	75,00		
	Vehicular Equipment			\$0.15/SF	\$90,00		
E109	• •						
41	Window washing equipment allowance - per building perimeter	LF	714.3	250.00	178,57		
	Other Equipment			\$0.29/SF	\$178,57		
E20 ⁷	C	~-					
42	Window blinds	SF	129,511.6	8.00	1,036,09		
43	Fixed floor grilles	SF	288.0	45.00	12,96		
	Europhingo courthouse program	SF	499,444.7	24.00	11,986,67		
111 112	Furnishings - courthouse program Furnishings - office program	SF	118,975.5	5.00	594,87		

KING COUNTY COURTHOUSE Ordinance 18189 | Project No. 1124472 Proviso P5 Response



Conceptual Cost Plan Goat Hill Site Item

C GOAT HILL BUILDING (continued)

0030	cription	Unit	Qty	Rate	Tota
F101	0 Special Structures				
117	Tunnel connection to Jail	LF	250.0	20,000.00	5,000,000
118	MEP and finishes to tunnel	SF	2,500.0	100.00	250,000
	Special Structures		_,	\$8.49/SF	\$5,250,00
G20	-			<i>•••••••••••••••••••••••••••••••••••••</i>	<i>+-,,_,</i>
113	Site development - building perimeter - street	LF	240.0	1,000.00	240,00
114	Site development - building perimeter - avenue	LF	240.0	1,500.00	360,00
115	Site development per intersection	EA	2.0	225,000.00	450,00
	Landscaping			\$1.70/SF	\$1,050,00
G30 [,]	10 Water Supply				
99	Allowance for site fire and domestic water service	LS	1.0	130,000.00	130,000
	Water Supply			\$0.21/SF	\$130,00
G302	20 Sanitary Water				
100	Allowance for sanitary water service	LS	1.0	87,000.00	87,00
	Sanitary Water			\$0.14/SF	\$87,00
G30:	30 Storm Sewer				
101	Allowance for site storm sewers and site sedimentation, dewatering and erosion control	LS	1.0	1,167,550.00	1,167,55
	Storm Sewer			\$1.89/SF	\$1,167,55
G40′	10 Electrical Distribution				
102	Allowance for site electrical service	LS	1.0	120,000.00	120,00
	Electrical Distribution			\$0.19/SF	\$120,00
G40:	30 Site Communications & Security				
103	Allowance for site lighting, temporary site power and lighting, and anticipated relocations	LS	1.0	740,353.00	740,353
	Site Communications & Security			\$1.20/SF	\$740,35
G409	00 Other Site Electrical Utilities				
104	Allowance for site telecom service	LS	1.0	224,000.00	224,00
	Other Site Electrical Utilities			\$0.36/SF	\$224,00
	GOAT HILL BUILDING			\$420.74/SF	\$260 102 60

22 July 2016

GFAC: 618,420.0 SF Cost/SF: \$420.74 Rates Current At June 2016





CHAPTER 4

Risk Assessment and Risk Mitigation for Possible Projects



KING COUNTY COURTHOUSE Ordinance 18189 | Project No. 1124472 Proviso P5 Response



22 July 2016

190



QUALITATIVE RISK ANALYSIS

Qualitative Risk Analysis is a measure of risk or asset value based on a ranking or separation into descriptive categories such as low, medium, high; not important, important, very important etc. on a scale from 1 to 3.

Qualitative Risk Analysis includes methods for prioritizing the identified risks for further action, such as Quantitative Risk Analysis or Risk Response Planning. Organizations can improve the project's performance effectively by focusing on high-priority risks. Qualitative Risk Analysis assesses the priority of identified risks using their probability of occurring, the corresponding impact on project objectives if the risks do occur, as well as other factors such as the time frame and risk tolerance of the project constraints of cost, schedule, scope, and quality.

Qualitative Risk Analysis is usually a rapid and cost-effective means of establishing priorities for Risk Response Planning, and lays the foundation for Quantitative Risk Analysis, if this is required. Qualitative Risk Analysis should be revisited during the project's life cycle to stay current with changes in the project risks. Qualitative Risk Analysis requires outputs of the Risk Management Planning and Risk Identification processes. This process can lead into Quantitative Risk Analysis or directly into Risk Response Planning.







King County Courthouse Revitalization Project

Risk Register

Alternative 1 - No Action

Revision History Initial June 9, 2016

Risk Assessment Definitions									
		Probability	Potential Impact						
High	Н	> \$1,000,000	> 70%	> 6 months					
Medium	М	bet. \$200,000 and \$1,000,000	bet. 30% and 70%	3 - 6 months					
Low	L	< \$200,000	< 30%	0 - 3 months					

Risk Prioritization Definitions							
High	Н	3 high ratings					
High-Medium	H-M	2 high ratings and 1 medium rating					
Medium	Μ	2 medium ratings and 1 high rating, or 3 medium ratings					
Medium-Low	M-L	nedium ratings and 1 low rating					
Low	L	edium rating and 2 low ratings, or 3 low ratings					

Type of Mitigation Strategy					
Р	Procurement				
D	Design/Planning				
Μ	Monitoring				
R	Replacement				

Risk Status							
RI	RI Risk Identified						
PD Plan being developed							
PE	an enacted but effectiveness not yet known						
EE	Plan enacted and effective						
М	Issue mitigated and being monitored						

			RISK ASSESSMENT							RISK TRACKING									
-					Unmiti	igated Risk								Curre	nt Risk				
Star = Important Watch Level	Risk Number	Initial Unmitigated Risk Identification	Risk Description	Cost	Probability	Time Impact	Unmitigated Risk Prioritization	Type of Mitigation Strategy	Individual Risk Mitigation Plan	Completed Actions	Next Steps	Risk Status	Cost	Probability		KISK	Previous Rating	Changed Rating from Previous	Estimated Exposure
	1	building systems.	One of the existing systems that is beyond the its recommended life cycle fails and the building cannot be used.	3	3	3	н	М	On-going inspection of hot and chilled water piping.			RI							
	2	electrical system	Failure of one or both of the existing bus ducts would cause shutdown of life safety systems in courthouse and cause the building to be unusable until the bus duct was repaired. Additionally the current bus duct configuration is out of compliance with the building code and may not be able to be repaired back to its former layout.	3	3	3	н	М	On-going inspection of hot and chilled water piping.			RI							

KING COUNTY COURTHOUSE Ordinance 18189 | Project No. 1124472 Proviso P5 Response





		LEN BS ATES	D	ESIG	N (R	K

SECTION 4.1: RISK REGISTER - NO ACTION ALTERNATIVE

			RISK ASSESSMENT							RISK TRACKING								
					Unmit	igated Risk								Current R	isk			
Star = Important Watch Level	Risk Number	Initial Unmitigated Risk Identification	Risk Description	Cost	Probability	Time Impact	Unmitigated Risk Prioritization	Type of Mitigation Strategy	Individual Risk Mitigation Plan	Completed Actions	Next Steps	Risk Status	Cost	Probability	Current Risk Prioritization	Previous Rating	Changed Rating from Previous	Estimated Exposure
	3	Failure of heating or chilled water main	Rupture of heating or chilled piping that would render the heating/cooling system inoperable and cause flooding and failure of other building s systems. Cost to repair is minimal but potential cost of loss of building functionality is high.	1	1	1	н	М	On-going inspection of hot and chilled water piping.			RI						
	4	Repair or replacement of existing building elements/systems hampered by lack of as-built information.	Because of a lack of up to date and accurate information on the current building systems when replacement or repair is required, additonal time and cost are needed.	1	3	1	М	Μ	On-going inspection and documentation of existing and repaired/replaced building systems.			RI						
	5	Steadily increasing cost of maintaining existing building.	Increased cost of maintenance and increased number of FTEs to maintain existing building and systems. The cost of money increases with time which then increases the cost of maintenance. The number of repairs increases as the age of the asset increases.	3	3	1	M-L	м	On-going inspection of hot and chilled water piping.			RI						
	6	Personal injury/death caused by lack of action to correct known hazards of existing electrical system	The current bus duct is non compliant and past its service life. It is difficult finding electrical contractors willing to work on the bus duct system as it currently exist.	3	3	3	н	Μ	Identify and procure replacement parts for existing bus duct system. Develop and implement replacement project.			RI						
	7	Earthquake greater than 6.5 (Nisqually Quake)	Risk to the building elements that were not upgraded at the time of the structural seismic upgrade. Exterior masonry, interior HVAC equipment, piping systems, lighting, ceilings were not seismically upgraded and will be damaged/destroyed in an earthquake of greater magnitude than the 2001 Nisqually earthquake event.	2	1	1	L	M	Develop and implement plan to upgrade non structural components.			RI						
	8	Building lifespan reduced with no action	With no action the lifecycle use of the building is significantly reduced.	2	3	1	M-L	M	Develop and implement plan to monitor and repair building systems as needed	<u> </u>		RI						
	9	Accelerated depreciation of asset.	With no action the lifecycle use of the building is significantly reduced.				L	М	Develop and implement plan to monitor and repair building systems as needed			RI						
	10	Lack of forensic data for decision making. Lack of accurate conformed as- built information.	Decision and planning difficult without accurate information. Also lack of available resources to address issues that arise from lack of data.	1	3	1	L	М	On-going inspection and documentation of existing and repaired/replaced building systems.			RI						







SECTION 4.2: RISK REGISTER - REVITALIZATION ALTERNATIVE

King County Courthouse Revitalization Project

Risk Register

Alternative 2 - Repairs/Upgrades/Alterations to the KCCH

Revision History

Initial June 23, 2016

		Risk Assessment Definitions		
		Cost	Probability	Potential Impact
High	3	> \$1,000,000	> 70%	> 6 months
Medium	2	bet. \$200,000 and \$1,000,000	bet. 30% and 70%	3 - 6 months
Low	1	< \$200,000	< 30%	0 - 3 months

Risk Prioritizat	ion Definitions	
High	Н	3 high ratings
High-Medium	H-M	2 high ratings and 1 medium rating
Medium	Μ	2 medium ratings and 1 high rating, or 3 medium ratings
Medium-Low	M-L	2 medium ratings and 1 low rating
Low	L	1 medium rating and 2 low ratings, or 3 low ratings

Type of Mitigation Strategy									
Type of Milligation Strategy									
Procurement									
Design/Planning									
Replacement									
Public Involvement									
Monitoring									
C Construction									

	Risk Status										
RI Risk identified											
PD Plan being developed											
PE	Plan enacted but effectiveness not yet known										
EE Plan enacted and effective											
М	M Issue mitigated and being monitored										

			RISK ASSESSMENT							RISK TRA	CKING					
					Unmiti	gated Risk								Curre	nt Risk	
Star = Important Watch Level	Risk Number	Initial Unmitigated Risk Identification	Risk Description	Cost	Probability	Delay	Unmitigated Risk Prioritization	Type of Mitigation Strategy	Individual Risk Mitigation Plan	Completed Actions	Next Steps	Risk Status	Cost	Probability	liter	Current Risk Prioritization
	1		Project will be very interesting to a wide spectrum of the public. Critical that an effective public involvement plan is developed and implemented. King County Landmarks Commission Process	3	3	1	Н	PI	Development and implementation of an effective public involvement plan. Strong coordination between project team and PI team. Conduct Public open house events. Develop a quarterly newsletter. Engage e a PI team to develop a risks mitigation plan. Engage PI team with stakeholders to develop a list of risks. Have PI plan approved by the Oversight Committee. PI plan includes a separate PI risk register.			RI				

KING COUNTY COURTHOUSE Ordinance 18189 | Project No. 1124472 Proviso P5 Response





JAC	



SECTION 4.2: RISK REGISTER - REVITALIZATION ALTERNATIVE

			RISK ASSESSMENT							RISK TR	ACKING					
					Unmiti	ated Risk								Curre	nt Risk	
Star = Important Watch Level	Risk Number	Initial Unmitigated Risk Identification	Risk Description	Cost	Probability	Delay	Unmittigated Risk Prioritization	Type of Mitigation Strategy	Individual Risk Mitigation Plan	Completed Actions	Next Steps	Risk Status	Cost	Probability	Urgency	Current Risk Prioritization
		King County Landmarks commission process takes longer than anticipated.	The Landmarks commission process is extended because of multiple updates and rejected designs.	2	1	2	M-L	D/PI	Early and continuous involvement during design process.			RI				
		information for contractors to understand the scope.	Designer does not have adequate background with type or scope of work included in project and bid documents are incomplete and cause confusion among bidders and incomplete bids.	2	2	2	М	D	Conduct constructability reviews often during the design phase to ensure the bid documents reflect the full scope of work and reflect the most efficient way to complete project.			RI				
		inadequate or in very poor condition to service revitalized facility.	Unknown if water (potable and fire), sewer, storm water, data, phone, etc. will need to be upgraded. Off site improvements have not yet been defined. Service entrances for water, fire water systems, electrical, and voice/data, and sewer outflow conditions all are unknown.	3	3	1	н	D	County has made preliminary investigations and repair of south potable water main entrance and fond the pipe almost completely blocked. Early investigation planning should include review of the services entrance conditions, and identify needed sizes of facilities, and any repairs or upgrades required.			RI				
		working condition changes may delay design and construction.	Replacement of the building systems may cause working conditions to be temporarily outside of the stakeholder labor groups agreed upon level of comfort or service .	1	2	1	L	D	Working with each of the stakeholder labor groups during the planning phase to better understand their operational needs and ensure that these needs are disrupted for as short a time as possible during construction.			RI				
		space for stakeholder group moved from building.	With the current real estate market in Seattle finding an adequate space near the existing courthouse could be difficult and more expensive than planned or budgeted.	2	2	2	М	D	Begin process for identifying needs and securing space during the design phase so that space is available when construction contract awarded.			RI				
		functions during construction.	With the stakeholder groups being relocated for the phased construction work the chance of interrupted KC government functions increases.	1	2	1	L	D	Work with stakeholder groups and develop contingency plans for uninterrupted communications.			RI				
		pipe/conduit/ducting	Cost to identify and remove unused and redundant piping, conduit, ducting in building as phased construction proceeds.	2	2	2	М	D	Use of accurate as-built information in the design phase to allow efficient removal of unused piping/conduit/duct during construction.			RI				

KING COUNTY COURTHOUSE Ordinance 18189 | Project No. 1124472 Proviso P5 Response







SECTION 4.2: RISK REGISTER - REVITALIZATION ALTERNATIVE

			RISK ASSESSMENT							RISK TR	ACKING
					Unmiti	gated Risk					
Star = Important Watch Level	Risk Number	Initial Unmitigated Risk Identification	Risk Description	Cost	Probability	Delay	Unmitigated Risk Prioritization	Type of Mitigation Strategy	Individual Risk Mitigation Plan	Completed Actions	
	8	Impact of upgrade on Historic elements of building	Upgrading courthouse to current codes degrades/destroys historical elements and conditions.	1	2	2	M-L	D	Through cataloging of historical elements so that these elements can factor into the design and phasing work.		
	9	Seismic upgrade of non-structural hollow clay infill walls	The invasiveness of work to perform the seismic work will require a significant amount of destructive rework to the existing drywall exterior walls.	1	3	1	L	D	Provide review of required work to all stakeholder groups to ensure that scope of work required to be performed is understood.		
	10	Construction of new electrical room.	Inability to coordinate space requirements for construction of new bus ducts and electrical rooms with stakeholder groups.	2	2	3	М	D	Involvement of stakeholder groups in planning phase.		
	11	Group relocation during phased work.	Difficulty of moving mixed groups out of and into renovated spaces during phased renovation work.	2	2	2	М	D	Involve Courthouse stakeholder groups during planning phase to insure continuity of internal and intergroup function.		
	12	SEPA process	SEPA is predecessor to many critical permits for the project. SEPA process has public comment periods and is a typical risk on large projects.	3	3	1	н	D	Close coordination between the SEPA team and the rest of the project team. Hire expert consultants to assist with SEPA process. Coordinate SEPA risks from stakeholder engagement sessions with SEPA team.		
	13	Permitting process expands scope of work due to requirements from the AHJ, or from non conforming existing conditions	Through interaction with the AHJ, scope is developed into procurement documents that does not fully meet the requirements for the AHJ, particularly with respect to existing concealed and unknown conditions, creating inconsistencies, and missing scope in the procurement documents	3	3	1	Η	D	Thorough forensic examination of existing conditions documented by design team. Existing conditions to be compared to code requirements. Pre permit application meetings with all AHJ agencies to determine scope requirements and decisions required. Extensive design review by independent experts for constructability,		
	14	Budget	Budget is inadequate to mitigate failing building components.	3	3	3	Н	D	Modify scope according to priority		

KING COUNTY COURTHOUSE Ordinance 18189 | Project No. 1124472 Proviso P5 Response



			Curre	nt Risk	
Next Steps	Risk Status	Cost	Probability	Urgency	Current Risk Prioritization
	RI				





			RISK ASSESSMENT							RISK TR	ACKING
					11						
Star = Important Watch Level	Risk Number	Initial Unmitigated Risk Identification	Risk Description	Cost	Probability	gated Risk	Unmitigated Risk Prioritization	Type of Mitigation Strategy	Individual Risk Mitigation Plan	Completed Actions	
		Earthquake greater than 6.5 (Nisqually Quake)	Risk to the building elements that were not upgraded at the time of the structural seismic upgrade. Exterior masonry, interior HVAC equipment, piping systems, lighting, ceilings were not seismically upgraded and will be damaged/destroyed in an earthquake of greater magnitude than the 2001 Nisqually earthquake event.	2	1	1	L	D	Develop and implement plan to upgrade non structural components.		
	16	Domestic water system	Difficulty of updating existing system with courthouse being continuously occupied.	2	2	1	M-L	D	Use of accurate as-built information in the design phase and planned redundancy during phased construction. Also defer maximum amount of civil court caseload to new temporary courts and other county court facilities. Maintain minimal operating courts in the existing facility to handle criminal cases only that have security connections to the existing jail.		
	17	Inferior building systems, materials, and components.	Low quality materials and equipment installed resulting in higher maintenance costs. Delayed occupancy due to failure to meet commissioning requirements.	3	3	1	Η	D/P	Develop standards for building materials and building systems to be included in the Owners project requirements . Use Integrated Design to produce Owner Project Requirements. Conduct collaborative design review meetings that engage Building Services and stakeholder occupants in development of all Owners Project Requirements and in Programming Documents for key areas related to Building Services. Gather feedback during design to confirm Building Services risks identified by the Stakeholders were addressed in their element of the procurement documents. Provided lists of Building Services risks to be mitigated by their element. Address Building Services concerns regarding quality in the procurement documents.		
		Design procurement - Designer defaults during design and must be replaced during process.	The A/E either defaults during the design phase or is determined to be deficient in their ability to complete the design task.	1	1	2	L	р	Specific requirements detailed in RFP and through vetting of all submitted proposals.		



			Curre	ent Risk	
Next Steps	Risk Status	Cost	Probability	Urgency	Current Risk Prioritization
	RI				
		L			L





			RISK ASSESSMENT							RISK TRA	CKING					
					Unmitig	gated Risk								Curre	nt Risk	
Star = Important Watch Level	Risk Number	Initial Unmitigated Risk Identification	Risk Description	Cost	Probability	Delay	Unmittgated Risk Prioritization	Type of Mitigation Strategy	Individual Risk Mitigation Plan	Completed Actions	Next Steps	Risk Status	Cost	Probability	Urgency	Current Risk Prioritization
	19	Design selection process protest	After selection of A/E designer through RFP process one or more of the teams not selected files a protest and the resolution of the protest delays the start of design	1	2	1	L	Ρ	Through vetting of RFP and strict adherence to review and interview guidelines.			RI				
	20		Difficulty of providing accurate as-built drawings for designer delays the design schedule and reduces the accuracy of the information provided potential bidders in the Contract Documents.	2	2	1	M-L	Ρ	Prior to procurement of designer, working with the county, compile all existing as-built documents on Courthouse to identify missing information and secure/create documents that complete building as- built.			RI				
		work.	If the procurement of the construction contract occurs during a period of high contractor demand and if the selection criteria for the contractor is solely based on the contractor's low bid then the potential for an unqualified contractor increases. This scenario could lead to both poor project management and sub standard quality of work.	2	1	2	M-L	Ρ	Explore alternative delivery methods for construction procurement that give King County flexibility in setting selection criteria that rely on factors other than just pricing. Project delivery methods that focus on collaboration and teamwork, rather than confrontation. Choose an integrated project delivery and engage construction teams early in the project to ensure constructability is considered throughout the design. Ensure that mechanical and electrical contractors maintain contractual responsibility to one company, avoiding multiple vendors for a single trade.			RI				
			The difficulty of planning and implementing the phased replacement of the various building systems while the majority of the building is still in use increases the risk of extended construction procurement due to questions and addendum and construction delay caused by unknown/unforeseen conditions.	1	2	2	M-L	Ρ	Rigorous Division 1 requirements. Pre- Construction coordination. Reduction of bid items/alternates/unit pricing.			RI				







			RISK ASSESSMENT							RISK TR	ACKING
					Unmiti	gated Risk					
Star = Important Watch Level	Risk Number	Initial Unmitigated Risk Identification	Risk Description	Cost	Probability	Delay	Unmitigated Risk Prioritization	Type of Mitigation Strategy	Individual Risk Mitigation Plan	Completed Actions	Ne
	23	County's risk mitigation strategies for the project at final design completion are not adequately captured in the procurement documents.	The County legal agreement with the Contracting team will be embodied in large part in the documents that will be developed in future as part of the design process. For the purpose of this risk assessment these documents are referred to as procurement documents. This risk is a breakdown in what was wanted and what was communicated as existing conditions in procurement documents.	3	3	1	Н	Р	Careful preparation of conformed as built drawings is essential and a first priority task. Coordination between project management team/procurement/legal is of upmost importance between now and when the contract is signed between Contractor and King County. Detailed risk matrix indicates areas where coordination is needed. Weekly coordination meetings with the project management team and the design team will occur between now and the time the Contractor is under contract.		
	24	Inadequate funds are provided for the project to be fully implemented	The County attempts to perform the project over many years using 3421 funds or some other inadequate funding mechanism resulting in many phases over many years. Project delivery costs skyrocket as a result. Constant building operational disruptions occur due to services being interrupted during the course of work (cooling, heating, electrical service, voice and data etc.) Multiple contracting entities create confusing warranty responsibilities.	3	3	1	н	Р	Develop a funding mechanism that allows a continuous method of project delivery using a single contract entity.		Work with PSB to
	25	County's needs during construction are not adequately captured in the procurement documents	These needs include but are not limited to determining how access to the work for the contractor would be provided, while maintaining integrity of remaining building operations, traffic control, hours of work, phasing of the job, noise control, outdoor security. Issue with Superior Court operations during construction and DAJD 24/7 operations, confidentiality issues with agencies, among many others.	3	3	1	Η	Ρ	These needs will primarily be described in Div 1 of the contract with input from occupant representatives. Detailed items need to be developed with stakeholders and listed in the detailed risk matrix and will be folded into the Div 1 requirements. Work with stakeholder groups to maximize portion of the building available to be renovated during each phase and reduce number of phases.		develop design t all County requir design reviews 8



			Curre	nt Risk	
Next Steps	Risk Status	Cost	Probability	Urgency	Current Risk Prioritization
	RI				
n PSB to develop strategies g the project	PD				
esign to adequately capture requirements through riews & design submittals.	PD				





			RISK ASSESSMENT							RISK TR/	ACKING
					Unmiti	gated Risk					
Star = Important Watch Level	Risk Number	Initial Unmitigated Risk Identification	Risk Description	Cost	Probability	Delay	Unmitigated Risk Prioritization	Type of Mitigation Strategy	Individual Risk Mitigation Plan	Completed Actions	
	26	Concern that the specific detailed needs of the user groups will not get fully incorporated into the project.	Temporary swing space relocations do not meet requirements of the user groups.	3	3	1	Η	Ρ	User groups are represented in many of the decision making committees and focus will be given to user needs by the project management committee. User groups will participate in development of performance specifications, Contractor selection, programming, and collaborative design review meetings.		approve chart group commit
	27	Concern that the decision making process in the County may be too slow to keep pace with a project of this magnitude.	Policy level decisions are likely to be needed throughout the project. Larger concern is that currently prescribed methodology for use of contingency is cumbersome and slow and will not keep pace with the project as the project progresses and issues arise. Council budgeting process could cause delays, expenses, and unnecessary phasing of the project.	3	3	1	H	Ρ	Policy level decisions need to be identified early and resolved quickly. Recommend revisit of contingency policy in PMP as project progresses towards construction. County to develop clear decision making process identified in the PMP, including stand in decision makers for any decision maker absences. Contract documents will state how long the Contractor can expect for a decision to be made.		Confirm PMP, authority, and
	28	Concealed conditions that are non conforming to current code, or are mandated for repair/replacement (out of scope) by the AHJ during field inspections after contract award.	This can be in the form of existing mechanical, electrical, architectural, or structural conditions, and other materials, and cultural items.	3	3	1	H	P	Forensic investigation along with destructive investigation to be conducted during the scoping phase by the County. Development of a conformed set of as constructed drawings.		complete RFP scope for desi



			Curre	nt Risk	
Next Steps	Risk Status	Cost	Probability	Urgency	Current Risk Prioritization
charter and PMP, set up user mmittee	PD				
PMP, decision making , and contingency use process	PD				
RFP process, develop work design team	PD				





			RISK ASSESSMENT							RISK TR	ACKING					
					Unmitig	gated Risk								Curre	nt Risk	
Star = Important Watch Level	Risk Number	Initial Unmitigated Risk Identification	Risk Description	Cost	Probability	Delay	Unmittigated Risk Prioritization	Type of Mitigation Strategy	Individual Risk Mitigation Plan	Completed Actions	Next Steps	Risk Status	Cost	Probability	Urgency	Current Risk Prioritization
		Specifications, or Performance Standards but the Contractor does not meet the Specification/Standard.	Once a County need is identified, and a specification or performance standard is developed, thought needs to be given to how compliance with each performance standard will be tested. Tolerances need to be developed and definition of defective work needs to be developed.	3	3	1	н	P	Key items for the successful outcome of the project are to be identified. specifications and/or Performance Standards developed and also referenced in contract. Methods to test or measure the product against the specification and/or performance standard will be developed as part of quality control implementation. Correction of defective work will be required in the contract. Use of commissioning by independent experts will be utilized. Detailed quality control plans will be required to address the Qualitative an Quantitative control methodology. Dispute resolution methodology to be identified in the contract. Review of elements during design.			RI				
	30	delays.	This includes but is not limited to the permits issued by City of Seattle including but not limited to general building permits, electrical permits, and plumbing permits issued by the State.	3	3	1	н	Ρ	County should independently understand the permit sequence and durations so that the County can monitor progress during the project. County to transfer risk to obtain and comply with permits to contractor when possible.		engage investigation and evaluation team	RI				
		to support security during construction. Inadequate design to support security	It is very important to have adequate input from the groups that are responsible for safety. (KCSO, DAJD, FMD, Seattle Police Department)	3	3	1	н	Ρ	Create a safety and security review team of combined user groups to achieve a cohesive review.			RI				
		Changes in decision makers and other critical team members	Could be at elected level, King County staff level, consultant level.	3	2	2	М	р	Decision tools to record decisions. For example approval of the programming documents.			RI				

KING COUNTY COURTHOUSE Ordinance 18189 | Project No. 1124472 Proviso P5 Response







			RISK ASSESSMENT							RISK TR	ACKING
					Unmiti	gated Risk					
Star = Important Watch Level	Risk Number	Initial Unmitigated Risk Identification	Risk Description	Cost	Probability	Delay	Unmittigated Risk Prioritization	Type of Mitigation Strategy	Individual Risk Mitigation Plan	Completed Actions	N
	33	Cost increase	Cost of materials, labor, permits, permit requirements and mitigation requirements, supply line issues, sub Contractor performance, owner changes, and owner decisions. Includes escalation of costs. Includes market increases, lack of competition.	3	3	3	Н	Р	Ongoing and multiple cost estimates during scoping and design phases (internal and external). Develop contract language that ensures the Contract will require that the contractor be responsible for escalation. Develop highly detailed and comprehensive work scope. Develop comprehensive as built drawings and provide to contractor. Engage earned value practice during the project. Utilize cost loaded project schedules including during design phase. Contract management during the construction phase to ensure change orders are being reviewed and properly managed. Identify early in the design process how the County could control issues (problems/impacts associated with stakeholders) that add risk to the contractor and result in a decrease in costs.		
	34	Financial Management Structure	This includes controlling total project costs, meeting cash flow, having adequate contingency, and managing expectations for unspent contingency.	3	3	3	Η	Ρ	Financial management plan includes cost estimates at critical points on the project, contingency planning, a second look at decision process for using contingency. Development of priority list for unspent contingency. Prioritizing interest of stakeholders. Develop a comprehensive WBS structure for managing costs. Identify early on the methodology for measurement of earned value for all team members. Develop and issue monthly cost reports for the project.		As the project pr become possible individual project known about the become better d planning level do specific key risk developed. This planning for pos contingency fund
	35	Inadequate insurance provisions	Decisions need to be made about who will cover what liabilities with what level of insurance.	3	2	3	н	Р	Coordination between Risk Management and Procurement. Consider King County providing a wrap- around insurance policy for the entire project.		

KING COUNTY COURTHOUSE Ordinance 18189 | Project No. 1124472 Proviso P5 Response



			Curre	ent Risk	
Next Steps	Risk Status	Cost	Probability	Urgency	Current Risk Prioritization
	RI				
t progresses it will ible to know more about oject risks. As more is t the risks, and they can er defined, potential el dollar amounts for isk issues can be 'his will support advance possible use of funds.	RI				
	RI				





			RISK ASSESSMENT							RISK TR	ACKING
					Unmiti	gated Risk	-				
Star = Important Watch Level	Risk Number	Initial Unmitigated Risk Identification	Risk Description	Cost	Probability	Delay	Unmitigated Risk Prioritization	Type of Mitigation Strategy	Individual Risk Mitigation Plan	Completed Actions	
	36	Inadequate focus on team relationships	Includes weak relationships among user group and Contractor. This also includes relationships among the project team.	3	2	2	н	Р	Partnering Session with Contracting team and County will be considered. Coordination with user groups will be required. Development of team culture and revisiting the PMP when necessary.		
	37	Procurement process protested.	Procurement protest could delay project. Inadequate selection criteria could result in the selection of a second tier team.	3	2	1	H	Ρ	Team development of procurement documents. Team includes: Procurement, FMD, Superior Court, DAJD, and legal. Strong coordination among all entities. Develop a selection process based on qualifications and experience with similar projects.		
		Failure to meet King County green building ordinance and US Green Building Council requirements.	King County has requirements for green building which includes meeting Gold LEED certification. During design and construction.	3	3	1	Н	Р	Involvement of King County's green building team in development of program and performance standards. Risk identification by King County's Program Manager for Green Tools. Ongoing involvement of County Green Building team during the project.		
	39	Labor disputes during construction	Labor disputes can cause delays on the project.	3	3	1	н	С	County to require contractor to implement a PLA. Engage a mediator, arbitrator or negotiator depending on the issues that may arise		
	40	Metal window panels	Conditions behind the window panels are worse than anticipated.	2	2	2	M-L	С	Preconstruction investigation prior to removal of windows.		
	41	Switchover of electrical systems	Failure of existing electrical system while phased installation of new system is on-going.	3	2	3	H-M	С	Construct new bus ducts prior to the phased construction work so that if a failure occurs the redundancy is in place and the down time is reduced.		
	42	Switchover of HVAC system	Failure of existing HVAC system while phased installation of new system is on-going	3	2	3	H-M	С	Install new fan and cooling tower prior to the phased construction.		

KING COUNTY COURTHOUSE Ordinance 18189 | Project No. 1124472 Proviso P5 Response



22 July 2016

			Curre	ent Risk	
Next Steps	Risk Status	Cost	Probability	Urgency	Current Risk Prioritization
	RI				





			RISK ASSESSMENT							RISK TR	ACKING
					Unmiti	gated Risk					
Star = Important Watch Level	Risk Number	Initial Unmitigated Risk Identification	Risk Description	Cost	Probability	Delay	Unmitigated Risk Prioritization	Type of Mitigation Strategy	Individual Risk Mitigation Plan	Completed Actions	
	43	Catastrophic failure of one of the building systems.	One of the existing systems that is beyond the its recommended life cycle fails and the building cannot be used.	3	3	3	н	М	On-going periodic inspection of critical building systems and recommendations for action		
	44	Catastrophic failure of bus duct in electrical system	Failure of one or both of the existing bus ducts would cause shutdown of life safety systems in courthouse and cause the building to be unusable until the bus duct was repaired. Additionally the current bus duct configuration is out of compliance with the building code and may not be able to be repaired back to its former layout.	3	3	3	н	М	On-going periodic inspection of buss duct system.		
	45	Failure of heating or chilled water pipe main	Rupture of heating or chilled piping that would render the heating/cooling system inoperable and cause flooding and failure of other building s systems. Cost to repair is minimal but potential cost of loss of building functionality is high.	1	1	1	н	М	On-going periodic inspection of hot and chilled water piping.		
	46	Repair or replacement of existing building elements/systems hampered by lack of as-built information.	Because of a lack of up to date and accurate information on the current building systems when replacement or repair is required, additional time and cost are needed.	1	3	1	м	Μ	On-going inspection and documentation of existing and repaired/replaced building systems.		
	47	Steadily increasing cost of maintaining existing building.	Increased cost of maintenance and increased number of FTEs to maintain existing building and systems. The cost of money increases with time which then increases the cost of maintenance. The number of repairs increases as the age of the asset increases.	3	3	1	M-L	Μ	Repair all system in a comprehensive project		
	48	Biological hazards caused by water leaks.	Due to the age of the piping and the existing structure any water leaks caused by a system failure could result in biological hazards (mold).	2	2	1	м	M/R	Continue to monitor and replace current domestic water system to ensure that any leaks are identified early enough that hazardous situations are avoided.		
	49	Personal injury/death caused by lack of action to correct known hazards of existing electrical system	The current bus duct is non compliant and past its service life. It is difficult finding electrical contractors willing to work on the bus duct system as it currently exist.	3	3	3	н	M/R	Identify and procure replacement parts for existing bus duct system. Develop and implement replacement project.		

KING COUNTY COURTHOUSE Ordinance 18189 | Project No. 1124472 Proviso P5 Response



			Curre	nt Risk	
Next Steps	Risk Status	Cost	Probability	Urgency	Current Risk Prioritization
	RI				





			RISK ASSESSMENT							RISK TRA	ACKING					
					Unmit	igated Risk	-						Current Risk			
Star = Important Watch Level	Risk Number	Initial Unmitigated Risk Identification	Risk Description	Cost	Probability	Delay	Unmitigated Risk Prioritization	Type of Mitigation Strategy	Individual Risk Mitigation Plan	Completed Actions	Next Steps	Risk Status	Cost	Probability	Urgency	Current Risk Prioritization
		Building lifespan reduced with no action	With no action the lifecycle use of the building is significantly reduced.	2	3	1	M-L	M/R	Develop and implement plan to monitor and repair building systems as needed			RI				
	51	Accelerated depreciation of asset.	With no action the lifecycle use of the building is significantly reduced.	1	1	1	L	M/R	Develop and implement plan to monitor and repair building systems as needed			RI				
		Lack of forensic data for decision making. Lack of accurate conformed as built information.	Decision and planning difficult without - accurate information. Also lack of available resources to address issues that arise from lack of data.	1	3	1	L	M/R	On-going inspection and documentation of existing and repaired/replaced building systems.			RI				







CHAPTER 5

Prioritization for Possible Projects



KING COUNTY COURTHOUSE Ordinance 18189 | Project No. 1124472 Proviso P5 Response







INTRODUCTION:

A recommended prioritization of projects is located on the following pages. The 'Priority 5' designation identifies the most critical and important projects that should be completed in the first phases of a revitalization project. Less critical projects are assigned lower priorities and are designated 'Priority 4' down to the least critical projects in the 'Priority 1' section. The priority numbers 5 through 1 represent the project priority designations in the risk assessment register located in Chapter 4 of this report.

Please note that many of the most critical projects are interrelated and would likely occur at the beginning of a major phased revitalization of the building.







SECTION 5.1: PROJECT PRIORITIZATION

Priority 5	Dhasing and Constructshility	Detential Depetite
List of Possible Projects	Phasing and Constructability	Potential Benefits
Mechanical		
Building Code Compliance		
Fire/Life Safety Requirements		
 Fire rate existing shafts. 	Done on a floor-by-floor basis, concurrently with other upgrades on those floors.	Code compliance and mitigation of life safety issues.
 Install Fire-Smoke Dampers where applicable/necessary. 	Done on a case-by-case basis.	Code compliance and mitigation of life safety issues.
 Replace opening element on all rooftop smoke hatches. 	Done on a case-by-case basis.	Code compliance.
Air Distribution Systems		
Restrooms		
 Toilet Room Exhaust System Upgrades. 	All vertical ductwork to be completely replaced. Large gaps of ductwork are missing from these systems.	Code compliance.

Electrical

480V Power

• Replace 480V East and West Bus Risers.

Required new risers to be constructed in a new location while existing risers keep the building in service. Cut over to new risers can occur only after new risers have been fully installed. Temporary shut down of equipment being served by a riser will occur during cut over to new riser.

Existing switchboard was replaced in 2006, is fully rated, and in excellent condition and does not need to be replaced. Long term building occupancy.



Priority Description

Code Compliance.

Code Compliance.

Life Safety System Issue.

System cannot operate appropriately without substantial replacement. There are code and occupant health concerns with the current system.

Electricians will not risk working on any equipment connected to the bus ducts. Prevents maintenance and any work done between risers and downstream equipment on upper levels.





SECTION 5.1: PROJECT PRIORITIZATION

List of Possible Projects	Phasing and Constructability	Potential Benefits
	An alternative is to allow either the east or west upper levels to be shut down while its associated existing riser is removed and replaced in approximately the same location. Previous option will likely have less down time.	
8V Power		
 Replace 208V Power Transformers and Panels. 	208V transformers and panels can be replaced one at a time during off hours. If a certain space has a 24/7 up-time requirement, the functions of that space may need to be relocated for the duration of the construction effort.	Long term building occupancy.
	For levels above the basement, replacement of Bus Risers and cut-over to the new bus risers must occur before transformer and panel replacement can be done.	



Priority Description

Electrical insulation becomes brittle over time. When worked on, it has a significant chance of fracturing, which increases the chance of the bus sparking and exploding when it is next energized.

Fire hazard - Transformer's internal insulation may have aged to the point that it's no longer sufficient.

Fire hazard - Panel board circuit breakers may be fused closed due to age, thus not providing over-current protection.

For transformers, their electrical insulation becomes brittle over time. If an when it will completely break down to the point of failure is an unknown, but when it does, the transformers will spark and explode.

For panels, their circuit breakers stop "breaking" when they get old enough. The result is that someone can ask for too much power, and rather than the circuit breaker flipping and



List of Possible Projects

Phasing and Constructability

Potential Benefits

Electrical Equipment Analyses and Labels

• Provide labels for all unlabeled equipment.

A survey to determine names (as shown on the most recent electrical drawings) should be conducted before any significant electrical work is done.

• Provide Arc Flash Analysis and label equipment accordingly.

This study should occur after all equipment has been identified, and also before any significant electrical work is done.



22 July 2016

Priority Description

cutting power, the wiring and the end device will heat up and possibly cause a fire.

No life safety/property damage concerns, but work on existing systems will be difficult if equipment are unknowns.

Without proper labeling, it would be very difficult to link the design (paper) to what's real. A typical problem could be trying to replace Panel A. Without labels, the contractor will not be able to identify which Panel he is supposed to replace in the field.

Maintenance Safety - electricians need to know what level of personal protective equipment (PPE) is required if and when doing work.

When working on electrical equipment, safety gear is required. The labels indicate the gear requirements. If someone were to work on equipment without the proper safety gear, if an event were to occur, the worker could be seriously injured or killed.



SECTION 5.1: PROJECT PRIORITIZATION

Priority 5			
Thomy 5	List of Possible Projects	Phasing and Constructability	Potential Benefits
Plumbing			
Building Code Co	ompliance		
• Fire rate	e existing shafts.	Done on a floor-by-floor basis, concurrently with other upgrades on those floors.	Code compliance and mitigation of life safety issues.
Telecommunio	cations/Low Voltage		
Low Voltage Ver	tical Cabling		
 Remove 	e abandoned cabling.	Done on a floor by floor / space by space basis, subsequent to new VOIP system installation.	Code compliance.
Low Voltage Ho	rizontal Cabling		
• Remove	e abandoned cabling.	Done on a floor by floor / space by space basis, subsequent to new VOIP system installation.	Code compliance.
Communication	Rooms		
	appropriate firestopping at all all penetrations.	Done on a floor by floor / space by space basis.	Code compliance.



Priority Description

Code Compliance.

Abandoned cabling in accessible areas and not labelled for future use must be removed.

Abandoned cabling in accessible areas and not labelled for future use must be removed.

Code compliance.





Architectural

Exterior/Building Envelope

Life Safety

- Remove the 1960s-era aluminum windows, louvers, and curtain wall panels from the exterior of the building. The curtain wall components and steel structural supports should be carefully detached and removed from the brick masonry veneer to avoid causing further damage to the masonry.
- Retain and protect any remaining historic double-hung wood windows revealed by the removal of the metal panels. At locations where the historic windows are missing or too deteriorated to rehabilitate, install temporary weathertight coverings and insulation at the historic window openings during the brick masonry seismic stabilization project phase.
- Seismic upgrade of unreinforced hollow clay tile (HCT) infill walls: Install strongbacking at the HCT infill walls located on all facades at the perimeter of the building and anchor the HCT walls to the existing reinforced concrete structure. This work would likely require the partial removal of existing plaster finishes, millwork, and casework to allow for the installation of the strongbacking. A structural engineer will specify if the strongbacking would be made of steel, carbon-fiber reinforcement, or a combination of both materials. (Refer to memorandum from DCI Engineers to Rolluda Architects dated November 16, 2011 and memorandum from Rolluda Architects to King County dated December 12, 2011).
- Seismic upgrade of brick masonry veneer: Anchor the brick masonry veneer on all facades at the perimeter of the building to the existing concrete frame and additional steel strongbacking using helical fasteners through mortar joints to meet basic requirements of ASCE Standard 31 – Seismic Evaluation of Existing Buildings. (Refer to memorandum from DCI Engineers to Rolluda Architects dated November 16, 2011 and memorandum from Rolluda Architects to King County dated December 12, 2011).







Interior

Life Safety

- Construct new electrical rooms to house the new vertical electrical bus ducts, distribution panels, transformers, and other electrical system components. Two rooms will be required for each level of the building above the basement: one to serve the east wing and one to serve the west wing. Building code requires these spaces to have 2-hour fire rated enclosures and a 1 ½-hour fire rated access door. The rooms must be large enough to have sufficient space both for the electrical equipment and code-mandated clear spaces required to safely service the equipment. If the new electrical rooms are located adjacent to historic corridors, new access doors should ideally be located within existing door openings in order to minimize potential impacts to the historic marble wainscoting and other historic finishes. If locating doors in existing door openings is not possible or practical, new access door openings should be installed in a manner that minimizes the impact to historic finishes as much as possible.
- Clean vertical MEP shafts and plumbing risers. Abate hazardous materials. Demolish and remove all abandoned wiring, low voltage systems, piping, and ducting where occurring in vertical chases and horizontal plenum spaces.
- Install strongbacking at the hollow clay tile (HCT) infill walls that may occur at vertical MEP shafts or egress stairs and anchor the HCT walls to the existing reinforced concrete structure. This work may require the partial or complete removal of existing plaster finishes, millwork, and casework to allow for the installation of the strongbacking. A structural engineer will specify if the strongbacking would be made of steel, carbon-fiber reinforcement, or a combination of both materials.
- Install 2-hour fire rated shaft liner material at the east and west MEP riser vertical chases. Replace access doors with 1 ½-hour fire rated doors.
- Remove existing suspended acoustical ceiling tile (ACT) system to allow open access for HVAC upgrades, fire protection work, plumbing upgrades, etc. This work will likely be phased. Once HVAC upgrades and other work are complete, install new, seismically-braced, code-compliant ACT system.
- Once HVAC duct repairs, low voltage wiring upgrades, plumbing work, and fire protection work is complete, ensure that all penetrations throughout the building are fire-stopped per code.







SECTION 5.1: PROJECT PRIORITIZATION

List of Possible Projects	Phasing and Constructability	Potential Benefits
Mechanical		
Air Distribution Systems		
Fan Coil (Perimeter Zone) AHU System		
 Replace AHU supplying ventilation air to FCU zones with heat recovery AHU's. Heat recovery shall be run-around coils. Heat wheels are not allowed. 	Temporary AHU will be provided and connected to riser while existing unit is replaced. Each unit will have to be replaced sequentially if only one temporary AHU is purchased.	The new system will be compliant with the 2015 Energy Code DOAS (dedicated outside air system) requirement. The system will operate in a similar fashion to now, but with heat recovery.
Fan Coils		
 Install condensate drains, piping, and pans for FCUs throughout the building. 	Work to be performed when each wing is shut down and employees are relocated.	By providing flow control of outside air to each heat pump, the system will be brought up to the 2015 code. This system will be more efficient than systems being installed under the 2012 code and equally efficient to new systems being required under the 2015 code.
 Change-over to 44F chilled water distribution building-wide. 	Change-over can only occur after condensate drains/drip pans, and associated piping has been installed.	The chilled water system is currently be drastically under-utilized. The chilled water running at higher temperatures does not allow the building to be dehumidfied, which creates a stuffy warm feeling in all spaces. All spaces shall benefit from



this change.



Priority Description

Current systems are past service life, leaking, and energy inefficient.

No life safety/property damage concerns, but replacement will significantly improve efficiency.

No life safety/property damage concerns, but replacement will significantly improve efficiency.



List of Possible Projects	Phasing and Constructability	Potential Benefits
Dual Duct (Interior Zone) AHU System		
 Replace existing (2) AHUs with dual duct, dual fan system. 	Temporary AHU will be provided and connected to riser while existing unit is replaced. Each unit will have to be replaced sequentially if only one temporary AHU is purchased.	A dual-duct dual-fan system is a very energy efficient system that is only used in existing dual-duct single-fan retrofits due to the high up front costs of building a new one. A new system would require two ducts and more shaft space, which is too valuable in new construction.
 Controls for each dual duct box. 	Existing controllers to remain but sequence of operations will need to be redone to comply with the dual fan system.	The boxes have been recently replaced and each have independent control of the hot and cold duct. Only programming is required.
 Decommission AHU's serving upper floors and place back on the dual duct system. 	The upper floors will need to be on temporary air until the custom dual fan units are completed. Change over will happen at the same time as the main building.	The separate units were incorporate to address building comfort complaints. With the new systems being put in, the two units can be removed, providing additional space on the fan floor and requiring less maintenance due to less equipment.

IT Rooms

• Cooling Upgrades - Fan Coil upgrades / additions / replacements.

Done on a space-by-space basis.

All IDF and MDF rooms have cooling provided, but many of the rooms are still at higher than recommended temperature ranges.

KING COUNTY COURTHOUSE Ordinance 18189 | Project No. 1124472 Proviso P5 Response



22 July 2016



Priority Description

Current systems are past service life, leaking, and energy inefficient.

Current systems are past service life, leaking, and energy inefficient.

Current systems are past service life, leaking, and energy inefficient.

Upgrades recommended to prevent potential electrical / telecom equipment overheating and failure.



List of Possible Projects	Phasing and Constructability	Potential Benefits
vator Machine Room		
 Provide dedicated AHU to serve machine rooms on fan floor and 9th floor. 	Units on the fan floor can be connected to outside air intakes for the fan floor. A chilled water AHU can be used for cooling with 100% OA economizer. On the 9th floor, there are louvers available for a floor mounted AHU to provide cooling with 100% OA economizer and relief from the 9th floor.	Proper conditioning of elevator machine room.
ctwork		
 Cleaning, sealing, and reinsulating of all supply ductwork. 	Work to be performed when each wing is shut down and employees are relocated.	Existing infrastructure is reused by bringing up to current construction standards.
 Repairing and sealing of all general exhaust ductwork. Install airflow measuring stations at each floor. 	Work to be performed when each wing is shut down and employees are relocated.	Existing infrastructure is reused by bringing up to current construction standards.
 Installation of control dampers at each floor for building pressurization control. 	Work to be performed when each wing is shut down and employees are relocated.	Existing infrastructure is reused by bringing up to current construction standards.
 Insallation of new fire-smoke dampers. 	Work to be performed when each wing is shut down and employees are relocated.	Existing infrastructure is reused by bringing up to current construction standards.
 Air leakage testing. 	Ductwork is leaking substantially and 100% of all duct systems shall be tested upon completion of work.	Proper mechanical system operation

KING COUNTY COURTHOUSE Ordinance 18189 | Project No. 1124472 Proviso P5 Response



22 July 2016

Priority Description

Required for proper conditioning of Elevator Machine Room.

Current systems are past service life, leaking, and energy inefficient.

Current systems are past service life, leaking, and energy inefficient.

Current systems are past service life, leaking, and energy inefficient.

Current systems are past service life, leaking, and energy inefficient.

Required for proper mechanical system operation.



List of Possible Projects	Phasing and Constructability	Potential Benefits
 Balancing of all diffusers and equipment. 	Standard TABC work upon completion of work.	Proper mechanical system operation.
Piping		
 Balancing of all coils. 	Standard TABC work upon completion of work.	Proper mechanical system operation.
Commissioning		
 Provide full commissioning of all new systems and retro commissioning of existing equipment to remain. 	Standard commissioning work upon completion of work.	Proper mechanical system operation.
Controls		
 Controls/BMS upgrade. 	BACNet: The building is currently not on BACnet. Floor by floor panels will need to be flashed and some controllers upgrade. Very little hardware needs to be replaced on existing equipment. The sequence of operation for all equipment will need to be rewritten for all systems, existing and proposed.	A complete new controls system is not required. Replacing the entire system would be extremely costly.

Electrical

Motor Control Centers

• Replace Motor Control Centers in Basement.

Coordination with mechancial systems required, as mechanical systems will need to shut down for MCCs to be replaced.



Priority Description

Required for proper mechanical system operation.

Required for proper mechanical system operation.

Required for proper mechanical system operation.

Reprogramming of controls / updating sequence of operations will ensure that new and replaced systems operate properly.

Fire hazard - circuit breakers may not provide proper overcurrent protection.



List of Possible Projects	Phasing and Constructability	Potential Benefits
	May be possible to replace during times of the year when basement mechanical systems are least in use (e.g. the winter months, when cooling requirements are less). Otherwise temporary discrete power and controls may need to be provided for critical mechanical systems while MCCs are replaced.	
Plumbing		
Domestic Cold Water		
 Replace water entry piping and equipment that was not recently upgraded. 	Change-over will need to temporarily suspend water service to half of building.	Current piping is in poor shape; replacement will ensure that the system is operating with the required capacity.
 Replace vertical pipe risers. 	Done on a floor-by-floor, space-by-space basis.	Proper system operation and risk mitigation.



Priority Description

Similar to panels, the circuit breakers may no longer be functional. This could lead to a fire in the same way.

High potential for Pipe Bursts (and significant property damage).

High potential for Pipe Bursts (and significant property damage).





Architectural

Exterior/Building Envelope

- Repair any damaged historic terra cotta masonry window sills and lintels at areas of the façade where the aluminum curtain wall panels were removed.
- Repair damaged terra cotta masonry at horizontal belt courses identified in previous masonry inspection reports between the third and fourth levels of the building. (Refer to memoranda from Wiss, Janney, Elstner Associates dated July 31, 2012 and August 3, 2012).
- Rehabilitate remaining historic double-hung wood windows or prepare the window openings for the installation of new appropriate replacement windows.
- Repoint mortar joints in brick masonry, terra cotta masonry, and stone masonry. A sealant appropriate for masonry restoration applications can be applied to the sky-facing mortar joints in order to minimize water intrusion into the masonry veneer.
- Install 344 replacement wood windows at areas where metal window wall is removed. Windows must be identified and enumerated by type in order to determine the scope of work for this alternative. (This was suggested in the 2013 DLR Group report).
- Install additional insulation at exterior perimeter walls after the strongbacking is completed. (This was suggested in the 2013 DLR Group report).

Interior

- Install work platforms to provide safe work areas in plumbing chases. (Refer to the FSi domestic water supply report and schematic design package).
- Install new lighting at vertical MEP riser shafts, plumbing risers, and new electrical rooms. (Adding work lighting at plumbing shafts noted in FSi domestic water supply report).









List of Possible Projects	Phasing and Constructability	Potential Benefits
Mechanical		
Chilled Water		
 Replace chilled and condenser water pumps and controls (VFDs). 	Pumps may be replaced in sequencial order along with the VFDs to allow the system to continue to run on the remaining pumps.	Properly working new equipment
Air Distribution Systems Outside Air Intakes		
 Replace all dampers and actuators on outside air and relief louvers. 	To be replaced before connecting air intakes to replaced AHUs.	Proper operation of airside systems.
Fan Coils		
 Replace all outside air ducts serving FCU's. Disconnect any existing induction units. 	Work to be performed when each wing is shut down and employees are relocated.	By providing flow control of outside air to each heat pump, the system will be brought up to the 2015 code. This system will be more efficient than systems being installed under the 2012 code and equally efficient to new systems being required unde the 2015 code.
 Provide outside flow control to each fan coil. 	Work to be performed when each wing is shut down and employees are relocated.	By providing flow control of outside air to each heat pump, the system will be brought up to the 2015 code. This system will be more efficient than systems being installed under the 2012 code and equally efficient to new systems being required unde the 2015 code.

KING COUNTY COURTHOUSE Ordinance 18189 | Project No. 1124472 Proviso P5 Response



22 July 2016

Priority Description

Operations has indicated that these pumps are wearing out and VFDs not working properly.

Replacement will ensure proper operation of airside systems.

Current system is past service life and energy inefficient.

Current system is past service life and energy inefficient.





List of Possible Projects	Phasing and Constructability	Potential Benefits
Basement Zone AHU		
 Replace multi-zone AHU that serves the basement. 	One for one replacement. AHU may need to be upsized for new basement loads.	New unit will appropriately serve current basement use.
Work Release Levels 10-12		
 Rooftop AHU Replacement (2). 	Temporary AHU will be provided and connected to riser while existing unit is replaced. Each unit will have to be replaced sequentially if only one temporary AHU is purchased.	Units have been refurbished in the past few years, but overall are past recommended equipment life.
Plumbing		
Domestic Hot Water		
 Replace booster pumps. 	Change-over will need to temporarily suspend water service to half of building.	Current pumps are in poor shape; replacement will ensure proper domestic hot water distribution.
 Replace horizontal domestic hot water distribution throughout the building. 	Done on a floor-by-floor, space-by-space basis.	Proper system operation and risk mitigation.
Domestic Cold Water		
 Replace horizontal domestic cold water distribution throughout the building. 	Done on a floor-by-floor, space-by-space basis.	Proper system operation and risk mitigation.
 Replace booster pumps. 	Change-over will need to temporarily suspend water service to half of building.	Current pumps are in poor shape; replacement will ensure proper domestic water distribution.



Priority Description

Unit is under-sized for the current function of the basement zone that it serves.

Current system is past service life and energy inefficient.

Replacement will ensure proper distribution to fixtures.

Potential for Pipe Bursts (and moderate property damage).

Potential for Pipe Bursts (and moderate property damage).

Replacement will ensure proper distribution to fixtures.





List of Possible Projects	Phasing and Constructability	Potential Benefits
anitary and Storm		
 Replace horizontal waste, vent and storm piping throughout the building. 	Done on a floor-by-floor, space-by-space basis.	Proper system operation and risk mitigation.
 Replace all sewage ejectors and water booster pumps. 	Replacement will need to temporarily suspend operation.	Proper system operation and risk mitigation.

elecommunications/ Low voitage

Low Voltage Vertical Cabling

• Survey, trace, and label all LV cabling on premises. Provide complete as-built drawings with outlet schedule, showing pathways, routing and installation.

Low Voltage Horizontal Cabling

• Survey, trace, and label all LV cabling on premises. Provide complete as-built drawings with outlet schedule, showing pathways, routing and installation.

Communication Rooms

• Provide adequate cooling in all telecom rooms.

This should be coordinated with mechanical work on the same floor/section.

• Provide permanent cooling solution in room W259.

This should be coordinated with mechanical work on the same floor/section.

KING COUNTY COURTHOUSE Ordinance 18189 | Project No. 1124472 Proviso P5 Response



22 July 2016

Priority Description

Potential for Pipe Bursts (and moderate property damage).

Current system is past service life and potentially ineffective.

Tracing and identification of cables will be needed to support many of the other recommendations, including removing abandoned cabling. Documenting that effort should be a priority so as to capture as much value out of the process as possible.

Tracing and identification of cables will be needed to support many of the other recommendations, including removing abandoned cabling. Documenting that effort should be a priority so as to capture as much value out of the process as possible.

Inadequate cooling will result in reduced equipment life.

Current portable equipment is functioning but is occupying much of the room and ductwork is makeshift.





SECTION 5.1: PROJECT PRIORITIZATION

Priority 3

Architectural

Exterior/Building Envelope

- Install light control devices at replacement windows at courtrooms and other interior spaces formerly blocked over with metal curtain wall panels. Solar control could use blinds, shades, solar film, etc. Alternately, if users want no natural light at the interior spaces, insulated walls could be constructed inboard of the new windows. The layer of gypsum board facing outward can be painted a dark paint color to maintain the outward appearance of the restored windows.
- Repair the historic circa 1914-1916 metal windows at the lower floors of the building.

Interior

- Remodel existing restrooms or add additional restrooms to provide increased plumbing fixture counts mandated by code. ADA-compliant facilities must be provided either in the remodeled restrooms or by adding single-fixture, accessible toilet rooms on each floor.
- Remodel existing restrooms at jury rooms to provide accessible toilet facilities for sequestered jurors.









Priority 2		
List of Possible Projects	Phasing and Constructability	Potential Benefits
Mechanical		
Chilled Water		
 Cooling Tower Replacement. 	Cooling towers are operating sufficiently, but are past recommended equipment life and have potential for decreased efficiency and failure.	Cooling towers are currently operating sufficiently, but replacement will minimize risk of failure and improve operating efficiency.
 Replace hydronic piping (plant only). 	Piping appears to be in good shape from existing piping report. Piping to remain but planned for replacement at later date.	The piping having substantial life remaining allows for money to be spent on more critical items. Replacement should be budgeted for future.
Air Distribution Systems Piping		
 Replace all heating and chilled water risers and distribution. 	Piping appears to be in good shape from existing piping report. It is not recommended to replace at this time. Piping to remain but planned for replacement at later date. Thought should be put into piping riser access during design and construction of other systems.	The piping having substantial life remaining allows for money to be spent on more critical items. Replacement should be budgeted for future.
 Replace all heating water distribution piping outside of existing boiler room. 	Done on a floor-by-floor, space-by-space basis.	Distribution piping from the main branches has been known to leak. All piping should be checked for leaks and replaced on a case by case basis.

KING COUNTY COURTHOUSE Ordinance 18189 | Project No. 1124472 Proviso P5 Response



22 July 2016

and replaced on a case by case basis.

Priority Description

System is operating appropriately, immediate replacement is not required, but is recommended.

Piping has significant service life left, though it is not clear exactly how much.

System is operating appropriately, immediate replacement not required.

Piping has significant service life left, though it is not clear exactly how much.





List of Possible Projects	Phasing and Constructability	Potential Benefits
 Remove all abandoned steam piping, HVAC piping, ducts and other items no longer in use. Plumbing	Done on a floor-by-floor, space-by-space basis.	By removing existing equipment and materials, it provides more room for other equipment as well as eliminating confusion for future facilities staff on what items do upon visual inspection.
Domestic Cold Water		
 Upgrade fixtures - toilets, lavatories. 	Done on a floor-by-floor, space-by-space basis.	Proper system operation and water efficiency.
Sanitary and Storm		
 Replace toilet fixtures throughout the building. 	Done on a floor-by-floor, space-by-space basis.	Proper system operation and risk mitigation.
Demolition		
 Remove all abandoned piping and equipment no longer in use. 	Done on a floor-by-floor, space-by-space basis.	Maintenance and operation issues minimized.
Telecommunications/Low Voltage		
Low Voltage Pathways		
 Provide appropriate cable supports throughout all levels. 	Install new cable tray where rquired. Relocate.	



Priority Description

Recommended for ease of maintenance and operation.

Replacement of fixtures will increase water efficiency and reduce operating cost.

No life safety/property damage concerns, but replacement is required.

Recommended for ease of maintenance and operation.

Existing cable installation does not follow best practices and could result in shortened cable lifespans. Additionally, because low voltage cabling is currently supported by electrical and mechanical equipment, it will need to be moved/reinstalled by this project as electrical, mechanical, piping updates are made.



List of Possible Projects	Phasing and Constructability	Potential Benefits
Communication Rooms		
 Remove abandoned equipment. 	Done on a floor by floor / space by space basis.	
Low Voltage Systems • Replace analog phone system with VOIP.	Install before removal of legacy equipment	

Replace analog phone system with VOIP. install before removal of legacy equipment Remove analog phone cabling and equipment. and cabling.



Priority Description

Removal of abandoned equipment is not a code issue but could result in reclaimed floorspace. Cost could be offset by recycling of equipment.

Upgrading of this system would allow the removal of large amounts of building cabling and legacy equipment and could result in reduced operating expenses.





Architectural

Exterior/Building Envelope

- Clean the brick masonry, terra cotta masonry, and stone masonry. Historic masonry cleaning techniques should follow National Park Service guidelines and recommended best practices.
- Repair existing bird control devices or install new systems on select areas of the building facades to reduce fouling of the masonry recesses, ledges, and overhangs caused by bird droppings.

Interior

- Retrofit existing fluorescent T-12 lamp light fixtures with T-8 or smaller lamps. Add alternate: replace fluorescent fixtures with LED light fixtures.
- Signage and wayfinding upgrades.







Driority 1

List of Possible Projects	Phasing and Constructability	Potential Benefits
Mechanical		
Chilled Water		
 Chiller Optimization. 	Chiller sequencing has been previously addressed. When all other upgrades have been performed, it is recommended that chiller optimization take place.	Chilled water system is currently operating sufficiently, but there may be room for additional cost/energy savings through optimization.
Heating Hot Water		
 The heating water plant is less than 10 years old and is not recommended to be changed at this time. 	No work recommended at this time.	Existing infrastructure is current and requires little to no modifications.
 Any heating water piping to be replaced in the building should be sized for 140/110 plant temperatures, allowing for a condensing boiler system to be installed when the current plant is due for replacement. 	Replacements shall occur at same time as equipment replacements. Provide building standard that any replacement equipment shall also size coils (for example, fan coils when they are replaced).	By making the change now, it allows for a future energy efficient boiler plant. If the coils are not changed over now, when the current boiler plant is up for replacement, all coils may need to be replaced.
Air Distribution Systems		
Fan Coils		
 Replace all FCU's not recently replaced. 	Work to be performed when each wing is shut down and employees are relocated.	By providing flow control of outside air to each heat pump, the system will be brought up to the 2015 code. This system will be more efficient than systems being installed under the 2012 code and equally efficient

KING COUNTY COURTHOUSE Ordinance 18189 | Project No. 1124472 Proviso P5 Response



22 July 2016



to new systems being required under

the 2015 code.

Priority Description

System is operating appropriately, immediate optimization not required.

System is operating appropriately, immediate replacement not required.

System is operating appropriately, immediate replacement not required.

If applicable; most FCUs are in good shape.





Priority 1		
List of Possible Projects	Phasing and Constructability	Potential Benefits
Electrical		
Lighting		
 Replace Existing Lighting with LED Luminaires. 	Can be conducted at any time. Requires the local area of work to be shut down during light fixture replacement.	
 Add Occupancy Sensing Lighting Control. 	Can be conducted at any time. Requires the local area of work to be shut down during construction.	
Metering Provide end use metering per Seattle Energy Code. 	When panels and transformers are being replaced on a floor by floor level, provide circuting organization to allow for easy metering of end uses. Required by the new 2015 Seattle Energy Code.	
Plumbing		
Domestic Hot Water		
 Provide dedicated domestic hot water heaters to remove from building boiler heating system. 	Replacement shall occur at same time as equipment replacements.	Modifications not crucial.



Priority Description

No life safety/property damage concerns, but this would increase energy efficiency.

Increases efficiency and reduces energy costs. LEDs simply consume significantly less power for the same performance.

No life safety/property damage concerns, but this would increase energy efficiency.

Increases efficiency and reduces energy costs. Lights automatically turn off when they aren't needed.

Modifications to the electrical system will force the system to match modern day metering requirements. If this is undesired, a code variance will have to be submitted, reviewed, and accepted by the local authorities.

Current system operating properly, immediate replacement not required.



CHAPTER 6

Estimated Timelines for Possible Projects



KING COUNTY COURTHOUSE Ordinance 18189 | Project No. 1124472 Proviso P5 Response







SECTION 6.1: PROJECT SCHEDULE - REVITALIZATION ALTERNATIVE SUMMARY

	purthouse - Alt. 2	<u> </u>		KCCH - Alter	mative 2 Summary	
tivity ID	Activity Name	Original Duration			Year	
Alternative 2	- Repairs/Upgrades/Altercations to the KCCH	2241	1	2	3 4	5
Pre-Construct		1156				
Pre-Construc		1156				
Design	5.001	565				
Permitting		440				
Construction	Procurement	320	 			
Milestones		1085				
Summary		1085				
	Notice to Proceed	0			Notice to Proceed	
	Start Phase 1 Work	0				ase 1 Work
	Complete Phase 1 Work	0	 			Complete Phase 1 Work
	Start Phase 2 Work	0				Start Phase 2 Work
		-				♦ Complete Phase 2 Wor
	Complete Phase 2 Work	0				 Start Phase 3 Work
	Start Phase 3 Work	0				♦ Start Phase 3 Work ♦ Complete Phase 3
	Complete Phase 3 Work	0	 			♦ Complete Ph ♦ Start Phase
	Start Phase 4 Work	0				
	Complete Phase 4 Work	0				♦ Cor
	Start Phase 5 Work	0				♦ Sta
A200990	Complete Phase 5 Work	0				
A201000	Start Phase 6 Work	0				
A201010	Complete Phase 6 Work	0				
A201020	Start Phase 7 Work	0				
A201030	Complete Phase 7 Work	0				
A201040	Start Phase 8 Work	0				
A201050	Complete Phase 8 Work	0				
A201060	Project Complete	0	 			
Building Wide	3	615				
Building Exte		480				
	/Upgrades - Building Wide	270				
Electrical / Lig		165				
Low Voltage		45	 			
HVAC		240				
Phase 1		120				
Building Exte	arior	120				
Building Int -		100				
-	/Upgrades - Phased	115	 			
Electrical / Lig		90				
Low Voltage	gnung	50				
HVAC		85				
Plumbing		25	 			
Phase 2		115				
Building Exte		115				
Building Int -		100				
	/Upgrades - Phased	115				
Electrical / Lig	ghting	90	 			
Low Voltage		50				
HVAC		85				
Plumbing		25				
Phase 3		115				
Building Exte	erior	115				

KING COUNTY COURTHOUSE Ordinance 18189 | Project No. 1124472 Proviso P5 Response



		29-Jun-16 08:50
0	7	0
6	7	8
rk		
nase 3 Work		
4 Work		
mplete Phase 4 Work		
art Phase 5 Work		
 Complete Phase 5 Worl 	ς.	
♦ Start Phase 6 Work		
 Complete Pha 	se 6 Work	
 Start Phase 7 		
	plete Phase 7 Work	
♦ Star	t Phase 8 Work	
	 Complete Phase 8 Work 	
	 Project Complete 	





SECTION 6.1: PROJECT SCHEDULE - REVITALIZATION ALTERNATIVE SUMMARY

King County Courthouse - Alt. 2			KCCH - Alterna	ative 2 Summary		
ctivity ID Activity Name	Original Duration	1	2	3	Year 4	5
Building Int - Arch.	100		2	3	4	
MEP Repairs/Upgrades - Phased	115					
Electrical / Lighting	90					
Low Voltage	50					
HVAC	85					
Plumbing	25					
Phase 4	115					
Building Exterior	115					
Building Int - Arch.	100					
MEP Repairs/Upgrades - Phased	115					
Electrical / Lighting	90					
Low Voltage	50					
HVAC	85					
Plumbing	25					
Phase 5	115					
Building Exterior	115					
Building Int - Arch.	100					
MEP Repairs/Upgrades - Phased	115					
Electrical / Lighting	90					
Low Voltage	50					
HVAC	85					
Plumbing	25					
Phase 6	115					_
Building Exterior	115					
Building Int - Arch.	100					
	90					
MEP Repairs/Upgrades - Phased Electrical / Lighting	90					
Low Voltage	50					
HVAC	85					
Plumbing	25					
Phase 7	115					
Building Exterior						
Building Int - Arch.	100					
MEP Repairs/Upgrades - Phased	90					
Electrical / Lighting	90					
Low Voltage	50					
HVAC	85					
Plumbing	25					
Phase 8	115					
Building Exterior						
Building Int - Arch.	100					
MEP Repairs/Upgrades - Phased	90					
Electrical / Lighting	90					
Low Voltage	50					
HVAC	85					
Plumbing	25					

KING COUNTY COURTHOUSE Ordinance 18189 | Project No. 1124472 Proviso P5 Response





		29-Jun-16 08:50
e	7	0
6	7	8
-		
·		
—		
	_	
開開開 NA-NA11	EN Com	
	LEN CON L	ARK
	BS	
ASSOCIA	TES DESIGN	GROUP PLLC



	Courthouse - Alt. 2			KCCH - Alternative 2				
ivity ID	Activity Name	Original Duration		2	2	4	Year 5	
Alternative	2 - Repairs/Upgrades/Altercations to the KCCH	2241	1	2	3	4	5	6
Pre-Constru		1156						
Pre-Constr		1156						
Design		565						
A200010	KC Design Services Procurement	200	KC De	esign Services Procurement				
A200020	Design	365		Design				
Permitting	Design	440						
A200030	King County Landmarks Commission Process	220			King County Landm	arks Commission Process		
A200030		220				ermitting and County approvals		
	Permitting and County approvals					initiality and county approvaio		
	on Procurement	320				Construction Bid/Awa	ard	
A200480	Construction Bid/Award	320						
A200050	Secure Off-Site Office Space and Perform TI	180				Secure On-Site Onic	e Space and Perform TI	
Milestones		1085						
Summary		1085						
A200550	Notice to Proceed	0				Notice to Proceed		
A200460	Start Phase 1 Work	0					ase 1 Work	
A200500	Complete Phase 1 Work	0				•	Complete Phase 1 Work	K
A200920	Start Phase 2 Work	0				•	Start Phase 2 Work	
A200930	Complete Phase 2 Work	0					 Complete Phase 	se 2 Work
A200940	Start Phase 3 Work	0					Start Phase 3	Work
A200950	Complete Phase 3 Work	0					♦ Comp	lete Phase 3 Work
A200960	Start Phase 4 Work	0					♦ Start	Phase 4 Work
A200970	Complete Phase 4 Work	0						 Complete Phase 4 Work
A200980	Start Phase 5 Work	0						 Start Phase 5 Work
A200990	Complete Phase 5 Work	0						Complete Phase 5
A201000	Start Phase 6 Work	0						♦ Start Phase 6 Wor
A201010	Complete Phase 6 Work	0						♦ Complete
A201010	Start Phase 7 Work	0						♦ Start Pha
		0						¢ otait i na
A201030	Complete Phase 7 Work	0						• •
A201040	Start Phase 8 Work	0						••••
A201050	Complete Phase 8 Work	0						
A201060	Project Complete	0						
Building Wi	ide	615						
Building Ex	xterior	480						
A200470	Install Scaffolding on East Side of Building for Phases 1 - 4	30				Install S	caffolding on East Side	of Building for Phases 1 - 4
A200560	Install Scaffolding on West Side of Building for Phases 5 - 8	30						Install Scaffolding on West S
MEP Repai	irs/Upgrades - Building Wide	270						
Electrical /	Lighting	165						
A200310	Build vertical chases for new bus ducts	120				Build vertica	al chases for new bus du	icts
A200320	Construct new bus ducts	45				Construe	ct new bus ducts	
Low Voltage	le	45						
A200260	Trace low voltage system and test for redundancy	45				Trace low voltage	system and test for red	undancy
HVAC		240						
A200390	Replace cooling towers	45				Replace cooling	towers	
A200400	Remove unused piping from utility shafts	30				Remove I	unused piping from utility	r shafts
A200510	Replace Chilled Water Pumps and Controls (VFDs)	45				E Replace	Chilled Water Pumps ar	nd Controls (VFDs)
A200530	HVAC controls upgrade	90					VAC controls upgrade	
A200520	Replace dampers and actuators on louvers	30					ace dampers and actua	itors on louvers
A200410	Replace air handling units in Fan Room	45					Replace air handling uni	
		120					3 ·	

KING COUNTY COURTHOUSE Ordinance 18189 | Project No. 1124472 Proviso P5 Response





			29-Jun-16 08	:47
	7	8	9	10
	ork			
(C W			
	nase 6 Work 7 Work			
	nplete Phase 7 Work			
	rt Phase 8 Work			
	♦ Complete Phase 8 Wo	ĸ		
	 Project Complete 			
ā	o of Ruilding for Rhooos 6	ō		
IG	e of Building for Phases 5 -	þ		





vity ID	Courthouse - Alt. 2	Original	KCCH - Alternative 2	
,		Duration	1 2 3 4 5	6
Building Ex	xterior	120		
A200060	Remove Alum. Windows/Louvers/Curtain Walls	15	Remove Alum. Windows/Louvers/C	
A200070	Temp Weathertight coverings where required	5	Temp Weathertight coverings where	required
A200080	Seismic upgrade of HCT infill walls	45	Seismic upgrade of HCT infill wa	alls
A200090	Seismic upgrade of brick masonry veneer	45	Seismic upgrade of brick masor	nry veneer
A200100	Repair damaged sills and lintels	25	Repair damaged sills and linte	ls
A200110	Rehabilitate in place historic windows	45	Rehabilitate in place histor	ic windows
A200130	Repair historic metal windows/lower floors	30	Repair historic metal window	vs/lower floors
A200140	Repoint and clean brick masonry	40	Repoint and clean brick ma	asonry
Building Int	t - Arch.	100		
A200540	Move stakeholder groups to Leased Space	5	Move stakeholder groups to Leased	I Space
A200150	Construct new Electrical Rooms	45	Construct new Electrical Rooms	
A200200	Remodel/add restrooms	45	Remodel/add restrooms	
A200210	Remove Existing Ceiling	5	Remove Existing Ceiling	
A200220	Retrofit Existing Fluorescent Fixtures	10	Retrofit Existing Fluorescent Fixtu	res
A200160	Clean Vertical MEP Shafts and Risers	15	Clean Vertical MEP Shafts and	l Risers
A200170	Install Strongbacking at the HCT - at Vertical MEP Shafts	15	Install Strongbacking at the HC	CT - at Vertical MEP Shafts
A200230	New Seismically-Braced Ceiling	10	New Seismically-Braced Ceiling	9
A200240	New Firestopping	10	New Firestopping	
A200180	Install Fire Rated Shaft Liner in MEP Chases	20	Install Fire Rated Shaft Liner	in MEP Chases
A200250	New Signage and Way finding	10	■ New Signage and Wayfinding	
A200190	Install Work Platforms/Lighting in MEP Chases	15	□ Install Work Platforms/Light	ing in MEP Chases
	rs/Upgrades - Phased	115		
Electrical / I		90		
	Rewire construction sections to new bus ducts	15	Rewire construction sections to r	new bus ducts
A200340	Replace 208V panels and transformers during phased construct	15	■ Replace 208V panels and transf	
A200350	Replace 200V panels and transformers during phased construction	15	Replace 208V motor control ce	
A200350		15	Trace wires/conduit and label	
A200300	Trace wires/conduit and label all equipment Replace existing lighting with LED fixtures during phased const	15	■ Replace existing lighting wit	
			Reconfigure electrical for a	
A200380	Reconfigure electrical for any wall demolition/reconfiguration	15		
Low Voltage		50	Remove abandoned equipment and	doobling
A200270	Remove abandoned equipment and cabling	20	Remove abandoned equipment and Remove abandoned communication	-
A200280	Remove abandoned communication equipment	20		
A200290	Remove abandoned communication cabling	20	Remove abandoned communication Remove abandoned communication	-
A200300	Install support and reorganize low voltage system cabling	30	Install support and reorganize lo	w voltage system cabling
HVAC		85		
A200420	Replace hydroponic pumps and piping	25	Replace hydroponic pumps and pi	
A200430	Install drip pans and piping for fan coil units	25	Install drip pans and piping for fa	
A200440	Reseal/insulate existing ductwork	20	Reseal/insulate existing ductw	
A200450	Test/repair heating hot water piping	15	Test/repair heating hot water	piping
Plumbing		25		
A200490	Upgrade existing plumbing and fixtures	25	Upgrade existing plumbing and fix	tures
Phase 2		115		
Building Ex	xterior	115		
A200570	Remove Alum. Windows/Louvers/Curtain Walls	15	Remove Alum. Windows/L	
A200580	Temp Weathertight coverings where required	5	I Temp Weathertight coverin	-
A200590	Seismic upgrade of HCT infill walls	45	Seismic upgrade of HC	T infill walls
A200600	Seismic upgrade of brick masonry veneer	45	Seismic upgrade of brid	ck masonry veneer
A200610	Repair damaged sills and lintels	25	Repair damaged sills	and lintels
A200620	Rehabilitate in place historic windows	40	Rehabilitate in pla	ce historic windows

KING COUNTY COURTHOUSE Ordinance 18189 | Project No. 1124472 Proviso P5 Response





			29-Jun-16 08	:47
	7	8	9	10
īū	ction			
ICI	ion			
d	construction			
	ion			





King County Courthous					KC	CH - Alternative 2				
vity ID Activity Na	ame	Original Duration	1	2		3	4	Year 5		6
A200630 Repair hi	istoric metal windows/lower floors	30	· · ·	2		5	4		metal windows/lowe	er floors
A200640 Repoint	and clean brick masonry	40						Repoint and cl	ean brick masonry	
Building Int - Arch.	- -	100								
-	akeholder groups new space	5						Move stakeholder grou	ps new space	
	ct new Electrical Rooms	45						Construct new Elec	trical Rooms	
	I/add restrooms	45		 				Remodel/add restro	oms	
	Existing Ceiling	5					0	Remove Existing Ceili		
	Existing Fluorescent Fixtures	10					-	Retrofit Existing Fluor	-	
	smically-Braced Ceiling	10					·	New Seismically-Bra		
		10						New Firestopping	g	
				 				New Signage and V	/avfinding	
	nage and Wayfinding	10						Clean Vertical ME		~
	ertical MEP Shafts and Risers	15						_		
	trongbacking at the HCT - at Vertical MEP Shafts	15						Install Strongback	÷	
A200690 Install Fi	ire Rated Shaft Liner in MEP Chases	20						Install Fire Rated		
A200700 Install W	/ork Platforms/Lighting in MEP Chases	15		 				Install Work Pla	tforms/Lighting in N	MEP Chas
MEP Repairs/Upgrad	les - Phased	115								
Electrical / Lighting		90								
A200770 Rewire c	construction sections to new bus ducts	15						Rewire construction	sections to new bu	is ducts
A200780 Replace	208V panels and transformers during phased construc	15						Replace 208V panel	els and transformers	s during p
A200790 Replace	208V motor control centers during phased construction	15						Replace 208V mo	tor control centers	during pha
A200800 Trace wi	ires/conduit and label all equipment	15		 				Trace wires/cond	luit and label all equ	uipment
A200810 Replace	existing lighting with LED fixtures during phased const	15						Replace existin	g lighting with LED	fixtures d
A200820 Reconfig	gure electrical for any wall demolition/reconfiguration	15						Reconfigure el	ectrical for any wall	II demolitio
Low Voltage		50								
	abandoned equipment and cabling	20						Remove abandoned e	quipment and cabli	ing
	abandoned communication equipment	20		 				Remove abandoned c		
	abandoned communication cabling	20						Remove abandoned c		-
	*	30					-	Install support and		•
	upport and reorganize low voltage system cabling									age syste
HVAC		85					_	Bonlago hydrononia r		
· ·	hydroponic pumps and piping	25		 			L	Replace hydroponic p		
	rip pans and piping for fan coil units	25						Install drip pans an		units
A200890 Reseal/ir	nsulate existing ductwork	20						Reseal/insulate ex		
A200900 Test/repa	air heating hot water piping	15						Test/repair heating	ng hot water piping	
Plumbing		25								
A200910 Upgrade	existing plumbing and fixtures	25					6	Upgrade existing plur	nbing and fixtures	
Phase 3		115		 						
Building Exterior		115								
A201070 Remove	Alum. Windows/Louvers/Curtain Walls	15						Remove Alur	n. Windows/Louvers	s/Curtain
A201080 Temp We	eathertight coverings where required	5						Temp Weathe	tight coverings whe	ere require
A201090 Seismic	upgrade of HCT infill walls	45						Seismic u	ograde of HCT infill	walls
	upgrade of brick masonry veneer	45		 				Seismic u	ograde of brick mas	sonry vene
	amaged sills and lintels	25						Repair d	amaged sills and lir	ntels
· .	tate in place historic windows	40							pilitate in place hist	
	istoric metal windows/lower floors	30							historic metal wind	
· · ·	and clean brick masonry	40							nt and clean brick r	
· ·			,	 						
Building Int - Arch.		100						Move stakebo	lder groups new op	
	akeholder groups new space	5							Ider groups new sp	
	ct new Electrical Rooms	45							new Electrical Roor	IIIS
A201210 Remodel	I/add restrooms	45						Remodel/a		
A201220 Remove	Existing Ceiling	5						Remove Exis	ting Ceiling	

KING COUNTY COURTHOUSE Ordinance 18189 | Project No. 1124472 Proviso P5 Response





			29-Jun-16 08	:47
	7	8	9	10
9 5	Shafts			
	d construction construction			
	phased construction			
ec	configuration			
a	bling			
lls				
113	*			
00	rs			
2				





King County Courtho	ouse - Alt. 2 ty Name	Original			KCCH - Alternativ		Year	
	ly Name	Duration	1	2	3	4	5	6
A201230 Retro	ofit Existing Fluorescent Fixtures	10						ing Fluorescent Fixtures
A201240 New	Seismically-Braced Ceiling	10						cally-Braced Ceiling
A201250 New	Firestopping	10					New Firesto	pping
A201260 New	Signage and Wayfinding	10					New Signa	ge and Wayfinding
A201170 Clear	n Vertical MEP Shafts and Risers	15					Clean Ver	tical MEP Shafts and Risers
A201180 Insta	all Strongbacking at the HCT - at Vertical MEP Shafts	15					Install Str	ongbacking at the HCT - at Ve
A201190 Insta	all Fire Rated Shaft Liner in MEP Chases	20					Install F	ire Rated Shaft Liner in MEP
A201200 Insta	all Work Platforms/Lighting in MEP Chases	15					Install	Work Platforms/Lighting in ME
MEP Repairs/Upg	rades - Phased	115						
Electrical / Lighting	9	90						
A201270 Rewi	ire construction sections to new bus ducts	15					Rewire cons	struction sections to new bus
A201280 Repla	ace 208V panels and transformers during phased construc	15					Replace 20	08V panels and transformers of
A201290 Repla	ace 208V motor control centers during phased construction	15					Replace 2	208V motor control centers du
A201300 Trace	e wires/conduit and label all equipment	15					Trace with the second secon	ires/conduit and label all equi
A201310 Repla	ace existing lighting with LED fixtures during phased const	15					Replac	e existing lighting with LED fi
A201320 Reco	onfigure electrical for any wall demolition/reconfiguration	15					Recor	figure electrical for any wall o
Low Voltage		50						
	ove abandoned equipment and cabling	20					Remove abar	ndoned equipment and cabling
	ove abandoned communication equipment	20					Remove abar	ndoned communication equipr
	ove abandoned communication cabling	20					Remove abar	ndoned communication cablin
	all support and reorganize low voltage system cabling	30					🔲 Install supp	port and reorganize low voltag
HVAC		85						
	ace hydroponic pumps and piping	25					Replace hydr	oponic pumps and piping
	all drip pans and piping for fan coil units	25						pans and piping for fan coil u
	eal/insulate existing ductwork	20						sulate existing ductwork
	/repair heating hot water piping	15						air heating hot water piping
Plumbing	repair reading for water piping	25						
	ade existing plumbing and fixtures	25						existing plumbing and fixture
		115						
Phase 4		115						
A201420 Remo	ove Alum. Windows/Louvers/Curtain Walls	15					Rem	ove Alum. Windows/Louvers/
	p Weathertight coverings where required	5						Weathertight coverings where
		45						eismic upgrade of HCT infill w
	mic upgrade of HCT infill walls	45						eismic upgrade of brick maso
	mic upgrade of brick masonry veneer							Repair damaged sills and linte
	air damaged sills and lintels	25						 Rehabilitate in place histor
	abilitate in place historic windows	40						Repair historic metal window
	air historic metal windows/lower floors	30						-
	bint and clean brick masonry	40					-	Repoint and clean brick ma
Building Int - Arch		100					I Move	stakeholder groups new spac
	e stakeholder groups new space	5						stakeholder groups new space
	struct new Electrical Rooms	45						onstruct new Electrical Rooms
	odel/add restrooms	45						emodel/add restrooms
	ove Existing Ceiling	5						ove Existing Ceiling
	ofit Existing Fluorescent Fixtures	10						ofit Existing Fluorescent Fixtu
	Seismically-Braced Ceiling	10						v Seismically-Braced Ceiling
	Firestopping	10						w Firestopping
A201610 New	Signage and Wayfinding	10						ew Signage and Way finding
A201530 Clear	n Vertical MEP Shafts and Risers	15						Clean Vertical MEP Shafts an
A201540 Insta	all Strongbacking at the HCT - at Vertical MEP Shafts	15						nstall Strongbacking at the H
A201570 Insta	all Fire Rated Shaft Liner in MEP Chases	20						Install Fire Rated Shaft Liner

KING COUNTY COURTHOUSE Ordinance 18189 | Project No. 1124472 Proviso P5 Response





		29-Jun-16 08:47					
	7	8	9	10			
īċ	al MEP Shafts						
٦a	ses						
۰ (Chases						
ĴĊ	ts						
	ng phased construction						
٦g	phased construction						
	nt						
	es during phased construction	n					
'n	blition/reconfiguration						
ent	t						
ŝÿ	stem cabling						
s							
irt	ain Walls						
e	quired						
ls							
y	veneer						
;							
Ŵ	indows						
s/I	ower floors						
0	nry						
s							
Ri	sers						
	at Vertical MEP Shafts						
۱I	MEP Chases						
		1	1	L			





ity ID	Courthouse - Alt. 2 Activity Name	Original		KCCH - Alternative 2	Year	
		Duration	1 2	3 4	5	6
A201600	Install Work Platforms/Lighting in MEP Chases	15			I I	nstall Work Platforms/Lightin
MEP Repai	irs/Upgrades - Phased	115				
Electrical /	Lighting	90				
A201620	Rewire construction sections to new bus ducts	15			Rewin	e construction sections to ne
A201630	Replace 208V panels and transformers during phased construc	15			Repl	lace 208V panels and transfo
A201640	Replace 208V motor control centers during phased construction	15			Rer	place 208V motor control cer
A201650	Trace wires/conduit and label all equipment	15			Tr	ace wires/conduit and label a
A201660	Replace existing lighting with LED fixtures during phased const	15			∎ F	Replace existing lighting with
A201670	Reconfigure electrical for any wall demolition/reconfiguration	15				Reconfigure electrical for an
Low Voltage	e	50				
A201680	Remove abandoned equipment and cabling	20			Remov	e abandoned equipment and
A201690	Remove abandoned communication equipment	20			Remov	e abandoned communication
A201700	Remove abandoned communication cabling	20			Remov	e abandoned communication
A201710	Install support and reorganize low voltage system cabling	30			🔲 Insta	all support and reorganize low
HVAC		85				
A201720	Replace hydroponic pumps and piping	25			Replac	e hydroponic pumps and pip
A201720		25				all drip pans and piping for far
	Install drip pans and piping for fan coil units					seal/insulate existing ductwo
A201740	Reseal/insulate existing ductwork	20				est/repair heating hot water p
A201750	Test/repair heating hot water piping	15				
Plumbing		25				
A201760	Upgrade existing plumbing and fixtures	25				grade existing plumbing and
Phase 5		115				
Building Ex	xterior	115				
A201770	Remove Alum. Windows/Louvers/Curtain Walls	15				Remove Alum. Windows/Lo
A201780	Temp Weathertight coverings where required	5			I	Temp Weathertight covering
A201790	Seismic upgrade of HCT infill walls	45				Seismic upgrade of HCT
A201800	Seismic upgrade of brick masonry veneer	45			-	Seismic upgrade of brick
A201810	Repair damaged sills and lintels	25				Repair damaged sills a
A201820	Rehabilitate in place historic windows	40				Rehabilitate in place
A201830	Repair historic metal windows/lower floors	30				Repair historic meta
A201840	Repoint and clean brick masonry	40				Repoint and clean t
Building In	it - Arch.	100				
A201850	Move stakeholder groups new space	5			1	Move stakeholder groups ne
A201860	Construct new Electrical Rooms	45				Construct new Electrical
A201870	Remodel/add restrooms	45				Remodel/add restrooms
A201900	Remove Existing Ceiling	5				Remove Existing Ceiling
A201900	Retrofit Existing Fluorescent Fixtures	10				Retrofit Existing Fluoresce
	-					New Seismically-Braced C
A201930	New Seismically-Braced Ceiling	10				New Firestopping
A201940	New Firestopping	10				
A201960	New Signage and Wayfinding	10				New Signage and Way fir Clean Vertical MEP Sha
A201880	Clean Vertical MEP Shafts and Risers	15				
A201890	Install Strongbacking at the HCT - at Vertical MEP Shafts	15				Install Strongbacking a
A201920	Install Fire Rated Shaft Liner in MEP Chases	20				Install Fire Rated Sha
A201950	Install Work Platforms/Lighting in MEP Chases	15				Install Work Platform
MEP Repai	irs/Upgrades - Phased	115				
Electrical /	Lighting	90				
A201970	Rewire construction sections to new bus ducts	15				 Rewire construction section
A201980	Replace 208V panels and transformers during phased construc	15				Replace 208V panels ar
A201990	Replace 208V motor control centers during phased construction	15				Replace 208V motor co
A202000	Trace wires/conduit and label all equipment	15				Trace wires/conduit ar

KING COUNTY COURTHOUSE Ordinance 18189 | Project No. 1124472 Proviso P5 Response





			29-Jun-16 08:47			
	7	8	9	10		
ng	in MEP Chases					
ew	bus ducts					
orr	ners during phased construc	tion				
nte	rs during phased construction	n				
all	equipm ent					
L	ED fixtures during phased co	instruction				
y	wall demolition/reconfiguration	in				
С	abling			+		
۱e	quipment					
۱c	abling					
v v	oltage system cabling					
oin	g					
n q	coil units					
ork						
ipi	ng					
fi	tures			L		
ou	vers/Curtain Walls					
	where required					
	fill walls					
	nasonry veneer					
	d lintels					
	historic windows					
	vindows/lower floors					
	ck masonry					
214	space					
	tooms					
n+	Fixtures					
	lling					
Je	···· '9					
	ing					
	ing ts and Risers					
		vofta				
	he HCT - at Vertical MEP Sh	ans				
	Liner in MEP Chases					
ns	Lighting in MEP Chases					
	ns to new bus ducts					
	transformers during phased					
	trol centers during phased co	nstruction				
nd	l label all equipment					
-						





King County Cou	activity Name	Original	KCCH - Alternative 2	
		Duration	1 2 3 4 5	6
A202010 F	Replace existing lighting with LED fixtures during phased const	15		Replace existing lig
A202020 F	Reconfigure electrical for any wall demolition/reconfiguration	15		Reconfigure electr
Low Voltage		50		
A202030 F	Remove abandoned equipment and cabling	20		Remove abandoned equip
A202040 F	Remove abandoned communication equipment	20		Remove abandoned com
A202050 F	Remove abandoned communication cabling	20		Remove abandoned com
A202060 I	nstall support and reorganize low voltage system cabling	30		Install support and reor
HVAC		85		
A202070 F	Replace hydroponic pumps and piping	25		Replace hydroponic pum
	nstall drip pans and piping for fan coil units	25		Install drip pans and pi
	Reseal/insulate existing ductwork	20		Reseal/insulate exist
	est/repair heating hot water piping	15		Test/repair heating I
Plumbing		25		
	Jpgrade existing plumbing and fixtures	25		Upgrade existing plumb
Phase 6		115		pg
	ier.			
Building Exter		115		Remove Alum. V
	Remove Alum. Windows/Louvers/Curtain Walls	15		Temp Weathertig
	emp Weathertight coverings where required	5		
	Seismic upgrade of HCT infill walls	45		Seismic upgra
A202150 S	Seismic upgrade of brick masonry veneer	45		Seismic upgra
A202160 F	Repair damaged sills and lintels	25		Repair dam
A202170 F	Rehabilitate in place historic windows	40		Rehabili
A202180 F	Repair historic metal windows/lower floors	30		Repair hi
A202190 F	Repoint and clean brick masonry	40		Repoint
Building Int - A	vrch.	100		
A202200	Nove stakeholder groups new space	5		Move stakeholde
A202210 0	Construct new Electrical Rooms	45		Construct nev
A202220 F	Remodel/add restrooms	45		Remodel/add
A202250 F	Remove Existing Ceiling	5		Remove Existing
A202260 F	Retrofit Existing Fluorescent Fixtures	10		Retrofit Existing
A202280 N	lew Seismically-Braced Ceiling	10		New Seismical
	Jew Firestopping	10		New Firestopp
	lew Signage and Wayfinding	10		New Signage
	Clean Vertical MEP Shafts and Risers	15		Clean Vertic
	nstall Strongbacking at the HCT - at Vertical MEP Shafts	15		Install Stron
	nstall Fire Rated Shaft Liner in MEP Chases	20		Install Fire
	nstall Work Platforms/Lighting in MEP Chases	15		Install Wo
-	Jpgrades - Phased	90		
Electrical / Ligh	-	90		Rewire construct
	Rewire construction sections to new bus ducts	15		_
	Replace 208V panels and transformers during phased construc	15		■ Replace 208V
A202340 F	Replace 208V motor control centers during phased construction	15		Replace 208V
	race wires/conduit and label all equipment	15		Trace wires/
A202360 F	Replace existing lighting with LED fixtures during phased const	15		Replace ex
A202370 F	Reconfigure electrical for any wall demolition/reconfiguration	15		Reconfigure
Low Voltage		50		
A202380 F	Remove abandoned equipment and cabling	20		Remove abando
A202390 F	Remove abandoned communication equipment	20		Remove abando
A202400 F	Remove abandoned communication cabling	20		Remove abando
A202410 I	nstall support and reorganize low voltage system cabling	30		Install support

KING COUNTY COURTHOUSE Ordinance 18189 | Project No. 1124472 Proviso P5 Response



		29-Jun-16 08	:47
7	8	9	10
nting with LED fixtures during p	hased construction		
cal for any wall demolition/reco	nfiguration		
ment and cabling			
unication equipment			
unication cabling			
anize low voltage system cabl	ing		
s and piping			
ng for fan coil units			
g ductwork			
t water piping			
g and fixtures			
ndows/Louvers/Curtain Walls			
coverings where required			
le of HCT infill walls			
le of brick masonry veneer			
ed sills and lintels			
e in place historic windows			
oric metal windows/lower floors			
nd clean brick masonry			
groups new space			
Electrical Rooms			
estrooms			
Ceiling			
Iuorescent Fixtures			
Braced Ceiling			
g			
nd Wayfinding			
MEP Shafts and Risers			
backing at the HCT - at Vertica			
Platforms/Lighting in MEP Ch	lases		
on sections to new bus ducts			
inels and transformers during p	hased construction		
notor control centers during ph			
	ased construction		
nduit and label all equipment ing lighting with LED fixtures o	luring phased construction		
electrical for any wall demolitie			
ed equipment and cabling			
ed equipment and cabling ed communication equipment			
ed communication cabling	tem cabling		
and reorganize low voltage sys	tem cability		





King County Courthouse - Alt. 2				KCCH - Alternative 2	29-Jun-16 08:4		
ivity ID A	Activity Name	Original Duration	1 2	3 4	Year 5	6 7 8	9
HVAC		85	1				3
A202420 F	Replace hydroponic pumps and piping	25				 Replace hydroponic pumps and piping 	
	nstall drip pans and piping for fan coil units	25				Install drip pans and piping for fan coil units	
	Reseal/insulate existing ductwork	20				Reseal/insulate existing ductwork	
	Test/repair heating hot water piping	15				Test/repair heating hot water piping	
Plumbing		25					
	Jpgrade existing plumbing and fixtures	25				Upgrade existing plumbing and fixtures	
Phase 7		115					
	de a	115					
Building Exter		115				Remove Alum. Windows/Louvers/Curtain Walls	
	Remove Alum. Windows/Louvers/Curtain Walls	15					
	Temp Weathertight coverings where required	5				Temp Weathertight coverings where required	
	Seismic upgrade of HCT infill walls	45				Seismic upgrade of HCT infill walls	
A202500 S	Seismic upgrade of brick masonry veneer	45				Seismic upgrade of brick masonry veneer	
A202510 F	Repair damaged sills and lintels	25				Repair damaged sills and lintels	
A202520 F	Rehabilitate in place historic windows	40				Rehabilitate in place historic windows	
A202530 F	Repair historic metal windows/lower floors	30				Repair historic metal windows/lower floors	
A202540 F	Repoint and clean brick masonry	40				Repoint and clean brick masonry	
Building Int - A	Arch.	100					
A202550 N	Move stakeholder groups new space	5				Move stakeholder groups new space	
A202560 0	Construct new Electrical Rooms	45				Construct new Electrical Rooms	
A202570 F	Remodel/add restrooms	45				Remode/add restrooms	
A202600 F	Remove Existing Ceiling	5				Remove Existing Ceiling	
	Retrofit Existing Fluorescent Fixtures	10				Retrofit Existing Fluorescent Fixtures	
	New Seismically-Braced Ceiling	10				New Seismically-Braced Ceiling	
	New Firestopping	10				New Firestopping	
	New Signage and Way finding	10				New Signage and Way finding	
	Clean Vertical MEP Shafts and Risers	15				Clean Vertical MEP Shafts and Risers	
		15				 Install Strongbacking at the HCT - at Vertical MEP Shafts 	
	nstall Strongbacking at the HCT - at Vertical MEP Shafts	15				Install Fire Rated Shaft Liner in MEP Chases	
	nstall Fire Rated Shaft Liner in MEP Chases	20					
	nstall Work Platforms/Lighting in MEP Chases	15				Install Work Platforms/Lighting in MEP Chases	
	Jpgrades - Phased	90					
Electrical / Ligh		90					
A202670 F	Rewire construction sections to new bus ducts	15				Rewire construction sections to new bus ducts	
	Replace 208V panels and transformers during phased construc	15				Replace 208V panels and transformers during phased construction	
A202690 F	Replace 208V motor control centers during phased construction	15				Replace 208V motor control centers during phased construction	
A202700 T	Trace wires/conduit and label all equipment	15				Trace wires/conduit and label all equipment	
A202710 F	Replace existing lighting with LED fixtures during phased const	15				Replace existing lighting with LED fixtures during phased constru-	ction
A202720 F	Reconfigure electrical for any wall demolition/reconfiguration	15				Reconfigure electrical for any wall demolition/reconfiguration	
Low Voltage		50					
A202730 F	Remove abandoned equipment and cabling	20				Remove abandoned equipment and cabling	
A202740 F	Remove abandoned communication equipment	20				Remove abandoned communication equipment	
A202750 F	Remove abandoned communication cabling	20				Remove abandoned communication capling	
	nstall support and reorganize low voltage system cabling	30				Install support and reorganize low voltage system cabling	
HVAC		85					
	Replace hydroponic pumps and piping	25				Replace hydroponic pumps and piping	
	nstall drip pans and piping for fan coil units	25				Install dip pans and piping for fan coil units	
		20				 Reseal/insulate existing ductwork 	
	Reseal/insulate existing ductwork	15				 Test/repair heating hot water piping 	
	Test/repair heating hot water piping	15					
Plumbing		25					
A202810 L	Jpgrade existing plumbing and fixtures	25				Upgrade existing plumbing and fixtures	

KING COUNTY COURTHOUSE Ordinance 18189 | Project No. 1124472 Proviso P5 Response









King County Courthouse - Alt. 2			KCCH - Alternative 2							
tivity ID	Activity Name	Original Duration		Year						
Phase 8		115		1 2		3	4	5	6	
	interior	115								
Building E A202820	Remove Alum. Windows/Louvers/Curtain Walls	15							•	
A202820		5								
	Temp Weathertight coverings where required	5							· · ·	
A202840	Seismic upgrade of HCT infill walls	45								
A202850	Seismic upgrade of brick masonry veneer	45							-	
A202860	Repair damaged sills and lintels	25								
A202870	Rehabilitate in place historic windows	40								
A202880	Repair historic metal windows/lower floors	30								
A202890	Repoint and clean brick masonry	40								
Building In	nt - Arch.	100								
A202900	Move stakeholder groups new space	5							0	
A202910	Construct new Electrical Rooms	45								
A202920	Remodel/add restrooms	45								
A202930	Remove Existing Ceiling	5							0	
A202940	Retrofit Existing Fluorescent Fixtures	10							0	
A202950	New Seismically-Braced Ceiling	10							1	
A202960	New Firestopping	10								
A202970	New Signage and Wayfinding	10								
A202980	Clean Vertical MEP Shafts and Risers	15								
A202990	Install Strongbacking at the HCT - at Vertical MEP Shafts	15								
A203000	Install Fire Rated Shaft Liner in MEP Chases	20								
A203010	Install Work Platforms/Lighting in MEP Chases	15								
	irs/Upgrades - Phased	90								
Electrical /		90								
A203020	Rewire construction sections to new bus ducts	15								
A203020	Replace 208V panels and transformers during phased construct	15								
A203040	Replace 208V motor control centers during phased construction									
A203050	Trace wires/conduit and label all equipment	15								
A203060	Replace existing lighting with LED fixtures during phased const	15								
A203070	Reconfigure electrical for any wall demolition/reconfiguration	15								
Low Voltag		50								
A203080	Remove abandoned equipment and cabling	20								
A203090	Remove abandoned communication equipment	20								
A203100	Remove abandoned communication cabling	20								
A203110	Install support and reorganize low voltage system cabling	30								
HVAC		85								
A203120	Replace hydroponic pumps and piping	25								
A203130	Install drip pans and piping for fan coil units	25								
A203140	Reseal/insulate existing ductwork	20								
A203150	Test/repair heating hot water piping	15								
Plumbing		25								
A203160	Upgrade existing plumbing and fixtures	25								





_			29-Jun-16 08	:47
	7	8	9	10
Re	emove Alum. Windows/Louve	ers/Curtain Walls		
	np Weathertight coverings w			
	Seismic upgrade of HCT inf			
	Seismic upgrade of brick ma			
	Repair damaged sills and	-		
	Rehabilitate in place his			
	 Repair historic metal with 			
	Repoint and clean brick			
۸o	ve stakeholder groups new s	pace		
	Construct new Electrical Ro	oms		
	Remodel/add restrooms			
٦e	move Existing Ceiling			
Ŕ	etrofit Existing Fluorescent F	ixtures		
Ν	lew Seismically-Braced Ceili	ng		
	New Firestopping			
	New Signage and Wayfindin	g		
	Clean Vertical MEP Shafts	and Risers		
Ē	Install Strongbacking at the	e HCT - at Vertical MEP Sha	fts	
	Install Fire Rated Shaft L	iner in MEP Chases		
	Install Work Platforms/L	ighting in MEP Chases		
Řē	wire construction sections to	o new bus ducts		
F	Replace 208V panels and trar	nsformers during phased con	struction	
ו	Replace 208V motor control	centers during phased const	truction	
	Trace wires/conduit and lab	el all equipment		
¢	Replace existing lighting v	vith LED fixtures during phas	ed construction	
	Reconfigure electrical for	any wall demolition/reconfig	uration	
R	emove abandoned equipmen	t and cabling		
	emove abandoned communio			
	emove abandoned communi	-		
j	Install support and reorganiz	e low voltage system cablin	g	
	eplace hydroponic pumps ar			
	Install drip pans and piping f			
] Reseal/insulate existing du			
	Test/repair heating hot wa	ater piping		
U	Ipgrade existing plumbing an	d fixtures		





SECTION 6.2: NEW CONSTRUCTION PROJECT SCHEDULE

King County	/ Courthouse - New Construction			KCCH -	New Construction		
tivity ID	Activity Name	Original Duration	1			Year	
			1	2	3	4	5
Consruct	New KCCH on New Site	2390					
Pre-Const	ruction	1550					
Pre-Cons	truction	1550					
Design		565					
A200010	KC Design Services Procurement	200		KC Design Services	i i i		
A200020	Design	365			Design		
Permitting	3	1185					
A200050	Planned Community Development (PCD) Process	500		Planned Community	Development (PCD) Process		
A200030	MUP Process	365			MUP Process		
A200040	Permitting and County approvals	220				Permitting and County a	pprovals
Construct	ion Procurement	365					
A200480	Construction Bid/Award	365					Construction Bid/Award
Milestones	6	840					
Summary	,	840					
A200550	Notice to Proceed	0					Notice to Proceed
A201060	Project Complete	0					
New Cour	thouse Construction	840					
Site Prep	eration	840					
A201070	Mobilize and clear existing site.	90					Mobilize and cl
A201080	SOE and Excavation for Building	150					s s
A201090	Base slab and walls	120					
A201100	Parking/Basement Structure	150					
A201110	Building Structure	180					
A201120	Building exterior envelope	250					
A201130	Interior Structures/Rough MEP	250					
A201140	Tenant Improvements	180					





								29-	Jun-16	08:44
		(6				7		8	3
-										
÷										
d/Award										
ed										
¦								ct Compl	oto	
								ct compi	ele	
1										
e and cle										
S	OE and I	Excavati	on for Bu	ilding						
		Base s	ab and w	alls						
_		20000								
			Parkir	ng/Basen	nent Stru	icture				
				Buildir	ng Struct	ure				
					Bu	ldina evt	erior env	elone		
1						:	:			
						Interior S	tructures	Rough I	MEP	
+						÷	🗖 Tena	nt Improv	ements	





CHAPTER 7

Status of As-Built Documentation



KING COUNTY COURTHOUSE Ordinance 18189 | Project No. 1124472 Proviso P5 Response







DEVELOPMENT OF CONFORMED AS-BUILT DRAWINGS:

Developing a conformed set of as-built drawings of the King County Courthouse is crucial to the successful and timely execution of any proposed revitalization project. Conformed as-built drawings are a comprehensive record of the existing conditions of the building and also serve as base drawings for the architects, engineers, and consultants when developing construction documents. The goal of as-built drawings is to eliminate as many unknown conditions as possible before the planning and design phases of a project.

The development of conformed as-built drawings for the King County Courthouse could proceed as follows:

- The architect would thoroughly investigate the existing construction drawings and specifications for the building, going back to the original construction of the building and through all construction projects up until the present day.
- The architect and King County Facilities Management Division would work together to create a comprehensive scope of work and itemized task list for creating the as-built drawings.
- The architect would hire a consultant to laser scan the entire building and produce drafts of the base drawings in a two-dimensional format in AutoCAD.
- The architect would field-verify and confirm the existing conditions of the building using the draft base drawings prepared by the consultant.
- After field verification by the architect, the AutoCAD drawings would serve as base drawing templates for the structural, mechanical, electrical, plumbing, and telecommunications/low voltage engineering consultants. The engineering consultants would be responsible for field verifying and confirming the drawings of the existing building systems.
- The conformed as-built architectural drawings would be used as base drawings for all new architectural drawings, such as demolition plans and new wall plans.
- The conformed as-built engineering drawings would be used as base drawings for all new engineering drawings, such as mechanical, electrical, and plumbing plans.

PRIME CONSULTANT'S PRELIMINARY OPINION OF COST:

- Surveys is provided on the next page for reference.
- and confirmation of two-dimensional base drawings and documentation: \$485,000.00
- confirmation of two-dimensional base drawings and documentation: \$80,000.00
- drawings and documentation: \$320,000.00
- contingency of \$375,000.00.
- Total preliminary opinion of cost: \$1,875,000.00



 As-built specialist consultant services, including laser scanning, photography, and draft of twodimensional AutoCAD as-built base drawings: \$615,000.00. A copy of a proposal from LNE

• Prime consultant architectural services, including site visits, field verification, measurements,

Structural engineering services, including site visits, field verification, measurements, and

 Mechanical, electrical, plumbing, and telecommunications/low voltage engineering services, including site visits, field verification, measurements, and confirmation of two-dimensional base

• Preliminary opinion of cost, contingent on scope of work: \$1,500,000.00, plus a 25% budget



SECTION 7.1: AS-BUILT DOCUMENTATION

Crand Rapids, Mi 49544 www.lnesurveys.com 616-540-3006 DATE PROPOSAL # Approx. Square Footage 6/30/2016 1190 540,360 ITEM SCOPE OF WORK Floors RAT TOTAL Project: Confident Clark Design Group Seattle, WA 2-D Drawing Interior & Exterior - See attachment 3-D Revit/Bim Exterior Only - See Attachment 3-D Revit/Bim Exterior Only - See Attachment 15 \$1,350,000.00 Model Photography Interior and Exterior Photography Interior and Exterior Payments will be broke up into "4" Phases with retainer FINAL PAYMENT IS DUE WITHIN 30 DAYS OF COMPLETE PROJECT DELIVERY Exterior To DUAYS OF COMPLETE PROJECT DELIVERY	LN	E Sl	JZVE	YS	AS-BUILT PLANS 3D SCANNING/BIM AERIAL PHOTOGRAPH	۱Y	CheckList Client: Clark Design Group
Constraints Constrain	DATE				Grand Rapids, Mi 493 www.lnesurveys.com	544	X Exterior Walls X Interior Walls X Interior Walls X Partial Hgt Walls X Windows X Doors
Biological bit is proposal, you are accepting the payment terms above. If you would like to discuss different terms, this must be arranged with LNE prior to starting the project. RAT TOTAL Project: Confident Clark Design Group Seattle, WA Is also also also also also also also als	DATE	PROPOSAL #	Approx. Square Foota	ge			
ITEM SCOPE OF WORK Floors RAT TOTAL Project: Confident Clark Design Group Seattle, WA E Interior Res Interior 2-D Drawing Interior & Exterior - See attachment 15 \$600,000.00 E Interior 3-D Rovit/Bim Exterior Only - See Attachment 15 \$1,350,000.00 E Interior 3-D Rovit/Bim Exterior Only - See Attachment 15 \$1,350,000.00 E Interior Photography Interior and Exterior 15 \$1,350,000.00 E Interior Interior Photography Interior and Exterior 15 \$1,350,000.00 E Interior Interior Photography Interior and Exterior 15 \$1,350,000.00 E Interior Interior Photography Interior and Exterior	6/30/2016	1190	540,360				
Project: Confident Clark Design Group Seattle, WA 2-D Drawing Interior & Exterior - See attachment 3-D Revit/Bim Exterior Only - See Attachment 15 \$600,000.00 3-D Revit/Bim Exterior Only - See Attachment 15 \$1,350,000.00 Model Photography Interior and Exterior Photography Interior I Photography Interior Photography Interior I Photography Interior Photography Interior I Photography Interior Photography In							X Dimensions
Project: Confident Clark Design Group Seattle, WA 2-D Drawing Interior & Exterior - See attachment 15 \$600,000.00 3-D Revit/Bim Exterior Only - See Attachment 15 \$600,000.00 3-D Revit/Bim Exterior Only - See Attachment 15 \$15 \$1,350,000.00 Clieddat Cliedd	ITEM	SC	OPE OF WORK				
Seattle, WA 2-D Drawing Interior & Exterior - See attachment 15 \$600,000.00 3-D Revit/Bim Exterior Only - See Attachment 15 \$600,000.00 3-D Revit/Bim Exterior Only - See Attachment 15 \$1,350,000.00 0 0 0 0 0 0 0 0 0 0 0 0 0 0 0 0	Ducient: Confident	Clark Design Crown		E			
Seattle, WA 2-D Drawing Interior & Exterior - See attachment 15 \$600,000.00 8	Project: Confident	Clark Design Group					
2-D Drawing Interior & Exterior - See attachment 3-D Revit/Bim Exterior Only - See Attachment 3-D Revit/Bim Exterior Only - See Attachment 15 \$1,350,000.00 Model Photography Interior and Exterior Photography Interior All Photography Interior All Photography Interior Photography Interior All Photography Interior Photography Interior All Photography Interior Photography Interior All Photography Interior All Photography Interior Photography Interior All Photography Interior All Photography Interior Photography Interior All Photography Interior Interior Interior Interior Interior Interior Photogr		Saattla M/A					
2-D Drawing Interior & Exterior - See attachment 15 \$600,000.00 3-D Revit/Bim Exterior Only - See Attachment 15 \$1,350,000.00 Model Photography Interior and Exterior 15 \$1,350,000.00 16 <i>constant of the service of the servic</i>		Seallie, WA					
2-D Drawing Interior & Exterior - See attachment 15 \$600,000.00 3-D Revit/Bim Exterior Only - See Attachment 15 \$1,350,000.00 Model Photography Interior and Exterior Photography Interior Interior Photography Interior Interior Photography Interior Photography Interior All Photography Interior Photography Interior Phot							
2-D Drawing Interior & Exterior - See attachment 15 \$600,000.00 X X Interior & Exterior - See attachment Interior & See attachment Interior & See attachment Interior & Exterior - See attachment Interior & See attachment							Security
15 \$600,000.00 3-D Revit/Bim Exterior Only - See Attachment 15 \$1,350,000.00 Model 15 \$1,350,000.00 Photography Interior and Exterior 15 \$1,350,000.00 Photography Interior and Exterior 15 \$15,000.00 Photography Interior and Exterior 8 8 Photograph Interi							
3-D Revit/Bin Model Exterior Only - See Attachment 15 \$1,350,000.00 Model Interior and Exterior 15 \$1,350,000.00 Photography Interior and Exterior 15 \$15,000.00 Payments will be broke up into "4" Phases with retainer FINAL PAYMENT IS DUE WITHIN 30 DAYS OF COMPLETE PROJECT DELIVERY 8 States By signing this proposal, you are accepting the payment terms above. If you would like to discuss different terms, this must be arranged with LNE prior to starting the project. By signing this proposal, 1 agree to pay the price listed above for the services outlined in this proposal. * Botelisted * States	2-D Drawing	Interior & Exterior - S	ee attachment	15	00 000 0032		
3-D Revit/Bim Exterior Only - See Attachment 15 \$1,350,000.00 Model Photography Interior and Exterior 15 \$15,000.00 Photography Interior and Exterior 15 \$15,000.00 Photography Interior and Exterior 15 \$15,000.00 Payments will be broke up into "4" Phases with retainer FINAL PAYMENT IS DUE WITHIN 30 DAYS OF COMPLETE PROJECT DELIVERY By signing this proposal, you are accepting the payment terms above. If you would like to discuss different terms, this must be arranged with LNE prior to starting the project. By signing this proposal, 1 agree to pay the price listed above for the services outlined in this proposal.				15	\$000,000.00		, ,,
Signed Photography Interior and Exterior 15 \$1,550,000.00 Model No.64 Signed Photography Interior and Exterior 15 \$15,000.00 Photography Interior and Exterior 15 \$15,000.00 No.64 No.64 Payments will be broke up into "4" Phases with retainer Sinfin(26 regions) No.64 No.64 FINAL PAYMENT IS DUE WITHIN 30 DAYS OF COMPLETE PROJECT DELIVERY No.64 No.64 No.64 By signing this proposal, you are accepting the payment terms above. If you would like No.64 No.64 No.64 to discuss different terms, this must be arranged with LNE prior to starting the project. No.64 No.64 No.64 By signing this proposal, I agree to pay the price listed above for the services outlined in this proposal. No.64 No.64 No.64 No.64 No.64 No.64 No.64 No.64 No.64 No.64 No discuss different terms, this must be arranged with LNE prior to starting the project. No.64							X Emergency Exits
S-D Revit/Bim Extended Only - See Attachment 15 \$1,550,000.00 Model Photography Interior and Exterior 15 \$15,000.00 Interior and Exterior 15 \$15,000.00 Payments will be broke up into "4" Phases with retainer FINAL PAYMENT IS DUE WITHIN 30 DAYS OF COMPLETE PROJECT DELIVERY By signing this proposal, you are accepting the payment terms above. If you would like to discuss different terms, this must be arranged with LNE prior to starting the project. By signing this proposal, I agree to pay the price listed above for the services outlined in this proposal.			u sub-sus su				Checklist:
Initial × brange Photography Interior and Exterior 15<	3-D Revit/Bim	Exterior Only - See A	ttachment	15	\$1,350,000.00		Root
Photography Interior and Exterior 15 \$15,000.00 Image: State Sta	Model						
Photography Interior and Exterior 15 \$15,000.00 Image: State Sta							
Photography Interior and Exterior 15 \$15,000.00 Image: Single Algorithm of the services outlined in this proposal. 15 \$15,000.00 Image: Single Algorithm of the services outlined in this proposal. 15 \$15,000.00 Image: Single Algorithm of the services outlined in this proposal. 15 \$15,000.00 Image: Single Algorithm of the services outlined in this proposal. 15 \$15,000.00 Image: Single Algorithm of the services outlined in this proposal. 15 \$15,000.00 Image: Single Algorithm of the services outlined in this proposal. 15 \$15,000.00 Image: Single Algorithm of the services outlined in this proposal. 15 \$15,000.00 Image: Single Algorithm of the services outlined in this proposal. 15 \$15,000.00 Image: Single Algorithm of the services outlined in this proposal. 15 \$15,000.00 Image: Single Algorithm of the services outlined in this proposal. 16 16 Image: Single Algorithm of the services outlined in this proposal. 16 16 Image: Single Algorithm of the services outlined in this proposal. 17 16 16 Image: Single Algorithm of the services outlined in this proposal. 16 16 16 <td< td=""><td></td><td></td><td></td><td></td><td></td><td></td><td></td></td<>							
Image and the problem of the problem of the problem of the project. Payments will be broke up into "4" Phases with retainer FINAL PAYMENT IS DUE WITHIN 30 DAYS OF COMPLETE PROJECT DELIVERY By signing this proposal, you are accepting the payment terms above. If you would like to discuss different terms, this must be arranged with LNE prior to starting the project. By signing this proposal, I agree to pay the price listed above for the services outlined in this proposal.	Photography	Interior and Exterior		15	\$15,000,00		· · · · · · · · · · · · · · · · · · ·
x small de la mas x telating x telating <td>1 notography</td> <td></td> <td></td> <td>15</td> <td>\$15,000.00</td> <td></td> <td>X Mechanical Equip</td>	1 notography			15	\$15,000.00		X Mechanical Equip
× strist/Cg Heights × celling Grids × tree Sprinklers × tree Sprinklers FINAL PAYMENT IS DUE WITHIN 30 DAYS OF COMPLETE PROJECT DELIVERY By signing this proposal, you are accepting the payment terms above. If you would like to discuss different terms, this must be arranged with LNE prior to starting the project. By signing this proposal, I agree to pay the price listed above for the services outlined in this proposal.							
x Celling Grids x Farses x Fire Sprinklers x HVAC Stupply x HVAC Return x HVAC Return x HVAC Supply x HVAC Supply x HVAC Return x Strigging to discuss different terms, this must be arranged with LNE prior to starting the project. By signing this proposal, I agree to pay the price listed above for the services outlined in this proposal. x Street Names x Stigginge x Stigginge x Stigginge x Stigginge x Stigginge x Stidewalls x Stiggin							
× Exposed Beams × Emspirickers Payments will be broke up into "4" Phases with retainer FINAL PAYMENT IS DUE WITHIN 30 DAYS OF COMPLETE PROJECT DELIVERY By signing this proposal, you are accepting the payment terms above. If you would like to discuss different terms, this must be arranged with LNE prior to starting the project. By signing this proposal, I agree to pay the price listed above for the services outlined in this proposal.							
x Fans Payments will be broke up into "4" Phases with retainer FINAL PAYMENT IS DUE WITHIN 30 DAYS OF COMPLETE PROJECT DELIVERY By signing this proposal, you are accepting the payment terms above. If you would like to discuss different terms, this must be arranged with LNE prior to starting the project. By signing this proposal, I agree to pay the price listed above for the services outlined in this proposal.							
Payments will be broke up into "4" Phases with retainer FINAL PAYMENT IS DUE WITHIN 30 DAYS OF COMPLETE PROJECT DELIVERY By signing this proposal, you are accepting the payment terms above. If you would like to discuss different terms, this must be arranged with LNE prior to starting the project. By signing this proposal, I agree to pay the price listed above for the services outlined in this proposal.							X Fans
Payments will be broke up into "4" Phases with retainer FINAL PAYMENT IS DUE WITHIN 30 DAYS OF COMPLETE PROJECT DELIVERY By signing this proposal, you are accepting the payment terms above. If you would like to discuss different terms, this must be arranged with LNE prior to starting the project. By signing this proposal, I agree to pay the price listed above for the services outlined in this proposal.							
X HVAC Return X Motion/Sensors X Skylipts Description Skyliptic X Skyliptic <	Payments will	be broke up into	"4" Phases with reta	ainer			о, о
By signing this proposal, you are accepting the payment terms above. If you would like x skylights <u>Outdoo</u> x Site Curbs x Outdoor Structures x Outdoor Structures x Sidewalks x Outdoor Signage 	-						X HVAC Return
By signing this proposal, you are accepting the payment terms above. If you would like to discuss different terms, this must be arranged with LNE prior to starting the project. By signing this proposal, I agree to pay the price listed above for the services outlined in this proposal. Street Names X Side Curbs X Side Curbs X Side Curbs X Outdoor Structures X Handicap Areas X Sidewalks X Signage X Outdoor Signage X O	FINAL PAYME	INT IS DUE WITHI	N 3U DAYS OF COM	PLETE PROJEC	I DELIVERY		
x site Curbs x site Curbs x Parking Spaces x Outdoor Structures x Handicap Areas x Sitee Auros x Outdoor Signage	By signing this pro	posal, vou are acceptin	g the payment terms above	ve. If vou would like			X Skylights Outdoor
x 0utdoor Structures x Handicap Areas x sidewalks x sidewalks x street Names x signage x Jourdoor Structures x street Names x signage x Outdoor Structures			• • •	•			X Site Curbs
By signing this proposal, I agree to pay the price listed above for the services outlined in this proposal. x sidewalks x street Names x signage x outdoor Signage	to discuss differen	t terms, this must be arr	anged with LNE prior to s	starting the project.			
x sidewalks x street Names x signage x Outdoor Signage	By signing this pro	posal Lagree to pay the	e price listed				
above for the services outlined in this proposal. x street Names x signage x Outdoor Signage			•				
X Outdoor Signage	above for the servi	ices outlined in this prop	oosal.				
							x Outdoor Signage

KING COUNTY COURTHOUSE Ordinance 18189 | Project No. 1124472 Proviso P5 Response



22 July 2016

LNE Architectural Surveying Checklist / 6/30/2016



AS-BUILT PLANS 3D SCANNING/BIM AERIAL PHOTOGRAPHY

		Project Manager: Tracey Evers - 616-540-3006
_		Approx. Sq/Ft: 540,360
		"Photo of Type and Specs" MEP Data Info
	X	Transformer
	X	Electric Panels
	x x	Electrical Meters HVAC Units
	x	Tele/Data
	x	Thermostats
	х	Compressors
		Plumbing:
	х	Urinals/Toilets
	х	Sinks
	х	Drinking Fountains
	х	Showers
	х	Janitor/Slop Sink
	х	Water Meter Main Loc.
	х	Water Heater
		Electrical Plan:
	X	Main Elec Panels
	X	Main Source Loc.
	X X	Elec. Outlets/Switchs Switches
_	x	Tele/Data
	x	AV(Audio) Outlets
	х	TV Monitors
	х	Electric Time Clock
	х	Electrical Conduit
	х	Electrical Generators
		Above Ceiling Plan
	х	Pipes Size/Height and Locatation
	х	Beams
	х	Joists
	X	MEP
	X X	Plumbing Other
	^	Photographs
	х	360 Videos
	х	Still Photos
	х	Matterport
		Elevations
	х	Interior Elevations - All
_	х	Exterior Elevations - All
	х	Sections - "2"
		<u>3-D Scanning</u>
		Exterior Building - Only
	х	Roof
	х	Surrounding Area
	v	Schedules: Door
	X X	Window
	x	Wall Finishes
	<u> </u>	Additional Notes:
		Boma Calculations
	х	
	х	bonna calculations
	x	
	x	
	x	Additional items added will be subject to change
	X	



CHAPTER 8

Historical Significance and Historic Designations



KING COUNTY COURTHOUSE Ordinance 18189 | Project No. 1124472 Proviso P5 Response



22 July 2016



Property Name:	King County Courthouse
----------------	------------------------

Historic Name: County-City Building

Year Built: 1914-1916 (A. Warren Gould, Architect; Puget Sound Bridge and Dredging Company, Builder; C.R. Aldrich, Superintendent of Construction) 1929-1931 (Henry Bittman, Architect; J.L. McCauley, Supervisor of Year Altered: Construction; Hans Pederson, General Contractor) Year Altered: 1961-1969 (Paul W. DeLaney and Associates, Architects)



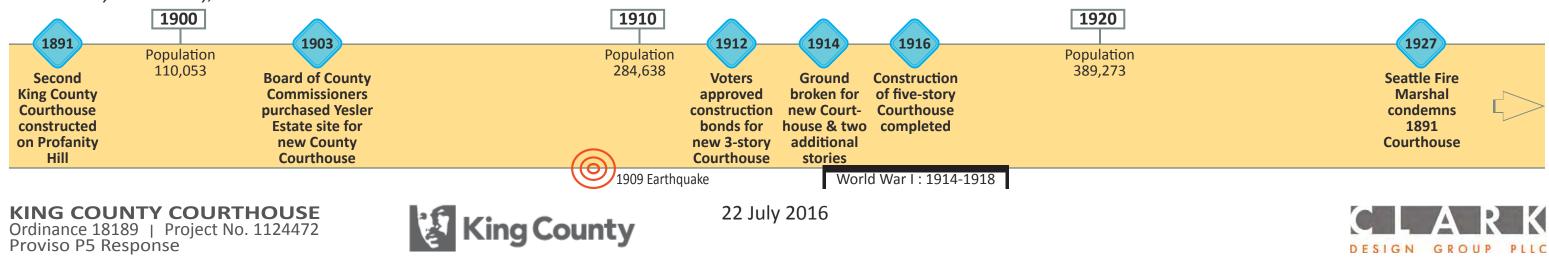
South Elevation of the County-City Building, Circa 1921. Courtesy of King County Facilities Management Division. Photograph in the collection of The Museum of History and Industry, Seattle.

The County-City Building: 1903-1916

In April 1903, the Board of County Commissioners decided to replace the second King County Courthouse, constructed in 1891 on a site bounded by Seventh Avenue, Eighth Avenue, Terrace Street, and Alder Street. Located almost 400 feet higher than the central business district, the inconvenient location annoyed the public, judges, attorneys, and county officials so much that the colorful name "Profanity Hill" was applied to the courthouse location. The Board of County Commissioners directed King County to purchase the vacant Yesler Estate site bounded by Third Avenue, Fourth Avenue, James Street, and Jefferson Street for \$235,000 (approximately \$6,154,935) in 2016 dollars) as the site for a new courthouse. No immediate plans were made to build on the site, and for several years the county rented half the block to a variety of private businesses. The County Commissioners called a special election in September 1911 to vote on a \$1,500,000 (approximately \$36,476,220 in 2016 dollars) bond issue for a new courthouse. This measure was soundly rejected, possibly due in large part to the fact that no building plans were prepared and presented to the voters.

Another bond issue was proposed a year later in 1912, with the amount of bonds reduced to \$950,000 (approximately \$22,665,727 in 2016 dollars). Architect A. Warren Gould was hired to prepare preliminary plans for this bond issue. Gould was tasked with designing a building that would not only serve the needs of both the King County and City of Seattle government, but could also be expanded by adding additional stories. Even though only three to five stories of the building would be constructed initially, by October 1912 Gould had produced designs for a 23-story skyscraper, including a 13-story tall base with an 'H'-shaped plan, capped with a 10-story tall central tower with pyramidal roof. However, the proposed design of the new courthouse was overshadowed by the controversy sparked by the 1910 Seattle civic center plan drafted by the engineer Virgil Bogue. The Bogue Plan was rejected by voters in March 1912, but supporters of the plan placed a second bond issue on the November 1912 ballot for a new building and site for the courthouse. Voters approved the construction bonds for the new courthouse on the Yesler Estate site by a 2-to-1 margin, but voters soundly rejected the new civic center plan.

After a legal effort by the civic center plan supporters to stop the bond issue was quashed by the Supreme Court, the courthouse construction bonds were sold to Dexter Horton National Bank in May 1914. King County solicited bids for a three-story building based on the Gould plans, with additional bids requested for two additional stories that could be used by the City of Seattle.



Nine contractors submitted bids, and the County awarded the \$810,563 (approximately \$18,890,090) in 2016 dollars) contract to the low bidder, the Puget Sound Bridge and Dredging Company. Ground was broken for the new courthouse on June 10, 1914. After the City of Seattle expressed interest in leasing 50,000 square feet in the building, King County called another special election in November 1914 for an additional \$350,000 (approximately \$8,156,715 in 2016 dollars) in bonds to construct two additional stories. Construction on the five-story courthouse was completed in February 1916.





County-City Building (King County Courthouse): April 29, 1949. Seattle Municipal Archives Photograph Collection, item #9347.

Expansion of the County-City Building: 1929-1931 Between 1910 and 1920, the population of King County increased from 284,638 to 389,273. By 1930, the population of King County had increased to 463,517, with the City of Seattle accounting for almost 79% of the entire population of the county. This population increase, coupled with the prosperity in the Puget Sound region during World War One and the 1920s, led to an increased demand for both city and county governmental services. The 1914 County-City Building guickly became inadequate to house the growing numbers of city and county employees and increased governmental functions. Additionally, in May 1927 the City of Seattle Fire Marshal condemned the old 1891 courthouse on Profanity Hill, which had served as the King County jail for the previous decade. In June 1927, the Seattle chapter of the American Institute of Architects (AIA) offered to study potential locations for a new jail. Less than three weeks later they issued a report to the County Commissioners recommending the addition of five stories to the existing County-City Building, with the new jail located on the two top floors. The expanded building would also house additional courtrooms and allow some relocation of city services from the Seattle Public Safety Building on Yesler.

County officials grasped the logic of this potential solution. In May 1928, the King County Prosecuting Attorney's Office determined that the condition of the old county jail constituted an emergency situation, and the County Commissioners called for a \$500,000 (approximately \$6,774,680 in 2016) dollars) bond issue in September 1930 to pay for the addition to the County-City Building. King County hired architects Henry Bittman and J.L. McCauley to design and supervise the construction of the addition to the building. The construction contract was awarded to general contractor Hans Pederson on June 13, 1929 for \$2,118,423 (approximately \$28,871,132 in 2016 dollars), and the County Commissioners accepted the completed work in January 1931.

Besides the dramatic change in the height and massing of the building, the remodel by Bittman and McCauley also changed the configuration of the entry lobby on the south side of the building facing Jefferson Street. The monumental staircase between the formal lobby at the second floor and the first floor elevator lobby was removed, and two additional elevators were installed in the former location of the staircase. The stairs between the two levels were also reconfigured. This work greatly reduced the formal connection of the lobby and courtyard space with City Hall Park.





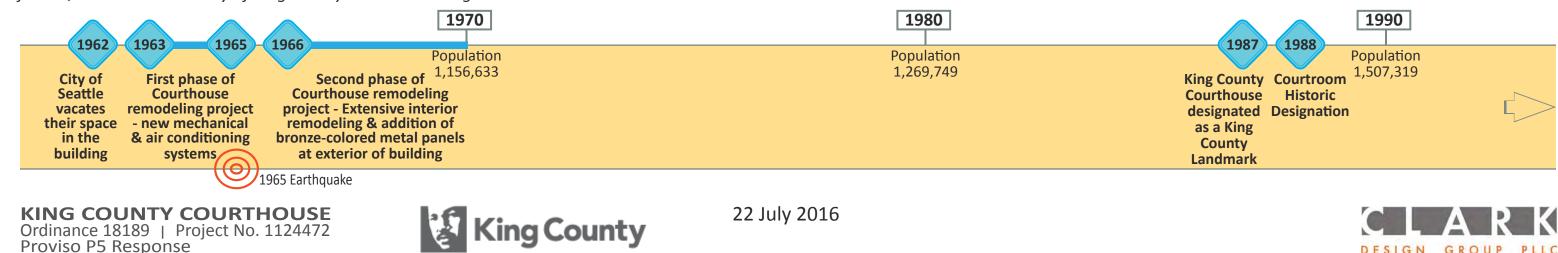
King County Courthouse, architect's rendering of proposed exterior alterations to the Third Avenue facade, circa 1967. Courtesy of King County Facilities Management Division.

Renovation and Remodeling of the Courthouse: 1960s By the early 1960s, the existing mechanical systems in the building were obsolete. The heating, electrical, plumbing, and ventilation systems were all slated for replacement. After the City of Seattle vacated their space in the building in 1962, the first phase of the remodeling project occurred between 1963 and 1965, and \$2,300,000 in bond funds (approximately \$17,894,984 in 2016) dollars) was invested in new mechanical systems and air conditioning. This remodeling campaign was overseen by the Seattle architecture firm of Delaney & Associates.

In addition to the mechanical system upgrades, Delaney & Associates' proposals for alterations to the Courthouse included lowered acoustical tile ceilings, new courtrooms, and remodeled offices and jury facilities. A low bid of \$11,147,000 for the second phase of the remodeling was received in July 1965, which sparked local controversy over the apparent extravagance of the Delaney & Associates plans for the building remodel. The bids were rejected by the King County Commissioners, and the firm of Harmon, Pray, & Dietrich was engaged to evaluate the plans and specifications. After an investigation by the King County Prosecuting Attorney and the Grand Jury in 1966, the county contract with Delaney & Associates was continued, but Harmon, Pray, & Dietrich was hired to supervise the plans, specifications, and execution of the remaining work. A cap of \$9,500,000 (approximately \$70,659,984 in 2016 dollars) was placed on the work, which continued through the late 1960s.

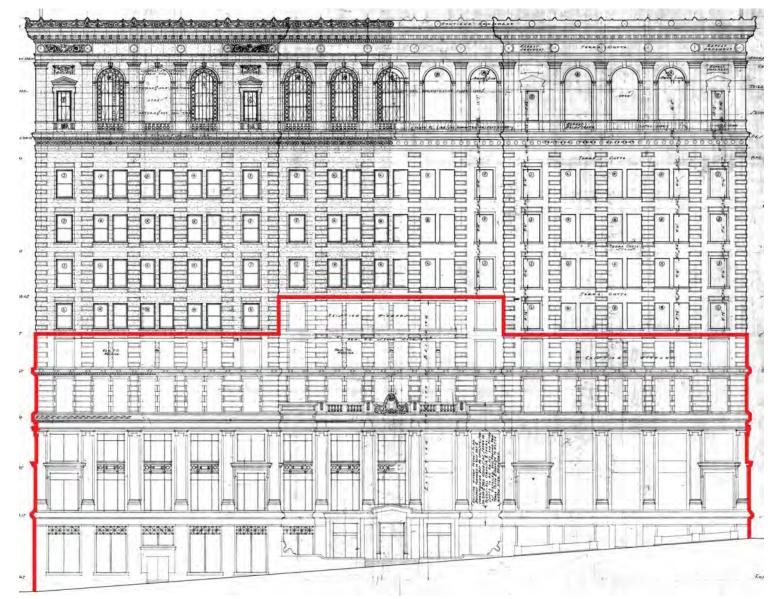
In addition to interior alterations such as new partitions, acoustical tile ceilings, fluorescent lighting, vinyl floors, and the extensive removal of original marble floors, stairs, and wainscoting, the 1960s remodel completely obliterated the remainder of the formal south entry lobby, which was converted into a loading dock and prisoner transfer area for access to the jail on the upper floors of the building. Bronze-colored metal screens were added to the exterior of the building, covering the courtroom windows on the fifth through ninth floors. The Third Avenue entry at the first floor became the new formal entry to the courthouse.

Adjusted for inflation, the cost of the site acquisition, original 1914-1916 building construction, 1929-1931 addition, and 1960s remodel of the King County Courthouse represents a total investment todate of approximately \$150,627,840 in 2016 dollars. The most recent major capital investment in the building was in 2003-2004, when the building was seismically stabilized and the fire sprinkler system was installed.



Ordinance 18189 | Project No. 1124472

Proviso P5 Response



Architectural drawing of expanded County-City Building 1929-1931. Courtesy of King County *Facilities Management Division. The red line indicates the original 1914-1916 five-story building.*

2000 2010 2004 2007 2016 2003 2015 Population Population 1,739,034 1,931,249 Courthouse Energy **Request for** Revitalization seismic proposal issued Project upgrade for Courthouse **Proviso** upgrade project Revitalization project **Report to King County** Project Council pre-design $\mathbf{\Theta}$ 2001 Nisgually Earthquake **KING COUNTY COURTHOUSE** 22 July 2016 **King County**

HISTORIC DESIGNATIONS:

Local/Municipal:

within the boundaries of the City of Seattle Pioneer Square Historic District.

County:

- The King County Courthouse was designated as a King County landmark in 1987.
- of significance.
- additional features of significance.

State:

State does not have a statewide historic designation program.

National:

2007.

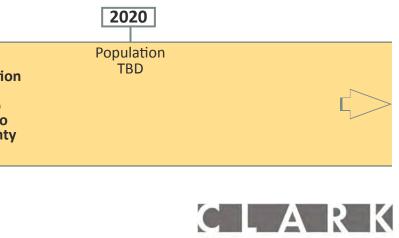
The King County Courthouse is not designated as a City of Seattle landmark and is not located

• The King County landmark designation was amended in 1988 to include eighteen (18) historic courtrooms located on the seventh, eighth, and ninth floors of the building as additional features

 The King County landmark designation was amended again in 1994 to include corridors located on the first, second, third, fourth, fifth, sixth, seventh, eighth, and ninth floors of the building as

• The King County Courthouse was identified as historic in the Department of Archaeology and History (DAHP) 2003 Washington State Historic County Courthouse Assessment. Washington

• The King County Courthouse is listed in the National Register of Historic Places (NRHP) as contributing to the significance of the Pioneer Square-Skid Road National Historic District. This district was listed in the NRHP in 1970 and has subsequently been amended, most recently in



DESIGN GROUP



King County Courthouse, ninth floor elevator lobby. CDG photo, April 16, 2016.



Detail of plaster molding at ninth floor elevator lobby. CDG photo, April 16, 2016.

KING COUNTY COURTHOUSE Ordinance 18189 | Project No. 1124472 Proviso P5 Response



King County Courthouse Historic Designations:

- Massing and height
- Third Avenue portico
- Fourth Avenue portico
- South entry courtyard
- All windows
- All exterior doors
- Facing materials: granite, brick, terra-cotta
- Copper entablature
- Former Jefferson Street lobby
- corridors and lobbies were expanded in 1994)

None of the significant features listed above may be altered without first obtaining a Certificate of Appropriateness from the King County Landmarks Commission.

Elevator Lobbies and Corridors

The elevator lobbies and corridors designated as historic are located at the first though ninth levels of the King County Courthouse. Some examples of historic character defining features at the designated elevator lobbies and corridors include painted wood doors, door hardware, transom windows above doors, marble wainscoting, marble floors, bronze elevator door surrounds, plaster molding, bronze mail chutes, fire hose cabinets, and drinking fountain alcoves.

Historic Courtrooms

The historic designated courtrooms are located on the seventh, eighth, and ninth levels of the King County Courthouse. Character defining features at the designated courtrooms include the judge's benches, paneled wainscoting, clerk stations, court reporter stations, bailiff stations, witness stands, jury boxes, entry vestibules, public seating, flooring, and the general arrangement of the courtrooms.

Plan Diagrams of Historic Elevator Lobbies, Corridors, and Courtrooms

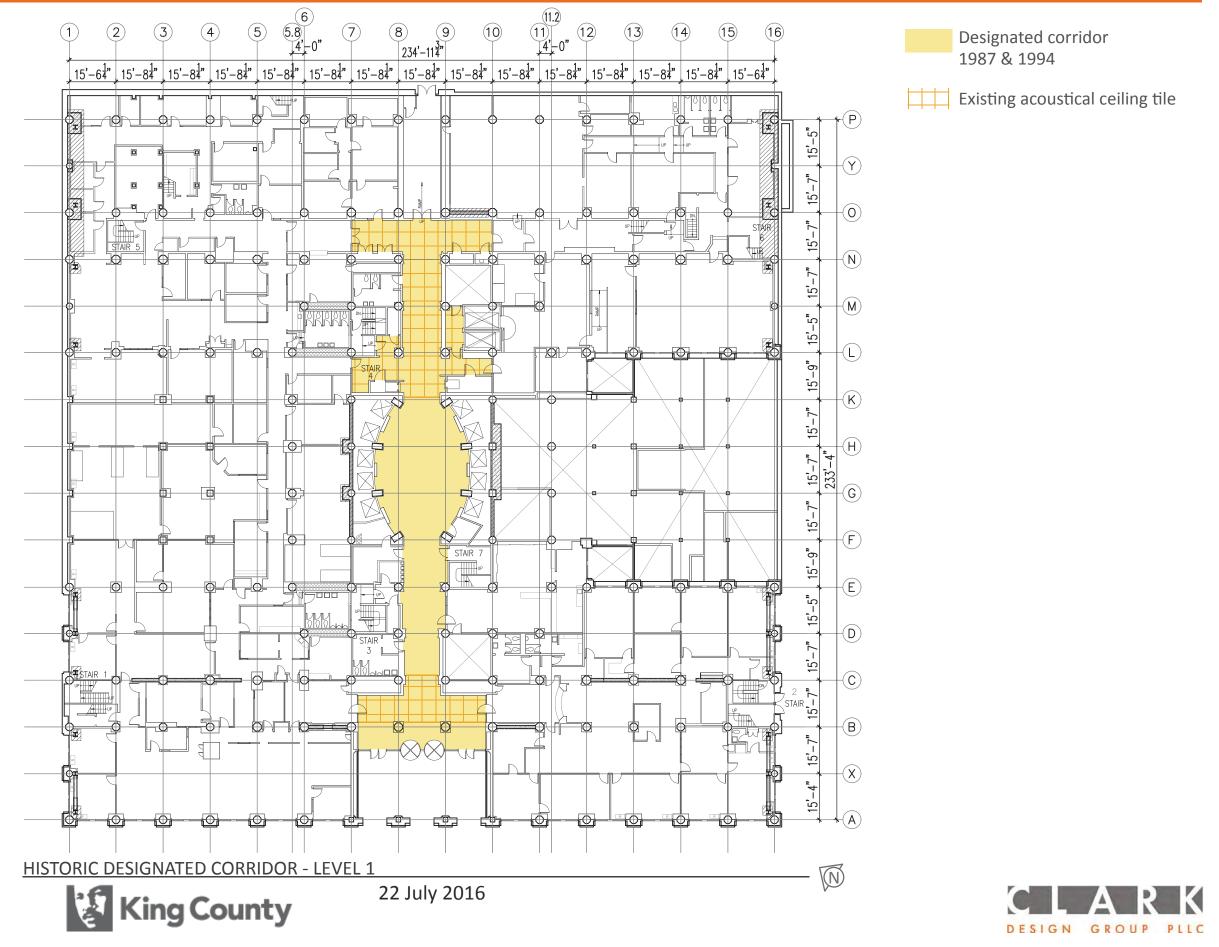
The plan diagrams on the following pages illustrate the designated historic interior spaces in the King County Courthouse. These plan diagrams also show where areas of suspended acoustical tile ceiling materials are located in historic designated corridors and courtrooms.

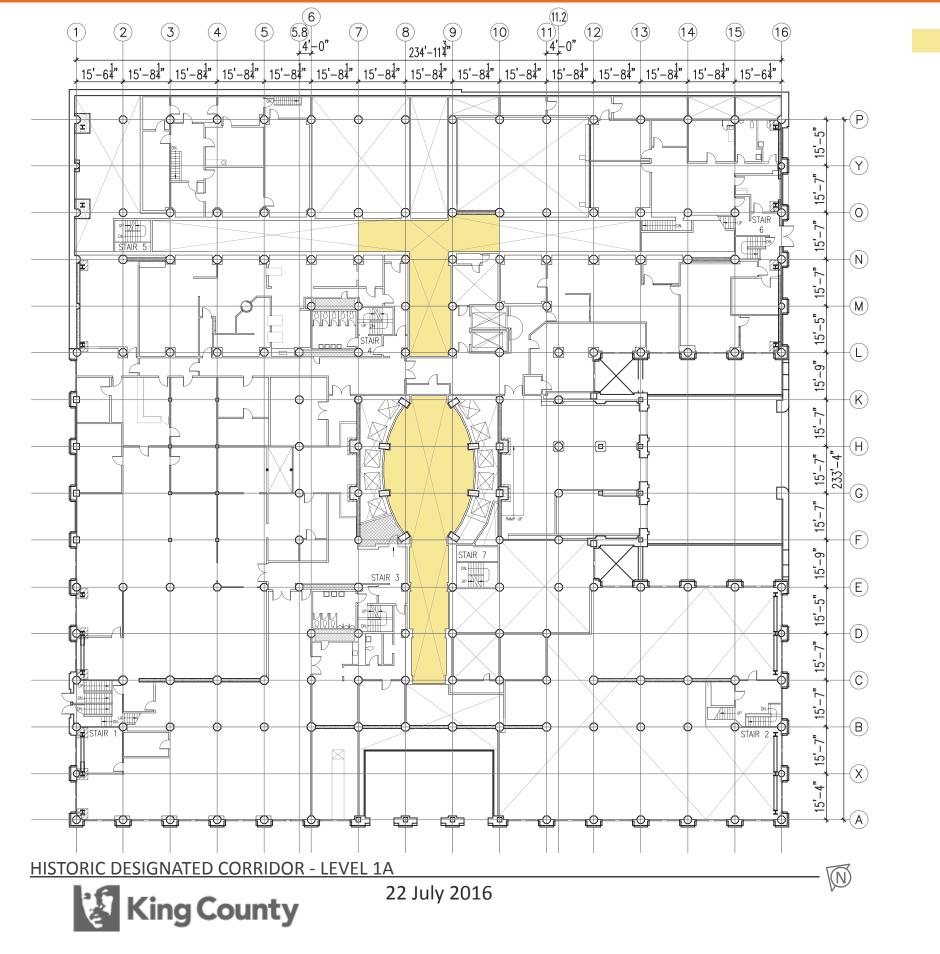
22 July 2016

The King County Courthouse was designated as a King County Landmark in 1987. The King County Landmark nomination for the building lists the following exterior and interior features as significant:

• First thorough ninth floor elevator lobbies (the corridors and elevator lobbies on the first through ninth floors of the building were designated in 1987, and the boundaries of these designated

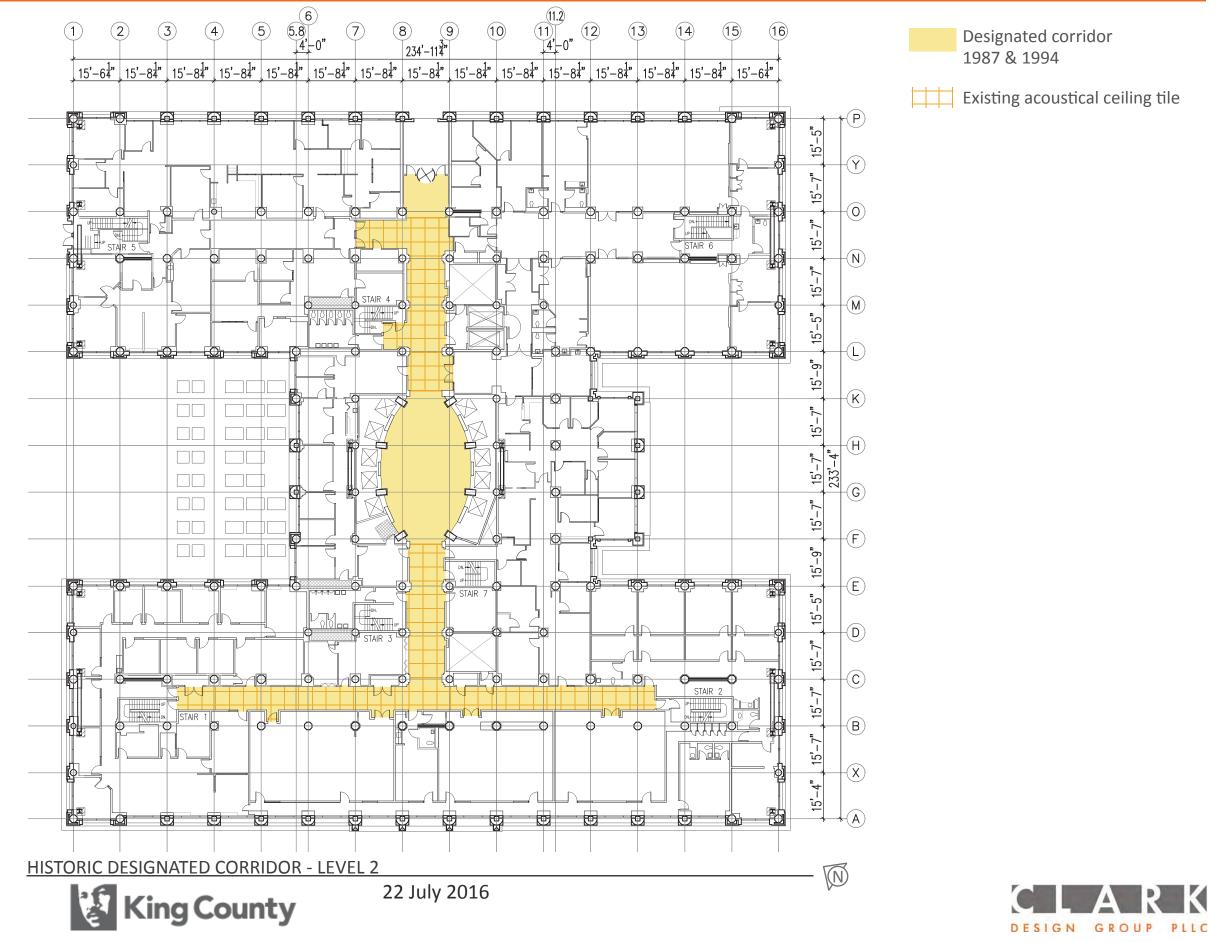


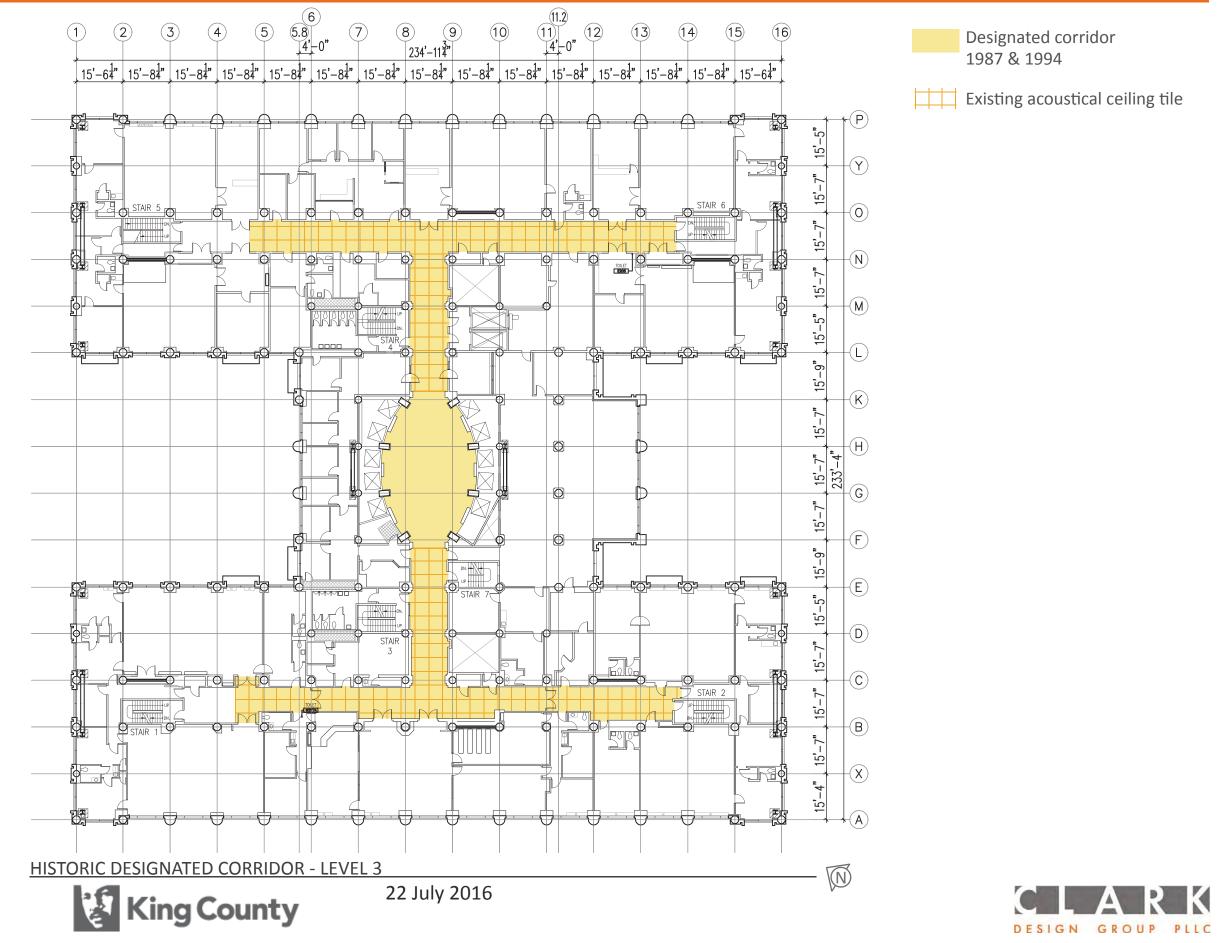




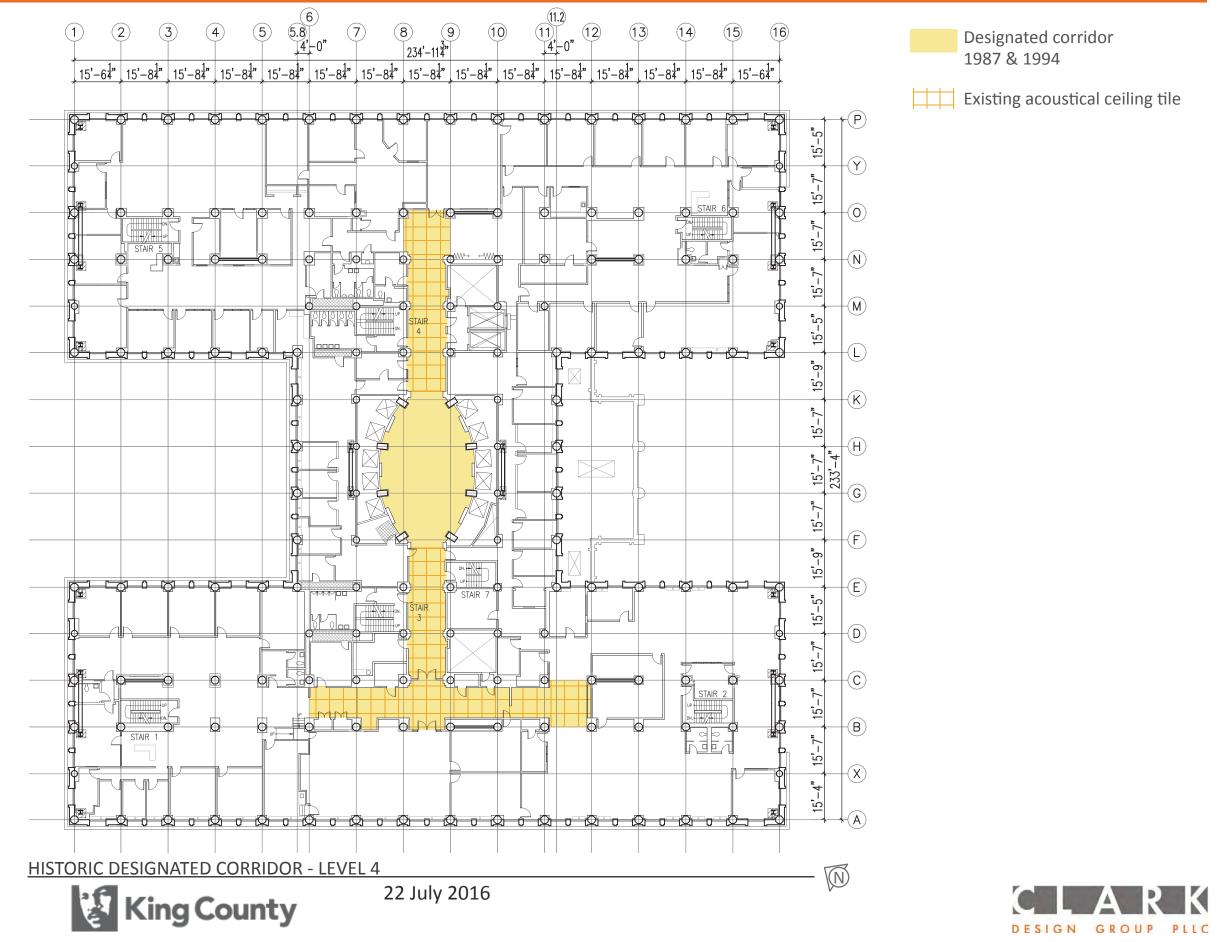
KING COUNTY COURTHOUSE Ordinance 18189 | Project No. 1124472 Proviso P5 Response Designated corridor 1987 & 1994

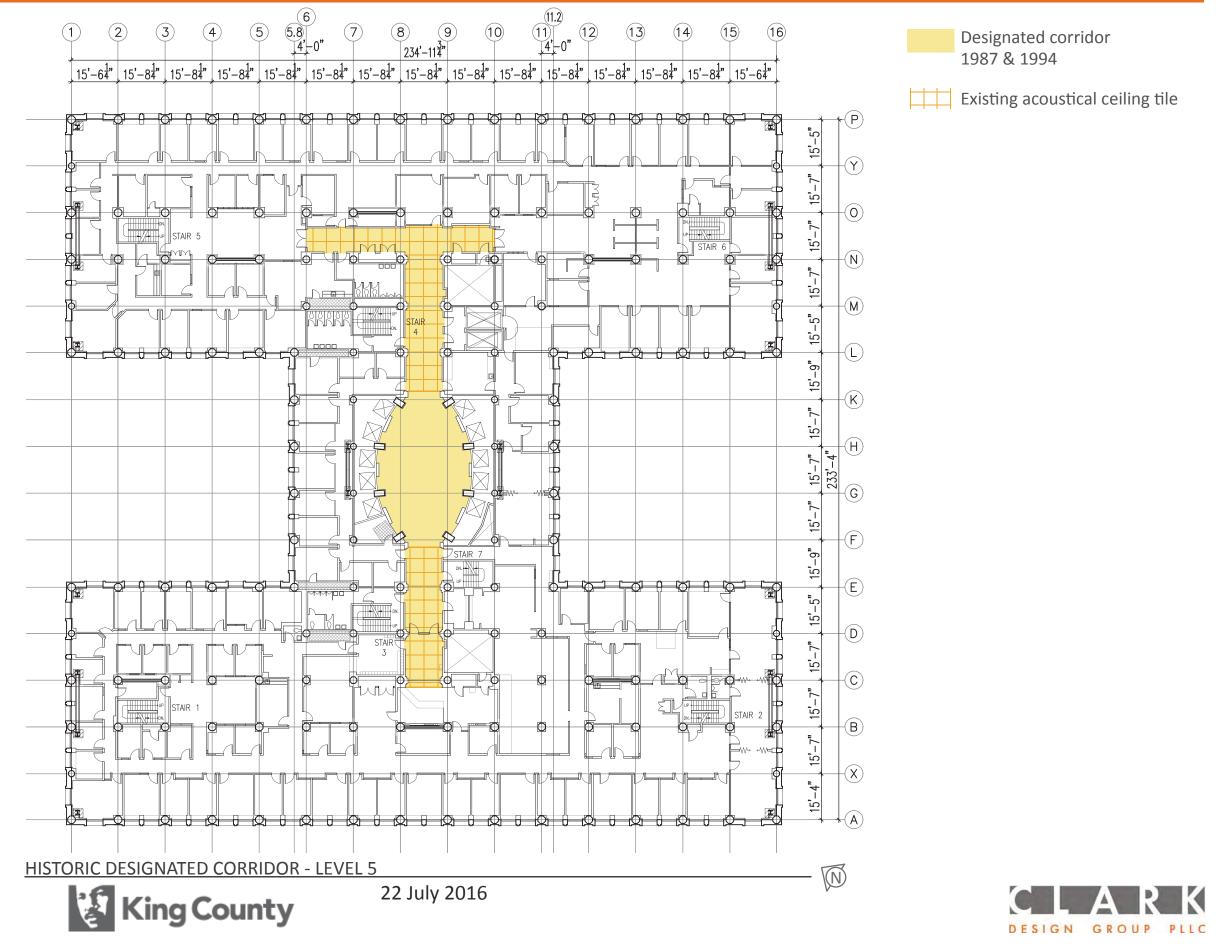


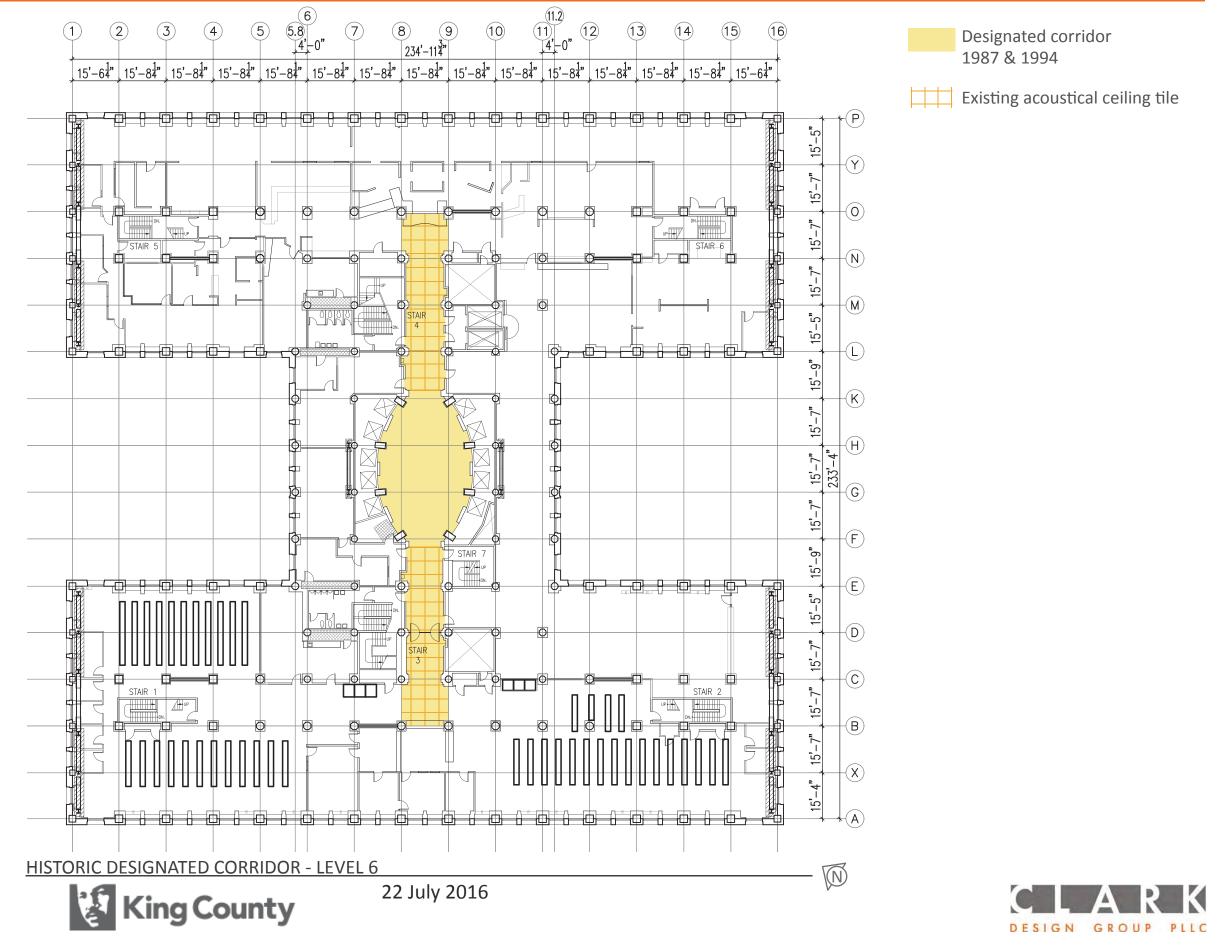


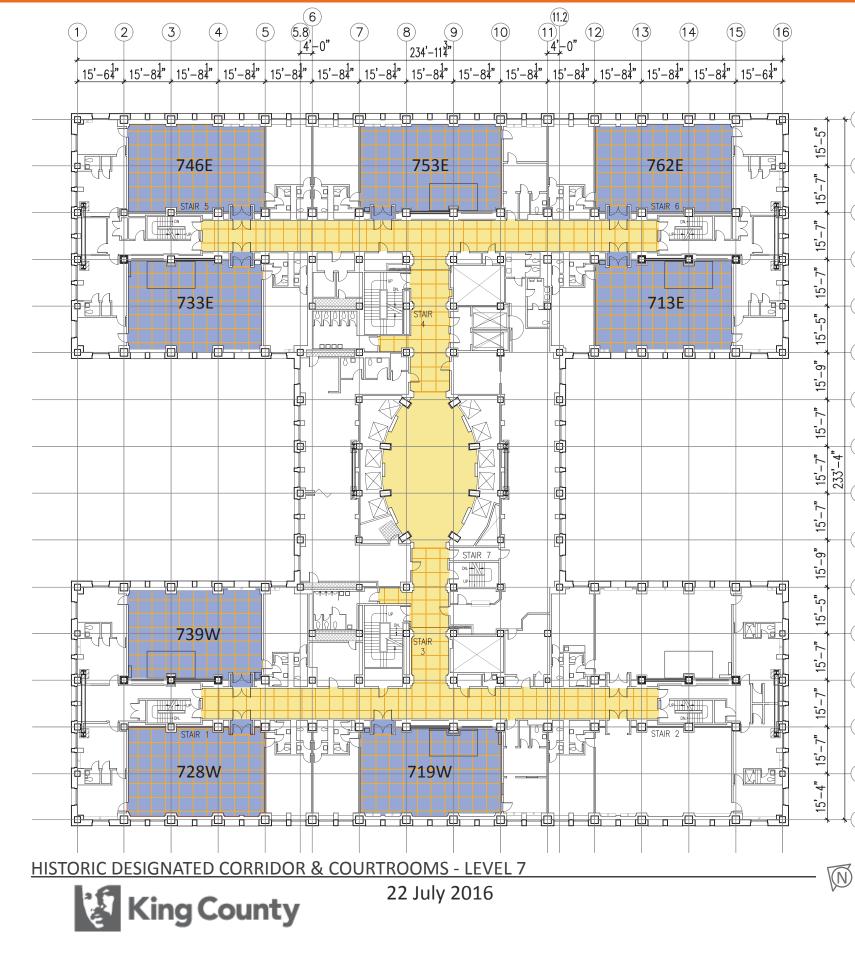








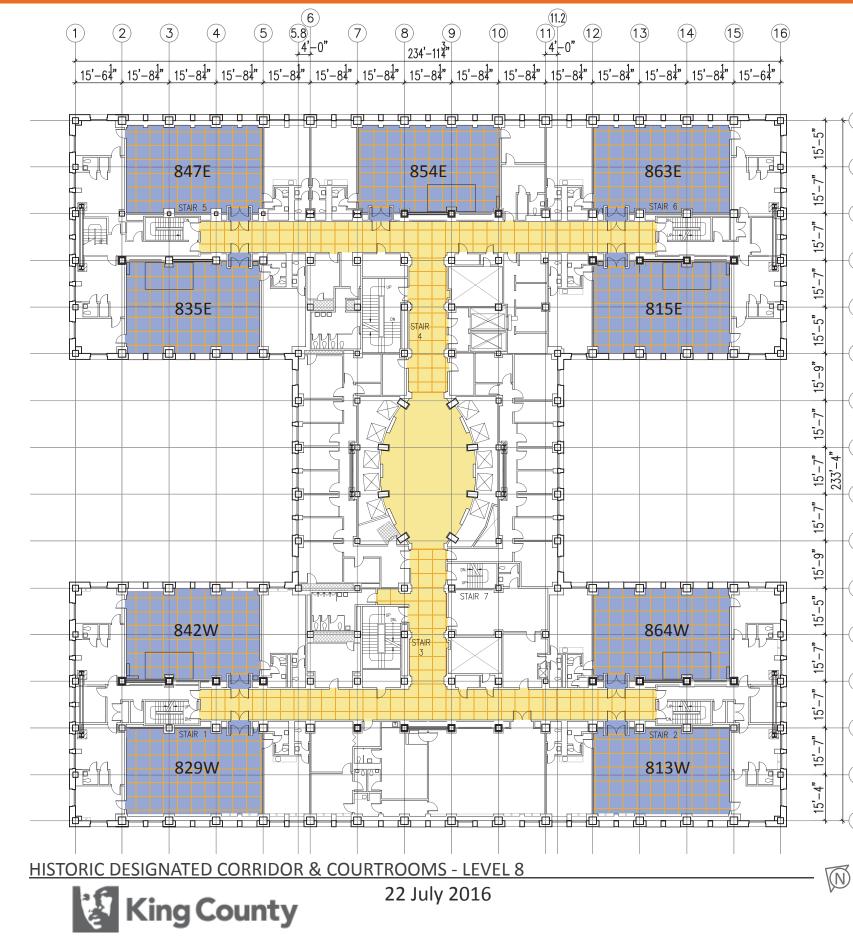




KING COUNTY COURTHOUSE Ordinance 18189 | Project No. 1124472 Proviso P5 Response

	Designated corridor 1987 & 1994
	Designated court rooms 1987 & 1994
+(P) -(Y)	<u>Courtrooms:</u> 713E: "Traditional Dark"
-0	719W: "Traditional Light" 720W: "Traditional Light" 733E: "Traditional Dark"
-(N)	739W: "Traditional Light" 746E: "Traditional Dark" 753E: "Traditional Dark"
M	762E: "Traditional Dark"
-(L)	Note: This refers to the color of the
ĸ	wood stain in the courtroom, as described in the historic designation memorandum of
H	understanding.
G	Existing acoustical ceiling tile
F	
Ē	
-D	
-C	
B	
-X	
A	
3	

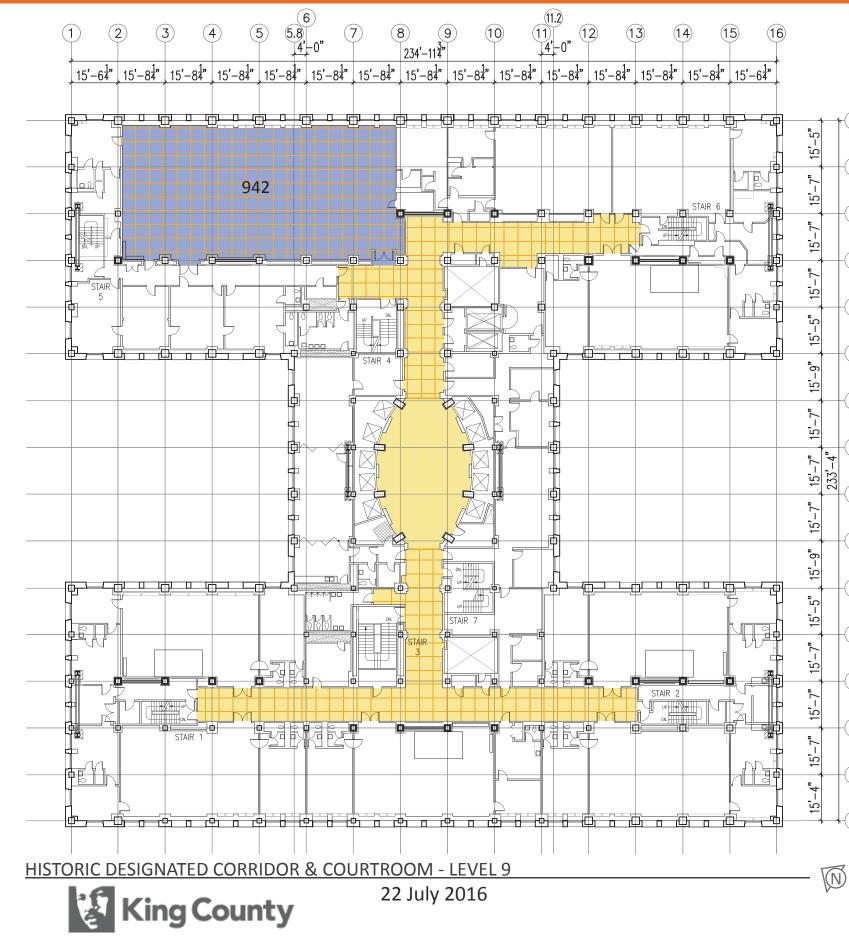




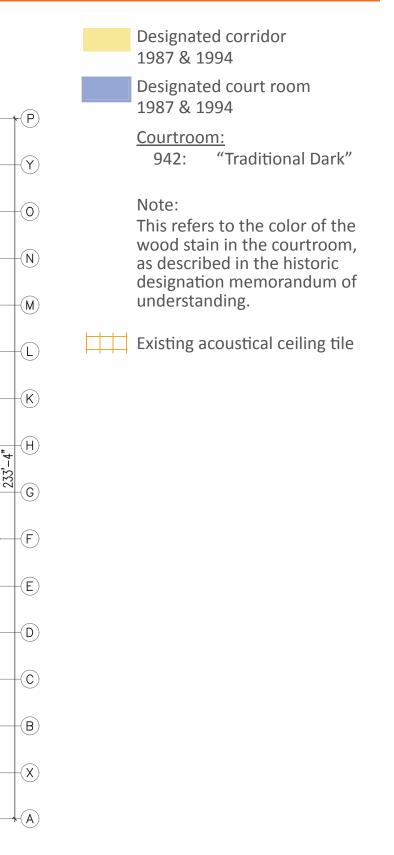
KING COUNTY COURTHOUSE Ordinance 18189 | Project No. 1124472 Proviso P5 Response

	Designated corridor 1987 & 1994
*(P)	Designated court rooms 1987 & 1994
-Y	<u>Courtrooms:</u> 813W: "Traditional Dark" 815E: "Traditional Dark" 829W: "Traditional Dark"
0	835E: "Traditional Dark" 842W: "Traditional Dark"
(N) (M)	847E: "Traditional Dark" 854E: "Traditional Dark" 863E: "Traditional Dark"
	864W: "Traditional Dark"
K	Note: This refers to the color of the wood stain in the courtroom, as described in the historic
H	designation memorandum of understanding.
G	Existing acoustical ceiling tile
F	
E	
D	
C	
B	
X	
A	
3	





KING COUNTY COURTHOUSE Ordinance 18189 | Project No. 1124472 Proviso P5 Response





SECTION 8.2: ANTICIPATED IMPACTS TO HISTORIC FEATURES - EXTERIOR



King County Courthouse exterior, view of the aluminum window wall systems at the Fourth Avenue facade. CDG photo, March 18, 2016.



King County Courthouse exterior, view of the aluminum window wall systems at the Third Avenue facade. CDG photo, March 18, 2016.

KING COUNTY COURTHOUSE Ordinance 18189 | Project No. 1124472 Proviso P5 Response



22 July 2016

DESIGNATED HISTORIC FEATURES AT THE EXTERIOR:

Massing and height: there are no anticipated changes to the massing and height of the building.

Third Avenue portico: there are no anticipated changes to this feature of the building.

Fourth Avenue portico: there are no anticipated changes to this feature of the building.

South entry courtyard: there are no anticipated changes to this feature of the building.

Exterior Window Restoration Work (listed by elevation):

- and install historically-appropriate replacement window units.
- replacement window units.
- install historically-appropriate replacement window units.
- (120) historically-appropriate replacement window units.
- window units.
- historically-appropriate replacement window units.
- window units.
- fifteen (15) historically-appropriate replacement window units.

• North Elevation: Remove eight (8) 1960s-era aluminum window wall systems at the first floor

• East Elevation: Remove thirteen (13) 1960s-era aluminum window wall systems at the fifth through ninth floors and install one-hundred, twenty-four (124) historically-appropriate

• South Elevation: Remove six (6) 1960s-era aluminum window wall systems at the first floor and

• West Elevation: Remove twelve (12) 1960s-era aluminum window wall systems at the first floor and install historically-appropriate replacement window units. Remove twelve (12) 1960s-era aluminum window wall systems at the fifth through ninth floors and install one-hundred, twenty

• East Elevation at North Courtyard: Remove three (3) 1960s-era aluminum window wall systems at the fifth through ninth floors and install fifteen (15) historically-appropriate replacement

• East Elevation at South Courtyard: Remove three (3) 1960s-era aluminum window wall systems at the first floor and install historically-appropriate replacement window units. Remove three (3) 1960s-era aluminum window wall systems at the fifth through ninth floors and install fifteen (15)

West Elevation at North Courtyard: Remove three (3) 1960s-era aluminum window wall systems at the fifth through ninth floors and install fifteen (15) historically-appropriate replacement

• West Elevation at South Courtyard: Remove three (3) 1960s-era aluminum window wall systems at the first floor and install historically-appropriate replacement window units. Remove three (3) 1960s-era aluminum curtain wall window systems at the fifth through ninth floors and install



SECTION 8.2: ANTICIPATED IMPACTS TO HISTORIC FEATURES - EXTERIOR



King County Courthouse exterior, view of the aluminum window wall systems at the southwest corner of the first floor. CDG photo, March 18, 2016.



King County Courthouse exterior, detail view of the aluminum window wall systems at the Fourth Avenue facade. CDG photo, March 18, 2016.

Exterior doors: there are no anticipated changes to these features of the building.

Facing materials: granite, brick, terra-cotta

- window units would be required to minimize additional damage to the granite masonry.
- damage to the brick masonry.
- additional damage to the terra-cotta masonry.

Copper entablature: there are no anticipated changes to this feature of the building.

Building Elevation and Section Diagrams of Existing Exterior Conditions:

The elevation and section diagrams on the following pages illustrate the existing exterior conditions of the King County Courthouse. The diagrams show the locations of the aluminum window wall systems and also the location of historic designated courtrooms.

KING COUNTY COURTHOUSE Ordinance 18189 | Project No. 1124472 Proviso P5 Response



22 July 2016

 Granite masonry: the removal of the 1960s aluminum window wall systems at the first floor could reveal hidden damage to the granite masonry base of the building. The extent of any damage to the granite masonry is currently unknown and would not be revealed until the window wall panels are removed. Any damaged granite would need to be repaired. Minor damage such as holes, chips, or cracks in the granite panels can be repaired using restoration mortar injections or patches to help prevent moisture intrusion into the wall assembly. Major damage such as cracked or missing granite will require more extensive and costly repair measures such as replacement granite Dutchmen. Damage to mortar joints in the granite will require repointing the mortar. Finally, exterior and interior installation details of new historically-appropriate replacement

• Brick masonry: the removal of the 1960s aluminum window wall systems at the fifth through ninth floors could reveal hidden damage to the brick masonry facades. The extent of any damage to the brick masonry is currently unknown and would not be revealed until the window wall panels are removed. Any damaged brick masonry would need to be repaired. Minor damage such as holes, chips, or cracks in brick masonry units can be repaired using restoration mortar injections or patches to help prevent moisture intrusion into the wall assembly. Major damage such as cracked or missing brick masonry units will require more extensive and costly repair measures such as replica replacement brick units. Damage to mortar joints in the brick masonry will require repointing the mortar. Finally, exterior and interior installation details of new historically-appropriate replacement window units would be required to minimize additional

Terra-cotta masonry: the removal of the 1960s aluminum window wall systems at the fifth through ninth floors could reveal hidden damage to terra-cotta window sills. The extent of any damage to the terra-cotta masonry is currently unknown and would not be revealed until the window wall panels are removed. Any damaged terra-cotta masonry would need to be repaired. Minor damage such as holes, chips, or cracks in terra-cotta units can be repaired using restoration mortar injections or patches to help prevent moisture intrusion into the wall assembly. Major damage such as cracked or missing terra-cotta units will require more extensive and costly repair measures such as replica replacement terra-cotta units. Damage to mortar joints in the terracotta masonry will require repointing the mortar. Finally, exterior and interior installation details of new historically-appropriate replacement window units would be required to minimize





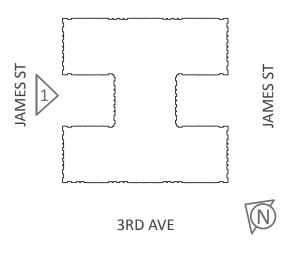
NORTH ELEVATION SCALE: 1/32" = 1'-0"

KING COUNTY COURTHOUSE Ordinance 18189 | Project No. 1124472 Proviso P5 Response



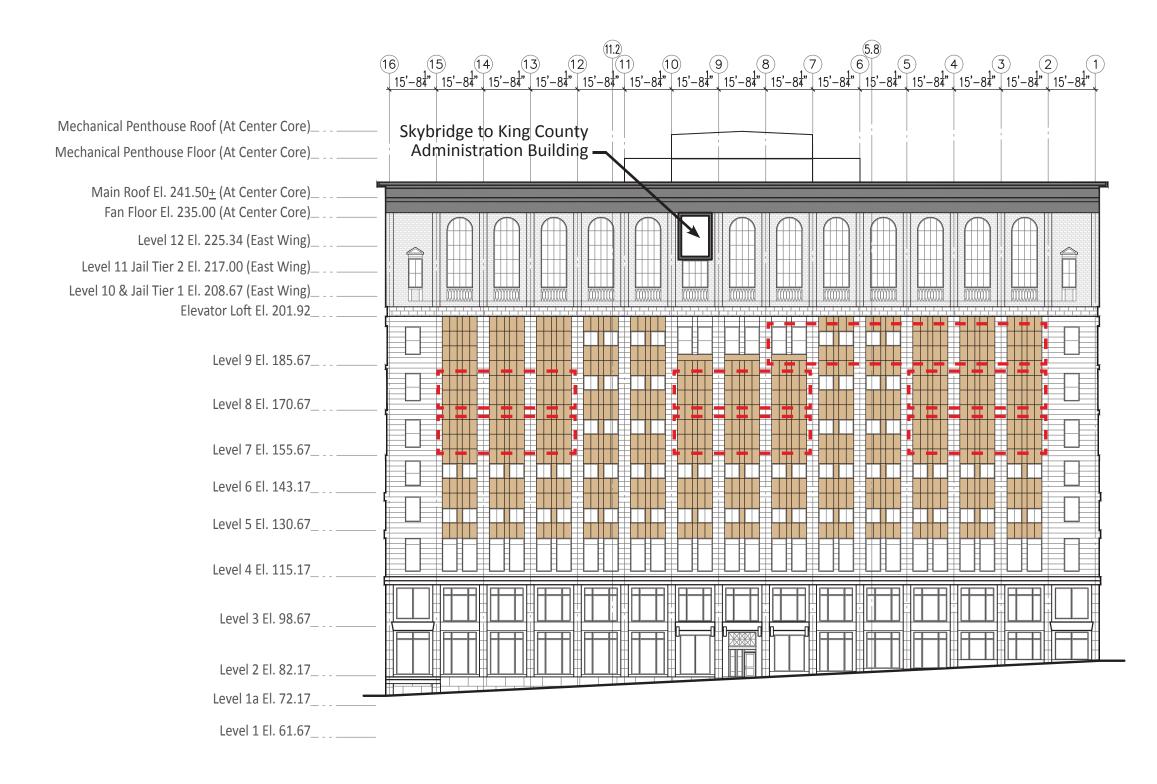
22 July 2016

4TH AVE



1960s-era aluminum windows, louvers, and wall panels (Area = approximately 610 SF)



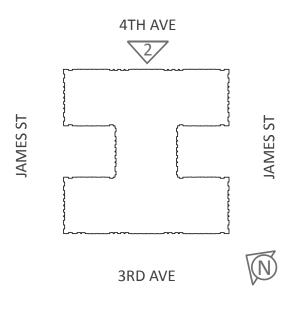


EAST ELEVATION SCALE: 1/32" = 1'-0"

KING COUNTY COURTHOUSE Ordinance 18189 | Project No. 1124472 Proviso P5 Response



22 July 2016



1960s-era aluminum windows, louvers, and wall panels (Area = approximately 10,695 SF)

Historic courtroom beyond





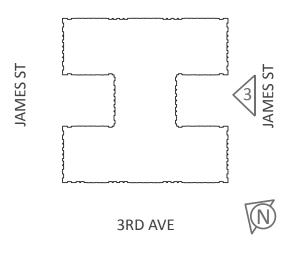
SOUTH ELEVATION SCALE: 1/32" = 1'-0"

KING COUNTY COURTHOUSE Ordinance 18189 | Project No. 1124472 Proviso P5 Response



22 July 2016

4TH AVE



1960s-era aluminum windows, louvers, and wall panels (Area = approximately 704 SF)





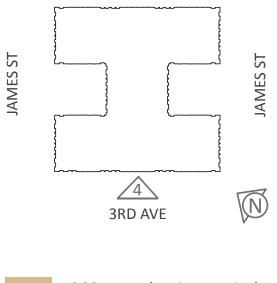
WEST ELEVATION SCALE: 1/32" = 1'-0"

KING COUNTY COURTHOUSE Ordinance 18189 | Project No. 1124472 Proviso P5 Response



22 July 2016

4TH AVE



1960s-era aluminum windows, louvers, and wall panels (Area = approximately 12,312 SF)

۳.		а.	Historic	courtroom	hevond
ь.	-	4		Controom	beyond





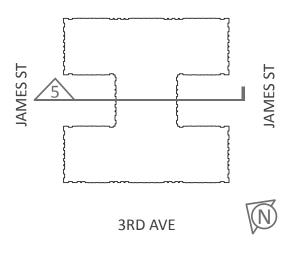
EAST SECTION SCALE: 1/32" = 1'-0"

KING COUNTY COURTHOUSE Ordinance 18189 | Project No. 1124472 Proviso P5 Response



22 July 2016

4TH AVE



1960s-era aluminum windows, louvers, and wall panels (Area = approximately 4,892 SF)

Historic courtroom beyond





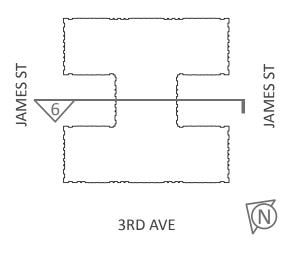
6 WEST SECTION SCALE: 1/32" = 1'-0"

KING COUNTY COURTHOUSE Ordinance 18189 | Project No. 1124472 Proviso P5 Response



22 July 2016

4TH AVE



1960s-era aluminum windows, louvers, and wall panels (Area = approximately 4,892 SF)

Historic courtroom beyond





King County Courthouse, view of hollow clay tile infill between reinforced concrete columns at exterior walls. CPL photo, February, 1, 2001.



King County Courthouse, detail view of voids inside hollow clay tile infill at exterior walls. CPL photo, February 1, 2001.

KING COUNTY COURTHOUSE Ordinance 18189 | Project No. 1124472 Proviso P5 Response



IMPACTS OF SEISMIC UPGRADE WORK TO EXTERIOR AND INTERIOR HISTORIC FEATURES:

Seismic stabilization of existing hollow-clay tile (HCT) walls and masonry veneers: The exterior walls of the King County Courthouse consist of hollow-clay tile masonry infill in the area between the reinforced concrete structural columns, beams, floors, and ceilings. The outside face of the exterior walls consists of granite veneer and brick masonry veneer with terra-cotta window sills, trim, and belt courses. The historic interior partitions inside the King County Courthouse are also hollow-clay tile masonry, and in some cases are older gypsum tile block. While some of the interior partitions have been removed over the years and in some cases replaced with concrete masonry units (CMU), many of the hollow-clay tile partitions remain in place inside the building.

Hollow-clay tile masonry walls and brick masonry veneers are examples of unreinforced masonry walls (URM). The connections between the masonry infill and the reinforced concrete structure are typically very weak gravity connections and lack the strength to resist tension loads imposed on the wall during a seismic event. Strong earthquakes can cause the partial or complete collapse of unreinforced masonry walls, endangering both the building occupants and pedestrians nearby who could be exposed to falling masonry debris.

The exterior walls of the King County Courthouse will need extensive seismic reinforcement in order to mitigate the life-safety risks associated with unreinforced masonry materials. This type of work typically involves strengthening the existing walls by adding structural supports to the walls. This type of strengthening work is also referred to as 'strongbacking.' The potential methods of strongbacking include adding concrete or steel reinforcement or a layer of carbon-fiberglass composite to the inside face of the exterior wall.

The exact method or methods of strongbacking used for the Courthouse will be developed by a structural engineer working closely with the architectural team and historic preservation specialist.

The potential sequence of this work is as follows:

- Vacate the space.
- be required.
- gunnite).
- to secure the masonry veneer to the strongbacked walls.
- Install the replacement window units and rough framing for interior walls.
- Install mechanical, electrical, and plumbing as required.
- completed.
- Install new light controls such as venetian blinds or shades at the window openings.
- Final clean and move back into the space.

22 July 2016

• Partial or complete removal of existing interior wall finishes, ceiling finishes, millwork, and casework at the inside of all exterior walls. Partial or complete removal of floor finishes may also

• Installation of the strongbacking material, which could consist of steel bars, straps, or studs; carbon-fiberglass composite, concrete, or pneumatically applied concrete (a.k.a. shotcrete or

Install stainless steel helical fasteners through the mortar joints in the exterior masonry veneers

• Install new floor, wall, and ceiling finishes; millwork, and casework after the seismic work is



SECTION 8.2: ANTICIPATED IMPACTS TO HISTORIC FEATURES - EXTERIOR AND INTERIOR



Example of fiberglass mesh strongbacking reinforcement for masonry walls. Photo from National Park Service Preservation Brief #41. Courtesy Wiss, Janney, Elstner and Associates.



Example of steel strap strongbacking for hollow-clay tile masonry interior wall. CDG photo, April 22, 2015.

KING COUNTY COURTHOUSE Ordinance 18189 | Project No. 1124472 Proviso P5 Response



22 July 2016

IMPACTS OF SEISMIC UPGRADE WORK TO EXTERIOR AND INTERIOR HISTORIC FEATURES:

Seismic stabilization of existing hollow-clay tile (HCT) walls and masonry veneers, continued:

- Architects to King County.
- Wiss, Janney, Elstner and Associates to King County.
- Rehabilitation of Historic Buildings.

• For additional information on the seismic stabilization work proposed for the masonry veneers on the King County Courthouse, please refer to the November 16, 2011 memorandum from DCI Engineers to Rolluda Architects and the December 12, 2011 memorandum from Rolluda


• For additional recommendations on the preservation treatment of terra-cotta masonry on the King County Courthouse lease refer to the July 31, 2012 and August 3, 2012 memoranda from

• For additional technical guidance on the potential impacts of seismic stabilization work on historic buildings, please refer to the National Park Service Preservation Brief #41: The Seismic





King County Courthouse interior, view of the aluminum window wall and remains of historic wood double hung window at the Third Avenue facade. CDG photo, May 20, 2016.



King County Courthouse interior, view of the aluminum window wall and remains of historic wood double hung window at the Third Avenue facade. CDG photo, May 20, 2016.

EXTERIOR WINDOW RESTORATION WORK AND EFFECTS ON INTERIOR:

Removal of the 1960s-era aluminum window wall systems and installation of historically-appropriate replacement window units is proposed at the following locations:

- North Elevation: first floor
- East Elevation: fifth through ninth floors
- South elevation: first floor and fifth through ninth floors
- West elevation: first floor and fifth through ninth floors
- East Elevation at North Courtyard: fifth through ninth floors
- East Elevation at South Courtyard: first floor and fifth through ninth floors
- West Elevation at North Courtyard: fifth through ninth floors
- West Elevation at South Courtyard: first floor and fifth through ninth floors

The proposed removal of the non-historic window wall panels and restoration of missing windows on the exterior of the building will have a significant impact on the existing interior finishes on several levels of the King County Courthouse. Once the window wall panels are removed and the window openings and interior wall surfaces restored to their historic condition, spaces within the building that have been sealed off from natural light for the past 50 years will once again have natural lighting.

The reintroduction of natural light is an issue that will need to be addressed, in particular at the courtrooms and jury deliberation rooms. Even though the replacement window units will have thermally-broken frames and feature energy-efficient double-pane glazing, window coverings such as venetian blinds or roller shades will need to be installed at these restored window openings. Light control is required to help reduce solar heat gain and glare into interior spaces and to allow for room darkening for audiovisual presentations during court proceedings. Significant advances have been made in roller shade technology in recent years, and modern roller shades are offered in a wide range of attractive materials. Materials range from partially translucent to totally opaque.

Motorized operators for raising and lowering shades are available and can be controlled within the space to meet the needs of the user in that particular space. Shades can also be centrally controlled by a computer program to raise or lower the shades depending on time of day, weather conditions, and location within the building. However, these automated operations can allow users to control the shades in their individual spaces depending on their need for more or less light.

Window coverings such as drapes or curtains are generally not recommended for this application, due to the very high initial cost of fabrication and installation and the high costs of ongoing maintenance and cleaning fabric window coverings.

The restoration of the window openings will also have an impact on any existing casework at the exterior walls, such as bookcases or cabinets in the courtrooms. It is very likely that existing bookcases and cabinetry at the courtrooms would need to be moved or reconfigured as a part of the window restoration project.

KING COUNTY COURTHOUSE Ordinance 18189 | Project No. 1124472 Proviso P5 Response



22 July 2016

ninth floors ninth floors ugh ninth floors and fifth through ninth floors ough ninth floors r and fifth through ninth floors





King County Courthouse interior view of typical historic features and materials at the second floor elevator lobby. CDG photo, March 18, 2016.



King County Courthouse interior view of historic marble wainscoting, doors, and transom windows at the ninth floor elevator lobby and west corridor. CDG photo, April 16, 2016.

DESIGNATED HISTORIC FEATURES AT THE INTERIOR:

First through ninth floor elevator lobbies and corridors:

- and the installation of marble trim around the door opening.
- installation of marble trim around the door opening.

Existing ceilings at first through ninth floor elevator lobbies and corridors:

- lobbies and corridors that are not designated as historic.
- to historic plaster ceiling finishes that remain concealed above the acoustical tile ceilings.
- equipment. Once the equipment is installed, the ceiling would then need to be replaced.

KING COUNTY COURTHOUSE Ordinance 18189 | Project No. 1124472 Proviso P5 Response



22 July 2016

• Alterations within the two existing vertical mechanical riser shafts are anticipated to occur within the shafts and are not foreseen to affect the existing historic features of the lobbies and corridors at the first through ninth floors. However, if new access doors into the two existing mechanical shafts are required, the additions of these doors would require careful planning to locate the doors either in existing openings in the marble wainscoting or create new openings in the marble wainscoting. The creation of new doors would require the removal of existing marble and wall framing materials, the construction of historically-appropriate door frames and doors,

• The two new vertical electrical bus duct shafts and electrical distribution panel room spaces would also require careful planning to avoid unnecessary impacts to historic features in the lobbies and corridors. Ideally, access doors to the new electrical rooms would be located at existing door openings in the corridors. However, due to the varied conditions and configurations of the corridors, it is unlikely that all the new access doors for the bus duct and panel rooms could be accommodated within existing door openings. The creation of new door openings into the existing vertical mechanical riser shafts and into the new electrical bus duct shafts and panel rooms has the potential to significantly impact remaining historic fabric at the elevator lobbies and corridors. The creation of new doors would require the removal of existing marble and wall framing materials, the construction of historically-appropriate door frames and doors, and the

• Mechanical, electrical, and plumbing horizontal distribution work in addition to the new vertical risers would need to be coordinated to occur in the areas with existing acoustical tile ceilings in order to avoid further potential impacts to historic plaster ceilings concealed by the existing lowered ceiling. Alternately, additional mechanical, electrical, and plumbing horizontal distribution lines could also potentially be located in areas of the interior adjacent to the elevator

Seismic upgrades to the acoustical tile ceilings will need to be planned to reduce potential impacts to the existing historic materials at the elevator lobbies and corridors and to minimize the impact

• Potentially restoring the historic ceiling height and plaster ceiling in the corridors may present a challenge due to the large amount of mechanical, electrical, plumbing and fire protection equipment that is currently concealed by the acoustical tile ceilings. This equipment would need to be relocated elsewhere in the building or concealed above the historic plaster ceiling. However, in order to conceal the equipment above the plaster ceiling, large sections of the ceiling would have to be removed to allow for the installation of mechanical, electrical, and plumbing



SECTION 8.2: ANTICIPATED IMPACTS TO HISTORIC FEATURES - INTERIOR



King County Courthouse interior view of marble wainscoting at jury deliberation room restroom E761A. CDG photo, June 2, 2016.



King County Courthouse interior view of plaster wall finish at jury deliberation room restroom W727B. CDG photo, May 20, 2016.

KING COUNTY COURTHOUSE Ordinance 18189 | Project No. 1124472 Proviso P5 Response



DOMESTIC WATER SYSTEM UPGRADES AND POTENTIAL IMPACTS TO HISTORIC FEATURES:

The proposed work to upgrade the domestic water supply system includes the recommendation to replace all existing plumbing fixtures. Issues with hot water delivery and water flow at faucets is a concern at lavatories and sinks. Allowing the faucets to run while waiting for hot water to arrive wastes an estimated 104,000 gallons of water per year.

The age of the existing plumbing fixtures varies throughout the King County Courthouse, with some water closets appearing to date from the 1929-1931 construction campaign. This work will also include the addition of plumbing fixtures on some levels of the building to meet current plumbing code fixture count requirements.

The existing water closets, lavatories, and sinks at the follow locations are slated for complete replacement:

- Judge's chamber restrooms, located throughout the Courthouse
- adjacent to courtrooms
- Public restrooms on Levels 1-9

Replacing the older water closets in the building with modern water-saving fixtures will dramatically reduce water use. Furthermore, some first-generation low-flow water closets installed over the past few decades have been difficult to maintain. Additionally, the newer toilets were incompatible with the existing carriers mounted in the restroom walls, which has resulted in frequent clogging and poor clearing of the bowl when the water closet is flushed.

In order to replace plumbing fixtures such as water closets, it will be necessary to open up the restroom walls in order to replace piping, change out the carriers for the water closets, upgrade flush valves. This work has the potential to affect existing historic materials at the restrooms. There are a variety of existing materials at the water closet locations, ranging from historic marble wainscoting and plaster walls in some of the judge's chamber and jury deliberation room restrooms to 1960s-era tile in the public restrooms. Additionally, some of this work may also affect historic flooring materials such as tile or terrazzo.

22 July 2016


• Jury deliberation room restrooms, located throughout the Courthouse at jury deliberation rooms



SECTION 8.2: ANTICIPATED IMPACTS TO HISTORIC FEATURES - INTERIOR



King County Courthouse interior view of fire exit doors and public restroom door at historic corridor. CDG photo, May 7, 2016.



PUBLIC RESTROOM ADA UPGRADES AND POTENTIAL IMPACTS TO HISTORIC FEATURES:

Endelman & Associates, PLLC performed an Americans with Disabilities Act (ADA) survey of the King County Courthouse in July 2007. Their detailed and exhaustive report noted instances of public restroom entry doors from the corridors needing alterations to meet accessibility requirements. Some of these accessibility barriers noted in their report are easily corrected, such as by reversing the swing of one of the paired doors leading into the restrooms.

However, some of the public restroom entry doors noted in their report lacked the necessary maneuvering space on the push-side or pull-side of door. Correcting these clearance issues requires more invasive changes, such as relocating and reconfiguring the restroom entry door locations. Since these doors are located in the historic designated corridors, this work will need to be carefully planned and coordinated with the King County Landmark Board during the early design phases and Certificate of Approval review process. The relocation or enlargement of existing restroom doors would require the removal of existing marble and wall framing materials, the reconstruction of door frames and doors, and the re-installation of marble trim around the relocated or enlarged door opening.

In addition to upgrading the public restroom entry doors, there are also upgrades that will likely need to occur inside the public restrooms to comply with the ADA requirements. Some of these issues include providing maneuvering clearances inside the restrooms, increasing the width of doors to accessible toilet cubicles, providing accessible urinals and lavatories, providing piping boots, and providing necessary grab bar hardware.

Please note that the report by Endelman & Associates, PLLC was performed in 2007. Changes and updates have been made to the ADA accessibility requirements over the past several years. Also, the King County Facilities Management Division has performed many of the required accessibility upgrades over the past several years, which means that some of the issues noted by Endelman & Associates have already been addressed.

Due to the limited scope of this pre-design report, there may be additional ADA accessibility issues that will need to be identified and corrected during a project to revitalize the King County Courthouse. Since the King County Courthouse is such a large and complex building, the architectural design team for a revitalization of the Courthouse would most likely engage the services of a specialized accessibility consultant during the design and construction phases of such a project.

King County Courthouse interior view of fire exit door. This door also serves as access to hallway leading to public restroom. CDG photo, May 7, 2016.

KING COUNTY COURTHOUSE Ordinance 18189 | Project No. 1124472 Proviso P5 Response





SECTION 8.2: ADA RESTROOMS AT JURY DELIBERATION ROOMS



King County Courthouse typical non-ADA compliant jury deliberation room restroom and door. CDG photos, May 20, 2016.

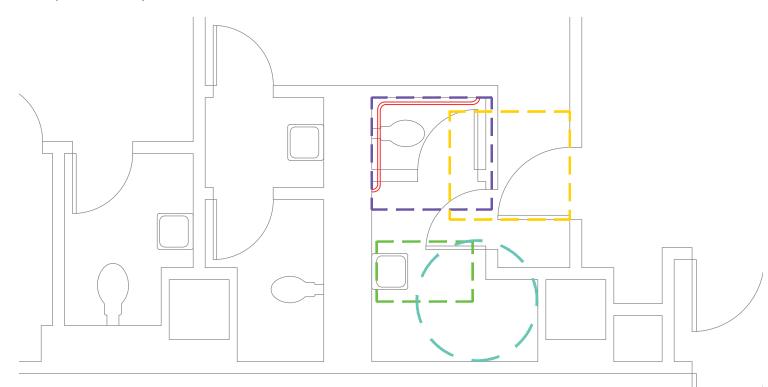


Diagram showing the required ADA clearances for toilets and lavatories superimposed over a drawing of the existing toilet room configuration at the jury deliberation rooms.

KING COUNTY COURTHOUSE Ordinance 18189 | Project No. 1124472 Proviso P5 Response



JURY DELIBERATION ROOM RESTROOM ADA UPGRADES AND POTENTIAL IMPACTS TO **HISTORIC FEATURES:**

Endelman & Associates, PLLC performed an Americans with Disabilities Act (ADA) survey of the King County Courthouse in July 2007. Their report identified the following jury deliberation rooms on the 3rd, 7th, 8th, and 9th floors as lacking accessible toilet rooms:

3rd Floor:

- Superior Court Courtroom W312
- Room W314 (Currently identified as 'Housing Justice Project')
- Jury Room W356 at Superior Court Courtroom W355 (toilet rooms are W356A and W356B) **7th Floor:**
- Jury Room E716 at Superior Court Courtroom E713 (toilet rooms are E716A and E716B)
- Jury Room E732 at Superior Court Courtroom E733 (toilet rooms are E732A and E732B)
- Jury Room E747 at Superior Court Courtroom E746 (toilet rooms are E747A and E747B)
- Jury Room E752 at Superior Court Courtroom E753 (toilet rooms are E752A and E752B)
- Jury Room E761 at Superior Court Courtroom E762 (toilet rooms are E761A and E761B)*

- Jury Room W727 at Superior Court Courtroom W728 (toilet rooms are W727A and W727B) and confirmed that these toilet rooms are not ADA-compliant)
- Jury Room W763 at Superior Court Courtroom W764 (toilet rooms are W763A and W763B) 8th Floor:
- Jury Room E816 at Superior Court Courtroom E815 (toilet rooms are E816A and E816B)
- Jury Room E834 at Superior Court Courtroom E835 (toilet rooms are E834A and E834B)
- Jury Room E848 at Superior Court Courtroom E847 (toilet rooms are E848A and E848B)
- Jury Room E853 at Superior Court Courtroom E854 (toilet rooms are E853A and E853B)*
- Jury Room E862 at Superior Court Courtroom E863 (toilet rooms are E862A and E862B)
- Jury Room W814 at Superior Court Courtroom W813 (toilet rooms are W814A and W814B)

• Jury Room W860 at Superior Court Courtroom W864 (toilet rooms are W860A and W860B) **9th Floor:**

- Jury Room W922 at Superior Court Courtroom W921 (toilet rooms located adjacent to room currently identified as 'DJA Drug Court Staff')
- Jury Room W927 at Superior Court Courtroom W928
- Jury Room W942 at Superior Court Courtroom W941
- Jury Room W962 at Superior Court Courtroom W965

Note: The asterisk (*) identifies the jury deliberation room restrooms where one restroom has been upgraded by the King County Facilities Management Division to be ADA-compliant.

```
    Jury Room W712 at Superior Court Courtroom W711 (toilet rooms are W712A and W712B)

• Jury Room W721 at Superior Court Courtroom W719 (toilet rooms are W721A and W721B)
  (Note: Clark Design Group observed this jury room and two toilet rooms on May 20, 2016
• Jury Room W740 at Superior Court Courtroom W739 (toilet rooms are W740A and W740B)

    Jury Room W819 at Superior Court Courtroom W817 (toilet rooms are W819A and W819B)

• Jury Room W824 at Superior Court Courtroom W829 (toilet rooms are W824A and W824B)

    Jury Room W843 at Superior Court Courtroom W842 (toilet rooms are W843A and W843B)*
```



SECTION 8.2: ADA RESTROOMS AT JURY DELIBERATION ROOMS



King County Courthouse jury deliberation room restroom E761B showing the ADA upgrade performed by King County Facilities Management Division. CDG photo, June 2, 2016.



King County Courthouse jury deliberation room restroom E761B showing the ADA upgrade performed by King County Facilities Management Division. CDG photo, June 2, 2016.

KING COUNTY COURTHOUSE Ordinance 18189 | Project No. 1124472 Proviso P5 Response



22 July 2016

In addition to the jury deliberation rooms identified by Endelman & Associates as lacking accessible toilet rooms, Clark Design Group has identified the following jury deliberation rooms that may also lack accessible toilet rooms:

2nd Floor:

- Jury Room (Overflow) W273
- **3rd Floor:**
- Jury Room W380 at Superior Court Courtroom W382 •
- Jury Room W358 (toilet rooms are W357 and W359) **9th Floor:**
- Jury Room W914 at Superior Court Courtroom W905

To date, the King County Facilities Management Division has reconfigured three jury deliberation room toilet rooms at Jury Room E761, E853, and W843 to be accessible. These completed restroom accessibility projects involve the following scope of work:

- the expansion of the toilet room.
- Patch the opening in the wood paneled wall left by the relocated door to the Jury Room.
- and salvage the toilet room door and marble threshold for reuse.

- Patch the existing terrazzo flooring and install new terrazzo flooring to match existing.
- Reinstall the marble wainscoting and patch gaps with salvaged marble as necessary.
- Install new ADA-compliant water closet, grab bars, and toilet accessories.
- Install new ADA-compliant lavatory and accessories, including boots on exposed plumbing.

The King County Facilities Management Division staff has done a very thorough and professional job in performing these accessibility upgrades at these jury deliberation room restrooms.

The drawings on the following page illustrate the existing conditions of the jury deliberation room toilet rooms and the reconfigured ADA-compliant conditions of the toilet rooms.

Jury Room E221 at Superior Court Courtroom E201 (toilet rooms at E221A and E221B)

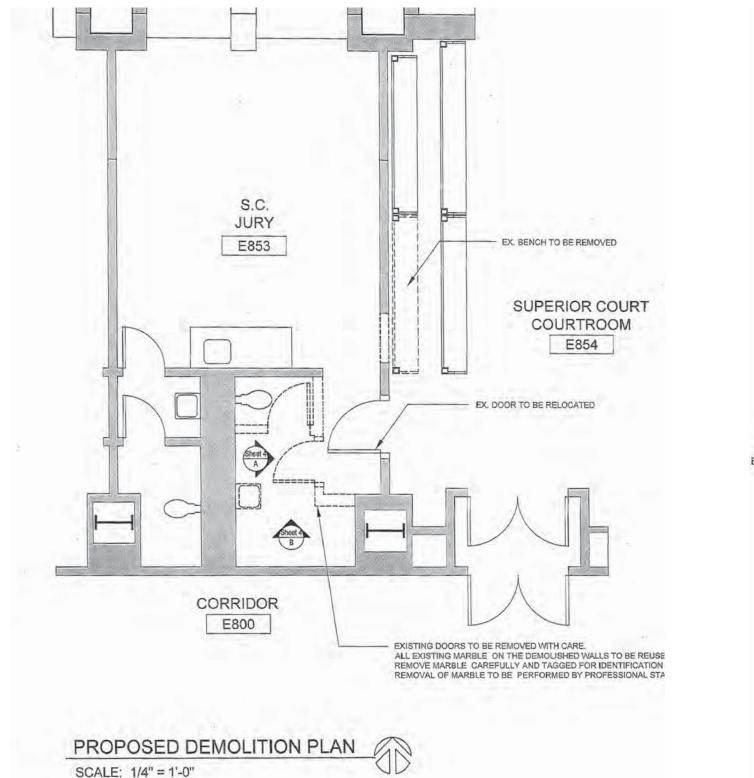
• Relocate the door in the wood paneled wall between the Courtroom and Jury Room to allow for

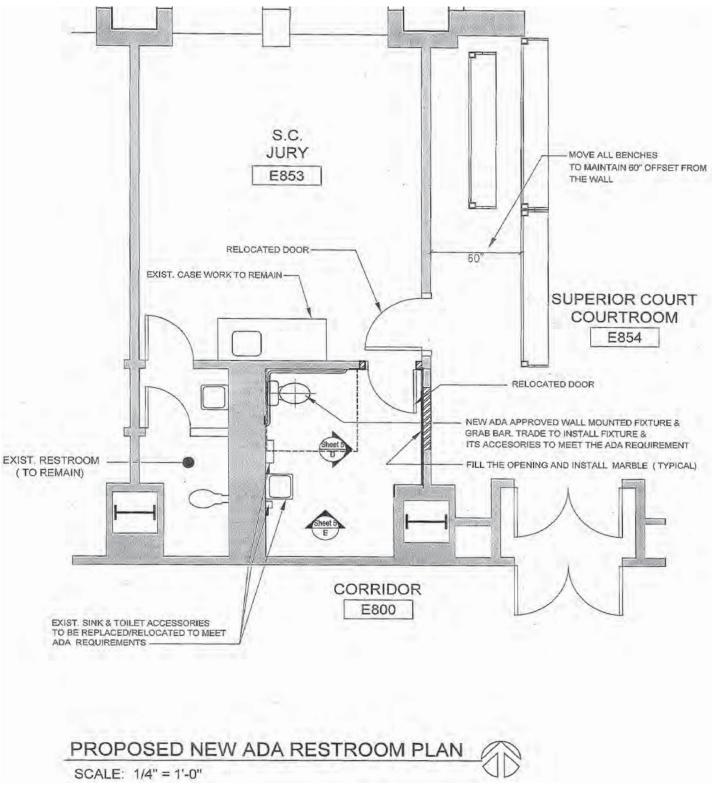
• Demolish the walls surrounding the toilet room located closest to the entry into the Jury Room

• Remove the marble wainscoting as required to allow for access to plumbing and retain for reuse. • Frame out the new wall and install the salvaged toilet room door and salvaged marble threshold.



SECTION 8.2: ADA RESTROOMS AT JURY DELIBERATION ROOMS





Demolition plan of restroom at Jury Room E853. Courtesy of King County Facilities Management Division.

KING COUNTY COURTHOUSE Ordinance 18189 | Project No. 1124472 Proviso P5 Response



Plan of reconfigured accessible restroom at Jury Room E853. Courtesy of King County Facilities Management Division.



SECTION 8.3: HISTORIC REVIEW

KING COUNTY LANDMARK REVIEW PROCESS:

Any building or development project that alters an element identified and designated as a feature of significance in a King County landmark must be approved through a formal design review process. The King County Landmarks Ordinance established the Certificate of Appropriateness (COA) review process and defines the types of projects requiring review.

Generally, alterations other than general in-kind maintenance and minor repairs require a COA. Additionally, one is not needed for routine changes to utility systems such as plumbing and wiring, as long as they do not disturb any significant historic features of the building.

The Certificate of Appropriateness process is separate from the building permit process. COAs must be obtained before building permits can be issued. However, historic projects that do not require a building permit must still have a COA in order to proceed.

The process begins with the Certificate of Appropriateness application, which includes a written project description. Photographs and/or drawings illustrating the present condition of the building and the proposed alterations or additions to any element of a landmark property are also required. Information about the location and current condition of the feature(s) and the original design and materials must be provided. The proposed changes should be included, along with the reason for the proposed intervention and the criteria for selecting the proposed alternative. Details about the materials proposed for use in the restoration/rehabilitation project should also be included, along with samples or specifications.

Depending of the type of project proposed, applications are reviewed by either the Historic Preservation Officer or the Design Review Committee of the Landmarks Commission.

Certificates of Appropriateness:

The Landmarks Ordinance established three types of Certificates of Appropriateness as follows:

Type I

This category includes the restoration of historic features and major repairs using the same type of materials originally found on the building. An example would be replacing a deteriorated roof with one of a similar type. Type I COAs are reviewed by the Historic Preservation Officer. Applications are either approved or denied and forwarded to the Landmarks commission within ten days.

Type II

When alterations will change the appearance of the property, a Type II COA is required. For example, if an addition were to be added to a historic building, this is the review that would be required. Type II COA applications are reviewed by the Design Review Committee at their monthly meetings. The committee has two choices at that time. They may create a written agreement with the applicant that specifies the work that has been approved. This is then ratified by the Landmark Commission at a public meeting. The second option is to make a recommendation to the Commission, who then holds a public hearing to act on the application. Either way, action must be taken within a forty-five day time period.

Type III

This category is for projects that propose the demolition or relocation of landmark properties or the excavation of archaeological sites. Because of their irreversible nature, these types of projects require the most stringent review, beginning with the Design Review Board. The final decision rests upon the Landmark Commission.

Any person dissatisfied by the denial of a Certificate of Appropriateness by the Commission may appeal the ruling. Decisions on Type I COAs by the Historic Preservation Officer can be appealed to the Landmarks Commission within fifteen days after being issued.

Decisions of the Landmarks Commission can be appealed to the Metro-King County Council within thirty days of the decision. The Commission, when requested by the property owner, may consider evidence of the economic impact on the owner by the denial or partial denial of a certificate. This requires a lengthy preliminary determination report. The actions of the Council, sustaining, reversing, modifying or remanding a Commission decision will be final unless the aggrieved person obtains a writ of certiorari from the superior court of King County within twenty calendar days from the date of the action.

Additional information on the Certificate of Appropriateness application process, historic preservation guidelines, and submission forms are available online at: http://www.kingcounty.gov/property/historic-preservation/resources-links.aspx.

Inquiries in regard to the Certificate of Approval procedures may be addressed to Todd Scott, Historic Architect and Design Review Coordinator, King County Historic Preservation Program, telephone: (206) 477-4538, or email: Todd.Scott@kingcounty.gov.

KING COUNTY COURTHOUSE Ordinance 18189 | Project No. 1124472 Proviso P5 Response





SECTION 8.3: SECRETARY OF THE INTERIOR'S STANDARDS FOR REHABILITATION

Alterations to King County Landmarks are evaluated using *The Secretary of the Interior's Standards for Rehabilitation*. These ten standards are used as guidelines throughout the United States to plan and carry out appropriate rehabilitations of historic properties. The ten Standards for Rehabilitation are listed here for reference, and are also available online at: https://www.nps.gov/tps/standards/ rehabilitation.htm.

Standards for Rehabilitation:

- 1. A property will be used as it was historically or be given a new use that requires minimal change to its distinctive materials, features, spaces, and spatial relationships.
- 2. The historic character of a property will be retained and preserved. The removal of distinctive materials or alteration of features, spaces, and spatial relationships that characterize a property will be avoided.
- 3. Each property will be recognized as a physical record of its time, place, and use. Changes that create a false sense of historical development, such as adding conjectural features or elements from other historic properties, will not be undertaken.
- 4. Changes to a property that have acquired historic significance in their own right will be retained and preserved.
- 5. Distinctive materials, features, finishes, and construction techniques or examples of craftsmanship that characterize a property will be preserved.
- 6. Deteriorated historic features will be repaired rather than replaced. Where the severity of deterioration requires replacement of a distinctive feature, the new feature will match the old in design, color, texture, and, where possible, materials. Replacement of missing features will be substantiated by documentary and physical evidence.
- 7. Chemical or physical treatments, if appropriate, will be undertaken using the gentlest means possible. Treatments that cause damage to historic materials will not be used.
- 8. Archeological resources will be protected and preserved in place. If such resources must be disturbed, mitigation measures will be undertaken.
- 9. New additions, exterior alterations, or related new construction will not destroy historic materials, features, and spatial relationships that characterize the property. The new work will be differentiated from the old and will be compatible with the historic materials, features, size, scale and proportion, and massing to protect the integrity of the property and its environment.
- 10. New additions and adjacent or related new construction will be undertaken in such a manner that, if removed in the future, the essential form and integrity of the historic property and its environment would be unimpaired.

KING COUNTY COURTHOUSE Ordinance 18189 | Project No. 1124472 Proviso P5 Response



22 July 2016

Rehabilitation as a treatment:

When repair and replacement of deteriorated features are necessary; when alterations or additions to the property are planned for a new or continued use; and when its depiction at a particular period of time is not appropriate, Rehabilitation may be considered as a treatment.

The Guidelines for the Treatment of Historic Properties illustrate the practical application of these treatment standards to historic properties. These Guidelines are available online at: https://www.nps.gov/tps/standards/four-treatments/treatment-guidelines.pdf.



CHAPTER 9

Potential Sources of Project Funding



KING COUNTY COURTHOUSE Ordinance 18189 | Project No. 1124472 Proviso P5 Response







PRIVATE INVESTMENT OPTIONS: 63-20 FINANCING ARRANGEMENT

When looking at alternative funding sources for the Courthouse Revitalization project, the use of private sector funding could be considered. A Lease – Lease back transaction as authorized under the Municipal Leasing Act could be appropriate. This type of project financing arrangement is referred to as 63-20 named after the IRS rule which allows this type of project to be created. The County has completed a number of these funding arrangements for new, ground up design and construction projects including the 9th and Jefferson Building, the Maleng Building, the King Street Center, and the Chinook Building. It has also used 63-20 financing for the Broadway Building and Goat Hill.

Nonprofit corporations have long been used as a vehicle to finance the construction of public buildings, including hospitals, court houses and schools. By using the 63-20 financing mechanism, public entities are able to avoid statutory debt limitations, as well as other restrictions, and issue tax exempt bonds. As a financing tool, 63-20s allow a state or political subdivision to transfer its holdings in a building and/or property to a non-profit corporation, provided that the corporation engages in activities which are essentially "public in nature." Also, this entity must not be organized for profit and its income must not inure to any private person.

After entering into a fixed and certain, long-term contract for the use of the facility or property, the non-profit corporation then issues tax-exempt bonds to fund project development, with the approval of the governmental unit. While this indebtedness remains outstanding, the government entity must have a "beneficial interest" in the corporation. This is determined to exist if the governmental unit has exclusive beneficial possession and use of at least 95% of the fair market value of the facilities, or if it appoints 80% of the members of the board of the corporation and has the power to remove and replace members of the board; or if it has the right at any time to obtain unencumbered title and exclusive possession of the financed facility by paying off the bonds.

Many feel that as a financing tool, 63-20s are more expensive than traditional debt tools used by governments because of higher interest rates, the cost of bond issuance, and ongoing management fees. 63-20 financing has both pros and cons.

Potential Benefits of 63-20 Financing Arrangement:

- 63-20s are not included in the state debt limit amount, as established by law.
- then subcontract for portions of the work.
- state and local government and private foundation grants.
- Interest on the loan is tax exempt.
- maintenance expenses.
- 63-20 financing avoids the need for a lengthy legislative financial approval process.
- be insufficient funds to repay the debt.
- partnerships.

Potential Disadvantages of 63-20 Financing:

- costs.
- and are not subject to open public meetings, public disclosure or competitive bidding.
- By turning the project over to the nonprofit, there is loss of oversight by central administration of the government unit.
- approved, and then the bonds themselves must be approved.

KING COUNTY COURTHOUSE Ordinance 18189 | Project No. 1124472 Proviso P5 Response



22 July 2016

• Perhaps the biggest advantage is that 63-20 financing permits government agencies to construct projects free from the constraints of public work laws, providing greater flexibility in the project delivery method. This type of funding allows a design-build finance project delivery method. (Also known as lease-developer.) Here there is no requirement for a competitive bid, basically giving a public agency access to powers commonly available to the private sector. In this instance, the nonprofit negotiates with a single development firm to design and deliver the project, as well as finance it. That developer then negotiates a construction contract with a single firm, which may

• Because the property is in the hands of a nonprofit, the project may receive and utilize federal,

• Lease payments paid by the government entity can be structured to include funds for ongoing

• In Washington state, so long as the property is leased to a state or local government under a financing lease, including during the construction period, the property is regarded as tax exempt. • Risk is shifted to the private sector, including construction risk, operating risk, building maintenance and default risk. Bondholders, rather than the government entity, bear the risk that there might

• 63-20 financing provides access to new sources of private capital through public/private

• Interest rates on bonds are higher because they carry greater risk than traditional debt tools used by governments. 63-20 bonds do not pledge the full faith and credit of the government and are not payable from general revenues. These bonds can be structured such that they are nonrecourse to the issuer, meaning that repayment depends solely on project revenue. This creates additional risk to repayment, which can be reflected in lower credit ratings and higher interest

• With 63-20 financing, much transparency is lost. Non-profit corporations have broad powers

• The approval process for 63-20 financing is greater. First, the nonprofit must be selected and



SECTION 9.1: POTENTIAL SOURCES OF PROJECT FUNDING

- With COPs (certificates of participation), the winning bidder to issue the bonds is the underwriting firm with the lowest bid. For 63-20 bonds, the underwriter is chosen early in the finance process and the bond cost is determined on the sale date through negotiation with the underwriter. This means bond costs are more uncertain and can rise during the issuance period.
- It is more expensive to bring 63-20 bonds to the market due to attorney fees, financial advisors, rating agency fees and the preparation and publishing of official statements. With this financing scenario, standardized documents cannot be utilized, leading to more legal fees.
- There is additional time and money required to establish a nonprofit and to appoint a board of directors.
- Putting the nonprofit in charge requires the hiring of a property manager. An asset manager is also needed to oversee budgets, accounting, and oversee the property manager. Fees for the latter are typically 1% of the rent. With traditional funding, general administration personnel could provide these management services.
- With 63-20 financing, the public entity pays an upfront developer fee, which is typically a percentage of the total par amount of the bonds issued.

63-20 financings are being used in Washington State on a limited basis. Though bonds from this method are tax exempt, most agree that 63-20s are more expensive than a government's traditional debt tools. They are used primarily to gain exemption from public works laws, which allows a choice of delivery methods; to have flexibility in timing project transactions; and to provide a structure to contract for ongoing maintenance.

While 63-20 leasing may work well for some projects, the historic remodel of the Courthouse presents a number of challenges that may make this approach inappropriate.

Difficulty in Meeting the Market Rate Test

The Municipal Leasing Act requires the rental rate charged to the tenant upon completion of the project to be equal to or less than "market rate". This means that the total cost of the project, including capitalized interest and all project costs when fully financed and amortized over the term of the bonds and calculated as a rental rate, must be within the local rental rate for equivalent rental space.

- 1. Meeting the market rate requirement is a challenge in a historic remodel where there are large amounts of deferred maintenance and system replacements are overdue. This is primarily due to the existing condition of the building, the scope of the work necessary to correct these conditions, and the cost bring a historic building up to a current standard that would last the term of the lease and be acceptable to the lessee.
- 2. Given the number of stakeholders in this project, the extent of non-compliant code issues in the building, and the potential number of concealed non-code compliant conditions within the facility, meeting the market rate criteria could be very difficult from a cost perspective. All this translates into a high cost risk for a Developer to assume under a 63-20, driving up the price and consequently the rental rate. Many developers would not be willing to take this risk.

- difficult to determine equivalent "market rate" for the facility.
- levels, making it even harder to meet the market rate requirement.

Substantial Alteration Triggers

A remodel of this type would be considered a "Substantial Alteration" as defined under the Seattle Existing Building Code (SEBC), triggering code compliance upgrades for all systems within the facility. Since this is an interpretive requirement that is negotiated during the design and permitting process, it would be difficult to determine in advance the extent and cost of any non-compliant code issues that are currently concealed. This unknown is a high cost risk, which would be difficult to transfer to a third party in a 63-20 scenario.

All considered, a complex historic remodel is not well suited to projects done under a 63-20 financing model. The long-term operating risk of the facility is transferred to the Developer, who must rely on old, out dated, and in some cases failing equipment that may or may not function as needed for the duration of the lease. Given the cost to replace and/or upgrade the equipment and systems, it is unlikely that a reasonable solution could be found that would meet the market rate test and provide an agreeable outcome for the tenant.



3. Additionally, since the Courthouse has such a highly specialized use and occupancy, it would be

4. Local commercial market rate forces also impact the market rate equivalent and they are out of the County's control. In the future, the large amount of AAA office space currently being developed in downtown Seattle could likely drive commercial office rents down from current



U.S. GOVERNMENT

Federal agencies offer grant programs that could potentially be utilized to cover portions of the costs associated with the revitalization of the King County Courthouse. Many Federal grants are specifically designed to be used by local governments to improve community facilities and vary in availability and levels of funding from year to year. Once specific revitalization projects are identified, the King County Council may choose to seek Federal grant funding by contacting the offices of elected officials such as U.S. Representatives or U.S. Senators to identify the current grants available from the Federal government. The following are some examples of Federal grant funding sources.

Department of Homeland Security – Federal Emergency Management Agency • Pre-Disaster Mitigation Grant Program (currently available)

The Pre-Disaster Mitigation (PDM) Grant Program is designed to assist States, territories, Federallyrecognized tribes, and local communities in implementing a sustained pre-disaster natural hazard mitigation program. The goal of the program is to reduce overall risk to the population and structures from future hazard events and to reduce reliance on Federal funding after future disasters. Federal Emergency Management Agency (FEMA) PDM grants are funded annually by Congressional appropriations and are awarded on a nationally competitive basis. In FY 2015, the maximum Federal share awarded for mitigation projects was \$3 million. More information about this grant program can be located online at: http://www.fema.gov/pre-disaster-mitigation-grant-program.

• Grants Program Directorate (GPD)

The Grant Programs Directorate (GPD) administers and manages grants offered by the Federal Emergency Management Agency (FEMA). More information about this organization within FEMA can be located online at: http://www.fema.gov/grant-programs-directorate.

National Park Service

The National Park Service (NPS) administers several Historic Preservation Fund (HPF) grant programs to assist with historic preservation and community projects focused on heritage preservation. More information about all the HPF grant programs can be found online at: https://www.nps.gov/ preservation-grants/.

Preserve America (currently not available)

The Preserve America grant program provided matching funds to designated Preserve America communities to support historic preservation projects and planning. Grants were awarded to designated Preserve America Communities and Neighborhoods, State Historic Preservation Offices, Tribal Historic Preservation Offices, and Certified Local Governments. This grant program is authorized in Federal legislation, but is currently not funded. The program awarded \$21,242,661 to a total of 280 projects during the time it was funded by Congress.

• Save America's Treasures (currently not available) The Save America's Treasures program funded bricks-and-mortar preservation and conservation work on nationally significant historic structures and sites. The grant program was administered by the NPS in partnership with the National Endowment for the Arts, the National Endowment for the Humanities, and the nonprofit National Trust for Historic Preservation. This grant program is authorized in Federal legislation, but is currently not funded. The program awarded \$315,152,000 to a total of 1,287 projects during the time it was funded by Congress.

Additional U.S. Government Grant Resources

- U.S. Government Official Web Portal www.usa.gov
- Grants.gov www.grants.gov
- The Catalog for Federal Domestic Assistance www.cfda.gov
- The Federal Register www.federalregister.gov

WASHINGTON STATE

State agencies also offer grant programs that could possibly be utilized to cover costs associated with the revitalization of the King County Courthouse. Like Federal grants, they vary in availability and levels of funding from year to year. Once specific revitalization projects are identified, the King County Council may choose to seek this type of funding by contacting the offices of elected officials in the state legislature to identify those grants currently available from the State of Washington. The following grant programs are examples of potential state funding sources.

Department of Archaeology and Historic Preservation

Washington State Heritage Capital Fund

The Washington State Heritage Capital Fund offers up to \$750,000 for projects that involve the interpretation and/or preservation of Washington's heritage. This grant program is administered through the Washington State Historical Society and is open to nonprofit organizations, tribes, and local government agencies. The next application deadline is May 19, 2016 for funding in the 2017-2019 biennium. This grant has a fairly long and complex application process, but represents one of the largest sources of grant funding available in the state for historic preservation. The next opportunity to apply for these funds will be spring 2018, for the 2019-2021 biennium. More information about this program can be found at: http://www.washingtonhistory.org/support/ heritage/capitalprojectsfund/.

KING COUNTY COURTHOUSE Ordinance 18189 | Project No. 1124472 Proviso P5 Response





Historic County Courthouse Rehabilitation Grants

The Washington State Historic County Courthouse Rehabilitation Grant program is jointly administered by the state Department of Archaeology and Historic Preservation (DAHP) and the Washington Trust for Historic Preservation. A 2003 study of historic courthouses in Washington State discovered that thirty-three of the thirty-nine courthouses in the state possessed historic and architectural significance. At that time, over \$90 million in needed capital improvements were identified in those thirty-three buildings. Since the beginning of the program, fifty-six grants have been awarded to twenty-six counties statewide, totaling almost \$17 million. The program is geared towards the rehabilitation of historic features, as well as accessibility and seismic upgrades. Dollar amounts awarded vary. The application deadline for funding in the 2017-2019 biennium is July 11, 2016. In 2007, the King County Courthouse received a grant through this program. More information, program details, and application requirements can be found online at: http://www.dahp.wa.gov/ courthouse-preservation and http://preservewa.org/Historic-Courthouse-Program.aspx.

Department of Commerce

• Energy Efficiency and Solar Grants

The Washington State Department of Commerce offers this grant program to higher education institutions, local governments, state agencies, and public school districts. Its goals include the creation of jobs; reducing energy and water costs for public agencies and institutions; and promoting the use of solar energy products manufactured in Washington State. The current round of applications is closed, but the second round will likely be due in March 2017. More information, program details, FAQs, and application requirements can be found online at: http://www.commerce. wa.gov/Programs/services/CapitalFacilities/Pages/EnergyEfficiencyGrants.aspx.

Public Works Board

Construction Loan Program

The Washington State Public Works Board offers low-interest loans to cities, counties, special purpose districts, and quasi-municipal organizations to finance public infrastructure construction and rehabilitation. Eligible projects must improve public health and safety, respond to environmental issues, promote economic development, or upgrade system performance. Examples of eligible projects include domestic water, sanitary sewer, and storm water infrastructure projects. The funding levels for the next cycle of the program will be determined in 2016-2017. More information about this low-interest loan program can be found online at: http://www.pwb.wa.gov/financialassistance/Pages/default.aspx.

Pre-Construction Loan Program (currently not available)

The Washington State Public Works Board offered low-interest loans to cities, counties, special purpose districts, and guasi-municipal organizations to finance pre-construction activities to prepare a project for construction. This program is currently not funded. More information about this lowinterest loan program can be found online at: http://www.pwb.wa.gov/financial-assistance/Pre-Construction/Pages/default.aspx.

• Energy and Water Efficiency Loan Program (currently not available) The Washington State Public Works Board offered low-interest loans to cities, counties, special purpose districts, and quasi-municipal organizations to encourage energy and/or water efficiency upgrades to public facilities such as courthouses, community centers, town halls, and airports. The goal of this program was to reduce long-term infrastructure costs while lowering carbon output. This program is currently not funded. More information about this low-interest loan program can be found online at: http://www.pwb.wa.gov/financial-assistance/Energy-Water/Pages/default.aspx.

NATIONAL HISTORIC PRESERVATION ORGANIZATIONS

National Trust for Historic Preservation

• The Cynthia Woods Mitchell Fund for Historic Interiors The purpose of this grant program is to assist in the preservation, restoration, and interpretation of historic interiors. The grant generally helps pay for design assistance, not construction projects. Grant amounts range from \$2,500 to \$10,000 and funds must be cash matched. Grant applications are accepted on a yearly cycle. Public agencies and nonprofit organizations are eligible to apply, but applicants must be Organization Level members of the NTHP Forum or members of the National Main Street Network. Additional information and full application requirements can be found online at:http://www.preservationnation.org/resources/find-funding/special-funds/cynthia-woodsmitchell.html#.VxldiHrDxiY.

• Johanna Favrot Fund for Historic Preservation

The purpose of this grant program is to assist in planning activities and education efforts focused on preservation. The grant generally helps pay for design assistance, not construction projects. Grant amounts range from \$2,500 to \$10,000 and funds must be cash matched. Grant applications are accepted on a yearly application cycle. Public agencies and nonprofit organizations are eligible to apply, but applicants must be Organization Level members of the NTHP Forum or members of the National Main Street Network. Additional information and full application requirements can be found online at: http://www.preservationnation.org/resources/find-funding/special-funds/johanna-favrot-fund.html#.Vxli1XrDxiY.

STATE HISTORIC PRESERVATION ORGANIZATIONS

Washington Trust for Historic Preservation

• Valerie Sivinski Washington Preserves Fund This grant fund is geared towards bricks-and-mortar historic preservation projects or the production of documents that will contribute to the preservation of a specific property. The maximum grant award is \$2,000. There is a yearly application cycle for this program. Full application requirements can be found online at: http://preservewa.org/Washington-Preserves-Fund.aspx.

KING COUNTY COURTHOUSE Ordinance 18189 | Project No. 1124472 Proviso P5 Response





LOCAL HISTORIC PRESERVATION ORGANIZATIONS

4Culture

• Landmarks Capital Grants

4Culture is a local cultural organization that supports the arts, heritage, preservation, and public art. 4Culture offers bricks-and-mortar funding on an annual basis through their Landmarks Capital program. Owners of designated landmarks in King County can apply for up to \$30,000 for capital projects. Typically, the most competitive projects focus on addressing urgent stabilization needs and/or the preservation of historic building fabric. An application to this program could focus on a small portion of a larger capital project. The annual deadline is in May, with decisions and notification of awards by July 1. For more information please see: http://www.4culture.org/apply/landmarks/ index.htm.

Corporate Grant Funding Organizations

Companies that are either headquartered in King County or are large-scale employers in the county could also potentially be grant funding sources for the King County Courthouse revitalization project. Corporate foundations typically have very specific requirements for funding projects. For example, some corporations do not fund capital improvement or building projects and some corporations only grant funds to nonprofit organizations. One possible approach to funding some aspects of the King County Courthouse revitalization project would be to form a 'Friends of the King County Courthouse revitalization that could serve as the grant recipient for portions of the overall revitalization effort. This could include restoring historic elements of the interior, such as courtrooms or the south entry lobby, or exterior elements, such as window restoration. A dedicated nonprofit organization could also research potential sources of corporate project funding and tailor a campaign to appeal directly to selected corporations and foundations. Those listed below are a small sample of corporations that are either headquartered in King County or are large-scale employers in the county, and who have a history of contributing funds to local causes across the country.

The Boeing Company

Boeing is the largest employer in King County and has a long track record of contributing to a variety of causes both locally and worldwide. More information on their giving programs can be found online at: http://www.boeing.com/principles/community-engagement.page.

BNSF Railway Foundation

The BNSF Railway Foundation offers grant funds on a competitive basis to nonprofit organizations, divisions of local government, federally recognized tribal governments, or school or university organizations. Their focus is on communities served by or located in close proximity to the BNSF Railway main line. Strong preference is given to projects that involve health and human services, education, youth, civic causes, or cultural and historic preservation projects. For more information please see: http://www.bnsffoundation.org/how-to-apply/.

Weyerhaeuser Giving Fund

This funding organization targets community giving. Grants are considered for projects that involve affordable housing and shelter, education and youth development, environmental stewardship, human services, and civic and cultural growth. If the grant recipient is located in Seattle or Tacoma, applications to the Weyerhaeuser Giving Fund are by invitation only. For more information visit: http://www.weyerhaeuser.com/sustainability/communities/community-investment/giving-fund/.

Voter Levy

A project specific Levy, similar to the Levy used to create the Children and Family Justice Center, is really the only viable way to accomplish the Courthouse Revitalization project, should the County determine that this is the desired solution. Promoting the Levy with a message of sustainability, environmental stewardship, reduced carbon footprint, and re-use of an existing building could be a sound voter strategy. It also helps avoid the perception that the County is creating new facilities for civil servants. Explaining the very real and urgent need to repair building systems to keep the Courthouse in operation could be understood by and resonate with voters.





APPENDIX



KING COUNTY COURTHOUSE Ordinance 18189 | Project No. 1124472 Proviso P5 Response



22 July 2016

286



Accessibility Studies and Reports:

ADA [Americans with Disabilities Act] Survey for King County Phase II, King County Courthouse. Endelman & Associates PLLC, Seattle, Washington. July 30, 2007.

Architectural and Engineering Feasibility Studies:

- King County Courthouse Restoration Study. Cardwell/Thomas & Associates, Architects, Seattle, Washington. 1987.
- Seismic Feasibility Study for the King County Courthouse. TRA [The Richardson Associates Architecture-Engineering-Planning-Interiors], Seattle, Washington. February 16, 1996.
- King County Administration Building [KCAB] Pre-Development Study Draft. NBBJ + Wright Runstad & Company, Seattle, Washington. January 29, 2008.
- King County Correctional Facility Annex Concept Study. KMD Architects and Planners, Portland, Oregon. March 25, 2009 – May 6, 2009.
- King County Correctional Facility Annex Concept Study Cost Estimates. Rider Levett Bucknall Construction Consultants, Seattle, Washington. July 29, 2009.

Historic Designations, County:

- County-City Building (King County Courthouse). King County Register of Historic Places Nomination Form, King County Office of Historic Preservation. April 1987.
- King County Courthouse. King County Landmarks Commission, Designation Report. September 3, 1987.
- Memorandum of Understanding Between King County Superior Court and King County Landmarks Commission Re: Historic Courtrooms. January 27, 1988.
- King County Courthouse. King County Landmarks Commission, Amendment to Designation Report, November 17, 1994.

Historic Designations, National:

- United States Department of the Interior, National Park Service. 1970.

Materials Testing and Technical Reports:

- *Ultrasound Pipe Testing and Analysis Report*. East Coast Industries, Inc., Edison, New Jersey. February 28, 2001.
- County Courthouse. MENG Analysis, Seattle, Washington. 2011.
- Study and Report on the Domestic Water Line Assessment at King County Courthouse. FSi Consulting Engineers, Seattle, Washington. March 18, 2011.
- Bates, Bothell, Washington. July 18, 2012.
- King County Courthouse Systems Analysis: Mechanical, Electrical and Energy Savings Study *Part 1*. DLR Group, Seattle, Washington. June 15, 2012.
- King County Courthouse Systems Analysis: Mechanical, Electrical and Energy Savings Study Part 2. DLR Group, Seattle, Washington. April 17, 2013.
- Nutley, New Jersey. January 31, 2013.

KING COUNTY COURTHOUSE Ordinance 18189 | Project No. 1124472 Proviso P5 Response



22 July 2016

Pioneer Square-Skid Road Historic District. National Register of Historic Places Nomination Form,

Pioneer Square-Skid Road Historic District-Boundary Increase. National Register of Historic Places Nomination Form, United States Department of the Interior, National Park Service. 1978.

Pioneer Square-Skid Road Historic District-Boundary Increase. National Register of Historic Places Nomination Form, United States Department of the Interior, National Park Service. 1988.

Pioneer Square-Skid Road Historic District-Boundary Increase. National Register of Historic Places Nomination Form, United States Department of the Interior, National Park Service. 2007.

Facility Summary: King County Facilities Management Division, King County Courthouse Site, King

King County Courthouse, Seattle, Washington, [Elevator] Maintenance Audit Survey Report. Lerch

King County Courthouse TDR Motor [Elevator] Analysis/Evaluation. Performance Evaluation, Inc.,



BIBLIOGRAPHY

- King County Courthouse 3rd Floor Smoke Detector Testing and Inspection. Neudorfer Engineers, Inc., Seattle, Washington. August 22, 2013.
- Schematic Design Report Domestic Water System at the King County Courthouse. FSi Consulting Engineers, Seattle, Washington. March 18, 2015.

Masonry Restoration:

- Site Observation Report. King County Courthouse South Elevation Analysis and Repair. Alexander Clark, Rolluda Architects and Grant Buckingham, DCI Engineers. September 9, 2011.
- Memorandum. Summary of Destructive Testing KC Courthouse South Elevation Historical Treatments. Alexander Clark, Rolluda Architects to Robert Renouard, King County. October 21, 2011.
- Memorandum. King County Courthouse Brick Veneer Ties. Grant Buckingham, DCI Engineers to Alex Clark, Rolluda Architects. November 16, 2011.
- Memorandum. *King County Courthouse South Elevation Historic Treatment South Elevation*. Alexander Clark, Rolluda Architects to Robert Renouard, King County. December 12, 2011.
- Memorandum. Summary of Field Observations King County Courthouse South Elevation Repairs. Mark Morden, Wiss, Janney, Elstner Associates, Inc. to Mark Parrish, DLR Group. July 31, 2012.
- Memorandum. Summary of Field Observations King County Courthouse South Elevation Repairs. Mark Morden, Wiss, Janney, Elstner Associates, Inc. to Bill Valdez and Erica Loynd, DLR Group. August 3, 2012.

King County Internal Planning Documents:

King County Courthouse: Contractor Access Protocols. King County Facilities Management Division, Seattle, Washington, November 1, 2010.

King County Courthouse: Space Plan Space Survey. King County Facilities Management Division, Seattle, Washington. February 28, 2011.

KING COUNTY COURTHOUSE Ordinance 18189 | Project No. 1124472 Proviso P5 Response



22 July 2016

King County Courthouse: 2016 Real Property Asset Management Plan. King County Facilities Management Division, Seattle, Washington. 2016.

- King County Courthouse Modernization Project Cost Estimate Summary. King County Facilities Management Division, Seattle, Washington. March 2, 2016.
- King County Courthouse: List of Active Projects. King County Facilities Management Division, Seattle, Washington. March 7, 2016.

Miscellaneous Correspondence:

- Emergency Management Agency. October 5, 2001.
- Certificate of Appropriateness Application for Landmarks Committee Review. Seismic retrofit, June 29, 2001.

Letter. King County Courthouse Seismic Project (Contract C14064C) Section 106 Review Background Information. Julie Koler, King County Historic Preservation Officer to Mark Eberlein, Federal

HVAC, and fire/life safety system upgrades to the King County Courthouse project narrative.

