

KING COUNTY

1200 King County Courthouse 516 Third Avenue Seattle, WA 98104

Signature Report

September 1, 2015

Ordinance 18097

	Proposed No. 2015-0327.1 Sponsors Upthegrove
1	AN ORDINANCE adopting the Committee to End
2	Homelessness in King County Strategic Plan and endorsing
3	its goals and principles as a guide by which the county and
4	other members of the Committee to End Homelessness will
5	seek to address and eliminate homelessness over the next
6	four years.
7	BE IT ORDAINED BY THE COUNCIL OF KING COUNTY:
8	SECTION 1. Findings:
9	A. Homelessness is recognized as a growing problem in King County and other
10	places in the nation.
11	B. In 2005, a broad coalition of stakeholders came together to form the
12	Committee to End Homelessness in King County, to focus on addressing and eliminating
13	homelessness in King County.
14	C. Since the adoption of a ten-year plan to end homelessness in 2005-2015, our
15	community has succeeded in ending homelessness for almost forty thousand people.
16	However, our regional one-night count of homeless person estimates that approximateley
17	ten thousand King County residents continue to experience homelessness on any given
18	night. Almost forty percent of these people are unsheltered.

	O. King County finds it unacceptable that such a high number of our citize	ns
canno	ind safe, decent and affordable permanent housing.	

- E. As a major contributor to the effort to end homelessness in the region, King County is committed to having its behavioral health, developmental disabilities, health care for the homeless and other health safety-net services, community services, housing, veterans services, community corrections and other law and justice services, work with each other and the Committee to End Homelessness to create more-effective housing and service partnerships, with the goal of addressing homelessness for persons with disabling conditions and reducing expensive and ineffective involvement in the law and justice and emergency medical systems.
- F. King County is also committed to furthering the work of the Committee to End Homelessness through coordination with other council-directed efforts, including the Veterans and Human Services Levy Service Improvement Plan, Mental Illness and Drug Dependency Plan, the county Mental Health Recovery Plan and the governor's and executive's jointly convened Community Alternatives to Boarding Task Force.
- G. The Committee to End Homelessness is a community committee formed by representatives of King County, the city of Seattle and other cities, foundations, the faith community, the business community, nonprofit organizations and homeless individuals.
- H. As the designated Seattle/King County Continuum of Care under the federal Homeless Emergency Assistance and Rapid Transition to Housing Act, and as the local homeless housing task force pursuant to Sections 3(9) and 8 of Chapter 484, Laws of Washington 2005, the Committee to End Homelessness has been recognized as the body

- to coordinate and oversee implementation of a strategic plan to end homelessness by the county and the other members of Committee to End Homelessness.
 - I. The Committee to End Homelessness has completed a new four-year strategic plan with a vision of making homelessness rare in King County; eliminating racial disparities; and assuring that, if someone becomes homeless, it is brief and only a one-time occurence.
 - J. The plan calls for the county and other jurisdictions in the region to formally endorse its goals and principles and to agree to help implement the plan in a continued partnership with the Committee to End Homelessness.
 - K. King County government intends to continue to be a key participant in the efforts of the regional Committee to End Homelessness through its participation in the Committee to End Homelessness governing structure by providing staff support to, and coordinating county managed resources with, Committee to End Homelessness efforts and through its provision of funding to the Committee to End Homelessness.
 - SECTION 2. The Committee to End Homelessness in King County, Strategic Plan (July 2015-June 2019), which is Attachment A to this ordinance, is adopted and endorsed as the guide by which the county intends to work with other members of the

- 58 Committee to End Homelessness to address and eliminate homelessness through June
- 59 2019.

60

Ordinance 18097 was introduced on 8/17/2015 and passed by the Metropolitan King County Council on 8/31/2015, by the following vote:

Yes: 7 - Mr. Phillips, Mr. von Reichbauer, Ms. Hague, Ms. Lambert,

Mr. McDermott, Mr. Dembowski and Mr. Upthegrove

No: 1 - Mr. Gossett Excused: 1 - Mr. Dunn

KING COUNTY COUNCIL

Larry Phillips, Chair

KING COUNTY, WASHINGTON

ATTEST:

Summer

Anne Noris, Clerk of the Council

APPROVED this 10 day of SEPTEMBER 2015.

Dow Constantine, County Executive

Attachments: A. Committee to End Homelessness in King County

Committee to End Homelessness in King County

Over 300 community partners working to make homelessness rare, brief, and one-time

STRATEGIC PLA



July 2015 - June 2019

A Regional, Aligned, Community Plan to End the Experience of Homelessness among Residents of Seattle/King County

acknowledgements

Governing Board

Dan Brettler Ed Murray Lydia Assefa-Dawson Dahkota Beckham David Blev Bobbe Bridge

John Chelminiak Sally Clark Jon Fine Paul Killpatrick Doreen Marchione Kathy Lambert Mike Lowry Nicole Macri

Joseph McDermott Blake Nordstrom Sheila Sebron Lainey Sickinger J. Wesley Saint Clair Father Stephen Sundborg

Car Toys Inc. (Co-Chair) Mayor, City of Seattle (Co-Chair) Councilmember, City of Federal Way

Consumer Advocate Bill & Melinda Gates Foundation

Former Judge, Center for Children & Youth

Justice

Councilmember, City of Bellevue Councilmember, City of Seattle United Way of King County Seattle Central College Councilmember, City of Kirkland Councilmember, King County Former Washington State Governor DESC, Seattle-King County Coalition on

Homelessness Councilmember, King County

Nordstrom, Inc. Consumer Advocate

Renton Ecumenical Association of Churches

Judge, King County Superior Court

Seattle University

Consumer Advisory Council

Ariyetta Daniel Dahkota Eddy Latrice Linda Margaret Nancy Roger Stacy

CEH Executive Committee (co-chairs of chartered committees or designee)

Dan Brettler Ed Murray Sue Sherbrooke Adrienne Quinn Meghan Altimore Sara Levin

Governing Board Governing Board Interagency Council Interagency Council Safe Harbors.

Marty Kooistra

Stacy Bill Hallerman Catherine Lester

Open seat

Safe Harbors, Hopelink Communications (for Chris Hynes) Communications

Consumer Advisory Data/Evaluation Data/Evaluation (for Traci Hilliard)

Sound Cities Association

Interagency Council

Adrienne Quinn

Sue Sherbrooke Jarvis Capucion Roger Conn

TJ Cosgrove Ceil Erickson

Brigitte Folz Anitra Freeman

Kathy Gerard Nora Gibson Melinda Giovengo

Bill Hallerman William Hayes Mike Heinisch Jennifer Henning Bill Hobson

Michael Hursh Kiser

Marty Kooistra

Dinah Ladd Paul Lambros Barbara Langdon Nancy Loverin Colleen Kelly Emily Leslie Catherine Lester

Sara Levin Jeff Lilly Andrew Lofton Gordon McHenry Stephen Norman Mark Okazaki

Michael Ramos Nancy Sherman Alice Shobe Kathleen Southwick Arthur Sullivan Ken Taylor Jim Theofelis

Steve Walker

King County/Community and Human Services

(Co-Chair) YWCA (Co-Chair) Occupy CEH

Consumer Advisory Council Public Health Seattle & King County

Seattle Foundation Harborview Medical Center

Оссиру СЕН

Veterans Administration Puget Sound

Full Life Care YouthCare

Catholic Housing Services

King County/Adult and Juvenile Detention Kent Youth and Family Services Renton/Sound Cities Association

DESC

Auburn/Sound Cities Association Seattle-King County Coalition on

Homelessness

Housing Development Consortium of

Seattle/King County Seattle Public Schools Plymouth Housing Group

Lifewire

King County/ Employment Education City of Redmond/Sound Cities Association City of Bellevue, Human Services City of Seattle, Human Services United Way of King County Union Gospel Mission Seattle Housing Authority

Solid Ground

King County Housing Authority

Neighborhood House

Church Council of Greater Seattle Consumer Advisory Council

Building Changes Crisis Clinic **ARCH**

Valley Cities Counseling & Consultation

Mockinabird Society City of Seattle, Housing

Contributions to this plan were made by more than 500 people, including CEH subcommittee members, Sound Cities Association, City of Seattle and King County staff, 2014 Annual Conference participants, 2015 Strategic Planning Session attendees, and those who commented via our website.

Photo credits: Front cover, family portrait courtesy of Dan Lamont and Seattle University's Project on Family Homelessness.

A special thank you is owed to Point B for their pro bono contributions.

Alternate formats available. Please call 206-263-0958 or TTY Relay: 711

Committee to End Homelessness

Mark Putnam, Director 401 5th Avenue Seattle; WA 98104 www.cehkc.org info@cehc.org (206) 263-9058



Table of Contents

Introduction	1
Our Vision and New Plan	2
2005-2015: A Decade of Growing Inequality	7
Our Neighbors in Crisis	8
Our Resources to Address the Crisis	12
Strategies:	
Goal 1: Make Homelessness Rare	
Goal 2: Make Homelessness Brief and One-Time	18
Goal 3: A Community to End Homelessness	20

Appendices

Appendix A: Performance Measures and Dashboards

Appendix B: Predictive Modeling

introduction

In 2005, our community formed the Committee to End Homelessness in King County (CEH), creating a broad coalition of stakeholders to focus on addressing and eliminating homelessness in King County. Since the adoption of a 10-Year Plan to End Homelessness (2005-2015) our community has succeeded in ending homelessness for almost 40,000 people.

Yet, in 2015, on a given day, nearly 10,000 people are experiencing homelessness in King County, and almost 40 percent are unsheltered. People are homeless on average for more than 100 days, and they return to homelessness after being housed nearly 20 percent of the time. Racial disparities are stark, with Native Americans seven times more likely to experience homelessness than Whites, and African Americans five times more likely.

Homelessness is a crisis in King County. Our neighbors who are without homes need housing. Many also need jobs. We are a compassionate, active community that hurts for those living outside and in unstable housing. While we can celebrate with those who have found housing stability over the past decade, we are recommitting to develop new partnerships and make a greater impact over the next four years.

The Committee to End Homelessness has taken a collective impact approach to ending homelessness in King County that aligns strategy and funding toward shared outcomes. Our ranks include residents, housed and unhoused, alongside the faith, business, government, philanthropic, and nonprofit sectors. We realized a long time ago that we need to work collectively, across sectors and across the entire County and region, to end homelessness.

To make homelessness brief and one-time, we need to provide people with what they need to gain housing stability quickly. This is the responsibility of funders of homeless housing and services, and nonprofit providers. Implementing more effective, efficient program models will allow us to serve more people.

Homelessness is solvable. While crises that impact housing stability will never be fully prevented, we can end that person's homelessness very quickly. Other cities and states are making significant progress, and we must continue to learn and adapt to new data and ideas.

To make greater strides locally, we must address the symptoms while also working with others at the local, state, and federal levels to address the causes. We must commit fully to using the most effective, proven approaches to support people experiencing homelessness to quickly gain housing stability and employment, prioritizing those who are most vulnerable. We will need the support and commitment of local, state, and federal elected officials to ensure housing affordability and the availability of safety net services. We save money and have a stronger community when people have a place to call home.

Finally, we must energize and activate residents, business, and the faith community. This plan outlines strategies for a re-imagined continuum of services for people experiencing homelessness in King County and acknowledges that energized engagement needs to take place in both the board room and between neighbors for homelessness to be rare, brief, and one-time in our community.

our vision and new plan

Our vision is that homelessness is rare in King County, racial disparities are eliminated, and if one becomes homeless, it is brief and only a one-time occurrence.

On July 1, 2015, CEH will launch a new four-year Community Strategic Plan, A Regional, Aligned, Community Plan to End the Experience of Homelessness among Residents of Seattle/King County to achieve this vision. The plan is a recommitment to our vision of ending homelessness, and to the steps needed to make this vision a reality.

What are Our Goals, Strategies and Outcomes?

The plan has three core goals, strategies to address them, and outcomes to measure progress:

Make Homelessness Rare



Advocacy and action to address the true causes of homelessness, resulting in:

- Fewer people unsheltered or temporarily housed
- More people housed and sheltered
- Reduced racial disparities among people experiencing homelessness
- Fewer people exiting institutions directly into homelessness
- Fewer low-income households spending >50% income for housing

Make Homelessness Brief and One-Time





Address crisis quickly, and align resources to meet the needs and strengths of people, resulting in:

- People experiencing fewer days homeless
- Fewer people losing housing stability once housed
- Increased income
- Reduced racial disparities among people experiencing homelessness

A Community to End Homelessness



Engage and activate the community, resulting in:

- Increased engagement of residents
- Increased leadership of business and faith leaders
- Effective and efficient governance and system infrastructure

(See Appendix A for additional information on local Performance Measures and Dashboards.)

How Much Progress Will Be Made?

Since 2005, we have become more sophisticated in our ability to measure progress and adapt practices based on data. As a community we have already set a goal of ten percent annual improvement for each outcome, and local funder contracts with providers include annual program targets that if met will help us achieve our system targets. We will refine these goals by year-end 2015 as we set implementation plans by population and utilize a new National Alliance to End Homelessness (NAEH) System Wide Analytics and Projection (SWAP) suite of tools that

model program and population changes to assist communities to project improvements to system outcomes. The tools, utilizing local data, will provide us with information we can use to realign our funding and programming. The tools will be used to identify resource gaps, by program type and population, and set implementation plans to achieve our goals. (See Appendix B for more on Predictive Modeling.)

In advance of the release of these tools, CEH and <u>Point B</u> (providing pro bono services) used local data and national research to project the impact of realigning programming. We found that by increasing and targeting our investments to focus on diversion, rapid re-housing, and permanent supportive housing we will house more people—often with equal or better housing retention outcomes than our current system.

In addition, our goals are aligned with the U.S. Interagency Council on Homelessness <u>Opening Doors</u> plan², which set out the following objectives:

- ➡ End Veteran Homelessness by 2015: Our goal is for all Veterans to be housed or in shelter and on a pathway to housing (what USICH is calling "functionally zero" homeless). We believe we can achieve this goal, as we have permanent housing resources for about 900 of the 1096 Veterans who are homeless in King County.
- End Chronic Homelessness by 2017: Our goal is for all chronically homeless adults to be housed or in shelter and on a pathway to housing.³ This will require significant new investment in Permanent Supportive Housing, the evidence-based solution to chronic homelessness.
- ➡ End Youth/Young Adult Homelessness by 2020: Our goal is for all youth/young adults to be housed or in shelter and on a pathway to housing, and to rapidly house those who become newly homeless.
- ➡ End Family Homelessness by 2020: Our goal is for all homeless families to be housed or in shelter and on a pathway to housing, and to rapidly house those who become newly homeless.
- USICH and Opening Doors have not set a goal for ending Single Adult Homelessness. King County will set a target this year as part of our first ever single adult plan.

When Do We Begin? Now!

We've set ambitious 2015-2016 action steps, which are specified in this plan. Annual implementation plans will be developed, including setting targets for each strategy, and future meetings of our governance committee will be organized around these strategies. Lead partners will be accountable for updating the committee on progress, and the committee will provide oversight and make course corrections.

Implementation plans by subpopulation will be developed and continuously refined as new data emerges. These plans will be amendments to the Strategic Plan following adoption by the CEH governance committee:

- ⇒ Veterans (existing plan runs through 2015; update in Quarter 1 2016)
- ⇒ Youth/young adults (update completed June 2015)
- ⇒ Families (existing plan runs through 2015; update to be completed in Quarter 1 2016)
- Single adults and chronically homeless (no current plan; plan completed by Quarter 4 2015)

¹ Focus Strategies, under contract with NAEH, developed a suite of tools they call System Wide Analytics and Projection (SWAP). These tools will assist our community in using our local data to realign our funding and programming and project what policy changes will make the most impact.

² USICH released Opening Doors in 2010, and amended it in 2013. A second amendment was released in June 2015 and includes a new target for ending chronic homelessness in 2017 (from the previous target of 2015), due to lack of investment by the Federal Government in Permanent Supportive Housing (PSH).

³ HUD has defined **chronic homelessness** as an individual or family with a disabling condition who has been continuously **homeless** for a year or more or has had at least four episodes of homelessness in the past three years. https://www.hudexchange.info/homelessness-assistance/resources-for-chronic-homelessness/

What Principles Will Guide Us?

Our goals, strategies and outcomes provide us with a framework. Principles provide us with a foundation for our collective action over the coming four years. The following principles will guide us:

- Involve the full community, including those experiencing homelessness
- Promote equity and social justice in funding and program design to address regional and racial disparities
- Address a person's unique needs and strengths by prioritizing appropriate housing stability mechanisms
- Prioritize those whose health and safety are most vulnerable
- Move people into housing first, and employment fast, by progressive engagement in services
- Utilize data-driven assessment of needs and outcomes to drive policy and investments

How Did We Get Here? Community Engagement!

During the summer of 2014, we began the process of establishing a new vision and plan for making homelessness rare, brief and one-time in King County. The full community is needed to make this plan a success, and hundreds of King County residents engaged in the planning that resulted in this plan.



More than 500 individuals participated in planning, providing expertise, ideas, critical review, leadership, and vision over the course of nearly one year. Participation has included:

- CEH Governing Board, Consumer Advisory Council, Interagency Council (IAC), and IAC subcommittees and workgroups
- 2014 CEH Annual Meeting
- CEH Strategic Plan community feedback sessions and online public comment
- Local government council and committee hearings
- Regional homeless housing meetings/forums

The planning culminated in a strategic planning session in March 2015 among CEH Governing Board, Consumer Advisory Council, Interagency Council (IAC) members, and other community leaders.



Why Plan? It's Smart, and Required.

This plan is a community-wide strategic plan for addressing the crisis of homelessness in King County, Washington. The Committee to End Homelessness, and its inclusive, growing membership, will provide leadership for the implementation of the plan. The implementation of strategies must be tailored to the varied needs of people, including veterans, youth, families, single adults, and chronically homeless.

This plan fulfills Federal and State requirements that local jurisdictions receiving funding must have a community plan for addressing homelessness. The Committee to End Homelessness is the U.S Department of Housing and Urban Development (HUD) designated Continuum of Care for the Seattle/King County area, with the City of Seattle and King County providing fiduciary oversight.⁴ King County is the designated recipient of State Consolidated Homeless Grant funding from the Washington State Department of Commerce.⁵

The plan, and its implementation action plans, will guide the distribution of Federal and State funding sources that are specifically designated for addressing homelessness, including:

- U.S. Department of Housing and Urban Development Continuum of Care Program, as amended by the Homeless Emergency Assistance and Rapid Transition to Housing (HEARTH) Act
- Washington State Department of Commerce Consolidated Homeless Grant Program

Alignment of other funding sources will be sought to maximize the collective impact of the funding that is designated for addressing homelessness, including:

- Local government funding designated for addressing homelessness, including levies, general funds, and other locally guided sources and plans, including the Consolidated Plan
- Philanthropic and other private sector funding
- Faith based assets, including volunteers, physical units and funding
- Federal sources from participating U.S. Interagency Council on Homelessness departments, especially HUD, Health and Human Services, Veterans Affairs, and Labor
- Related systems funding, including behavioral and physical health, criminal justice, affordable housing, veterans, workforce development, and education

This plan also seeks to align with other system plans underway or being developed, including the City of Seattle's <u>Homeless Investment Analysis</u> and <u>Housing Affordability and Livability Agenda</u>, King County's <u>Health and Human Services Transformation Plan</u> and <u>Youth Action Plan</u>, and other related local and regional planning efforts.

⁴ HUD requires that each Continuum of Care develop a plan that coordinates implementation of a housing and service system, conducts a Point-in-Time count of homeless persons, analyzes needs and provides strategies to address gaps in housing and services, provides information required to complete the Consolidated Plan(s), and plans for and evaluates performance of Emergency Solutions Grant (ESG) recipients https://www.hudexchange.info/coc/coc-program-law-regulations-and-notices/

⁵ Commerce required plans to run through 2015: http://www.commerce.wa.gov/Programs/housing/Homeless/Pages/default.aspx

Whose Plan is this? Yours!

Funding is just a part of what makes a plan go. Leadership and on the ground action are needed to implement this plan. This plan was created by the community, for the community.

The Committee to End Homelessness itself has minimal authority to make change. For example, CEH does not control the resources of the City of Seattle, the City of North Bend, the Gates Foundation, or King County. It does not operate the shelters or provide job training. The success of CEH and this plan is dependent on the development of an engaged community, and building a belief that we are better off working together than in isolation.

To achieve our goals it will take all of us playing our roles:

- Local Government: 39 cities and King County government have shown a commitment to working toward collaborative solutions through CEH, the Sound Cities Association and other regional cooperation. This plan provides a roadmap for regional collaboration, provides each local government with opportunities for action, and outlines challenges to be addressed with local providers and residents. CEH will continue to partner with local government and provide support in local/regional initiatives.
- Faith Community: individual congregations and associations or initiatives such as Church Council of Greater Seattle, Interfaith Task Force on Homelessness, Seattle University's Faith and Family Homelessness Initiative, and Renton Area Ecumenical Association of Churches (REACH) are demonstrating the impact the faith community can have through education, advocacy, grassroots organizing, and service delivery. This plan will not be successful without their efforts, and we must support them to grow their impact.
- Philanthropy: our local philanthropic community, including <u>United Way of King County</u>, <u>Bill & Melinda Gates Foundation</u>, <u>Building Changes</u>, and <u>Raikes Foundation</u>, among many others, has provided catalytic funding, infrastructure supports, awareness raising, leadership, and vision. This plan provides opportunity for their role to include community leadership in addition to investment.
- Nonprofits: large and small nonprofits provide direct services to people who are suffering from the experience of homelessness and include associations, such as Seattle/King County Coalition on Homelessness, Housing Alliance. This plan is reflective of their vision and experience, and provides opportunities for expanding programs and continuous learning.
- ➡ Businesses: led by Dan Brettler of Car Toys and Blake Nordstrom of Nordstrom, the business community has been a stalwart contributor to our efforts to end homelessness. This plan provides further opportunity for impact through the Business Leaders Task Force, units from landlords, and jobs from employers.
- Residents, including those housed and unhoused: people experiencing homelessness have been integral to our community's response to homelessness, through efforts such as CEH's Consumer Advisory Council, Youth Advocates Ending Homelessness, and Occupy CEH. Residents are engaging in many ways, including in traditional ways such as volunteering and donating, and new ways such as the Hack to End Homelessness, and Homeless in Seattle. This plan envisions connecting our community more deeply together.
- Health Care Systems: Hospitals, community health centers, behavioral health centers, and public health centers are critical entry points for homeless individuals and families disconnected from any homeless system supports. Addressing urgent and chronic health care needs often provides a conduit to other essential support services reducing barriers/increasing opportunities for housing. Discharge coordination between health and other systems is critical to reducing recidivism.
- CEH itself will need to adapt to lead the implementation of this plan, including shifting governance and adapting staffing roles to support new strategies and direction. The plan sets a new structure for CEH, combining the Governing Board and Interagency Council into a single "Coordinating Board". Additionally, because the strategies outlined in this plan cannot succeed in isolation, CEH will also recognize and support local community efforts to end homelessness.

a decade of growing inequality: 2005-2015

In 2005, our community formed the Committee to End Homelessness, and adopted a <u>10-Year Plan to End Homelessness</u> (2005-2015). These plans were promoted by the Federal Government and eventually required by Washington State. King County's plan focused on preventing homelessness, coordinating countywide, building political will, securing 9,500 units of housing, providing culturally competent services, and measuring progress.

The plan set an aspirational goal for the community. Then, as now, our community would not and will not accept that people are living outside unsheltered in a place of such beauty and prosperity. Over the past decade, the community responded with unprecedented partnerships and results. Nearly 40,000 people exited homelessness for stable housing, and 85 percent stabilized in that housing for at least two years. More than 5,700 units of housing were secured, and Seattle/King County now has the third most housing for the homeless in the nation. Innovative public/private partnerships were developed, including the Campaign to End Chronic Homelessness, Landlord Liaison Project, Family Homelessness Initiative, and the Homeless Youth and Young Adult Initiative. Funding has increased through state and local levies, businesses, faith communities, nonprofits, local governments, and people experiencing homelessness came together like never before to address the crisis of homelessness.

Though the Seattle/King County region boomed economically from 2005-2008, it then lost significant ground during the Great Recession. As of 2014, the region had <u>replaced all the jobs</u> lost in the recession and Seattle led the nation in <u>population growth</u> per capita. Yet, at the same time across the county, poverty increased, rising 80 percent in suburban areas, with most of that growth in South County. Between 2000 and 2011, <u>only five percent</u> of the 85,000 new King County households earned between \$35,000 and \$125,000. <u>Disparities</u> are stark, as 27 percent of Black households are living in poverty, compared to eight percent of White households.

Despite progress in <u>increasing wages</u>, erosion in renter incomes coupled with a surge in demand for rental housing has pushed the number of households paying excessive shares of income for housing to record levels, and home sales and rental prices are on the rise. In Washington State, incomes for the lowest earning residents have not grown, but the poorest Washington residents pay more in taxes than the poor do anywhere else in the country. As Seattle Mayor Ed Murray, co-chair of CEH's Governing Board, warned, <u>Income inequality is real</u>, and it's growing in Seattle."

At the Federal Level, the recession, and later, <u>sequestration</u>, significantly reduced funding for affordable housing and homeless programs during the past decade. In 2010, the U.S. Interagency Council on Homelessness developed a tenyear Federal plan called <u>Opening Doors</u>, calls for ending Veteran homelessness by 2015, chronic homelessness by 2017, Youth/Young Adult and Family homelessness by 2020. ¹⁰ The plan has sparked unprecedented interagency cooperation, and <u>increased funding</u> for homeless programs to support these goals. Nationally, communities are reporting declines in unsheltered homelessness. In addition, the <u>research base</u> has grown significantly over the past ten years meaning we as a field now know much more about what works for people with different needs and strengths.

⁶ Brookings Institute, http://confrontingsuburbanpoverty.org/ and Seattle Times, http://www.seattletimes.com/seattle-news/poverty-hits-home-in-local-suburbs-like-s-king-county/

⁷ Harvard Joint Center for Housing Studies, http://www.jchs.harvard.edu/americas-rental-housing

⁸ Institute on Taxation and Economic Policy, http://www.itep.org/whopays/states/washington.php

⁹ Brookings Institute, http://www.brookings.edu/research/reports2/2015/03/city-inequality-berube-holmes.

¹⁰ U.S. Interagency Council on Homelessness, Opening Doors, http://usich.gov/opening doors/.

our neighbors in crisis

The prevalence of <u>homelessness</u>¹¹ is measured in two primary ways by CEH and its partners, both of which are requirements for all HUD Continua of Care such as CEH:

- Homelessness Management Information System (HMIS), which collects data on the needs of consenting
 individuals seeking homeless services and measures their progress towards stable housing and other
 outcomes. CEH has designated the City of Seattle to administer HMIS, which is called <u>Safe Harbors</u>.
- Point in Time Homeless Persons Count (PIT), which provide counts of sheltered and unsheltered people
 experiencing homelessness on a single night. CEH contracts with the Seattle-King County Coalition on
 Homelessness to conduct its PIT, called the <u>One Night Count</u>, and CEH also conducts a specialized count of
 homeless youth and young adults called <u>Count Us In.</u>

CEH measures its progress in ending homelessness by whether homelessness is rare, brief, and one-time. In addition, per this plan, CEH measures income progression and racial disparity.



How Many People Experience Homelessness?

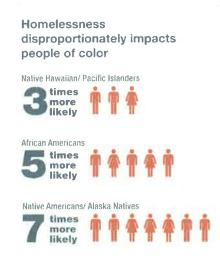
Nationally, more than one million persons are served in HUD-supported emergency, transitional and permanent housing programs each year, and HUD estimates that the total number of persons who experience homelessness may be twice as high.

Local Point in Time Data: The <u>One Night Count</u> in King County tallied 3,772 people living unsheltered, on sidewalks, in cars, and tents on January 23, 2015. Another 6,275 people were in shelter or transitional housing and still considered homeless by HUD definition. <u>Count Us In</u> counted 134 unsheltered homeless youth/young

adults, and a total of 824 unstably housed young people. Homelessness disproportionately affects King County's <u>non-white population</u>.

Annual Data: <u>Safe Harbors</u> data shows 9,482 households utilized shelter and transitional housing in King County. Of these, approximately 50 percent were newly homeless (had not been served in our homelessness system in the past two years). As the charts on the following page illustrate, homelessness can affect anyone in our community, however, disparities exist, especially for people of color. (Source: 2014 Safe Harbors HMIS)

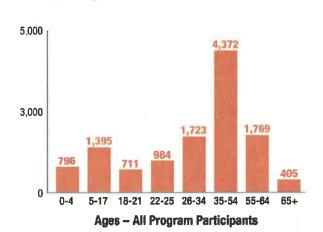


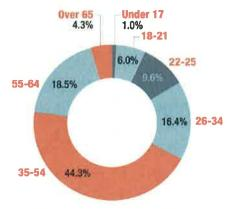


¹¹ There are four federally defined categories under which individuals and families may qualify as homeless: 1) literally homeless; 2) imminent risk of homelessness; 3) homeless under other Federal statues; and 4) fleeing/attempting to flee domestic violence. Following HUD's guidance, CEH prioritizes those who are literally homeless.

Who's Homeless in King County

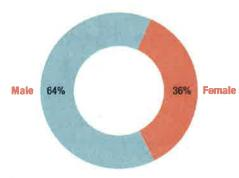
AGE



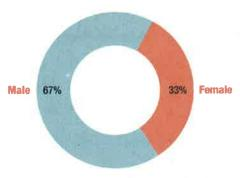


Age Distribution - Heads of Households

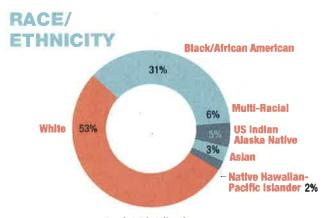
GENDER



Gender - All Program Participants

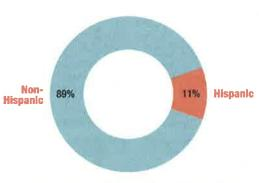


Gender - Heads of Households



Racial Distribution

Race and ethnicity treated as separate categories, per HUD regulations

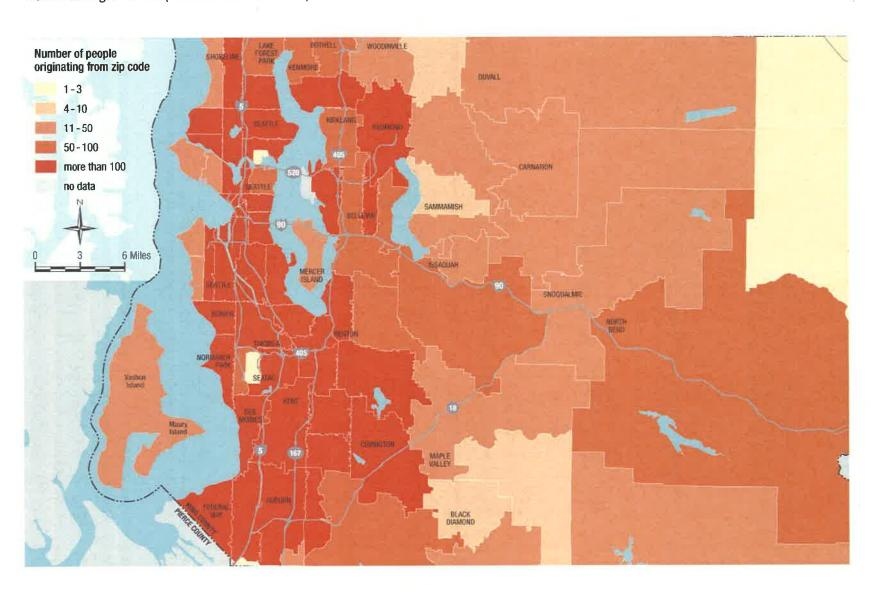


People who Identitfy as Hispanic or Latino

(Source: 2014 HMIS data)

Homelessness in our Region

People experienced homelessness in every zip code in King County last year, and 87 percent were originally from King County and 97 percent from Washington State. (Source: 2013 HMIS data)



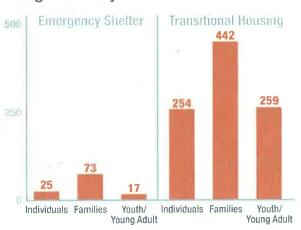


How Long are People Homeless?

Homelessness is *not brief enough* in King County: on average, in 2014, households experienced homelessness 100 days before finding permanent housing.

When homelessness is shortened, people are safer and more people can use limited resources. We have set a target of ten percent annual improvement in the length of episode of homelessness. The chart on the right shows the average length of stay in 2014 by intervention (days). (Source: 2014 HMIS data)

Length of Stay





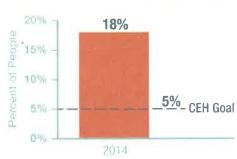
<u>How Many People Are Getting Housed, and How Many Become Homeless</u> <u>Again?</u>

In 2014, 2,071 households exited homelessness to permanent housing, an average of 173 per month.

However, too many people were homeless *more than one time*: about 18 percent of people who went from homeless to housed returned to

homelessness within two years. (Source: 2014 HMIS data)

Returns to Homelessness



When homelessness is a one-time only occurrence, people can stabilize and public services such as shelter, emergency rooms, and jails are less frequently accessed. We have set a target of ten percent annual improvement to reach our goal of five percent returns to homelessness.

2014 Exits to Permanent Housing

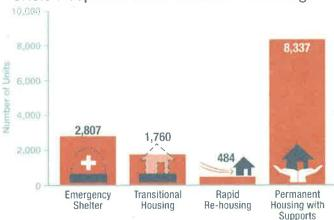


our resources to address the crisis

Housing Resources

Through collective action since 2005, CEH dramatically increased the available resources for those experiencing homelessness in King County. This includes 6,314 units of permanent housing with supports funded since 2004, for a total of 8,337 units of permanent housing with supports countywide. King County's Continuum of Care (CoC) housing stock ranks third in the nation. Our system includes emergency shelter, transitional housing, rapid re-housing, and permanent housing with supports.

Crisis Response and Permanent Housing



Top 10 Cities: # of Housing Units Dedicated for the Homeless

- 1. New York
- 2. Los Angeles
- 3. Seattle/King County
- 4. District of Columbia
- 5. Chicago
- 6. Boston
- 7. Philadelphia
- 8. Phoenix/Mesa/Maricopa County
- 9. San Francisco
- 10. Miami / Dade County

(Sources: King County/Seattle 2015 HUD Housing Inventory Count Data & Ten Year Plan Production Report 2005- 2014)

Financial Resources

In 2014, approximately \$42 million was invested in crisis response strategies to stabilize people currently experiencing homelessness in King County. Another \$116.7 million went to sustain formerly homeless individuals in permanent housing, assuring they don't return to the streets after exiting homelessness. An additional \$20 million in auxiliary services such as healthcare, treatment services, food, and employment/education services were provided to households but are not directly tied to homeless housing or homeless case management programs. These same types of services are often provided within the context of shelters and permanent housing stabilization programs, and in those cases the funding is reflected within crisis response and housing stabilization supports. The four charts on the following pages show the 2014 investments in housing and services dedicated to people experiencing homelessness.

Information provided in this section is gained from the 'Systems Map', a bi-annual survey conducted in 2014 of local funding partners actively engaged in and leading CEH Initiatives. Investments reflect local, state and federal direct and pass through funds dedicated to homeless housing and services, and managed by these partners. Partners include: United Way of King County, Building Changes, King County and Seattle Housing Authorities, King County, City of Seattle and the Human Services Funding Collaborative¹² (an alliance of cities in King County), and direct funding from the US Department of Veterans Affairs and Housing and Urban Development. Other local governments also make funding commitments to address homelessness that are not reflected in this section.

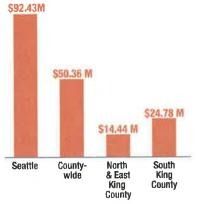
In addition, a key component of our local efforts to end homelessness continues to be the strong commitment from our community partners, including congregations, businesses, and residents countywide. For example, many congregations provide volunteers, in-kind resources, land and buildings, in addition to broader advocacy and community efforts. We recognize this support is substantial; however, it is not represented in these charts.

¹² The Human Services Funding Collaborative is an alliance of cities in East, North, and South King County. The participating cities include Auburn, Bellevue, Bothell, Burien, Covington, Des Moines, Federal Way, Issaquah, Kenmore, Kent, Kirkland, Redmond, Renton, Sammamish, SeaTac, Shoreline, and Tukwila.

Homelessness Investments 2014

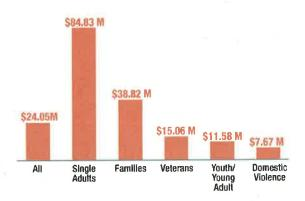


FUNDING BY AREA SERVED

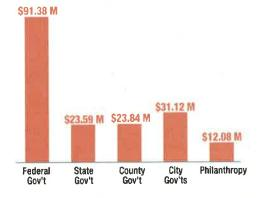


Notes: Funding by Area Served shows the location of the funding recipient (organization). Programs available to all residents in the county are categorized as countywide.

FUNDING BY POPULATION



FUNDING BY SOURCE



Federal	91.38
CDBG + HOME	.79
Health & Human Services	5.68
McKinney/Homeless Housing	22.91
Public Housing	53.28
VA	5.73
State	23.59
CHG	2.78
HEN	13.16
Medicaid + Match	6.82
Other	0.82

Notes: See previous page for details on the data source for this chart. The Human Services Funding Collaborative resources on this chart only include general funds.

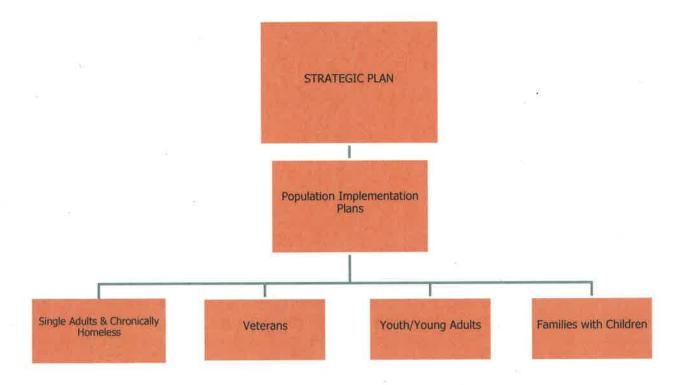
County	23.84
General Fund + Special Projects	3.01
HOF/Doc Recording Fees	8.13
Veterans & Human Services Levy	9.37
MIDD	2.60
Other	0.73
Local	31.12
Seattle General Fund	15.23
Seattle Housing Levy	12.10
Human Services Funding	3.79
Collaborative General Fund	
Philanthropy	12.08
UWKC	9.16
Building Changes, Gates,	2.92
Raikes, others	

goals, strategies, and action steps

Make Homelessness Make Homelessness A Community to End Homelessness The property of the Community to End Homelessness A Community to End Homelessness The property of the Community to End Homelessness The

The following strategies and action steps will guide the work of the Committee to End Homelessness. Population-level implementation plans will further refine these strategies and action steps. These implementation plans will be amendments to this plan following adoption by the CEH governance committee over the course of the next several months.

Lead partners have been identified for 2015-2016 action steps. For those without a lead, no 2015-2016 action steps are included. For action on these items, lead partners must be identified. These strategies will be amended annually (for July-June) with action steps and reports on progress. Population-level work plans will also be updated annually in accordance with their adoption dates. Please refer to page six for additional information on the timing of the implementation plans by population.



goal 1: make homelessness rare



Making homelessness rare will require addressing the causes of homelessness, which are myriad and institutional. A 2013 national study found predictive factors for community rates of homelessness, including housing market, safety net, economy, demographics, and transience. 13 The study found a 15 percent (metro areas) and 39 percent (nearby suburbs and rural areas) increase in homelessness per \$100 increase in median rent for the examined area. Seattle was the only large city where rents jumped by more than \$100 between 2010 and 2013. States with lower mental health expenditures were associated with higher rates of homelessness; in 2011, Washington ranked 47th in per capita psychiatric beds. 14

Addressing and reducing homelessness will require Federal and State action in addition to what we can control locally. Seattle/King County has one of the largest stock of housing dedicated for people experiencing homelessness in the country. Meanwhile, the number of people living in poverty has grown, with sharp growth in poverty rates outside of Seattle. 15

At the federal, state, and local levels, increased affordable housing funding and policies are needed to support renters who are experiencing homelessness to find and maintain housing. Homeless prevention strategies assist households in resolving a housing crisis that would otherwise lead to homelessness. In addition, targeting resources for those closest to homelessness has shown effectiveness. Medicaid, Temporary Aid to Needy Families (TANF), Food Stamps, SSI/SSDI, and behavioral health services are fundamental to housing stability for many, and connecting people to these services prevents homelessness and provides opportunities for others to get and stay housed. 16

Housing stability is a common need among individuals leaving jails, foster care, treatment programs and hospitals, and refugees are at risk of homelessness upon termination of supports. Individuals with a history of incarceration were 7.6 times more likely to report experiencing adult homelessness. 17 Alternative sentencing options and strategies that stop the cycle of incarceration, such as Therapeutic Courts (e.g. Drug Court, Mental Health Court, Family Treatment Court, etc.), Familiar Faces, and Law Enforcement Assisted Diversion (LEAD), are promising local programs that address a significant cause of homelessness. People of color are also disproportionately represented in these systems. Each of our strategies must intentionally measure and direct action toward reducing these disparities.



how we'll know it worked

- Fewer people are unsheltered or temporarily housed
- Fewer people exit institutions directly to homelessness
- Racial disparities among people experiencing homelessness are reduced
- More people are housed and sheltered
- Fewer low-income households are spending more than half of their income for housing

¹³ Journal of Public Affairs, New Perspectives on Community-Level Determinants of Homelessness

¹⁴ Washington State Institute for Public Policy, Inpatient Psychiatric Capacity in Washington State, 2011.

¹⁵ Brookings Institute, Confronting Suburban Poverty in America: Seattle Times article and Brookings report.

¹⁶ U.S. Department of Housing and Urban Development, <u>Strategies for Improving Homeless People's Access to Mainstream Benefits and</u> <u>Services.</u>

17 University of Pennsylvania, <u>Factors Associated with Adult Homelessness in Washington State</u>, 2013.

strategy 1.1: advocate and align systems to prevent people from experiencing homelessness

- 1.1.A Integrate prevention strategies in local homeless housing and service planning, and invest prevention resources in communities where the need and opportunity are greatest. Success of prevention strategies requires targeting of resources to those most likely to become homeless. Strategies should test, evaluate, and refine targeting; have an explicit focus on addressing racial disparities; and target specific geographic areas.
- 1.1.B **Expand proven programs for connecting people exiting systems to housing.** Assure key systems (foster care, criminal justice, healthcare, mental health, refugee resettlement, other) incorporate discharge plans for housing within their support services. Share known best practices of proven discharge-planning models, advocate for necessary resources to incorporate or bring to scale discharge planning efforts, and test, learn and refine.
- 1.1.C Collaborate with other mainstream systems including education, juvenile justice, foster care, and mental health to address the urgent issue of YYA homelessness and prevent exits to homelessness for youth in care.
- 1.1.D Advocate to the State for a stronger Interagency Council on Homelessness commitment to preventing homelessness. Learn from states such as Utah, Minnesota, and Massachusetts that set state-level goals, and developed cross-system partners such as employment, criminal justice, physical and mental health, education, and entitlements. Set goals to increase access to cross-system services, reduce barriers to enrollment, and end related system exits to homelessness.
- 1.1.E Assure availability of critical services frequently needed by people with chronic disabilities and other vulnerable populations to enable them to live in stable community-based housing by advocating for funding and policies that reduce capacity barriers in other support systems. Provide professional development training to cross-system partners (criminal justice, behavioral health, healthcare, other) on best practices for serving people experiencing homelessness.
- 1.1.F Advocate for secure sustainable funding to ensure sufficient, simplified access to behavioral health treatment such as detox and outpatient psychiatric treatment and the integration of behavioral-physical health services. Support siting requests for new programs and services to assure regional distribution of housing and services.
- 1.1.G Increase access to civil legal aid in situations where legal advocacy will prevent homelessness (e.g. access to State and Federal benefit programs, SSI/SSDI, etc., foreclosure prevention, immigration, tenant representation, unemployment benefits, ABD, etc.).



- Continue the work of the Health and Human Services Transformation to make the shift from costly, crisis-oriented response to health and social problems to one that focuses on prevention, embraces recovery, and eliminates disparities. Specific initiatives include Familiar Faces, Communities of Opportunity, Physical/Behavioral Health Integration, and the proposed Best Starts for Kids levy. (Lead: King County; Quarter 4 2015)
- Organize efforts to support legislative action to strengthen State Interagency coordination. (Leads: USICH, CEH, other county leaders, State partners; 2016)
- Prevent homelessness among young people exiting foster care by applying for Youth At Risk of Homelessness implementation grant. (Lead; United Way of King County, Building Changes; Quarter 3 2015)

strategy 1.2: advocate and support partners to preserve existing and create more affordable housing for those making below 30% AMI

1.2.A Advocate for Federal, State, and local policies and funding to increase and preserve low-income housing for households earning below 30% Area Median Income (AMI).

- Restore and increase federal support for low income housing development and operations through funding programs and retaining/strengthening the low income housing tax credit program.
- Restore and increase Section 8 appropriations to expand both rental assistance programs and housing developments that serve households below 30% AMI.
- Increase resources for State Housing Trust Fund and Federal Housing Trust Fund, and advocate for housing for those below 30% AMI.
- Actively support local funding proposals including Seattle and King County levy renewals.
- Encourage the use of a range of tools, policy, and land use regulations to increase the
 development of new affordable housing. Preserve existing affordable housing and address
 issues of substandard housing.
- Assure policies and development address need for family-sized units, regional distribution, housing quality, and preservation of existing affordable housing
 - o Tailor strategies at the regional level to emphasize preservation of affordable housing stock where it now exists and creation of new affordable housing stock where it is scarce.
- Increase private sector involvement in creating more affordable housing.

1.2.B Increase access for people at risk of homelessness to existing affordable housing.

- Increase resources for immigrants and refugees to mitigate the effects of restricted fund sources.
- Ensure provision/coordination of services for those who need additional housing stabilization services.
- Advocate for flexible policies to allow community and family supports in affordable and subsidized housing; ensuring need for services doesn't negatively impact eligibility.
- Promote access to rental housing for those receiving housing vouchers. Strategies may include ordinances which bar landlords from discriminating against potential tenants who receive rental subsidies ("source of income discrimination ordinances").
- Address policies for locally-funded rental assistance programs to ensure Housing Quality
 Standards do not create disincentives for Landlord participation.



- Establish and implement federal, state and local advocacy agenda to expand affordable housing. (Leads: WLIHA, HDC; 2015-2016)
- Pass the Seattle Housing Levy. (Lead: Seattle, HDC; 2016)
- Work with cities to encourage adoption and implementation of comprehensive plan Housing Element policies that support incentivizing new and preserving current affordable housing. (Lead: HDC; 2015-2016, ongoing)


strategy 1.3: expand evidence-based pre-adjudication and post-conviction sentencing alternatives that minimize involvement in the criminal justice system for people experiencing homelessness

1.3.A Support the enhancement and expansion of pre-adjudication programs and sentencing alternatives that help individuals avoid a criminal history while reducing criminal recidivism. Pre-adjudication programs, such as diversion courts and LEAD (Law Enforcement Assisted Diversion), and post-conviction sentencing alternatives can avoid incarceration, reduce recidivism, and reduce future homelessness by avoiding criminal convictions.



- Support efforts to secure sustainable funding for pre-adjudication programs and sentencing alternatives programs that help individuals avoid a criminal history while reducing recidivism. (Leads: King County, City of Seattle and local governments; 2015-16)
- Collaborate with Therapeutic Courts, Mainstream Courts, Familiar Faces, LEAD, and others partners, including partnerships identified and created under Strategy 2.2 to better integrate referrals and services among people experiencing homelessness. (Leads: King County, City of Seattle and local governments; 2015-16)

goal 2: make homelessness brief and one-time



To make homelessness brief and one-time, we must align funding and programs to support the strengths and address the needs of people experiencing homelessness. Shortening the length of time families and individuals are homeless reduces trauma and also creates capacity in our crisis response system for others in need. Ensuring that those we support to move to permanent housing do not become homeless again and return to our crisis response system also increases capacity of

crisis services to serve more individuals.

People will experience crises, and we must have resources available for them at these vulnerable times. This includes providing shelter, options for safe camping and parking, and coordination between law enforcement officers or other first responders and service providers. Local governments are responsible for ensuring public safety and public health, and maintaining public amenities for all residents, including those housed and homeless. Policies, practices, and ordinances that disproportionately impact people experiencing homelessness are costly and create barriers to housing stability¹⁸. For people surviving without shelter, these policies, practices, and ordinances may also exacerbate mental and physical health problems, create or increase criminal records, and result in the loss of key personal documents that make it even harder for people to exit homelessness. Approaches that foster collaboration between service providers and first responders, such as law enforcement, can do more to reduce homelessness.

A well-functioning 'system' of providing housing and services to people experiencing homelessness is essential to making homelessness a brief and one-time occurrence. People who are homeless need homes and jobs. We need to better match people with the resources we have in our community, which includes at least \$160 million annually for programs for people experiencing homelessness (see page 13 for details on funding). We need to ensure we are delivering what people experiencing homelessness need in a cost-effective way. This enables our system to serve more people, while also ensuring people have companionship as they regain housing stability. The National Alliance to End Homelessness (NAEH) System Wide Analytics and Projections (SWAP) suite of tools will assist our community in using our local data to realign our funding and programming and to identify resource gaps, by program type and population.

Making large-scale changes to our system will require the entire funder and provider community to embrace an approach that focuses on safety, matching, immediate placement into permanent housing, and supporting stability through services and employment. Accurate information from people experiencing homelessness about their needs and satisfaction, regular analysis and continuous learning, capacity building, and a commitment to addressing regional and racial disparities are needed.



how we'll know it worked

- People experience fewer days homeless
- Fewer people lose housing stability
- Incomes are increased
- Racial disparities among people experiencing homelessness are reduced

¹⁸ Seattle University School of Law's Homeless Rights Advocacy Project: http://www.law.seattleu.edu/newsroom/2015-news/law-school-project-releases-briefs-critical-of-criminalizing-homelessness

¹⁹ U.S. Interagency Council on Homelessness, Searching Out Solutions: http://usich.gov/resources/uploads/asset_library/RPT_SoS_March2012.pdf

strategy 2.1: address crisis as quickly as possible

- 2.1.A Ensure sufficient shelter capacity, including the preservation of existing shelter and increasing capacity to meet specific needs by population and region; including non-traditional shelter models that provide pathways to housing and interventions for long-term shelter stayers. Utilize National Alliance to End Homelessness tool to set system targets, which uses local data to make projections for system-level outcome improvements.
- 2.1.B Increase support and community education for crisis response needs, including interim survival mechanisms such as encampments, safe parking programs, and daytime/hygiene services that bring people out of the elements and create pathways to housing.
- 2.1.C Expand capacity to **divert people from shelter**, providing housing focused services prior to housing placement, including community-based strategies that provide (safe and appropriate) alternative options to shelter, creating a "what will it take" approach to get people on a pathway into housing.



2015-2016 action steps

- Expand shelter, interim survival mechanisms, and shelter diversion. (Leads: City of Seattle, King County, Building Changes, United Way, SKCCH, providers and sub-regional collaborations; 2015-2016)
- Implement McKinney bonus fund program for long-term shelter stayers. (Leads: CEH, City of Seattle; 2015-2016)

strategy 2.2: foster collaboration between first responders, service providers, and local communities to increase housing stability for those experiencing homelessness

- 2.2.A Solicit information from local governments, including human services staff, law enforcement, and other first responders about existing partnerships with service providers and innovative approaches to assist those in need of housing. Develop new, and boost existing, partnerships between behavioral health and social service providers, neighborhood associations, and local governments, including law enforcement and other first responders. Engage partners in proactive strategies that link individuals who are homeless with housing and services with the additional goal of reducing criminal justice system involvement. Ensure adequate resources are available for proactive and consistent outreach efforts.
- 2.2.B Provide support to local governments to undertake an impact analysis of local policies, practices, and ordinances that disproportionally impact those experiencing homelessness, and the costs and consequences to residents (housed and homeless). The review could also include identification of gaps in services and a cost/benefit analysis comparison of alternative approaches.



- ➡ Host a convening, and disseminate case studies on best practices for collaboration between first responders and service providers to increase housing stability for those experiencing homelessness. As a potential outcome of the convening, a toolkit for local neighborhoods may be created. (Leads: SCA, CEH; Quarter 4 2015)
- Pilot a voluntary **impact analysis of policies**, **practices**, **and ordinances in one to two communities**. Through this analysis, local governments will be able to identify policies, practices, and ordinances that create barriers for those experiencing homelessness and implement changes to support housing stability for all residents (housed and homeless) in their communities. (Lead: CEH; Quarter 1 2016)

strategy 2.3: assess, divert, prioritize, and match people with housing and supports

- 2.3.A Ensure there is a coordinated assessment system that is equipped to assist in appropriately identifying and prioritizing candidates for the right housing and services intervention by using a progressive engagement approach and diverting people from shelter where possible.
- 2.3.B Integrate into the coordinated assessment process a standardized employment readiness assessment that leads to appropriate linkages with employment services.
- 2.3.C Ensure admission criteria for homeless housing programs reflects **Housing First practices** (reducing criteria based on income, disability, treatment compliance, criminal histories, etc.) while ensuring agencies have the capacity to provide appropriate services for the target population.
- 2.3.D Improve access to civil legal aid to assist populations facing disproportionate levels of homelessness in King County in accessing state and federal benefit programs. Explore 'no cost' strategies that provide better integration of existing structures for improved coordination and elimination of silos that create structural barriers. Identify civil legal organizations in King County that can partner with homeless housing providers to deliver civil legal aid to people facing civil legal barriers to obtaining or maintaining access to housing.



2015-2016 action steps

Implement all-population coordinated entry system using progressive engagement approach. (Lead: Multiple partners; ongoing improvements in 2015, full implementation by Quarter 2 2016)

strategy 2.4: right-size housing and supports to meet the needs of people experiencing homelessness

- 2.4.A Commit to **right-sizing our homeless housing stock and services** based on typology and needs throughout the system so we can house more people; utilize National Alliance to End Homelessness tool to assist in setting system targets.
- 2.4.B **Increase rapid re-housing** opportunities to enable people to locate housing and exit homelessness quickly.
- 2.4.C Increase Permanent Supportive Housing (PSH) for those who are chronically homeless:
 - Sustain and increase availability throughout King County through new housing development and rental assistance models.
 - Optimize utilization (examples: prioritizing admission for those with the highest needs; enable residents to move to less or more service-intensive housing based on identified need).
 - Identify appropriate and sufficient services funding to ensure housing stability in PSH (e.g. mainstream sources such as Medicaid).
 - Plan with Seattle Housing Levy to increase PSH.
- 2.4.D **Convert transitional housing** stock to support rapid placement in permanent housing. Some limited transitional housing will remain to serve specialized populations that would benefit from the model.
- 2.4.E Increase the capacity of providers to implement **tailored services**; utilizing **progressive engagement** and **Housing First** practices that are flexible and responsive to the needs and priorities of individuals. Ensure support for culture shift for providers.
- 2.4.F Ensure **culturally appropriate**, **tailored**, **and responsive services** / relevant pathways out of homelessness. Ensure that the right amount of the appropriate services is available to maintain housing in a culturally appropriate way.
- 2.4.G Ensure homeless **housing stock and services are geographically located** to allow, whenever possible, for the need of individuals and families to be met in their own communities.



2015-2016 action steps

Continue right-sizing, including family transition housing conversion underway and young adult typology analysis. Utilize NAEH modeling tool to assist in determining right-size of each housing model and resource gaps, including racial and geographic, to include in population implementation plans and establish future state targets. (Lead: Funders Group; analysis by Quarter 4 2015)

strategy 2.5: increase access to permanent housing

- 2.5.A Increase access to private market housing opportunities by expanding coordinated, countywide, landlord outreach / engagement strategies to recruit private market rental partners. Expand One Home landlord engagement campaign with additional incentives and marketing. Incentivize the reduction of screening criteria that screens out prospective tenants with evictions, poor credit, and/or criminal histories.
- 2.5.B Increase access to housing opportunities by expanding permanent housing options that may be less expensive, such as shared housing, host homes, boarding houses, and SROs.
- 2.5.C Increase availability of subsidized low income housing that is set-aside for people experiencing homelessness.
- 2.5.D Increase access to subsidized low income housing that is not set-aside for people experiencing homelessness; examples include decreasing tenant screening barriers and implementing homeless preference in low income federally subsidized housing.



2015-2016 action steps

Expand One Home landlord engagement campaign with additional incentives and marketing. (Leads: CEH,
 Zillow, United Way; Quarter 4 2015, ongoing)

strategy 2.6: create employment and education opportunities to support stability

- 2.6.A Recruit more businesses to train and hire people who have experienced homelessness to increase capacity to assist people in accessing employment and increasing income.
- 2.6.B Increase access to employment programs through employment navigation services, which support people experiencing homelessness (including youth and young adults) to increase and sustain income through employment.
- 2.6.C Integrate financial empowerment strategies into housing services to improve financial stability (e.g. money-management advice and coaching).
- 2.6.D Increase access to appropriate services to gain and sustain employment and education opportunities, such as childcare (or financial assistance for childcare).
- 2.6.E Formalize cross-system agreements to improve access to employment and education programs, and outcomes of people experiencing homelessness by developing State and local level memorandum of agreement, and include agreements regarding leadership, staff training, goals and outcomes.
- 2.6.F Improve data collection on the employment and education needs and outcomes of people experiencing homelessness.



2015-2016 action steps

Integrate employment and education program access into coordinated entry (Leads: CEH, Workforce Development Council, City of Seattle, United Way, Building Changes, provider partners; 2015-2016

goal 3: a community to end homelessness



It will take the entire Community to End Homelessness. All partners must be aligned if we are to meet the goals of this plan, and a new level of engagement and accountability among all sectors is needed.

Awareness and engagement of residents of King County will support our goals of making homelessness rare, brief, and one-time in King County. Efforts like the Rethink Homelessness, Invisible People, and locally, Facing Homelessness, Firesteel, and Seattle University's Project on Family Homelessness are effective at changing perception and sparking action by individuals. Connecting housed residents with those experiencing homelessness, through crowdfunding and companionship, is a promising approach to activating our community to advocate for systemic change while

making a difference in real person's lives immediately. Building community among the partners working to end homelessness, and celebration is key to weaving together this community of committed champions.

Instead of asking business leaders to attend meetings and provide input, we need to maximize their contributions by providing concrete opportunities to support the goals of this plan, including job creation, housing access, and state and local policy changes. Communities, such as <u>Los Angeles</u>, that have strong **business community** partnership in efforts to end homelessness are providing leadership opportunities for business partners.

For decades, a strong component of our community efforts to end homelessness has been the **strong commitment of congregations** countywide. Multiple organizations have organized and supported congregations. Many congregations have provided land and buildings, led local and state advocacy, increased community awareness, and provided jobs and housing. These efforts need ongoing support to expand and allow for more congregations to contribute.

We have learned that effective collaboration is an ongoing process that never truly ends. Accomplishing community-level outcomes, such as ending homelessness, requires a **strong infrastructure and shared accountability**. Our current charter and governance structure is overly complicated, and decision-making has become diffused among too many committees. Community-based governance equipped with decision-making authority will provide oversight and leadership for the implementation the plan.

Adoption of this plan enacts a process to establish a new governance structure for the Committee to End Homelessness. The Governing Board and Interagency Council will be consolidated into a single "Coordinating Board". Membership will be representative of our county and people who are experiencing homelessness. Formal agreements must be reached among partners to ensure accountability and results. The voluntary adoption of a memorandum of agreement among participating funding partners will also establish funding alignment and commitment to achieving community-level outcomes. The memorandum will define roles of authority, establish system infrastructure staffing responsibilities, and provide clarity of commitment among partners to achieving the goals of the plan. Additionally, to successfully implement this plan, infrastructure, including staffing, capacity building for providers, database management, evaluation, and advocacy, are necessities.



how we'll know it worked

- Increased engagement of residents
- Increased leadership of business and faith leaders
- Effective and efficient governance and system infrastructure

strategy 3.1: engage residents, housed and homeless, to take community action

- 3.1.A Launch an ongoing community-wide public awareness and engagement campaign to provide opportunities for action and compassion among all residents, housed and homeless. Create opportunities for action through advocacy, volunteerism, donations, and more. Develop multiple forms of media and hold regular community forums. Connect housed residents with those experiencing homelessness, through crowdfunding and companionship. Find ways to link individual stories that agencies are producing already, and take advantage of affordable housing forums, neighborhood organizations, candidates forums, and other existing venues.
- 3.1.B Create a business leaders task force to establish goals and strategies for the business community to support the strategic plan. Areas of focus for the task force could include fundraising, advocacy, job creation, and housing access.
- 3.1.C Increase visibility and expand efforts of successful initiatives that engage faith institutions and individual congregants, particular focus could include advocacy, recruitment of landlords, and hosting of day centers, meals, shelter, and encampments.



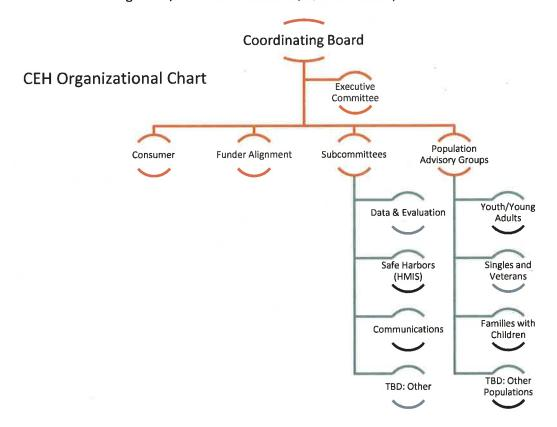
- Launch an ongoing community-wide public awareness and engagement campaign to provide opportunities for action and compassion among all residents, housed and homeless. (Leads: CEH with communications partners; Quarter 4 2015)
- Create a business leaders task force to establish goals and strategies for the business community. (Lead: UWKC; Quarter 4 2015)
- Increase visibility and expand efforts of successful initiatives that engage faith institutions and individual congregants; consider convenings where faith leaders can work with CEH on how they might more cooperatively and effectively undertake various initiatives on homelessness and housing. (Lead: Seattle University; Quarter 4 2015)

strategy 3.2: provide effective and accountable community leadership

- 3.2.A **Establish a single "Coordinating Board",** consolidating the existing Governing Board and Interagency Council. The role of this body will be:
 - Providing oversight and leadership for the implementation of this plan
 - Organizing to provide for a system of housing and services to address the needs of people experiencing homelessness in King County
 - Ensuring accountability for results
- 3.2.B Engage local governments, philanthropic organizations, and community partners in the development and voluntary adoption of a Memorandum of Agreement to assist in implementing this plan including voluntary alignment of funding and commitment for community-level outcomes. The MOA shall define roles, establish system infrastructure and staffing responsibilities, and clarify commitments towards achieving the goals of this plan.
- 3.2.C **Build community among partners by recognizing successes** through social media, blogs, reports, regular convenings, and an annual CEH meeting.



- Establish new governance structure (see CEH Organizational Chart below) through the adoption of a revised CEH Charter. The existing CEH Executive Committee (see beginning of plan for member names) will serve as the transition committee. Applications for membership to the new "Coordinating Board" will be open to the public. (Lead: CEH Coordinating Board; Quarter 3 2015)
- Develop MOA among funding partners. The MOA shall define roles, establish system infrastructure and staffing responsibilities, and clarify commitments towards achieving the goals of this plan. (Lead: CEH Coordinating Board/Executive Committee; Quarter 4 2015)



Appendix A: Performance Measures and Dashboards



King County has been actively pursuing system-wide measurement in full alignment with the HEARTH Act. The HEARTH selection criteria are an elegant and powerful set of key indicators that focus on ending homelessness.

Data and Evaluation Workgroup

Several years ago, CEH tasked the Data and Evaluation Workgroup to coordinate the data and evaluation work being done system-wide, and to catalogue and communicate data via regular communication with the public and CEH governance structure.

The Data and Evaluation workgroup is responsible for systems-level performance measurement, for example, but not limited to:

- Report on the HEARTH performance measures (including system-wide annual dashboard; see page 28).
- Report on performance by population, program type, and program-level performance.
- Recommend performance targets consistent with the Strategic Plan and system vision for each program type and subpopulation. (See 2015 contract targets on page 29.)
- Monitor programs receiving HEARTH funding; track performance, evaluate outcomes, and recommend actions to improve performance of or reduce funding for poor performers.

Reporting Progress-Strategic Plan Action Steps

The Coordinating Board will receive regular progress reports on the status of each Action Steps and future, the identified "Leads" will be responsible for this reporting process. This may include a standardized performance management tracking tool that indicates key work items, milestones, progress to date, etc. Below is a sample format²⁰.

Council Performance Management Plan Tracking Worksheet



Annual Report

CEH will produce an Annual Report that will be shared at the CoC Annual Conference. The goal of the Annual Report is to provide an overview of the our community's strategic approach and the results of the previous year in making homelesnness rare, brief and one-time.

Lead Reporting Agency or Group - The interagency workgroup(s) or agencies responsible for updating the progress of the milestone.

Milestone/Measure - Indication whether the item is a milestone or measure.

Description and Target Date - The description of the milestone or measure and, in the case of a milestone, the target date.

Update - The space where the reporting interagency workgroup or agency provides a semi-annual update.

Status - The space where the reporting interagency workgroup or agency provides the status of the milestone or measure, from the drop down list of available options:

- Action Completed
- Subtantial Action
- Minimal Action
- No Action
- Infeasible
- N/A

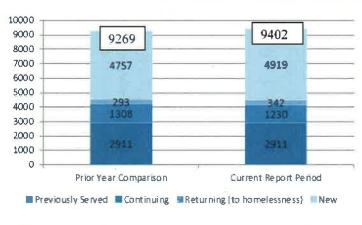
²⁰ USICH Council Performance Management Plan Tracking Worksheet 2014.

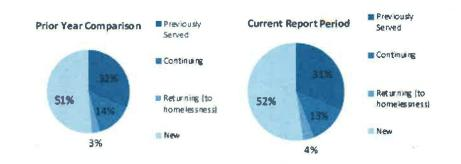
HEARTH Performance Measures for Ending Homelessness in King County

January 2014 - December 2014

System Measures: HEARTH measures consider the homeless system as a whole, including emergency shelter (ES) and transitional housing (TH) across all populations

"RARE": Number and Proportion of Households Served in Emergency Shelter and Transitional Housing





Returning to homelessness = exited previously to permanent housing Previously served = exited previously to destination other than permanent New = not served within the past two years Continuing = served continuously since previous period

One Night Count

In January 2015, more than 3,772 individuals were living outside and another 6,275 individuals were in shelters or transitional housing, per the One Night Count conducted by the Seattle/King County Coalition for the Homeless.

"BRIEF": Average Days in Emergency Shelter & Transitional Housing



1435 households exited to permanent housing between 1/2014 and 12/2014 (compare to 1419 for one year period 1/2013 to 12/2013)

"ON E-TIME": Cumulative Returns to Homelessness after



Note: Charts reflect identified data only

CEH System Performance Measures - DRAFT 2015 Contract Targets

IAC approved crisis response system targets September 2014, confirmed by population initiatives and Data & Evaluation Workgroup.

For IAC Approval at November 2014 meeting: targets discussed and presented at September 2014 IAC meeting and vetted by Data & Evaluation Workgroup, to be vetted by population initiatives at October meetings.

	System-Wide Goal	Emergency Shelter	Transitional Housing	Safe Haven	PH: Rapid Rehousing	PH: Permanent Supportive Housing	PH – Housing Only	PH – Housing with Services	Street Outreach	Services Only	Prevention
Number of Homeless Persons: Annual & Point in Time	Decrease overall number of sheltered & unsheltered										
Number of Persons Who Become Homeless for the First Time											
Exits to Permanent Housing	Increase exits to permanent housing	YA 10%; Y 33% Singles overnight 5% Singles case managed 20% Families 33%	YYA 64% Singles 70% Families 80%		80%				Success = exits to PH, some institutional destinations & temporary destinations (not PNMHH)		90%
Exit to or Retention of Permanent Housing	Increase retention and exits to PH					92%					
Length of Time Persons Remain Homeless	Decrease to 20 days on average	YYA 20 days Singles 37 days Families 100 days	YYA 275 days Singles 325 days Families 390 days								
Returns to Homelessness (at 6, 12 & 24 months)	Decrease to 5% within 24 months	YYA 30% Singles 15% Families 5%	YYA 15% Singles 7% Families 7%		10%	10%					7%
Employment and Income Growth for Homeless Persons	Increase employment and non- employment cash income										
	H. N.		Proce	ss/Efficier	ncy Measures			-			
Occupancy Data Quality							-				

LEGEND: Yellow highlighting = Measures that are the focus of performance targets for 2015 contracts – exits to permanent housing, length of stay and returns to homelessness.

Grey boxes = No HUD system performance measure set in new HUD guidance released July 2014.

White boxes = HUD system performance measures required for this type of program, if blank, system target not yet set by our local community.

Appendix B: Predictive Modeling

In the last several years, national leaders in data and evaluation have developed analytics and projection tools designed to use local data to inform system planning and change efforts. These data-driven tools are assisting communities in creating a very detailed vision of a homelessness system that works by providing a roadmap that identifies changes that will help reduce homelessness the most.

System-Wide Analytics and Projection (SWAP) Suite of Tools is a joint project of <u>Focus Strategies</u> and the <u>National Alliance to End Homelessness</u> (NAEH)²¹. SWAP is designed to enable communities to use local data to understand what their current system is accomplishing, and model what happens when system and program changes are made. The SWAP tools can be used to inform system planning and system change efforts to reduce homelessness over a period of up to five years.

SWAP uses concepts found in earlier predictive modeling tools but adds in a number of additional features to make it more powerful for specific system planning purposes. The SWAP analyzes system performance at a program-by-program level and allows communities to model the results of changes to individual programs or groups of programs. These can include such strategies as re-allocation of funding from transitional to rapid re-housing, serving more literally homeless people in existing programs, or increasing the rate of exit to permanent

housing. The SWAP will also model the impact of creating new programs through new investments.

One of the most powerful outputs of the SWAP is an estimate of how the size of a community's homeless population will change over a five-year period as a result of the programmatic and investment changes being modelled. Communities can use this tool to assess the impact of policy changes they may be considering or to see how changes already implemented could pay out. The SWAP allows communities to compare the pros and cons of different approaches and can help leaders and policy makers choose a strategic direction that will have the greatest impact on reducing homelessness. For example, the tools allow users to adjust and model elements of homeless systems including:


- System elements: population size, new entries into homelessness, investment and capacity changes, program performance
- Strategy foci: shifting investments, diversion, increasing utilization, reducing length of stay, increasing exits to permanent housing, reducing returns


Things to know about the system performance predictor tool:

- Very powerful tool to drive systems change conversations
- It relies on base year calculator data (local HMIS data)

What we'll get:

- User-friendly and transparent systems modeling
- Ability to quickly model many different scenarios





Focus Strategies, in collaboration with NAEH, developed a suite of tools they call System Wide Analytics and Projection (SWAP) Tools. http://focusstrategies.net/swap/