Sustained Support: Impact and Reach

The following document provides information on 4Culture's charter-mandated Sustained Support program for arts, heritage, and historic preservation organizations in King County. This document is in response to Council requests for information on the numbers of applications and awards and the total funding amounts going to each King County council district.

Program Background

The Sustained Support Program provides operating support for two calendar years with allocations renewed annually. Funding recommendations for the Sustained Support Program are made on a biennial basis.

The Sustained Support Program is a core program of 4Culture. It provides critical and predictable operating support to a broad range of cultural organizations serving King County residents and visitors.

Why does Heritage and Historic Preservation have less funding than Arts?

4Culture's Arts/Heritage split comes from KCC 2.49.200 Hotel-motel revenue allocations for cultural programs.

- Administration (not fixed)
- 2. Debt service obligations
- 3. Arts & Heritage buckets (100% of remaining)
 - i) Arts
 - ii) Heritage (min 20% of the remaining funds)

Statistics Snapshot

The following table is a snapshot of all Sustained Support applications and awards (combined Arts, Heritage, and Historic Preservation) for years 2015 to 2023.

Historical Totals	2015-2017	2018-2020	2021-2023
Applications	1156	1308	1557
Awards	1121	1263	1548
Total Funding	\$6,804,450	\$7,541,219	\$9,509,919

Sustained Support during COVID¹

During the pandemic, 4Culture quickly adapted the Sustained Support program. Because we were able to leverage federal COVID relief funds, we were able to prioritize smaller organizations

¹ Due to the COVID-19 pandemic, which made it impractical for organizations in 2020 to predict their activity in the coming two years, 2019-2020 awards were extended to 2021. No new applicants were accepted for 2021. In 2022, Sustained Support awards were supplemented by Recovery funding from the federal government; organizations that received Recovery awards were only given nominal Sustained

in Sustained Support, thereby distributing operating funds to an even broader range of organizations during the pandemic. Sustained Support was a lifeline, especially for smaller orgs that faced barriers to accessing other types of federal relief funding. For more information on that unique effort, go here: https://www.4culture.org/grants/sustained-support-recovery/

Eligibility

Eligible applicants include non-profit arts, heritage, and historic preservation organizations, local agencies or programs operating through municipalities, non-profit entities serving specific geographic areas of King County, and for-profit entities determined to provide substantial public benefit. All applicants must be based in King County with a minimum three-year history of producing public programs.

Feedback from the Field

It is particularly gratifying to note that our award amount has been steadily increasing over the past decade, which we take as a vote of confidence in the progress that the Renton Historical Society and the Renton History Museum have made toward greater service to our community, better inclusion and representation of our diverse community, and overall improvements in our programs, operations, and physical building.

Renton History Museum

We are stretching and growing our organization so this support is very much appreciated.

Seattle Children's Chorus

Thanks so much to you and 4Culture for your diligent work in disbursing gifts equitably to organizations throughout King County.

Pongo Poetry Project

Thank you for helping the ICA realize its mission to equitably serve communities through arts education, allowing children to perceive and imagine art!

Green River College Foundation ICA

We are so inspired to continue and to expand what we do it Wintergrass when we know 4Culture believes in us. This is a remarkable time for all of us. We are getting through the pandemic, and we still have our head up!

Wintergrass Festival

Support awards to maintain their continuity in the program, so that Sustained Support awards could be increased for organizations that ineligible for Recovery funding, to help all organizations weather the pandemic.

Arts	Sustained	d Sur	port
Ai cs	Justanie	u Jup	יוטקי

		2015			2016			2017			2018			2019			2020			2021		2	2022			2023	
District	Applications	Awards	Total Funding	Applications	Awards	Total Funding	Applications A	wards	Total Funding	Applications A	wards 1	Total Funding	Applications A	wards T	otal Funding	Applications	Awards	Total Funding	Applications	Awards	Total Funding	Applications Awa	rds To	otal Funding	Applications Awa	rds To	tal Funding
1		21 2	1 83700		21 :	21 83700	25	25	92600	25	25	92600	39	36	109550	36	36	109550	3	1 31	109910	46	46	214929	58	55	210500
2		46 4	5 180500		16 4	5 198550	65	60	237150	60	60	237150	65	65	255100	65	65	255100	6	1 61	257070	79	79	375451	92	91	430100
3		20 1	9 113500	:	20	113500	24	23	123900	23	23	123900	20	20	116400	20	20	116400	18	3 18	122340	21	21	127714	26	26	165000
4		82 7	5 681750		32 7	'5 681750	89	83	715950	83	83	715950	99	90	739350	90	90	739350	8	7 87	744160	104	104	506539	117	117	909050
5		12 1	2 67600		12	12 67600	14	14	73200	14	14	73200	13	12	68000	12	12	68000	1	1 11	71700	16	16	117361	19	19	111100
6		26 2	5 151400		26 2	26 151400	32	31	173800	31	31	173800	34	33	182700	33	33	182700	3	1 31	195770	37	37	244761	42	42	279800
7		16 1	5 80800		1 6 1	15 80800	18	18	89100	18	18	89100	18	18	91550	18	18	91550	1	7 17	96510	19	19	130527	25	25	144400
8		74 7	2 342900		75 7	73 344800	85	77	395200	77	77	395200	89	85	421350	85	85	421350	8	1 81	438450	103	103	479699	116	112	617200
9		5	5 26300		6	6 31500	6	5	26500	5	5	26500	8	8	33250	8	8	33250	;	8	37890	11	11	73757	14	14	64750
Total	3	02 29	1728450	3)4 29	2 1753600	358	336	1927400	336	336	1927400	385	367	2017250	367	367	2017250	34	345	2073800	436	436	2270738	509	501	2931900

Heritage Sustained Support

		2015			2016				2017			2018			2019			2020			2021		20	22	202	3
District	Applications	Awards	Total Funding	Applications	Awards	Total Fu	nding /	Applications Av	vards To	otal Funding	Applications	Awards	Total Funding	Applications	Awards	Total Funding	Applications	Awards	Total Funding	Applications	Awards	Total Funding	Applications Award	Total Funding	Applications Awards	Total Funding
	4	4 4	18500		4	4	18500	4	4	20000	4	. 4	20000		4 4	20069	4	4 4	20000	4	4 4	36836	6	6 23658	6	5 32700
2	4	4 4	51500		4	4	51500	5	5	59500	5	5	59500		6 6	66500	6	6	66500		5 6	93627	11	11 113465	5 12	12 127080
3	8	8	48000		8	8	48000	8	8	52000	8	8	52000		9 9	56000	9	9 9	56000		9 9	100381	7	7 34430	8	8 65225
4	7	7 7	82000		7	7	82000	9	9	93000	9	9	93000	1	0 10	90000	10) 10	90000	10) 10	121709	10	10 59300	10	10 114775
5	3	3 3	18500		3	3	18500	1	1	14500	1	1	14500		2 2	18000	2	2 2	18000		2 2	30418	4	4 24272	2 5	5 38509
6	3	3 3	27500		3	3	27500	3	3	30000	3	3	30000		3 3	30000	3	3 3	30000		3 3	45127	3	3 41658	4	4 32899
7	2	2 2	21000		2	2	21000	2	2	23500	2	2	23500		2 2	24000	2	2 2	24000		2 2	37418	4	4 4754	1 2	2 25000
8	1C) 10	83000	1	0	10	83000	10	10	94500	10	10	94500		11 11	95500	1	1 11	95500	1	1 11	148463	16	16 17147	1 19	19 182950
9		4 4	10000		4	4	10000	3	3	9000	3	3	9000		4 4	12500	4	4 4	12500		3 3	22627	5	5 25763	5	5 20069
Tota	45	5 45	360000	4	5	45 3	360000	45	45	396000	45	45	396000	ļ	51 51	412569	5	1 51	412500	5() 50	636606	66	66 541558	3 71	70 639207

Historic Preservation Sustained Support

	or ration castan	.ca capp	<u> </u>																							
		2015			2016			20)17		2018			2019			2020			2021		20:	<u> </u>	20	23	
District	Applications	Awards	Total Funding	Applications	Awards	Total Funding	Application	ons Awar	ds Total Funding	Applications	Awards	Total Funding	Applications	Awards	Total Funding	Applications	Awards	Total Funding	Applications	Awards	Total Funding	Applications Awards	Total Funding	Applications Awards	s Total Fu	unding
1	2	2	5000	2	2	2 5000)	2	2 750	00	2	2 7500		2 2	7500) 2	2	7500	2	2 2	8080	3	3 15403	3	3	10073
2	3	3	10500)	3	3 10500		2	2 850	00	3	2 8500		2 2	9000) 2	2	9000		2 2	9580	3	3 13179	9 4	4	25129
3	1	1	750		1	1 750		1	1 7!	50	1	1 750		1 0	C	1	0	0	() 0	0	1	1 1679	3	3	11423
4	5	5	17750)	5	5 17750		4	4 1800	00	4	4 18000		7 7	20500	7	7	20500		7 7	22240	8	8 21779	9	9	27183
5	0	0	0)	0		0	0	0	0 (0 0		2 2	2250) 2	2	2250		2 2	3410	1	1 2554	1	1	4207
6	1	1	2500		1	1 2500		1	1 250	00	1	1 2500		1 1	2500	1	1	2500		1 1	3080	1	1 4304	1	1	2707
7	0	0	0)	0		0	0	0	0 (0 0		1 1	3000	1	1	3000		1 1	3580	1	1 4679	1	1	3682
8	7	7	53500]	7	7 53500		8	8 617!	50 1	0 10	0 94500		9 9	67500	9	9	67500		9	72140	8	8 72770	8	8	73249
9	0	0	0)	0		1	0	0	0 (0 0		1 1	1000	1	1	1000	(0	0	0	0 (0	0	0
Total	19	19	90000	10	2	19 9000)	10	18 9900)()	21 20	0 131750		06 25	113250) 26	25	113250	2/	1 2/1	122110	26	26 136347	7 30	30	157653

Combined Sustained Support

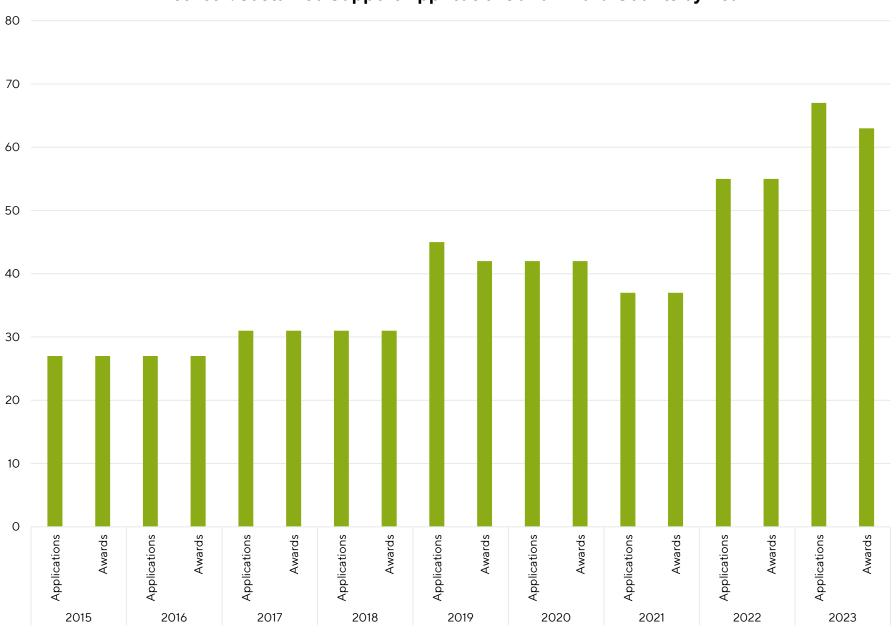
Combined 5	ustained Supp	011																									
		2015			2016			2017			2018			2019			2020			2021			2022			2023	
District	Applications	Awards	Total Funding	Applications	Awards	Total Funding	Applications	Awards	Total Funding	Applications	Awards	Total Funding	Applications	Awards	Total Funding	Applications	Awards 7	Total Funding	Application	s Awards	Total Funding	Applications Aw	ards 7	Total Funding Ap	oplications Aw	ards To	otal Funding
1	2	7 27	107200	2	7 2	27 107200		31 3	1 120100	31	J 31	120100	45	42	137119	4	2 42	137050		37 3	154826	55	55	253990	67	63	253273
2	5:	3 52	242500	5	3 5	260550		72 67	7 305150	68	67	305150	73	3 73	330600	7	3 73	330600		69 6	9 360277	93	93	502095	108	107	582309
3	29	9 28	162250	2	9 2	28 162250) :	33 32	2 176650	32	32	176650	30) 29	172400	30	0 29	172400		27 2	27 222721	29	29	163823	37	37	241648
4	94	4 87	781500	9	4 8	37 781500) 10	02 90	826950	96	96	826950	116	107	849850	10	7 107	849850	1	04 10	4 888109	122	122	587618	136	136	1051008
5	1!	5 15	86100	1	5 1	15 86100		15 15	5 87700	15	15	87700	17	7 16	88250	1	6 16	88250		15 1	5 105528	21	21	144187	25	25	153816
6	30	30	181400	3	0 3	0 181400) :	36 35	5 206300	35	35	206300	38	37	215200	3	7 37	215200		35 3	5 243977	41	41	290723	47	47	315406
7	18	8 17	101800	1	8	17 101800) 2	20 20	112600	20	20	112600	2	1 21	118550	2	21 21	118550		20 2	0 137508	24	24	182747	28	28	173082
8	9	1 89	479400	9	2 9	0 481300) 10	03 95	5 551450	97	97	584200	109	105	584350	10	5 105	584350		101 10	01 659053	127	127	723940	143	139	873399
9	(9 9	36300	1	0 1	0 41500		10 8	35500	8	8	35500	13	3 13	46750	1	3 13	46750		11	11 60517	16	16	99520	19	19	84819
Total	360	6 354	2178450	36	8 35	66 2203600) 42	22 399	9 2422400	402	401	2455150	462	443	2543069	44	4 443	2543000		419 41	9 2832516	528	528	2948643	610	601	3728760

District 1: Combined Sustained Support by Year



¢_									
پ -	Total Funding								
	2015	2016	2017	2018	2019	2020	2021	2022	2023

District 1: Sustained Support Applications and Award Counts by Year

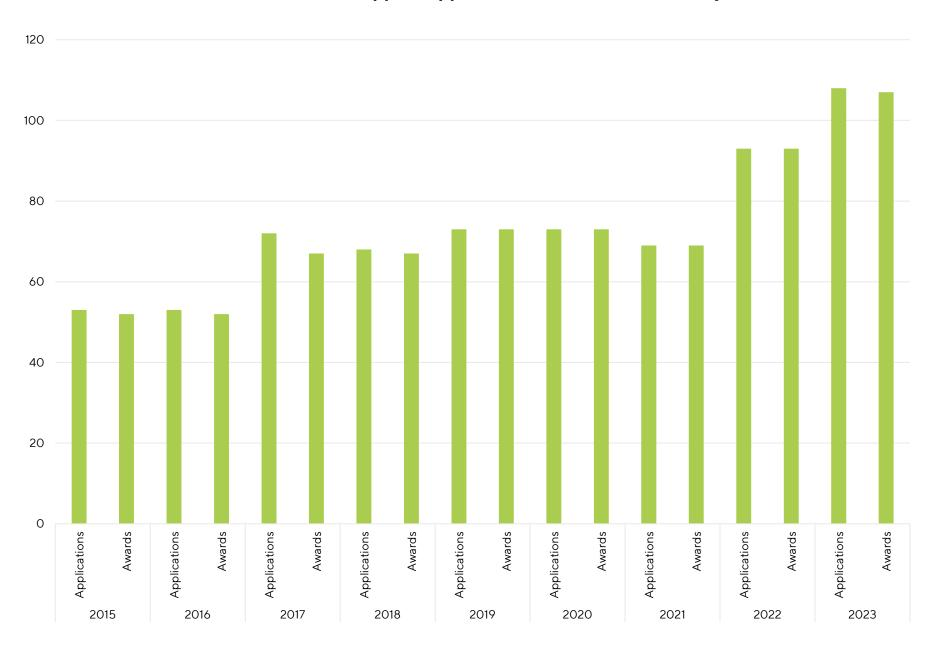


District 2: Combined Sustained Support by Year

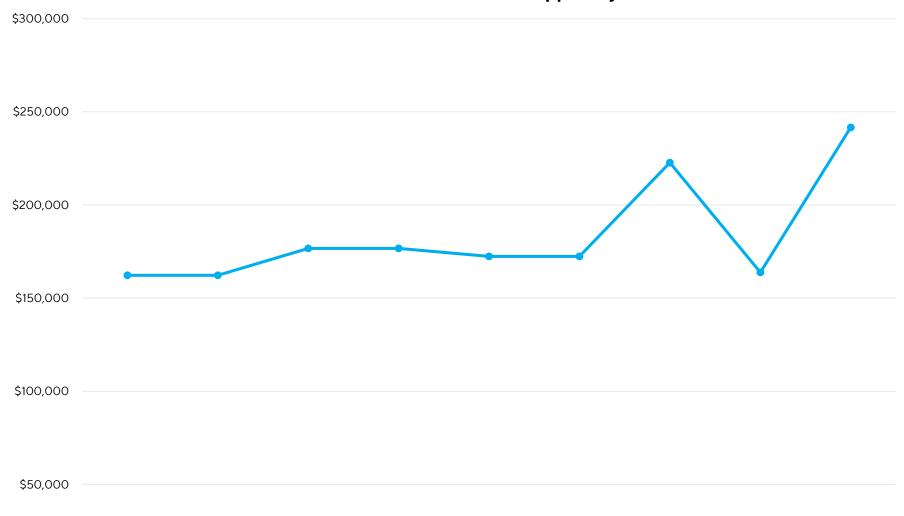


Ċ_									
Ų	Total Funding								
	Total Fullding								
	2015	2016	2017	2018	2019	2020	2021	2022	2023

District 2: Sustained Support Applications and Award Counts by Year

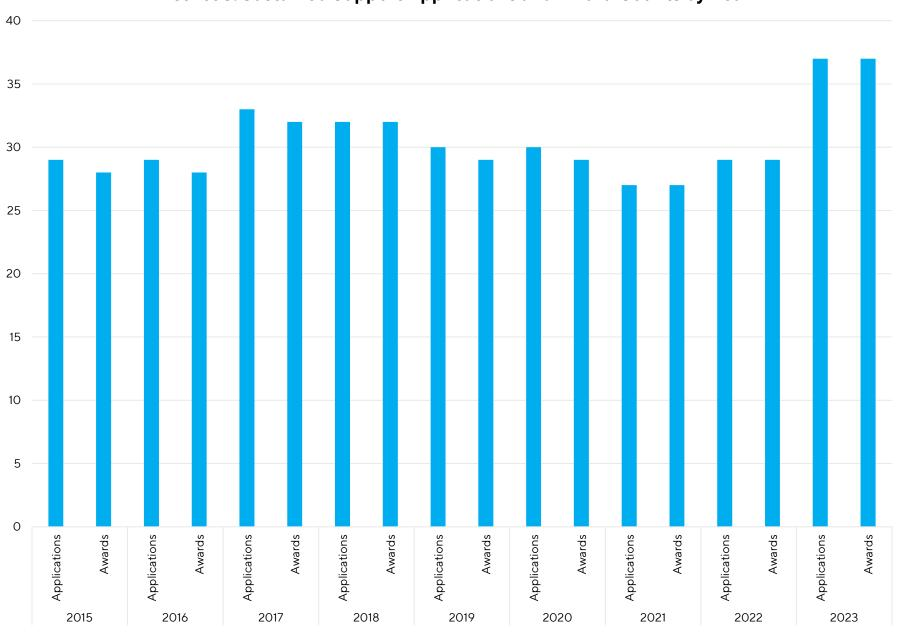


District 3: Combined Sustained Support by Year

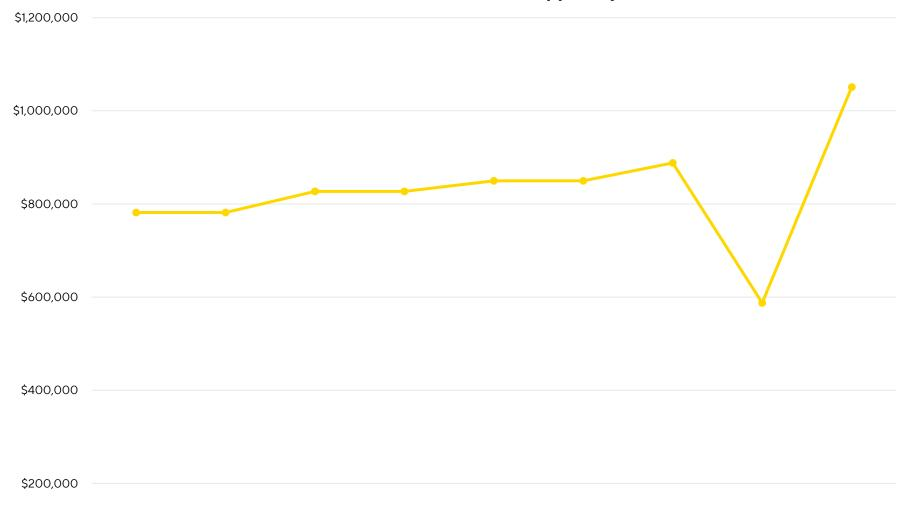


¢_									
J -	Total Funding								
	2015	2016	2017	2018	2019	2020	2021	2022	2023

District 3: Sustained Support Applications and Award Counts by Year

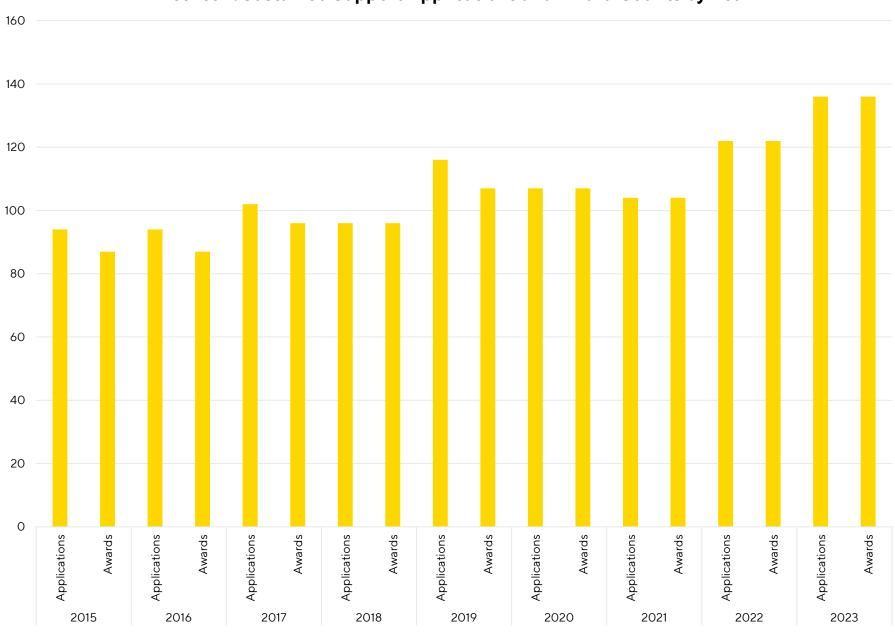


District 4: Combined Sustained Support by Year

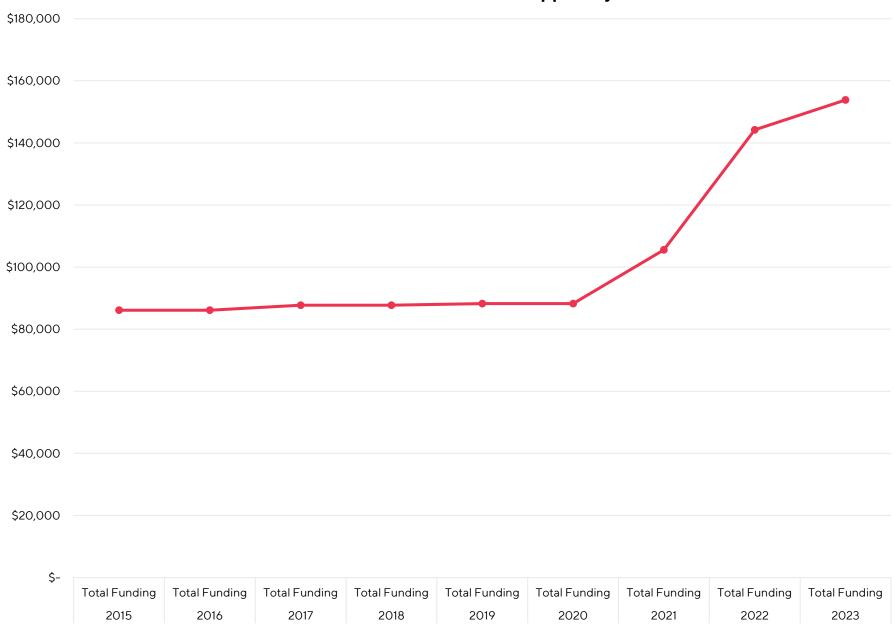


\$ _									
Ų	Total Funding	Total Funding	Total Funding	Total Funding	Total Funding	Total Funding	Total Funding	Total Funding	Total Funding
	Total Turiding	Total Full dilding	Total Full dilding	Total Full diffulling	Total Full diffulling	Total Full dilaling	Total Full dilding	Total Full unding	Total Full dilding
	2015	2016	2017	2018	2019	2020	2021	2022	2023

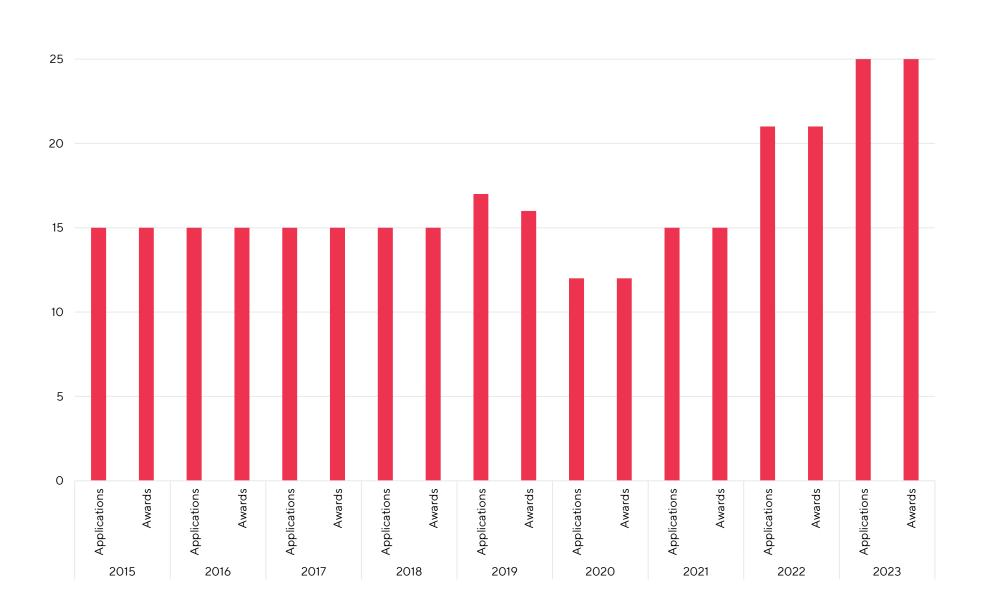
District 4: Sustained Support Applications and Award Counts by Year



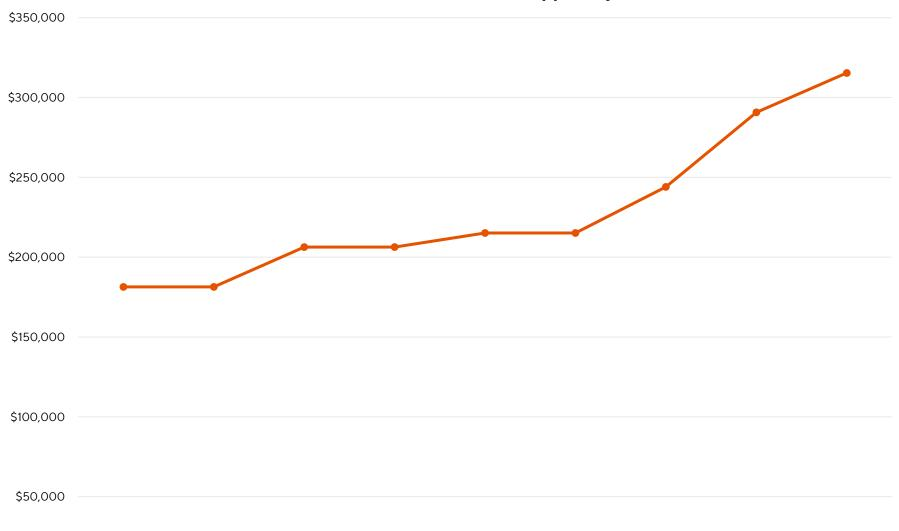
District 5: Combined Sustained Support by Year





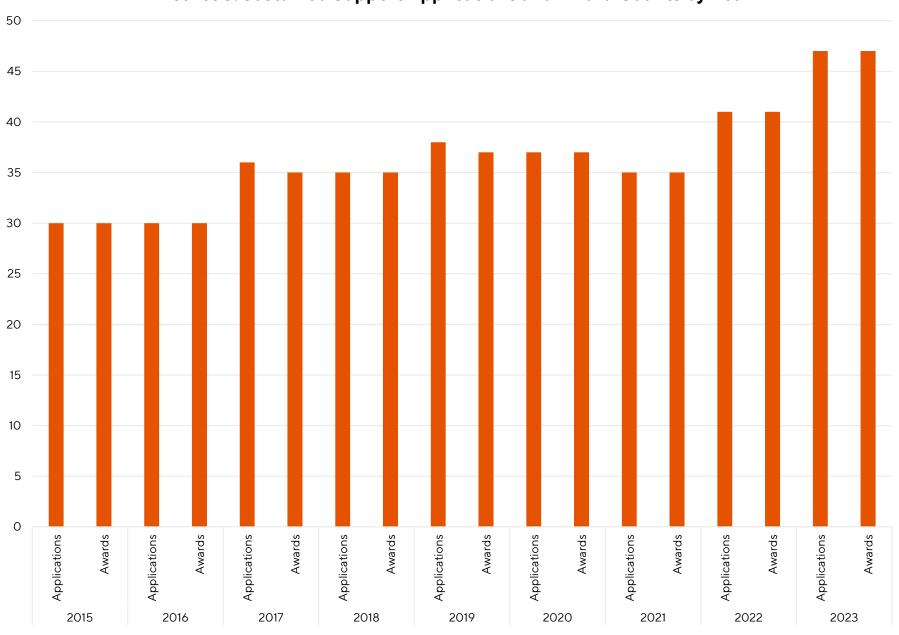


District 6: Combined Sustained Support by Year

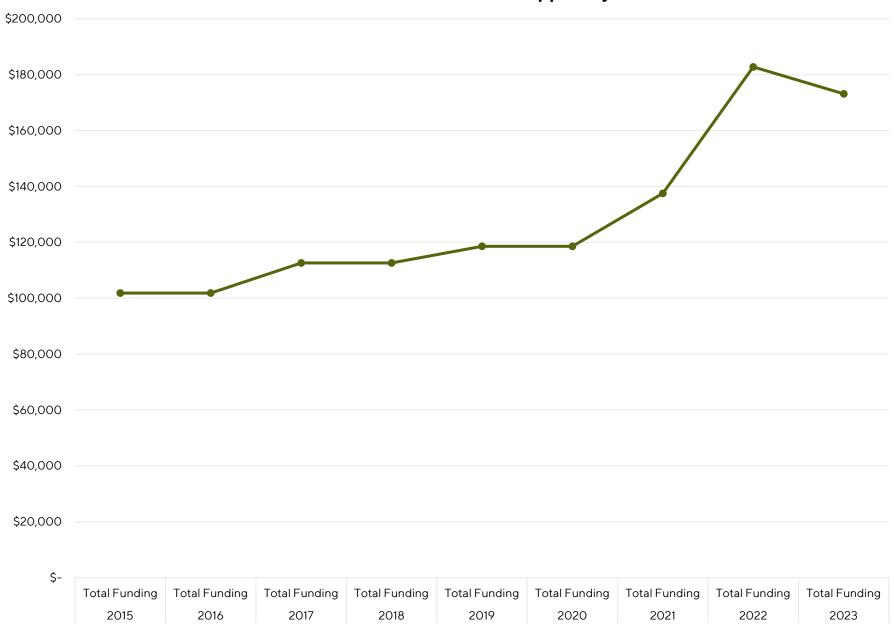


¢_									
Ų	Total Funding								
	2015	2016	2017	2018	2019	2020	2021	2022	2023

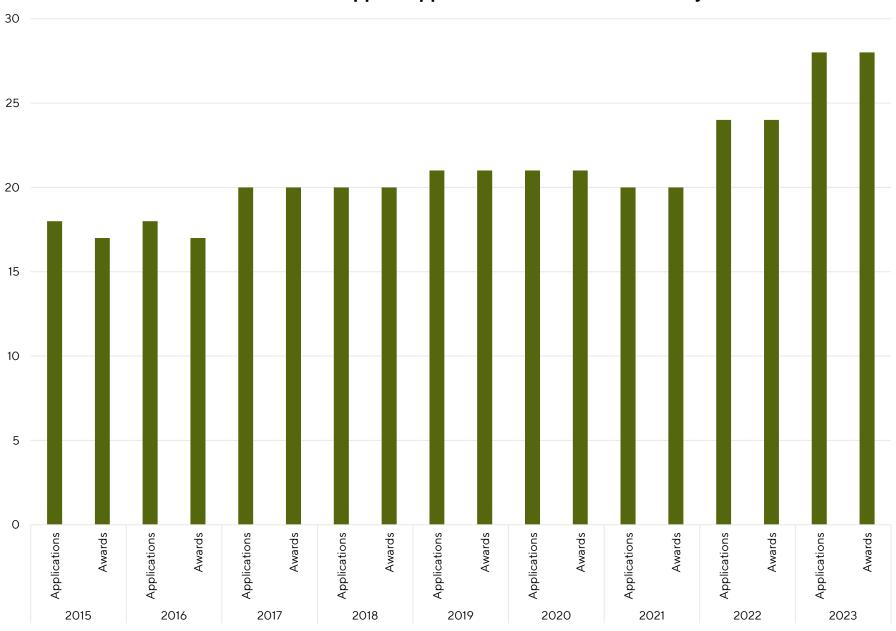
District 6: Sustained Support Applications and Award Counts by Year



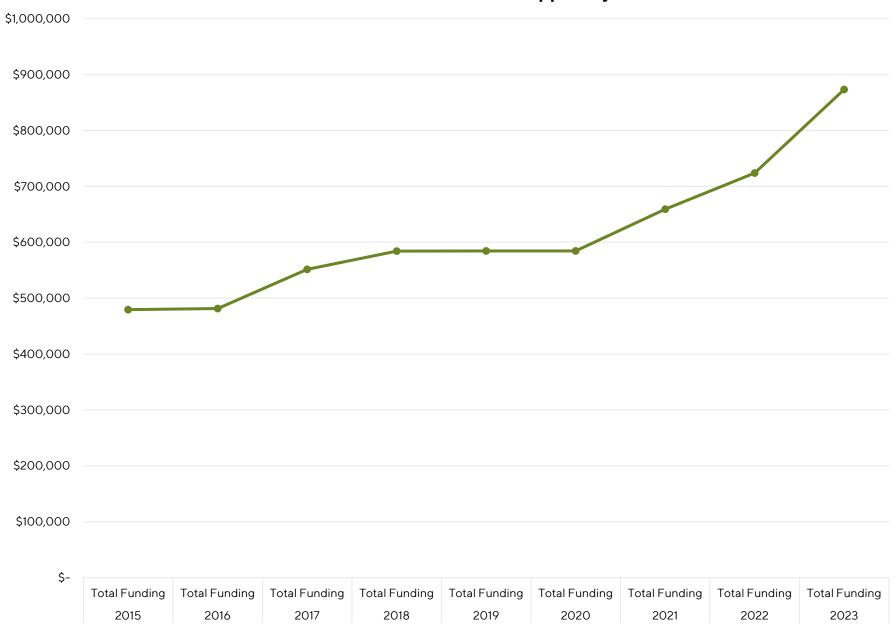
District 7: Combined Sustained Support by Year



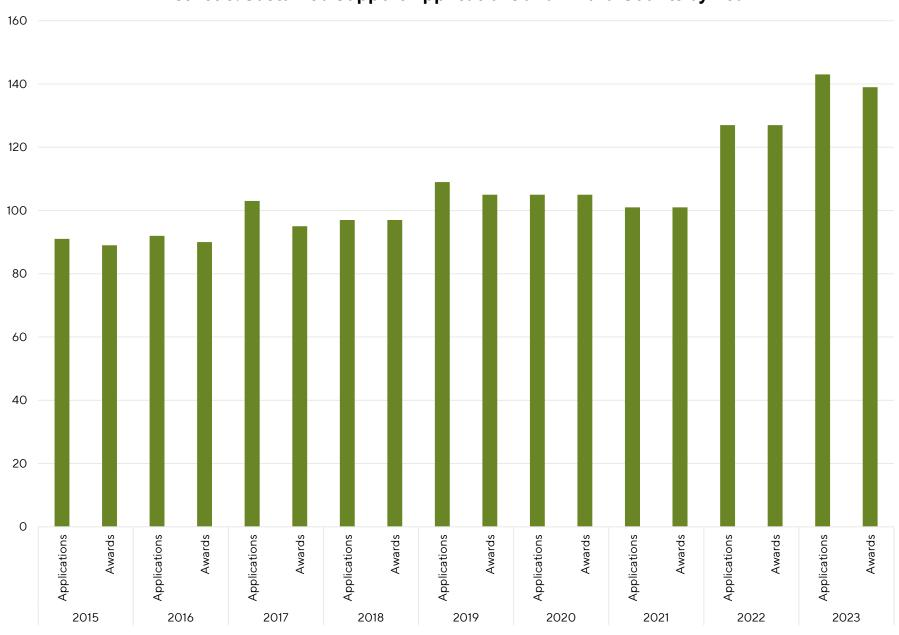
District 7: Sustained Support Applications and Award Counts by Year



District 8: Combined Sustained Support by Year



District 8: Sustained Support Applications and Award Counts by Year



District 9: Combined Sustained Support by Year



¢_									
J -	Total Funding	Total Funding	Total Funding	Total Funding	Total Funding	Total Funding	Total Funding	Total Funding	Total Funding
	Total Fulluling	Total i unullig	Total Fulluling	Total Lunding	Total Lunding	Total Full unding	Total Full unding	Total Fulluling	Total Full ulluling
	2015	2016	2017	2018	2019	2020	2021	2022	2023

District 9: Sustained Support Applications and Award Counts by Year

